ORGANIC CHEMISTRY

RESEARCH ARTICLE



View Article Online View Journal | View Issue



Cite this: Org. Chem. Front., 2018, 5, 1267

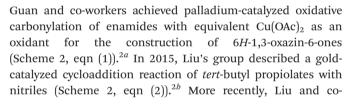
Base-promoted [3 + 3] cyclization of cyclopropenones and cyclopropenethiones with amides for the synthesis of 6*H*-1,3-oxazin-6-ones and 6*H*-1,3-thiazin-6-ones[†]

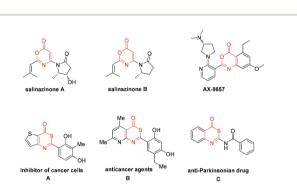
Ben Niu,^a Bo Jiang,^b Liu-Zhu Yu^a and Min Shi 🛈 *^{a,b,c}

Received 26th January 2018, Accepted 26th February 2018 DOI: 10.1039/c8qo00091c rsc.li/frontiers-organic

A facile synthetic method to access 6H-1,3-oxazin-6-ones and 6H-1,3-thiazin-6-ones has been disclosed *via* a base-promoted [3 + 3] cyclization reaction of cyclopropenones and cyclopropenethiones with amides. These reactions exhibited excellent yields and good functional group tolerance under metal free and mild conditions.

6*H*-1,3-Oxazin-6-one frameworks have been recognized as important core structures that widely exist in medicinal agents, pharmaceuticals and biologically active molecules,¹ such as salinazinone A, salinazinone B and AX-9657, as shown in Scheme 1. Consequently, synthetic methods of 6*H*-1,3-oxazin-6-ones have garnered much attention over the past few years and various useful methods have been developed for the synthesis of 6*H*-1,3-oxazin-6-ones.² For example, in 2013,



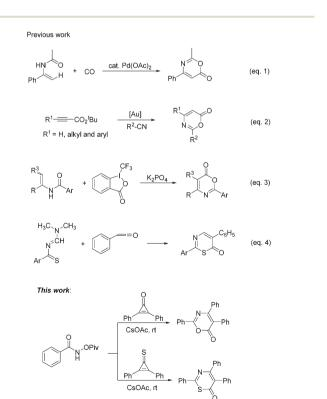




^aKey Laboratory for Advanced Materials and Institute of Fine Chemicals, School of Chemistry & Molecular Engineering, East China University of Science and Technology, Meilong Road No. 130, Shanghai, 200237, China

^bState Key Laboratory of Organometallic Chemistry, Center for Excellence in Molecular Synthesis, Shanghai Institute of Organic Chemistry, Chinese Academy of Sciences, 345 Lingling Road, Shanghai 200032, China. E-mail: mshi@mail.sioc.ac.cn ^cState Key Laboratory and Institute of Elemento-organic Chemistry, Nankai University, Tianjin 300071, P. R. China

†Electronic supplementary information (ESI) available: Experimental procedures and characterization data of new compounds. CCDC 1535814, 1045751 and 1576769. For ESI and crystallographic data in CIF or other electronic format see DOI: 10.1039/c8q000091c



Scheme 2 Previous work for the synthesis of 6*H*-1,3-oxazin-6-ones and 6*H*-1,3-thiazin-6-one.

workers have successfully realized the formal carbonylation reaction of enamides with Togni's reagent as the CO surrogate for the generation of 6H-1,3-oxazin-6-ones (Scheme 2, eqn (3)).^{2c} Obviously, these reaction procedures are often accompanied by transition metal catalysts and the use of complex starting materials is unavoidable. Sometimes, undesired side products were also formed in these reactions. Therefore, the exploration of a simple, more general and convenient synthetic protocol for the synthesis of 6H-1,3-oxazin-6-ones is still highly desirable.

On the other hand, their sulfur-containing analogues, 6H-1,3-thiazin-6-ones, are also an important class of molecules that are widely used in various fields, including the pharmaceutical industry, agrochemistry and materials sciences.³ For example, molecule A has the ability to suppress DNA synthesis in cancer cells,^{3a} especially in C6 cells (Scheme 1). Compound B also has anticancer activity in vitro (Scheme 1).^{3a} Molecule C, structurally neither related to xanthines nor to adenine, has been identified as an anti-Parkinsonian drug (Scheme 1).^{3b} However, until now, a lack of methodological investigation on the construction of 6H-1,3-thiazin-6-ones was a gap in the organic synthetic chemistry domain. Thus far, easily available methods for synthesizing the 6H-1,3-thiazin-6-one unit were very limited and have a lot of drawbacks,⁴ such as substrate dependence, poor yields, harsh reaction conditions and so on. For example, in 1975, Quiniou and co-workers synthesized 6H-1,3-thiazin-6-one through an intermolecular cyclization reaction of N-methylenebenzothioamide with ketene (Scheme 2, eqn (4)).^{4a} Obviously, complex and labile starting materials were used. Undoubtedly, the development of new methods to access 6H-1,3-thiazin-6-ones in a simple and efficient way is also very meaningful in the agrochemical field and in medicinal chemistry.

In recent years, the chemistry of strained small rings, particularly three-membered rings,⁵ has been extensively investigated as a class of activated coupling partners.⁶ Among them, cyclopropenones, a kind of representative highly reactive molecules, have also been broadly used in organic synthesis,⁷ because of their unique chemical properties that can react readily with both nucleophilic and electrophilic reagents. Thus, we envisioned whether cyclopropenones could react with amides to afford the desired 6H-1,3-oxazin-6-one or 6H-1,3-thiazin-6-one scaffold (Scheme 2, this work).

We initially investigated the reaction outcome of 4-bromo-*N*-(pivaloyloxy)benzamide **1a** with diphenylcyclopropenone **2a**. As shown in Table 1, we first tested a set of representative bases, such as Cs_2CO_3 , NaOH, DBU and K_2CO_3 , using methanol as a solvent, but none of the desired transformations was observed (Table 1, entries 1–4). To our delight, when the reaction mixture was treated with PhCOONa, the desired cyclization product **3a** was obtained in 70% yield (Table 1, entry 5). The use of Et_3N to replace PhCOONa gave **3a** in 85% yield under otherwise identical conditions (Table 1, entry 6). Gratifyingly, the yield was further improved to 90% when CsOAc was used as a base (Table 1, entry 7). The examination of the solvent effect revealed that no better result could be

Table 1 Optimization of the reaction conditions^a

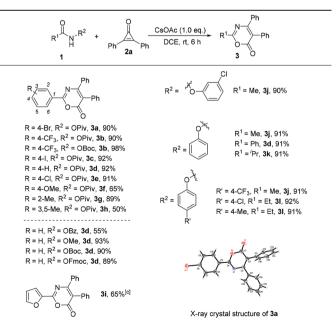
Br	N-OPiv + Ph -	base (1.0 eq.) solvent, rt, 6 h Br	Ph O-Ph
1a Entry ^a	2a Base	3a Solvent	Yield ^b /%
1	Cs_2CO_3	MeOH	nr
2	NaOH	MeOH	nr
3	DBU	MeOH	nr
4	K_2CO_3	MeOH	nr
5	PhCOONa	MeOH	70
6	NEt_3	MeOH	85
7	CsOAc	MeOH	90
8	CsOAc	CH_2Cl_2	60
9	CsOAc	Toluene	72
10	CsOAc	DCE	90
11	CsOAc	THF	85
12^c	CsOAc	DCE	42

^{*a*} The reactions were carried out using **1a** (0.2 mmol), **2a** (0.2 mmol), base (1.0 equiv.), and solvent (2.0 mL) in a Schlenk tube. ^{*b*} Isolated yields. ^{*c*} CsOAc (0.2 equiv.).

obtained (Table 1, entries 8–11). However, when the reaction was carried out in 1,2-dichloroethane (DCE), we found that the reaction proceeded more cleanly and smoothly. The use of 0.2 equiv. CsOAc afforded the desired product **3a** in 42% yield (Table 1, entry 12). Therefore, the reaction should be carried out in DCE and 1.0 equiv. CsOAc should be used as a base.

Under the optimized conditions (Table 1, entry 10), we next focused our attention on the investigation of the scope of amides in the reaction with cyclopropenone **2a**. As shown in

 Table 2
 Substrate scope for the synthesis of oxazinones 3^{a,b}



^{*a*} Reaction conditions: **1** (0.2 mmol), **2a** (0.2 mmol), CsOAc (1.0 equiv.), DCE (2.0 mL). NR = no reaction. ^{*b*} Isolated yields. ^{*c*} T = 60 °C.

Table 2, when R^1 is an aromatic ring and the leaving group is the OPiv anion, we first examined the electronic effect at the para-position of the aromatic ring. As for substrates 1b-1f, regardless of whether an electron-donating or electron-withdrawing substituent was introduced, the reaction proceeded smoothly, giving the desired products 3b-3f in good to excellent yields ranging from 65 to 98%. In the case of the orthosubstituted substrate (2-methyl) or disubstituted substrate (3,5-dimethyl), the reaction also performed very well, providing the corresponding products 3g and 3h in 65% and 89% yields, respectively. Afterwards, we screened a set of leaving groups such as OBz, OMe, OBoc and OFmoc when R^1 is a phenyl group. As can be seen from Table 2, all of them afforded the desired product 3d in good yields. The heteroaryl-substituted amide 1i was also compatible, affording the corresponding product 3i in 65% yield. The structure of 3a was determined by X-ray diffraction and its ORTEP drawing is shown in Table 2.⁸

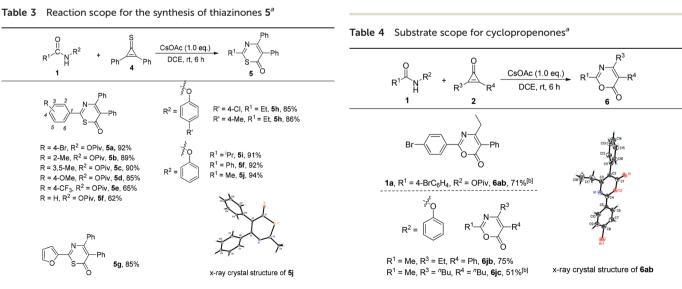
To make this cyclization reaction even more integrated, next, R^1 was switched from an aryl group to an alkyl group and R^2 was changed to a phenoxyl group. We found that these substrates were also well tolerated when R^1 is a methyl, an ethyl or an isopropyl group, furnishing the target products **3d**, **3j**, **3k** and **3l** in excellent yields varying from 91–92% regardless of the electronic nature of the phenoxyl leaving group.

Encouraged by the above results, we next tried to replace the cyclopropenone with cyclopropenethione 4. Initially, we commenced the investigation in the reaction of *N*-phenoxyacetamide **1j** ($\mathbb{R}^1 = \mathbb{M}e$, $\mathbb{R}^2 = \mathbb{O}Ph$) with cyclopropenethione 4 under the optimal conditions. We found that 6*H*-1,3-thiazin-6-one **5j** was obtained in 94% yield and its structure was unambiguously determined by X-ray diffraction⁹ (Table 3). After that, we further explored the substrate scope of this cyclo-addition reaction and the results are shown in Table 3. Firstly, when cyclopropenethione 4 was treated with various benza-

mides, the desired products **5a–5f** were obtained in 62–92% yields regardless of whether an electron-donating or electronwithdrawing substituent was introduced at different positions of the aromatic ring. The use of *N*-phenoxyacetamides **1h–1j** as substrates also gave the corresponding products **5h–5j** in good yields ranging from 85 to 92%. Heteroaryl-substituted amide was tolerated in this case, giving the desired product **5g** in 85% yield under the standard conditions.

The substrate scope of cyclopropenones was also explored, using two representative amides, 4-bromo-N-(pivaloyloxy)benzamide **1a** and *N*-phenoxyacetamide **1i** ($R^1 = Me$, $R^2 = OPh$), for this cyclization reaction. Upon treatment of 4-bromo-N-(pivaloyloxy)benzamide 1a with 2-ethyl-3-phenylcyclopropenone 2b at 60 °C under the standard conditions provided the desired product 6ab in 71% yield. Its crystal structure has been determined by X-ray diffraction and the ORTEP drawing is shown in Table 4.¹⁰ On the other hand, the reaction of 1j with 2b proceeded smoothly at room temperature, affording the target product 6ib in 75% yield. However, the reaction of 1i with 2,3dibutylcyclopropenone 2c should be carried out at 60 °C, giving the desired product 6jc in 51% yield, suggesting that the phenoxyl group might be a better leaving group in this transformation. When R^3 and R^4 are different aryl groups, a cycloadduct mixture is formed under the standard conditions. All these results indicated a wide substrate scope in this basepromoted cyclization reaction.

Based on the above results, a plausible mechanism has been outlined in Scheme 3. As for the synthesis of 6H-1,3oxazin-6-ones (X = O), it is commonsense that the intermediate **A** is formed upon treatment of **1d** with CsOAc, which undergoes an isomerization to give the intermediate **B**. The reaction of the intermediate **B** with **2a** provides the intermediate **C**, which undergoes a ring-opening process to yield the intermediate **D**. Then, the desired product **3d** is formed through an intramolecular nucleophilic attack reaction along with the



^{*a*} Reaction conditions: 1 (0.2 mmol), 4 (0.2 mmol), CsOAc (1.0 equiv.), DCE (2.0 mL). NR = no reaction.

^{*a*} Reaction conditions: **1** (0.2 mmol), **4** (0.2 mmol), CsOAc (1.0 equiv.), DCE (2.0 mL). NR = no reaction. ^{*b*} T = 60 °C.

Scheme 3 A plausible reaction mechanism.

release of the OPiv anion. On the other hand, as for the synthesis of 6H-1,3-thiazin-6-one (X = S), we believe that the intermediate **E** undergoes a Newman–Kwart rearrangement process¹¹ to produce a thermodynamically more stable product **5f**.

In summary, we have developed a novel and efficient synthetic protocol to easily access 6H-1,3-oxazin-6-ones and 6H-1,3-thiazin-6-ones *via* a base-promoted [3 + 3] cyclization reaction of cyclopropenones and cyclopropenethiones with amides. The reaction exhibits a wide substrate scope using easily available starting materials, excellent yields and good functional group tolerance under metal free and mild conditions. The potential utilization and extension of the scope of this new synthetic methodology are currently under investigation in our laboratory.

Conflicts of interest

There are no conflicts to declare.

Acknowledgements

We are grateful for the financial support from the National Basic Research Program of China ((973)-2015CB856603), the Strategic Priority Research Program of the Chinese Academy of Sciences, Grant no. XDB20000000 and sioczz201808, the National Natural Science Foundation of China (20472096, 21372241, 21572052, 20672127, 21421091, 21372250, 21121062, 21302203, 20732008, 21772037 and 21772226), and the Fundamental Research Funds for the Central Universities (222201717003).

Notes and references

 (a) M. C. Kim, J. H. Lee, B. Shin, L. Subedi, J. W. Cha, J.-S. Park, D.-C. Oh, S. Y. Kim and H. C. Kwon, Org. Lett., 2015, 17, 5024; (b) P. Fu, S. La and J. B. MacMillan, J. Nat. Prod., 2016, 79, 455; (c) R. L. Jarvest, M. J. Parratt, C. M. Debouck, J. G. Gorniak, L. J. Jennings, H. T. Serafinowska and J. E. Strickler, Bioorg. Med. Chem. Lett., 1996, 6, 2463; (d) M. Gütschow and U. Neumann, Bioorg. Med. Chem., 1997, 5, 1935; (e) U. Neumann, N. M. Schechter and M. Gütschow, Bioorg. Med. Chem., 2001, 9, 947; (f) P. Kopelman, A. Bryson, R. Hickling, A. Rissanen, S. Rossner, S. Toubro and P. Valensi, Int. J. Obes., 2007, 31, 494; (g) Y. Yamada, T. Kato, H. Ogino, S. Ashina and K. Kato, Horm. Metab. Res., 2008, 40, 539; (h) R. Padwal, Curr. Opin. Invest. Drugs, 2008, 9, 414.

- 2 (a) M. Chen, Z.-H. Ren, Y.-Y. Wang and Z.-H. Guan, Angew. Chem., Int. Ed., 2013, 52, 14196; (b) S. N. Karad, W.-K. Chung and R.-S. Liu, Chem. Sci., 2015, 6, 5964; (c) P. Song, P. Yu, J.-S. Lin, Y. O. Li, N.-Y. Yang and X.-Y. Liu, Org. Lett., 2017, 19, 1330; (d) C. Zhang, S. Li, F. Bureš, R. Lee, X. Ye and Z. Jiang, ACS Catal., 2016, 6, 6853; (e) X. F. Wu, J. Schranck, H. Neumann and M. Beller, Chem. - Eur. J., 2011, 17, 12246; (f) Q. Liu, P. Chen and G. Liu, ACS Catal., 2013, 3, 178; (g) W. Li and X. F. Wu, J. Org. Chem., 2014, 79, 10410; (h) S. Munusamy, S. Venkatesan and K. I. Sathiyanarayanan, Tetrahedron Lett., 2015, 56, 203; (i) J. Yu, D. Zhang-Negrerie and Y. Du, Eur. J. Org. Chem., 2016, 562; (j) A. Verma and S. Kumar, Org. Lett., 2016, 18, 4388; (k) D. L. Boger and R. J. Wysocki, J. Org. Chem., 1989, 54, 714; (l) K. Liu, M. Z. Zou and A. W. Lei, J. Org. Chem., 2016, 81, 7088.
- 3 (a) J. Matysiak, M. Juszczak, M. M. Karpińska, E. Langner, K. Walczak, M. K. Lemieszek, A. Skrzypek, A. Niewiadomy and W. Rzeski, *Mol. Diversity*, 2015, **19**, 725; (b) A. Stößel, M. Schlenk, S. Hinz, P. Küppers, J. Heer, M. Gütschow and C. E. Müller, *J. Med. Chem.*, 2013, **56**, 4580; (c) C. Landreau, D. Deniaud, F. Reliquet, A. Reliquet and J. C. Meslin, *Heterocycles*, 2000, **53**, 2667; (d) A. Niewiadomy, J. Matysiak and M. M. Karpińska, *Arch. Pharm. Chem. Life Sci.*, 2011, **11**, 224; (e) C. B. Vicentine, S. Guccione, L. Giurato, R. Ciaccio, D. Mares and G. Forlani, *J. Agric. Food Chem.*, 2005, **53**, 3848.
- 4 (a) J. C. Meslin and H. Quiniou, *Tetrahedron*, 1975, 31, 3055;
 (b) C. Landreau, D. Deniaud, F. Reliquet, A. Reliquet and J. C. Meslin, *Heterocycles*, 2000, 53, 2667; (c) H. Sheibania, M. H. Mosslemin, S. Behzadi, M. R. Islami, H. Foroughi and K. Saidi, *ARKIVOC*, 2005, 88–96; (d) H.-G. Häcker, F. Grundmann, F. Lohr, P. A. Ottersbach, J. Zhou, G. Schnakenburg and M. Gütschow, *Molecules*, 2009, 14, 378; (e) S. Leistner, M. GüSchow and G. Wagner, *Synthesis*, 1986, 466; (f) J. W. Lown and K. Matsumo, *Can. J. Chem.*, 1972, 50, 584.
- 5 (a) I. Nakamura, B.-H. Oh, S. Saito and Y. Yamamoto, Angew. Chem., Int. Ed., 2001, 40, 1298; (b) J. P. Markham, S. T. Staben and F. D. Toste, J. Am. Chem. Soc., 2005, 127, 9708; (c) M. Murakami, N. Ishida and T. Miura, Chem. Commun., 2006, 643; (d) G. Bhargava, B. Trillo, M. Araya, F. López, L. Castedo and J. L. Mascareñas, Chem. Commun., 2010, 46, 270; (e) B. Yao, Y. Li, Z. Liang and Y. Zhang, Org. Lett., 2011, 13, 640; (f) S. Li, Y. Luo and J. Wu, Org. Lett., 2011, 13, 3190; (g) L.-Z. Yu, K. Chen, Z.-Z. Zhu and M. Shi, Chem. Commun., 2017, 53, 5935; (h) C. L. Ladd and A. B. Charette, Org. Lett., 2016, 18, 6046.

- 6 (a) K. T. Potts and J. S. Baum, Chem. Rev., 1974, 74, 189;
 (b) K. Komatsu and T. Kitagawa, Chem. Rev., 2003, 103, 1371;
 (c) D. K. Nielsen and A. G. Doyle, Angew. Chem., Int. Ed., 2011, 50, 6056; (d) Y.-L. Yang, Z. Zhang, X.-N. Zhang, D. Wang, Y. Wei and M. Shi, Chem. Commun., 2014, 50, 115;
 (e) A. Brandi, S. Cicchi, F. M. Cordero and A. Goti, Chem. Rev., 2014, 114, 7317; (f) Y. Liang, L. Jiao, Y. Wang, Y. Chen, L. Ma, J. Xu, S. Zhang and Z.-X. Yu, Org. Lett., 2006, 8, 5877.
- 7 (a) P. A. Wender, T. J. Paxton and T. J. Williams, *J. Am. Chem. Soc.*, 2006, **128**, 14814; (b) P. A. O'Gorman, T. Chen, H. E. Cross, S. Naeem, A. Pitard, M. I. Qamar and K. Hemming, *Tetrahedron Lett.*, 2008, **49**, 6316;

(c) Y.-L. Yang, Z. Zhang, X.-N. Zhang, D. Wang, Y. Wei and M. Shi, *Chem. Commun.*, 2014, **50**, 115.

- $8\,$ The crystal data of 3a have been deposited at CCDC with the number 1535814.†
- 9 The crystal data of 5j have been deposited at CCDC with the number 1045751.†
- 10 The crystal data of **6ab** have been deposited at CCDC with the number 1576769.†
- 11 (a) G. C. Lloyd-Jones, J. D. Moseley and J. S. Renny, Synthesis, 2008, 661; (b) H. Kwart and E. R. Evans, J. Org. Chem., 1966, 31, 410; (c) M. S. Newman and H. A. Karnes, J. Org. Chem., 1966, 31, 3980.