## ChemComm

## COMMUNICATION

Check for updates

Cite this: Chem. Commun., 2023, 59, 7759

Received 17th February 2023, Accepted 26th May 2023

DOI: 10.1039/d3cc00761h

rsc.li/chemcomm

Synthesis of complex aryl MIDA boronates by Rh-catalyzed [2+2+2] cycloaddition†‡

John M. Halford-McGuff, David B. Cordes 💿 and Allan J. B. Watson 💿 \*

A Rh-catalyzed [2+2+2] cycloaddition approach for the synthesis of BMIDA-functionalized arenes is reported. The developed method overcomes the long-standing reactivity problems associated with internal alkynes and allows access to highly functionalized borylated benzene scaffolds. The method is broadly functional group tolerant and generally high yielding. The utility of the products is demonstrated through elaboration of the BMIDA motif, and in the synthesis of fused heterocycles *via* intramolecular Chan–Lam etherification and amination. The dominance of sterically controlled reactivity is described.

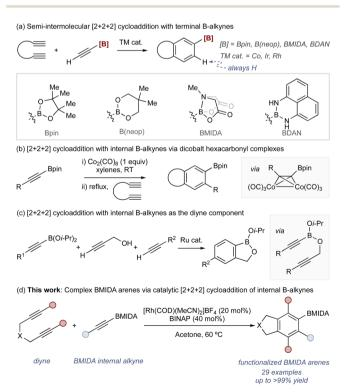
Arylboronic acids and their derivatives are fundamental components in contemporary organic synthesis.<sup>1,2</sup> These reagents underpin many of the most widely used catalytic reactions, including the Suzuki–Miyaura,<sup>3,4</sup> Chan–Lam,<sup>5,6</sup> and Hayashi reactions.<sup>7,8</sup> Methods to access arylboronic acids and esters are therefore similarly important and find widespread utility: exemplar processes range from nucleophilic addition reactions using stoichiometric metal complexes and boron electrophiles (*e.g.*, B(Oi-Pr)<sub>3</sub>)<sup>9</sup> to catalytic borylation using transition metal complexes.<sup>10,11</sup>

These widely used methods involve the borylation of an established aryl motif and are therefore constrained by starting material availability. This impacts the available regiochemistry of the borylated arene product, with some more difficult to access than others. An alternative approach to borylated arenes is *via* annulation through [2+2+2] cycloaddition.<sup>12–23</sup> This allows modular assembly of a borylated arene from simple

EaStCHEM, School of Chemistry, University of St Andrews, North Haugh, St Andrews, KY16 9ST, UK. E-mail: aw260@st-andrews.ac.uk alkyne building blocks and can provide access to products with regiochemistry and/or functionality that is complementary to arene borylation strategies.

The use of borylated terminal alkynes (*i.e.*, acetylene boronic acid derivatives) in the versatile semi-intermolecular [2+2+2] cycloaddition has seen good success with several catalytic approaches using boron motifs including Bpin,<sup>24,25</sup> B(neop),<sup>26-28</sup> BMIDA,<sup>29,30</sup> and BDAN (Scheme 1a).<sup>25,31</sup>

A key limitation of this strategy is associated with a longstanding problem in semi-intermolecular [2+2+2] cycloaddition where internal alkynes are not tolerated unless they have



Scheme 1 Cycloaddition processes using borylated alkynes to give borylated arenes.

**View Article Online** 

View Journal | View Issue

<sup>&</sup>lt;sup>†</sup> The research data supporting this publication can be accessed at https://doi. org/10.17630/b45cb8f3-7047-4839-b413-df49ab7f3e7d.

<sup>‡</sup> Electronic supplementary information (ESI) available: Characterization data (PDF), copies of <sup>1</sup>H and <sup>13</sup>C NMR spectra (PDF), crystal structure data (PDF). CCDC 2181492 (Compound **19**), 2181493 (Compound **25**) and 2181494 (Compound **33**) contains the supplementary crystallographic data for this study. For ESI and crystallographic data in CIF or other electronic format see DOI: https:// doi.org/10.1039/d3cc00761h

coordinating groups.<sup>32–34</sup> With borylated internal alkynes, there are very few examples. Aubert has shown that dicobalt hexacarbonyl complexes undergo cycloaddition to deliver the expected products (Scheme 1b),<sup>24,25</sup> and Yamamoto has used borylated internal alkynes as the diene component through a tethering approach (Scheme 1c).<sup>35,36</sup> Catalytic approaches using borylated internal alkynes as the monoalkyne component remain underdeveloped.

Here we provide a method for Rh-catalyzed [2+2+2] cycloadditions using unactivated internal borylated alkynes that allows access to highly functionalized borylated arenes (Scheme 1d). The process generates a range of arene products bearing the valuable and synthetically powerful BMIDA motif.<sup>37,38</sup> The utility of this approach is demonstrated *via* downstream manipulation including a range of C–X bond formation processes, including formation of fused heterocycles.

Exploration of the internal BMIDA alkyne cycloaddition was based on a model system using diyne 1 and propyne BMIDA 2 (Table 1).

Optimization provided a system that delivered BMIDA product 3 in good yield (entry 1; for full details, see ESI<sup>‡</sup>). Importantly, control reactions with a complementary Bpin (i.e., pentyne Bpin) were unsuccessful and delivered a complex mixture of products derived from C-B activation, principally protodeboronation. Decreasing the catalyst loading was not tolerated (entry 2). This is directly related to the steric footprint of the BMIDA unit, which restricts catalytic turnover as previously described (vide infra).<sup>32</sup> BINAP was the optimal ligand, with other ligands significantly less effective (e.g., entries 2 and 3). Similarly, other catalyst systems, which have shown utility in other [2+2+2] cycloadditions,<sup>12-23</sup> were less effective (see ESI<sup>‡</sup>). Increases or decreases in temperature offered no improvement (entries 5 and 6). Finally, slow addition of the divne was necessary to control competing reaction kinetics (entry 7): divne reactivity is significantly greater than the internal alkyne leading to dimer- and trimerisation pathways.<sup>32</sup> Slow addition effectuates control allowing productive engagement of the less reactive internal alkyne. Reactions stop upon consumption of

Table 1 Reaction development			
//	BMIDA	[Rh(COD)(MeCN) <sub>2</sub> ]BF <sub>4</sub> (20 mol%) BINAP (40 mol%)	TsN BMIDA
TsN	Me	Acetone, 60 °C	Me
1 (6 equiv)	2	'standard conditions'	3
slow addition			
Entry	Deviation from	'standard conditions'	Yield <sup>a</sup> (%)
1	_		75 $(73)^b$
2	10 mol% catalyst, 20 mol% ligand		39
3	PPh <sub>3</sub> as ligand		<5
4	dppp as ligand		10
5	RT		32
6	80 °C		70
7	Diyne added at outset (no slow addition) 22		) 22

Reactions performed on 0.1 mmol scale. <sup>*a*</sup> Determined by <sup>1</sup>H NMR using an internal standard as an average of two experiments. <sup>*b*</sup> Isolated yield.

the diyne, which is fully consumed. Throughout, no issues were observed with the integrity of the BMIDA unit.

Under the optimized conditions, a series of BMIDA alkynes were successfully accommodated to generate a small library of BMIDA arene products in good to excellent yield (Scheme 2).<sup>39</sup> In some cases, chromatographic purification was difficult and further purification by crystallization was required (see ESI‡).

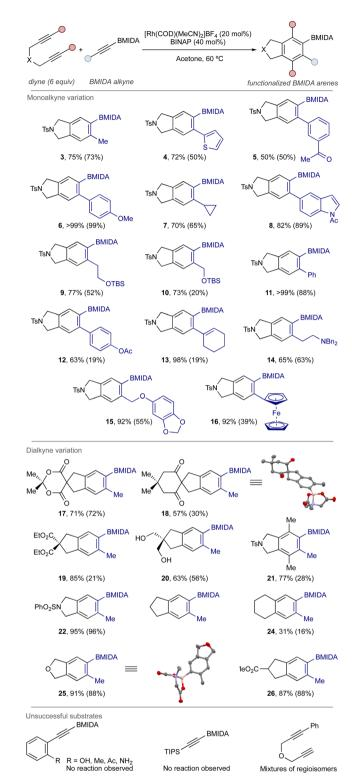
Using the benchmark diyne **1** (products **3–16**), aryl- and heteroaryl BMIDA alkynes were broadly successful. An alkenesubstituted BMIDA alkyne was also tolerated, giving product **13** in high yield and without any issues of alkene migration. Reactivity issues were noted with *ortho*-substituted aryl alkynes.

Lastly, alkyl BMIDA alkynes were readily accommodated, delivering the expected products in good yield. Changes to the tether and substitution of the diyne component was effective (compounds 17–26), with compound 21 perhaps the most notable result – a fully substituted borylated arene obtained in high yield, illustrating the utility of this method towards the generation of densely functionalized arene products. Monosubstituted diynes led to mixtures of product regioisomers. Structural detail was provided through X-ray crystal structure of representative compounds 18 and 25.

Regarding practical accessibility, the relevant BMIDA alkyne starting materials were prepared either through metalationborylation (alkyl BMIDA alkynes) or *via* Sonogashira coupling using acetylene BMIDA (aryl BMIDA alkynes) (see ESI‡).<sup>40</sup>

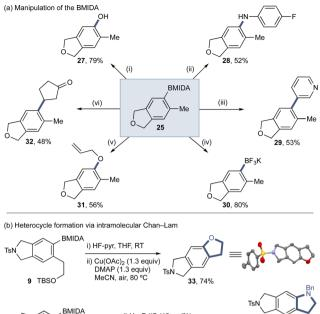
The BMIDA product can be manipulated using a variety of standard reactions to provide a range of functionalized arene scaffolds (Scheme 3a). This includes Brown oxidation (27), direct Chan-Lam amination (28) and etherification (31),<sup>5,6,41</sup> Suzuki-Miyaura cross-coupling (29), formation of the  $BF_3K$ derivative (30), and direct Hayashi conjugate addition (32). Protected phenethyl alcohol derivative 9 and phenethyl amine derivative 14 could be deprotected and undergo direct intramolecular Chan-Lam etherification and amination to deliver fused heterocycle products (Scheme 3b).<sup>41</sup> For 14, the expected indoline 34 was isolated in low yield, with the major product the indole 35, arising from the desired Chan-Lam followed by Cu-mediated oxidation.<sup>42-44</sup> The utility of other protected alkynyl orgnoborons was evaluated through the use of BDAN alkyne 36 (Scheme 3c), which underwent the cycloaddition using the standard conditions (Table 1), displaying good reactivity.

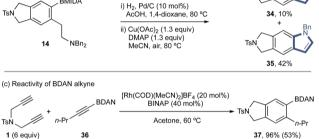
Finally, the importance of steric parameters *vs.* electronic parameters was explored using a series of competition experiments (Scheme 4). A range of aryl acetylene BMIDA compounds with electronically diverse functional groups (variation of  $R^1$ and  $R^2$ ) were prepared and used in competition experiments to assess electronic influence (Scheme 4a). Similarly, a range of functionalized acetylene BMIDA reagents with sterically diverse functional groups (variation of  $R^1$  and  $R^2$ ) were prepared and used in competition experiments to assess steric influence (Scheme 4b). Analysis of product distribution (product 1/product 2) in each dataset, would report on the influence of electronics or sterics, with deviation from 1 indicating some selectivity. An overview of the dataset is shown in Scheme 4c.



Scheme 2 Example scope of the cycloaddition process. Monoalkyne component indicated in blue in products. Yields determined by <sup>1</sup>H NMR, isolated yields (chromatography and/or crystallization) in brackets. See ESI‡ for full details.

Consistent with previous observations,<sup>32</sup> this reaction is principally under steric control. Variation of electronics had little impact on product distribution; however, variation of





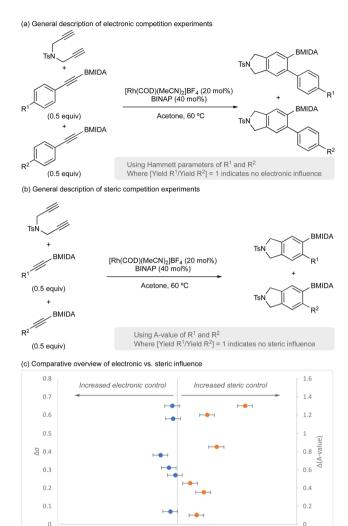
Scheme 3 (a) Product diversification. Conditions from: (i)  $H_2O_2$  (30% aq., 10 equiv.),  $K_3PO_4$  (3 equiv.), THF, RT,  $N_2$ ; (ii) 4-fluoroaniline (2.1 equiv.),  $Cu(OAc)_2$  (1.3 equiv.), DMAP (1.3 equiv.), MeCN, air, 80 °C; (iii) 3-boromopyridine (1.5 equiv.), Pd(dppf)Cl<sub>2</sub> (4 mol%),  $K_3PO_4$  (3 equiv.),  $H_2O$  (3 equiv.), THF, 90 °C,  $N_2$ ; (iv) KHF<sub>2</sub> (4.1 equiv.), MeOH/H<sub>2</sub>O, 70 °C; (v) allyl alcohol (2.1 equiv.), Cu(OAc)<sub>2</sub> (1.3 equiv.), DMAP (1.3 equiv.), MeCN, air, 80 °C; (vi) [Rh(COD)(MeCN)<sub>2</sub>]BF<sub>4</sub> (5 mol%),  $K_3PO_4$  (2 equiv.), PhMe/H<sub>2</sub>O, 100 °C. (b) Heterocycle formation *via* intramolecular Chan–Lam. (c) Utility of BDAN alkyne in the cycloaddition under standard conditions. Yields determined by <sup>1</sup>H NMR, isolated yields in brackets. See ESI‡ for full details.

slow addition

steric footprint of the alkyne had a significant influence, with smaller alkynes more reactive and providing greater productive catalyst turnover. Since BMIDA has a relatively high steric component, this therefore necessitates higher catalyst loading for effective product formation.<sup>32</sup>

In summary, a Rh-catalyzed semi-intermolecular [2+2+2] cycloaddition of internal unactivated alkynes has been developed for the synthesis of functionalized BMIDA-substituted arenes. The process overcomes the key steric limitation, accommodating a diverse range of functionalized BMIDA alkyne and diyne components to deliver borylated arenes in good to excellent yield. The utility of the products has been highlighted through the diversification of the BMIDA unit and the synthesis of fused heterocycles.

J. M. H.-M. thanks the EPSRC Centre for Doctoral Training EaSI-CAT for a PhD studentship. A. J. B. W. thanks the



Scheme 4 Electronic and steric influence on the cycloaddition.

Leverhulme Trust for a Research Fellowship (RF-2022-014) and the EPSRC Programme Grant "Boron: Beyond the Reagent" (EP/W007517/1) for support. We thank Dr Jamie Fyfe, Marek Varga, Dr Matthew West, and Dr George Bell for assistance with starting materials.

Product ratio

## Conflicts of interest

0.2

There are no conflicts to declare.

## Notes and references

- 1 Boronic Acids: Preparation and Applications in Organic Synthesis and Medicine, ed. D. G. Hall, Wiley-VCH, Weinheim, 2005.
- 2 J. W. B. Fyfe and A. J. B. Watson, Chemistry, 2017, 3, 31-55.
- 3 N. Miyaura and A. Suzuki, Chem. Rev., 1995, 95, 2457-2483.

- 4 A. J. J. Lennox and G. C. Lloyd-Jones, Chem. Soc. Rev., 2014, 43, 412-443.
- 5 J. X. Qiao and P. Y. S. Lam, Synthesis, 2011, 829-856.
- 6 M. J. West, J. W. B. Fyfe, J. C. Vantourout and A. J. B. Watson, *Chem. Rev.*, 2019, **119**, 12491–12523.
- 7 P. Tian, H.-Q. Dong and G.-Q. Lin, ACS Catal., 2012, 2, 95-119.
- 8 T. Hayashi and K. Yamasaki, Chem. Rev., 2003, 103, 2829-2844.
- 9 H. C. Brown and T. E. Cole, Organometallics, 1983, 2, 1316-1319.
- 10 E. C. Neeve, S. G. Geier, I. A. I. Mkhalid, S. A. Westcott and T. B. Marder, *Chem. Rev.*, 2016, **116**, 9091–9161.
- 11 J. S. Wright, P. J. H. Scott and P. G. Steel, Angew. Chem., Int. Ed., 2021, 60, 2796–2821.
- 12 W. Reppe, O. Schlichting, K. Klager and T. Toepel, Justus Liebigs Ann. Chem., 1948, 560, 1–92.
- 13 K. P. C. Vollhardt, Angew. Chem., Int. Ed. Engl., 1984, 23, 539-556.
- 14 S. Kotha, E. Brahmachary and K. Lahiri, *Eur. J. Org. Chem.*, 2005, 4741–4767.
- 15 V. Gandon, C. Aubert and M. Malacria, Chem. Commun., 2006, 2209-2217.
- 16 P. R. Chopade and J. Louie, Adv. Synth. Catal., 2006, 348, 2307–2327.
- 17 N. Agenet, O. Buisine, F. Slowinski, V. Gandon, C. Aubert and M. Malacria, Org. React., 2007, 68, 1–302.
- 18 G. Domínguez and J. Pérez-Castells, *Chem. Soc. Rev.*, 2011, **40**, 3430–3444.
- 19 Y. Shibata and K. Tanaka, *Synthesis*, 2012, 323–350.
- 20 Transition-Metal-Mediated Aromatic Ring Construction, ed., K. Tanaka, Wiley, Hoboken, 2013, pp. 3-298.
- 21 S. Kotha, K. Lahiri and G. Sreevani, Synlett, 2018, 2342-2361.
- 22 P. Matton, S. Huvelle, M. Haddad, P. Phansavath and V. Ratovelomanana-Vidal, *Synthesis*, 2022, 4–32.
- 23 B. R. Galan and T. Rovis, *Angew. Chem., Int. Ed.*, 2009, **48**, 2830–2834. 24 V. Gandon, D. Leca, T. Aechtner, K. P. C. Vollhardt, M. Malacria and
- C. Aubert, Org. Lett., 2004, 6, 3405–3407.
- 25 L. Iannazzo, K. P. C. Vollhardt, M. Malacria, C. Aubert and V. Gandon, *Eur. J. Org. Chem.*, 2011, 3283–3292.
- 26 Y. Yamamoto and K. Hattori, Tetrahedron, 2008, 64, 847-855.
- 27 Y. Yamamoto, K. Hattori, J. Ishii, H. Nishiyama and K. Itoh, *Chem. Commun.*, 2005, 4438–4440.
- 28 A.-L. Auvinet, M. Ez-Zoubir, S. Bompard, M. R. Vitale, J. A. Brown, V. Michelet and V. Ratovelomanana-Vidal, *ChemCatChem*, 2013, 5, 2389–2394.
- 29 S. Melnes, A. Bayer and O. R. Gautun, Tetrahedron, 2013, 69, 7910-7915.
- 30 J. R. Struble, S. J. Lee and M. D. Burke, *Tetrahedron*, 2010, 66, 4710–4718.
- 31 R. W. Foster, C. J. Tame, H. C. Hailes and T. D. Sheppard, Adv. Synth. Catal., 2013, 355, 2353–2360.
- 32 J. M. Halford-McGuff, A. M. Z. Slawin and A. J. B. Watson, ACS Catal., 2023, 13, 3463–3470.
- 33 M. Amatore, D. Lebœuf, M. Malacria, V. Gandon and C. Aubert, J. Am. Chem. Soc., 2013, 135, 4576–4579.
- 34 A.-D. Manick, B. Salgues, J.-L. Parrain, E. Zaborova, F. Fages, M. Amatore and L. Commeiras, Org. Lett., 2020, 22, 1894–1898.
- 35 Y. Yamamoto, J. Ishii, H. Nishiyama and K. Itoh, J. Am. Chem. Soc., 2004, **126**, 3712–3713.
- 36 Y. Yamamoto, J. Ishii, H. Nishiyama and K. Itoh, J. Am. Chem. Soc., 2005, 127, 9625–9631.
- 37 E. P. Gillis and M. D. Burke, Aldrichimica Acta, 2009, 42, 17-27.
- 38 J. Li, A. S. Grillo and M. D. Burke, Acc. Chem. Res., 2015, 48, 2297–2307.
- 39 M. C. Kozlowski, Org. Lett., 2022, 40, 7247-7249.
- 40 G. E. Bell, J. W. B. Fyfe, E. M. Israel, A. M. Z. Slawin, M. Campbell and A. J. B. Watson, *Org. Lett.*, 2022, 24, 3024–3027.
- 41 J. M. Halford-McGuff, E. M. Israel, M. J. West, J. C. Vantourout and A. J. B. Watson, *Eur. J. Org. Chem.*, 2022, e202200993.
- 42 K. H. Vardhan, R. G. Satish, K. Ramesh, K. Karnakar and Y. V. D. Nageswar, *Tetrahedron Lett.*, 2012, 3, 3061–3065.
- 43 F. Peng, M. McLaughlin, Y. Liu, I. Mangion, D. M. Tschaen and Y. Xu, J. Org. Chem., 2016, 81, 10009–10015.
- 44 B. Huang, H. Tian, S. Lina, M. Xie, X. Yu and Q. Xu, *Tetrahedron Lett.*, 2013, 54, 2861–2864.

Open Access Article. Published on 26 2566. Downloaded on 27//2567 18:43:53. This article is licensed under a Creative Commons Attribution 3.0 Unported Licence.