ChemComm





View Article Online View Journal | View Issue

Check for updates

Cite this: Chem. Commun., 2023, 59, 4499

Received 18th December 2022, Accepted 20th March 2023

DOI: 10.1039/d2cc06887g

rsc.li/chemcomm

Radical-mediated remote migration of quinoxalinones[†]

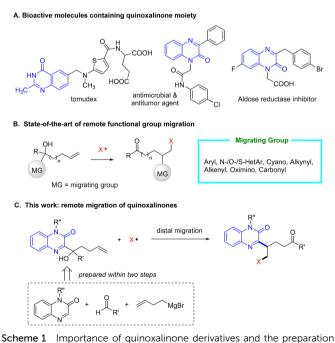
Chenyang Chang,‡^a Qi Zhang,‡^a Xinxin Wu¹^b and Chen Zhu¹^b *^{ab}

Disclosed herein is the first example of radical-mediated remote migration of quinoxalinones. The quinoxalinonyl-functionalization of alkenes employs the quinoxalinone-substituted tertiary bishomoallylic alcohols as substrates, proceeds through intramolecular 1,4-quinoxalinone migration, and gives rise to complex γ -quinoxalinone-substituted aliphatic ketones. A set of external radicals is compatible with this method. The protocol features broad tolerance of functional groups, good adaptability to various external radicals and high product diversity, and opens a new door for the synthesis of quinoxalinone derivatives.

Nitrogen-containing heteroarenes are extensively present in natural products and drug molecules,¹ among which quinoxalinone often serves as the pharmacophore of bioactive compounds. For instance, they are widely exploited in anti-tumour and anti-bacteria agents, HIV-1 reverse transcriptase inhibitors, anticoagulants, and hypoglycaemic agents (Scheme 1A).² In view of broad prospects in application, the preparation of quinoxalinone derivatives has attracted great attention over the past few years.³ The most common approaches rely on the Minisci reaction by adding various alkyl radicals to the parent quinoxalinone.⁴ Alkenes are easily available and can act as the precursor of alkyl radicals that engage in the Minisci reaction.⁵ Nevertheless, this approach is generally limited to activated alkenes, in particular styrene derivatives which only generate benzyl radicals in the reaction.

Remote functional group migration (FGM) provides an efficient strategy for the transformations of unactivated alkenes.⁶ We and others have comprehensively investigated the FGM reactions, where a portfolio of functional groups including aryls,⁷ heteroaryls,⁸ cyano,⁹ alkynyl,¹⁰ alkenyl,¹¹ oximino,¹² and carbonyl,^{12a,13} showcase excellent migratory aptitudes (Scheme 1B). We conceive to study the migration of quinoxalinones and apply it to the construction of complex quinoxalinone derivatives. While the migration of several azaarenes, such as (benzo)thiazole, (benz)oxazole, (benz)imidazole, pyridine, quinoline, and pyrimidine, has been well established, the migrating behavior of quinoxalinone remains unaddressed.

Herein, we provide proof-of-principle studies for radicalmediated remote migration of quinoxalinones (Scheme 1C). The transformation employs strategically designed quinoxalinonesubstituted tertiary bishomoallylic alcohols as substrates, which are conveniently accessed in two steps, the Minisci-type reaction



Scheme 1 Importance of quinoxalinone derivatives and the preparation *via* remote migration of quinoxalinone.

 ^a Key Laboratory of Organic Synthesis of Jiangsu Province, College of Chemistry, Chemical Engineering and Materials Science, Soochow University, 199 Ren-Ai Road, Suzhou, Jiangsu 215123, People's Republic of China. E-mail: chzhu@suda.edu.cn

^b Frontiers Science Center for Transformative Molecules and Shanghai Key Laboratory for Molecular Engineering of Chiral Drugs, Shanghai Jiao Tong University, 800 Dongchuan Road, Shanghai 200240, People's Republic of China. E-mail: chzhu@sjtu.edu.cn

[†] Electronic supplementary information (ESI) available. See DOI: https://doi.org/ 10.1039/d2cc06887g

[‡] These authors contributed equally.

Table 1 Reaction parameter survey^a

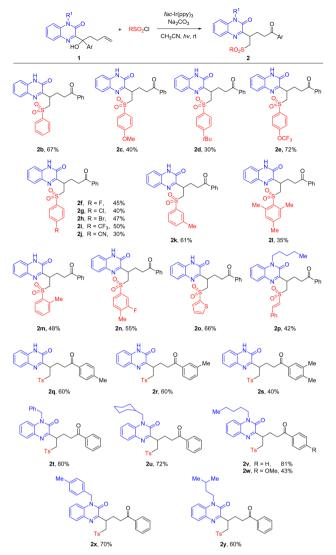
		+ TsCl Photocatalyst Base Solvent	H N Ts	O Ph
	1a		2a	
Entry	Base	Photocatalyst	Solvent	Yield ^{b} (%)
1	Na ₂ CO ₃	<i>fac</i> -Ir(ppy) ₃	CH ₃ CN	70
2	Na_2CO_3	<i>fac</i> -Ir(ppy) ₃	EtOAc	30
3	Na_2CO_3	<i>fac</i> -Ir(ppy) ₃	DCM	18
4	Na_2CO_3	<i>fac</i> -Ir(ppy) ₃	THF	26
5	Na_2CO_3	fac-Ir(ppy) ₃	DMF	15
6	Na_2CO_3	fac-Ir(ppy) ₃	Acetone	22
7	K_2CO_3	fac-Ir(ppy) ₃	CH_3CN	43
8	K_2HPO_4	fac-Ir(ppy) ₃	CH ₃ CN	45
9	NaHCO ₃	fac-Ir(ppy) ₃	CH ₃ CN	55
10	KHCO ₃	fac-Ir(ppy) ₃	CH ₃ CN	64
11	NaOAc	fac-Ir(ppy) ₃	CH ₃ CN	51
12	Na_2CO_3	[Ir(dF(CF ₃)ppy) ₂ (dtbbpy)]PF ₆	CH ₃ CN	31
13	Na_2CO_3	Ir(ppy) ₂ (dtbbpy)PF ₆	CH ₃ CN	38
14	Na_2CO_3	$Ru(bpy)_3Cl_2 \cdot 6H_2O$	CH ₃ CN	28
15	Na ₂ CO ₃	4CzIPN	CH ₃ CN	61
16	Na ₂ CO ₃	Eosin Y	CH ₃ CN	24
17 ^c	Na_2CO_3	<i>fac</i> -Ir(ppy) ₃	CH ₃ CN	65
18^d	Na ₂ CO ₃	fac-Ir(ppy) ₃	CH ₃ CN	74
19^e	Na ₂ CO ₃	_	CH ₃ CN	N.R.
20 ^f	Na_2CO_3	<i>fac</i> -Ir(ppy) ₃	CH ₃ CN	N.D.
~				

^{*a*} Reaction conditions: **1a** (0.2 mmol), TsCl (0.3 mmol, 1.5 equiv.), base (0.2 mmol, 1.0 equiv.) and photocatalyst (3 mol %) in solvent (2.0 mL) were irradiated with 30 W blue LEDs at rt under N₂. ^{*b*} Isolated yield. ^{*c*} 5 W blue LEDs. ^{*d*} 18 W blue LEDs (460 nm). ^{*e*} No photocatalyst. ^{*f*} In the dark.

of adding a carbonyl radical to quinoxalinone followed by the nucleophilic addition of Grignard reagent to the resulting ketone.¹⁴ The reaction of the tertiary alcohols with various external radicals readily proceeds, leading to complex γ -quinoxalinone-substituted aliphatic ketones, otherwise difficult to synthesize, through radical diffunctionalization of unactivated alkenes. Remarkably, this is the first example of radical-mediated quinoxalinone migration.

At the outset, a reaction parameters survey was implemented with the reaction of quinoxalinone-substituted tertiary alcohol 1a and tosyl chloride (Table 1). The reaction proceeded with the use of fac-Ir(ppy)₃ as a photosensitizer, Na₂CO₃ as a base, and acetonitrile as a solvent under blue-light irradiation, leading to the desired product 2a. Then various solvents were investigated (entries 1-6). Among those commonly used solvents, acetonitrile delivered the best yield. A set of bases was subsequently examined, in which no one delivered a better yield than Na₂CO₃ (entries 7-11). Photosensitizers were also briefly screened, showing that others were not as effective as the original one (entries 12-16). Finally, light intensity was evaluated and the yield was further improved to 74% under the irradiation of 18 W blue light (entry 18). Control experiments indicated that the reaction could not occur in the absence of either light or photosensitizer (entries 19 and 20).

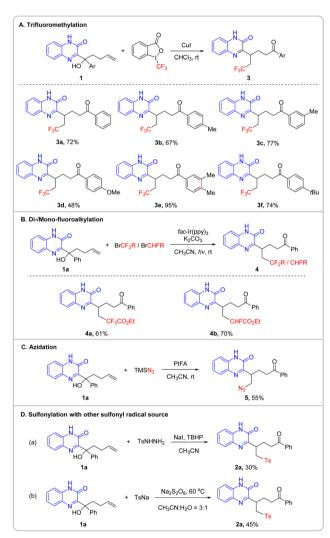
With the optimized reaction conditions in hand, we turned our attention to defining the scope of sulfonyl radicals and tertiary alcohol substrates (Scheme 2), in order to assess the compatibility of functional groups. Firstly, the substituent on



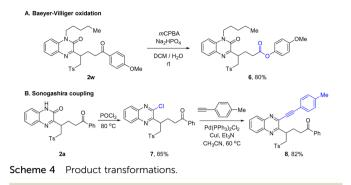
Scheme 2 Scope of different substituted free radicals. Reaction conditions: 1 (0.2 mmol), TsCl (0.3 mmol, 1.5 equiv.), Na_2CO_3 (0.2 mmol, 1.0 equiv.) and *fac*-lr(ppy)₃ (3 mol%) in CH₃CN (2.0 mL) were irradiated with 18 W blue LEDs (460 nm) at rt under N_2 . Yields of isolated products are given.

the aryl sulfonyl chlorides was investigated. The substrates bearing either electron-rich or deficient groups were apt to afford the corresponding products (2b-2k). Many common groups such as halides and cyano were tolerated in the reaction. Steric hindrance caused a decline in yield, as shown in the examples bearing an ortho-substituent (2l and 2m). Heteroaryls such as thienyl sulfonyl radicals and vinyl sulfonyl radicals were amenable to the reaction, giving rise to the corresponding products 20 and 2p in useful yields. The substituent of tertiary alcohols 1 could also be varied. Adding extra functional groups on the aryl, such as methyl, did not interfere with the reaction (2q-2s). In addition to the parent quinoxalinone, the migration of functionalized quinoxalinones with protecting groups was investigated. The quinoxalinone bearing either a benzyl or alkyl protecting group readily migrated in the reaction, leading to the corresponding products within appreciably improved yields (2t-2y).

Other types of external radicals instead of sulfonyl radicals that triggered the migration reaction were explored, to assess the generality of the protocol (Scheme 3). Trifluoromethyl radicals derived from Togni's reagent in the presence of catalytic CuI readily added to the substrates, leading to the trifluoromethylation products in modest to high yields (Schemes 3A, 3a–3f). Likewise, changing the substitution of tertiary alcohols 1 did not impede the desired transformations. The reaction of 1a with difluoroalkyl and monofluoroalkyl radicals generated under photochemical conditions smoothly proceeded to give the corresponding products in good yields



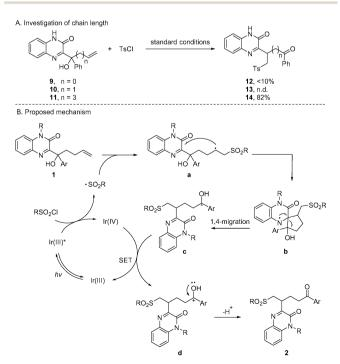
Scheme 3 Assessment of external radicals. (A) Reaction conditions: 1 (0.2 mmol), Togni's reagent II (0.4 mmol, 2.0 equiv.), CuI (20 mol %) in CHCl₃ (2.0 mL) at rt under N₂. Yields of isolated products are given. (B) 1a (0.2 mmol), BrCF₂CO₂Et or BrCHFCO₂Et (0.4 mmol, 2.0 equiv.), fac-Ir(ppy)₃ (3 mol %) and K₂CO₃ (0.2 mmol, 1.0 equiv.) in CH₃CN (2.0 mL) were irradiated with 30 W blue LEDs at rt under N₂. (C) 1a (0.2 mmol), TMSN₃ (0.8 mmol, 4.0 equiv.) and PIFA (0.4 mmol, 2 equiv.) in CH₃CN (2.0 mL) at rt under N₂. (D) (a) 1a (0.2 mmol), TsNHNH₂ (0.3 mmol, 1.5 equiv.), Nal (0.1 mmol, 50 mol %), and TBHP (0.5 mmol, 2.5 equiv.) in CH₃CN (2.0 mL) at rt under N₂. (b) 1a (0.2 mmol), TsNa (0.4 mmol, 2.0 equiv.) and Na₂S₂O₈ (0.6 mmol, 3.0 equiv.) in CH₃CN/H₂O (2.0/0.2 mL) at 60 °C under N₂.



(Schemes 3B, **4a** and **4b**). Moreover, the reaction of **1a** with azido radicals furnished the azidation product in a useful yield (Scheme 3C, **5**). Other sulfonyl radical precursors such as TsNHNH₂ and TsNa were also suitable for the radical sulfonylation, giving rise to product **2a**, respectively (Scheme 3D).

The utility of this method was further manifested by converting the product to other valuable molecules. For instance, ketone product 2w could be transformed into ester 6 by Baeyer–Villiger oxidation (Scheme 4A). The treatment of quinoxalinone with POCl₃ resulted in 2-chloroquinoxaline 7, which was subject to Sonogashira coupling to afford the complex alkyne product 8 (Scheme 4B).

The chain length of tertiary alcohols was investigated to probe the preferable transition state of the migrating step (Scheme 5A). While the reaction of **9** (n = 0) and **10** (n = 1) did not provide satisfactory outcomes, the conversion of **11** (n = 3) to product **14** delivered a high yield similar to that of **1a**. These results suggested that 1,4- or 1,5-migration of quinoxalinones



Scheme 5 Proposed reaction mechanism.

readily proceeded *via* a kinetically favored five- or six-membered transition state.

On the basis of the experimental results, a plausible mechanism is depicted in Scheme 5B. Firstly, the transition of Ir(m)species to the excited state is enabled by visible-light irradiation, and generates a sulfonyl radical from sulfonyl chloride and Ir(m) species *via* SET. Adding the sulfonyl radical to 1 gives rise to alkyl radical **a**, which undergoes intramolecular cyclization of quinoxalinone to generate a spiro intermediate **b**. The subsequent *N*-centered radical promoted ring opening accomplishes the 1,4-migration of quinoxalinone, and results in ketyl radical **d**. Single-electron oxidation of **c** to cation **d** by Ir(m)species followed by deprotonation furnishes final product 2, and regenerates Ir(m) species to perpetuate the photoredox catalytic cycle.

In summary, we have disclosed the radical-mediated remote migration of quinoxalinones for the first time. It presents a new supplement to the precedent examples of functional group migration. The reaction proceeds through intramolecular 1, 4-quinoxalinone migration, leading to a variety of complex γ -quinoxalinone-substituted aliphatic ketones in synthetically useful yields. The protocol features wide tolerance of functional groups, good adaptability to external radicals and high product diversity, and opens a new door for the synthesis of quinoxalinone derivatives.

We are grateful for the financial support from the National Natural Science Foundation of China (Grant no. 22171201, 22001185, 21971173), the Natural Science Foundation of Jiangsu Province (BK20200852), the Project of Scientific and Technologic Infrastructure of Suzhou (SZS201905), and the Priority Academic Program Development of Jiangsu Higher Education Institutions (PAPD).

Conflicts of interest

There are no conflicts to declare.

Notes and references

- For selected reviews: (a) J. P. Michael, Nat. Prod. Rep., 1999, 16, 675;
 (b) A. A. Kalinin and V. A. Mamedov, Chem. Heterocycl. Compd., 2011,
 46, 1423; (c) L. Zhang, X. Peng, G. L. V. Damu, R. Geng and C.-H. Zhou, Med. Res. Rev., 2014, 34, 340; (d) M. D. Matveeva,
 R. Purgatorio, L. G. Voskressensky and C. D. Altomare, Future Med. Chem., 2019, 11, 2735.
- For selected reviews: (a) A. Carta, S. Piras, G. Loriga and G. Paglietti, *Mini-Rev. Med. Chem.*, 2006, 6, 1179; (b) X. Li, K.-H. Yang, W.-L. Li and W.-F. Xu, *Drugs Future*, 2006, 31, 979; (c) M. Demeunynck and I. Baussanne, *Curr. Med. Chem.*, 2013, 20, 794; (d) L. Shi, W. Hu, J. Wu, H. Zhou, H. Zhou and X. Li, *Mini-Rev. Med. Chem.*, 2018, 18, 392.
- 3 For selected reviews: (a) X. Jiang, K. Wu, R. Bai, P. Zhang and Y. Zhang, Eur. J. Med. Chem., 2022, 229, 114085; (b) V. Mamedov, RSC Adv., 2016, 6, 42132; (c) Q. Ke, G. Yan, J. Yu and X. Wu, Org. Biomol. Chem., 2019, 17, 5863; (d) J. Berenguer, G. Blay, J. Pedro and C. Vila, Eur. J. Org. Chem., 2020, 6148.
- 4 For selected examples: (a) Y. Gao, Z. Wu, L. Yu, Y. Wang and Y. Pan, Angew. Chem., Int. Ed., 2020, 59, 10859; (b) J. Yang, S. Zhu, F. Wang,

- F. Qing and L. Chu, Angew. Chem., Int. Ed., 2021, 60, 4300;
- (c) P. Ghosh, N. Kown, S. Kim, S. Han, S. Lee, W. An, N. Mishra,
- S. Han and I. Kim, *Angew. Chem., Int. Ed.*, 2021, **60**, 191; (*d*) J. Yu, X. Zhang, X. Wu, T. Liu, Z.-Q. Zhang, J. Wu and C. Zhu, *Chem*, 2023, **9**, 472.
- 5 For selected examples: (a) X. Li, J. Grokopf, C. Jandl and T. Bach, Angew. Chem., Int. Ed., 2021, **60**, 2684; (b) M. Bhuyan, S. Sharma and G. Baishya, Org. Biomol. Chem., 2022, **20**, 1462; (c) D. Zheng and A. Studer, Org. Lett., 2019, **21**, 325.
- 6 For selected reviews on FGM, see: (a) X. Wu, S. Wu and C. Zhu, *Tetrahedron Lett.*, 2018, **59**, 1328; (b) X. Wu and C. Zhu, *Acc. Chem. Res.*, 2020, **53**, 1620; (c) X. Wu, Z. Ma, T. Feng and C. Zhu, *Chem. Soc. Rev.*, 2021, **50**, 11577; (d) Y. Wei, X. Wu and C. Zhu, *Synlett*, 2022, 1017.
- 7 For selected examples: (a) D. Wu, M. Christian, C. Daniliuc and A. Studer, J. Am. Chem. Soc., 2021, 143, 9320; (b) T. Zhou, F. Luo, M. Yang and Z. Shi, J. Am. Chem. Soc., 2015, 137, 14586; (c) W. Kong, M. Casimiro, E. Merino and C. Nevado, J. Am. Chem. Soc., 2013, 135, 14480; (d) N. Fuentes, W. Kong, F.-S. Luis, E. Merino and C. Nevado, J. Am. Chem. Soc., 2015, 137, 964; (e) X. Liu, F. Xiong, X. Huang, P. Li and X. Wu, Angew. Chem., Int. Ed., 2013, 52, 6962; (f) P. Gao, Y. Shen, R. Fang, X. Hao, Z. Qiu, F. Yang, X. Yan, Q. Wang, X. Gong, X. Liu and Y. Liang, Angew. Chem., Int. Ed., 2014, 53, 7629; (g) Z. Li, M. Wang and Z. Shi, Angew. Chem., Int. Ed., 2021, 60, 186.
- For selected examples: (a) Z. Wu, D. Wang, Y. Liu, L. Huan and C. Zhu, J. Am. Chem. Soc., 2017, 139, 1388; (b) H. Zhang, L. Kuo, D. Chen, M. Ji, X. Bao, X. Wu and C. Zhu, Org. Lett., 2020, 22, 5947; (c) J. Yu, Z. Wu and C. Zhu, Angew. Chem., Int. Ed., 2018, 57, 17156; (d) J. Liu, S. Wu, J. Yu, C. Lu, Z. Wu, X. Wu, X.-S. Xue and C. Zhu, Angew. Chem., Int. Ed., 2020, 59, 8195; (e) J. Jeon, Y.-T. He, S. Shin and S. Hong, Angew. Chem., Int. Ed., 2020, 59, 281; (f) M. Ji, X. Wang, J. Liu, X. Wu and C. Zhu, Sci. China: Chem., 2021, 64, 1703; (g) M. Ji, C. Chang, X. Wu and C. Zhu, Chem. Commun., 2021, 57, 9240.
- 9 For selected examples: (a) Z. Wu, R. Ren and C. Zhu, Angew. Chem., Int. Ed., 2016, 55, 10821; (b) R. Ren, L. Huan and C. Zhu, Adv. Synth. Catal., 2017, 359, 3052; (c) M. Ji, Z. Wu, J. Yu, X. Wan and C. Zhu, Adv. Synth. Catal., 2017, 359, 1959; (d) M. Ji, Z. Wu and C. Zhu, Chem. Commun., 2019, 55, 2368; (e) C. Chang, H. Zhang, X. Wu and C. Zhu, Chem. Commun., 2022, 58, 1005.
- For selected examples: (a) Y. Xu, Z. Wu, J. Jiang, Z. Ke and C. Zhu, Angew. Chem., Int. Ed., 2017, 56, 4545; (b) X. Tang and A. Studer, Chem. Sci., 2017, 8, 6888; (c) J. Liu, W. Li, J. Xie and C. Zhu, Org. Chem. Front., 2018, 5, 797; (d) M. Wang, H. Zhang, J. Liu, X. Wu and C. Zhu, Angew. Chem., Int. Ed., 2019, 58, 17646.
- 11 For selected examples: *(a)* X. Tang and A. Studer, *Angew. Chem., Int. Ed.*, 2018, 57, 814; *(b)* A. Hossay, M. Josep, M. Mostafa, J. Derek, R. Robin, F. Natalie and C. Jonathan, *Angew. Chem., Int. Ed.*, 2019, 58, 2418; *(c)* J. Yu, H. Zhang, X. Wu and C. Zhu, *CCS Chem.*, 2021, 3, 1426; *(d)* Y. Wei, H. Zhang, X. Wu and C. Zhu, *Angew. Chem., Int. Ed.*, 2021, 60, 20215.
- 12 For selected examples: (a) J. Yu, D. Wang, Y. Xu, Z. Wu and C. Zhu, Adv. Synth. Catal., 2018, 360, 744; (b) N. Wang, J. Wang, Y. Guo, L. Li, Y. Sun, Z. Li, H. Zhang, Z. Guo, Z. Li and X. Liu, Chem. Commun., 2018, 54, 8885.
- 13 For selected examples: (a) Z.-L. Li, X.-H. Li, N. Wang, N.-Y. Yang and X.-Y. Liu, Angew. Chem., Int. Ed., 2016, 55, 15100; (b) C. Morrill, A. Peter, I. Amalina, E. Pye, G. Crisenza, N. Kaltsoyannis and D. Procter, J. Am. Chem. Soc., 2022, 144, 13946; (c) W. Yao, G. Zhao, Y. Wu, L. Zhou, U. Mukherjee, P. Liu and M. Ngai, J. Am. Chem. Soc., 2022, 144, 3353; (d) G. Zhao, W. Yao, I. Kevlishvili, J. Mauro, P. Liu and M. Ngai, J. Am. Chem. Soc., 2021, 143, 8590.
- 14 (a) X. Zeng, C. Liu, X. Wang, J. Zhang, X. Wang and Y. Hu, Org. Biomol. Chem., 2017, 15, 8929; (b) J.-W. Yuan, J.-H. Fu, S.-N. Liu, Y.-M. Xiao, P. Mao and L.-B. Qu, Org. Biomol. Chem., 2018, 16, 3203; (c) J. Lu, X.-K. He, X. Cheng, A.-J. Zhang, G.-Y. Xu and J. Xuan, Adv. Synth. Catal., 2020, 362, 2178; (d) L.-Y. Xie, Y.-S. Bai, X.-Q. Xu, X. Peng, H.-S. Tang, Y. Huang, Y.-W. Lin, Z. Cao and W.-M. He, Green Chem., 2020, 22, 1720.