ChemComm



COMMUNICATION

View Article Online



Cite this: Chem. Commun., 2018, 54 1233

Received 24th October 2017 Accepted 29th November 2017

DOI: 10.1039/c7cc08214b

rsc.li/chemcomm

Lithium diamidodihydridoaluminates: bimetallic cooperativity in catalytic hydroboration and metallation applications†\$

Victoria A. Pollard, Samantha A. Orr, Ross McLellan, Alan R. Kennedy, 🕒 Eva Hevia nd Robert E. Mulvey *

Cooperativity between the Li and Al centres is implicated in catalytic hydroboration reactions of aldehydes and ketones with pinacolborane via heteroleptic lithium diamidodihydridoaluminates. In addition to implementing hydroalumination, these versatile heteroleptic ates can also perform as amido bases as illustrated with an acidic triazole.

The application of main group complexes in homogeneous catalysis is currently gaining momentum, driven by a quest to supplement expensive and low abundant precious transition metals by more earth abundant sustainable alternatives. Aluminium is the most abundant metal in the earth's crust and has low toxicity. Its compounds have therefore been the focus of an increasing number of studies and find application in a range of chemical processes including as catalysts for dehydrocoupling, hydrosilylation and hydroboration, ¹⁻³ as well as small molecule activation by frustrated Lewis pairs (FLP)⁴⁻⁶ and trans-metal-trapping.⁷

Catalytic hydroboration of aldehydes and ketones has been reported for several Al-based catalysts, such as I-IV (Fig. 1).8-11 Roesky reported one of the first Al hydride complexes stabilised by a β -diketiminate ligand, I (Fig. 1) that is an active catalyst for hydroboration of terminal alkynes and organic carbonyls.¹ Notably, Cowley and Thomas utilised DIBAL-H, IV (Fig. 1), and Et₃Al·DABCO for alkyne hydroboration.¹¹

It is significant that to date most Al-based catalysts for such hydroboration reactions involve neutral complexes. Given our interest in bimetallic systems that can function synergistically under stoichiometric regimes, 12 and recent advances suggesting that borates are crucial reaction intermediates in hydroboration, 13,14 we propose that aluminates would exhibit even greater reactivity. In this contribution we introduce anionic complexes to this important emerging area through a series of heteroleptic lithium

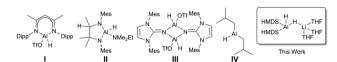


Fig. 1 Selected reported aluminium hydride catalysts for hydroboration reactions

diamidodihydridoaluminate complexes with the bulky 1,1,1,3,3,3hexamethyldisilazide ligand [HMDS, (Me₃Si)₂N⁻]. We show that (i) the performance of the anionic [(HMDS)₂Al(H)₂] moiety in hydroboration reactions of aldehydes and ketones can be influenced by the nature of Lewis donor solvation of the Li centre; (ii) an intermediate from a stoichiometric reaction with benzaldehyde retains both metal centres following hydride transfer; and (iii) while HMDS acts as a stabilising spectator in the hydroboration reactions, it can operate as a base with a suitably acidic aromatic substrate, establishing the dual functionality of these ates.

Reaction of LiAlH4 with two equivalents of HMDS(H) in THF yielded the heteroleptic diamidodihydride (HMDS)₂AlH(μ-H)Li(THF)₃, 1, as colourless crystals in 61% yield. Fig. 2a shows the molecular, contacted ion pair (CIP) structure of 1. A Cambridge Structural Database search identified a similar compound, (HMDS)2-Al(μ-H)₂Li(OEt₂)₂, 2, prepared by Stalke. ¹⁵ Complex 1 contains one terminal hydride and one bridging hydride ligand between the Al and Li centres, whereas both hydrides bridge in 2. Towards obtaining a solvent-separated ion pair (SSIP) variant, donor ligand exchange was performed on 2 with 12-crown-4, PMDETA (N,N,N',N",N"-pentamethyldiethylenetriamine), TMEDA (N,N,N',N'-tetramethylethylenediamine) and Me₆-TREN (Scheme 1). The products $(HMDS)_2Al(\mu-H)_2Li(L)$ (L = 12crown-4, 3), $(HMDS)_2AlH(\mu-H)Li(L)$ (L = PMDETA, 4) and $[(HMDS)_2AlH_2][Li(L)]$ [L = $(TMEDA)_2$, 5 or Me₆-TREN, 6] are obtained. Fig. 2 depicts the crystallographically-determined structures of 1, 3 and 5, with those of 4 and 6 in the ESI.‡ In 3 both hydrides bridge and 12-crown-4 binds to Li in a κ^4 manner. 4 has only one bridging hydride, with the second bonded solely to Al. TMEDA and Me₆-TREN, generated SSIPs 5

WestCHEM, Department of Pure and Applied Chemistry, University of Strathclyde, Glasgow, G1 1XL, UK. E-mail: r.e.mulvey@strath.ac.uk

[†] Dedicated to Professor Phil Power on the happy occasion of his 65th birthday. ‡ Electronic supplementary information (ESI) available: Experimental, spectroscopic and crystallographic details. CCDC 1579613-1579620. For ESI and crystallographic data in CIF or other electronic format see DOI: 10.1039/c7cc08214b

Communication ChemComm

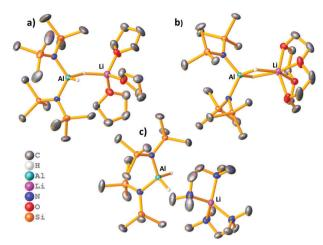
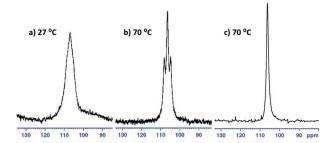


Fig. 2 Molecular structures of (a) 1, (b) 3 and (c) 5. Hydrogen atoms except hydrides, and disordered THF in 1 and TMEDA in 5, and co-crystallised toluene in 3 have been omitted. Thermal ellipsoids are drawn at 40% probability.

and 6 respectively. In 5 and 6 the hydrides reside on Al centres. Li in 5 is in a distorted tetrahedral environment, while in 6 the Me₆-TREN chelates Li leaving one face of it open for contacts between Li and H atoms on a HMDS on the neighbouring Al centre [Li···H-CH₂ distance 2.41(1) Å and 2.99(1) Å]. Note Okuda studied ligand effects on the rate of hydroboration catalysis with [(L)Li][HBPh3], finding Me6-TREN to be superior to other ligands tested.16 A sodium analogue of 1 made using NaAlH₄ generated 7, (HMDS)₂AlH(μ-H)Na(THF)₄ (see ESI‡). For complexes 1 and 4-6 terminal Al-H bond lengths lie in the range 1.54(2)-1.61(5) Å, while the Al- μ H range [1.57(2)-1.61(2) Å] is similar. Li-H bond lengths for 1 and 4 are 1.83(2) Å and 1.81(2) Å, respectively. These compare to those in 2 (Al-H 1.62(2)/1.55(2) Å, Li-H 1.89(2)/1.97(2) Å). In comparison, 3 has longer Li-H bond lengths of, 2.13(2) Å and 2.11(2) Å.

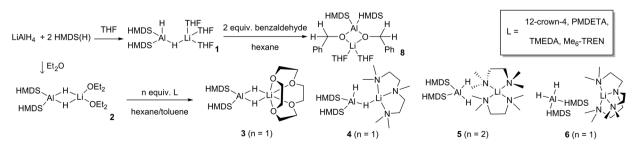
In all cases, it was not possible to observe the hydride signals in the ¹H NMR spectrum. This is unsurprising since both ²⁷Al and ⁷Li are quadrupolar nuclei. However, a ¹H{²⁷Al} NMR experiment revealed a new, broad singlet at approximately 3.8 ppm in each case. Integrating to two, this signal lies in the expected chemical shift range for an Al-H signal. In crystalline 1 and 4 the hydrides are inequivalent, and so the broad singlet in ¹H{²⁷Al} NMR indicates that the exchange of the inequivalent hydrides is fast on the NMR time scale.



(a and b) 27 Al NMR spectra of **3**; a triplet resolves at 70 °C, $^{1}J_{Al-H}$ = Fig. 3 173.6 Hz. (c) ²⁷Al{¹H} NMR experiment shows the triplet has collapsed to a

However, a variable temperature ¹H{²⁷Al} NMR experiment with $1(-40 \,^{\circ}\text{C} \text{ to } 70 \,^{\circ}\text{C})$ did not give a sharp singlet, or the resolution of two signals. In comparison, the ¹H NMR chemical shifts for the hydride signals in LiAlH₄·Me₆-TREN appear as a broad singlet at 3.86 ppm. 17 A high temperature 27 Al NMR experiment on 3 shows that as the temperature is increased the signal becomes sharper, and at 70 °C a triplet is resolved (¹J_{Al-H}, 173.6 Hz) (Fig. 3). This is consistent with reported ${}^{1}J_{Al-H}$ couplings (e.g., for [AlH₂(NEt₂)₂]⁻, 175 Hz). 18 Despite the SSIP structures in solid 5 and 6, DOSY NMR studies for 1-6 indicate that all species are CIP in C₆D₆ solution (see ESI‡). Thus, the level of solvation on the Li centre appears to play a key role in the resulting catalytic performance (see below).

Several examples exist of Al hydrides that can act as catalysts for hydroboration of carbonyls.1 Encouraged by these studies we screened 1 for catalytic activity. Benzaldehyde, pinacolborane (HBpin), and a catalytic loading of 1 (1 mol%) in C₆D₆ were placed in a J. Young's NMR tube and the ¹H and ¹¹B NMR spectra were monitored over time. After 2 h, 81% of the hydroborated product was obtained. (Table 1; entry a). The substrate scope includes a range of functional groups (Table 1; a-g). Notably, halides are compatible with this system; 4-bromobenzaldehyde was cleanly converted to the borate ester in 82% yield in 2 h. The α,β-unsaturated cinnamaldehyde was selectively hydroborated at the carbonyl group in 76% yield. The bulky mesitaldehyde required heating to 70 °C for 8 h to obtain 52% yield, with no further conversion observed over 16 h. In comparison to 1, Nembenna used 0.5-1 mol% of II (Fig. 1) to achieve good to excellent yields at room temperature in 0.33 h with a range of aldehydes.9



Scheme 1 Synthesis of heteroleptic lithium diamidodihydridoaluminates complexes 1-6, and of bis-benzyloxide complex, (HMDS)₂Al(μ-OCH₂Ph)₂Li(THF)₂, 8.

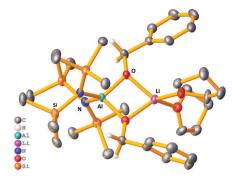
ChemComm

Table 1 Catalytic hydroboration of aldehydes and ketones using **1** in C_6D_6

Catalysis performed in C₆D₆, at room temperature, 1 mol% pre-catalyst. ¹H NMR yields relative to internal standard hexamethylcyclotrisiloxane. [*] heated to 70 °C.

Hydroboration of ketones was examined next, using 1 mol% of 1 in C₆D₆ at room temperature. Reaction times were generally found to be longer than with aldehydes. Again, a range of different functionalities were tolerated (Table 1; h-n). Heteroaromatics are compatible: 2-benzoylpyridine is hydroborated cleanly at the carbonyl. As with mesitaldehyde, bulky 2,4,6trimethyl acetophenone required heating at 70 °C. Deprotonation of the acidic (C=O)Me group could possibly be interfering in this case, though NMR data did not show any significant amounts of the corresponding Bpin enolate. Alkyl ketones are also tolerated with cyclohexanone requiring 2 h to reach 91% yield. These results are in keeping with those with other Al catalysts: for example, Nembenna used 2 mol% of II (Fig. 1) to hydroborate a range of ketones in high yields in 3-4 h,9 while Roesky used 2 mol% of I for hydroboration of acetophenone (51% in 6 h).8 1 achieves 80% yield in 4 h with acetophenone.

The stoichiometric reaction of 1 with two equivalents of benzaldehyde yielded crystals of hydrometallated product 8, (HMDS)₂Al(μ-OCH₂Ph)₂Li(THF)₂ (Scheme 1 and Fig. 4). Roesky used DFT calculations to propose that the rate determining step of carbonyl hydroboration by Al catalyst, I, is hydroalumination to give a benzyloxide product.8 8, as the hydrometallated product, is in keeping with this postulate, though here the substrate initially binds to Li not Al. Significantly, applying 8 in a catalytic quantity (1 mol%) for hydroboration of



Molecular structure of 8, disordered THF ligands and hydrogen atoms (except benzyloxide CH₂) omitted for clarity. Thermal ellipsoids drawn at 40% probability.

benzaldehyde with HBpin generates the desired product in 80% yield after 2 h. This result is akin to that using catalytic 1, proving that 8 is catalytically competent. The catalysis with Na analogue 7 was found to be less efficient than 1, suggesting a possible alkali metal effect. LiAlH₄ was also tested for catalytic activity using solid LiAlH4 in 10 mol% (for ease of weighing owing to its lower molecular weight), and for comparison the catalysis with 1 was repeated using 10 mol% (0.05 mmol). It was found the catalysis with 10 mol% of 1 reached 81% within 0.25 h before the reaction plateaued out, whereas using catalytic LiAlH₄ gave 94% within 0.25 h. While this result is slightly better, unlike LiAlH₄, 1 hydrolyses slowly, is easily employed in known lower catalyst loadings, and has a well-defined molecular structure that provides insights into the tandem hydroalumination process (e.g. via 8). Surprisingly, LiAlH₄ has only been used catalytically in a few instances including the hydrosilylation of olefins and dehydrocoupling of amine boranes. 19-23

Next, the Lewis donor effect on the catalysis was probed using acetophenone as substrate. Table 2 shows a perceptible trend in catalysis efficiency. For example, 1, bearing three labile THF ligands outperforms 4, containing the non-labile chelating PMDETA ligand. This fact may be due to the ease of displacement of THF compared with one arm of the PMDETA ligand, which would inhibit access of substrate to the active metal centre(s) in a catalytic regime. Expanding upon this idea we repeated hydroboration of acetophenone with 1 and 4 in bulk THF-d₈, rationalising that catalysis would proceed in similar rates, since excess THF replaces the PMDETA ligand from 4. In each case the NMR yield after 4 h is ca. 95%, giving credence to the dramatic solvent effects displayed in these systems in C₆D₆. These data imply the catalysts operate through bimetallic cooperation with the hydride transfer emanating from Al, but the initial substrate coordination occurring at Li, the rate of which depends on the relative lability of the donor ligands. This idea is supported by the structure of 8 where the reduced substrate bridges both Al and Li centres.

Hydroboration relies on 1 donating a hydride to the carbonyl substrate, however we envisaged other reactivity modes may be available to it. Roesky demonstrated hydroboration of terminal alkynes with HBpin to yield boronate esters with deprotonation a pivotal step.3 In that case hydride was the base, but we pondered

Pre-catalyst	Y-ray structure	DOSV structure	% vield at 4 h
the catalyst			
Table 2 Effe	ct on rate of hydrob	oration of acetopher	none by changing

Communication

Pre-catalyst	X-ray structure	DOSY structure	% yield at 4
1	CIP	CIP	80
2	CIP	CIP	60
3	CIP	CIP	50
4	CIP	CIP	29
5	SSIP	CIP	55
6	SSIP	CIP	15
7	CIP	CIP	57
1^a	CIP	CIP	81^b
${\rm LiAlH_4}^a$	_	_	94^b
1^{c} 4^{c}	CIP CIP	CIP CIP	95 ^d 99 ^d

Reactions performed in C₆D₆, room temperature, 1 mol% of precatalyst, all yields relative to internal standard hexamethylcyclotrisiloxane. a 10 mol% pre-catalyst. Yield obtained within 0.25 h. Catalysis performed in d_8 -THF, 1 mol% pre-catalyst, room temperature (see ESI) d Yield obtained within 2 h.

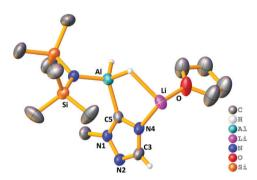


Fig. 5 Asymmetric unit of polymeric structure of 9 with triazole ring atoms labelled. Hydrogen atoms (except hydride and C3-H) and disordered THF molecules have been omitted for clarity. Thermal ellipsoids are drawn at 40% probability.

whether 1 could also exhibit amido basicity. Preliminary investigations with 1-methyl-1,2,4-triazole gave (HMDS)AlH(μH)[C₃H₄N₃]-Li(THF) 9 (yield, 55%) in which the triazole has been aluminated at C5 (Fig. 5). Here one HMDS ligand acts as an internal base.

Conforming to the cooperativity between the two metals, the Li also remains within 9, coordinated to N4 on the triazole ring. Crystalline 9 exists as a one-dimensional polymeric chain propagating via Li-N2 bonds between asymmetric units (see ESI‡). Metallation of triazoles typically requires careful control of reaction conditions, with the metallated intermediates fragmenting at ambient temperature, 24-26 so it is significant this reaction occurred at room temperature.

In conclusion, this first application of anionic aluminates for hydroboration of aldehydes and ketones establishes that

coordination of lithium plays a part though hydride transfer occurs from aluminium, signifying a bimetallic process.

The authors thank the EPSRC (grant, EP/N011384/1 and DTP award to V. A. P.) for funding, and Craig Irving and Alexander Clunie for assistance with analytical facilities. The data set underlying this research can be located at www.10.15129/ 2a1e37f8-5fc5-4df2-aaa6-92751990f568.

Conflicts of interest

There are no conflicts of interest to declare.

Notes and references

- 1 W. Li, X. Ma, M. G. Walawalkar, Z. Yang and H. W. Roesky, Coord. Chem. Rev., 2017, 350, 14-29.
- 2 G. I. Nikonov, ACS Catal., 2017, 7, 7257-7266.
- 3 Z. Yang, M. Zhong, X. Ma, K. Nijesh, S. De, P. Parameswaran and H. W. Roesky, J. Am. Chem. Soc., 2016, 138, 2548-2551.
- 4 M. A. Dureen and D. W. Stephan, J. Am. Chem. Soc., 2009, 131, 8396-8397.
- 5 C. Appelt, H. Westenberg, F. Bertini, A. W. Ehlers, J. C. Slootweg, K. Lammertsma and W. Uhl, Angew. Chem., Int. Ed., 2011, 50, 3925-3928.
- 6 G. Ménard and D. W. Stephan, Angew. Chem., Int. Ed., 2011, 50, 8396-8399.
- 7 D. R. Armstrong, E. Crosbie, E. Hevia, R. E. Mulvey, D. L. Ramsay and S. D. Robertson, Chem. Sci., 2014, 5, 3031-3045.
- 8 Z. Yang, M. Zhong, X. Ma, S. De, C. Anusha, P. Parameswaran and H. W. Roesky, Angew. Chem., Int. Ed., 2015, 54, 10225-10229.
- 9 V. K. Jakhar, M. K. Barman and S. Nembenna, Org. Lett., 2016, 18,
- 10 D. Franz, L. Sirtl, A. Pöthig and S. Inoue, Z. Anorg. Allg. Chem., 2016, 642, 1245-1250.
- 11 A. Bismuto, S. P. Thomas and M. J. Cowley, Angew. Chem., Int. Ed., 2016, 55, 15356-15359.
- 12 R. E. Mulvey and S. D. Robertson, Top. Organomet. Chem., 2014, 47, 129-158.
- 13 Y. Wu, C. Shan, J. Ying, J. Su, J. Zhu, L. L. Liu and Y. Zhao, Green Chem., 2017, 19, 4169-4175.
- 14 N. W. J. Ang, C. S. Buettner, S. Docherty, A. Bismuto, J. R. Carney, J. H. Docherty, M. J. Cowley and S. P. Thomas, Synthesis, DOI: 10.1055/s-0036-1591719.
- 15 A. Heine and D. Stalke, Angew. Chem., Int. Ed. Engl., 1992, 31, 854-855.
- 16 H. Osseili, D. Mukherjee, T. P. Spaniol and J. Okuda, Chem. Eur. J., 2017, 23, 14292-14298.
- 17 A. R. Kennedy, R. McLellan, G. J. McNeil, R. E. Mulvey and S. D. Robertson, Polyhedron, 2016, 103, 94-99.
- 18 J. W. Akitt, Prog. Nucl. Magn. Reson. Spectrosc., 1989, 21, 1-149.
- 19 S. W. Youn and Y. H. Kim, Synlett, 2000, 880-882.
- 20 B. Zeynizadeh and L. Sadighnia, Synth. Commun., 2011, 41, 637-644.
- 21 R. J. Less, H. R. Simmonds, S. B. J. Dane and D. S. Wright, Dalton Trans., 2013, 42, 6337-6343.
- 22 K. Mineo and M. Itoh, Chem. Lett., 1996, 1013-1014.
- 23 M. Itoh, M. Kobayashi and J. Ishikawa, Organometallics, 1997, 16, 3068-3070
- 24 S. Ghose and T. L. Gilchrist, J. Chem. Soc., Perkin Trans. 1, 1991, 775-779.
- 25 R. Raap, Can. J. Chem., 1971, 49, 1792-1798.
- 26 L. Davin, R. McLellan, A. Hernan-Gomez, W. Clegg, A. R. Kennedy, M. Mertens, I. A. Stepek and E. Hevia, Chem. Commun., 2017, 53, 3653-3656.