Organic & Biomolecular Chemistry



REVIEW

View Article Online



Cite this: Ora. Biomol. Chem., 2021. **19**, 4852

Reactions promoted by hypervalent iodine reagents and boron Lewis acids

Ayan Dasgupta, Christian Thiehoff, Paul D. Newman, D. Thomas Wirth The and Rebecca L. Melen *

Understanding the role of boranes in hypervalent iodine chemistry will open up new reactivities which can be utilised in organic synthesis. Due to similar reactivities, λ^3 -iodanes have presented themselves as viable alternatives for many transformations dominated by transition metals whilst mitigating some of the associated drawbacks of metal systems. As showcased by recent reports, boranes can adopt a dual role in hypervalent iodine chemistry that surpasses mere activation of the hypervalent iodine reagent. Increased efforts to harness this potential with diverse boranes will uncover exciting reactivity with high applicability across various disciplines including adoption in the pharmaceutical sciences. This review will be relevant to the wider synthetic community including organic, inorganic, materials, and medicinal chemists due to the versatility of hypervalent iodine chemistry especially in combination with borane activation or participation. We aim to highlight the development of hypervalent iodine compounds including their structure, bonding, synthesis and utility in metal-free organic synthesis in combination with Lewis acidic boranes.

Received 16th April 2021, Accepted 13th May 2021 DOI: 10.1039/d1ob00740h

Introduction

Since the discovery of dichloro(phenyl)- λ^3 -iodane (1) by Willgerodt, chemical curiosity regarding hypervalent iodine

Cardiff University, School of Chemistry, Park Place, Main Building, Cardiff CF10 3AT, Cymru/Wales, UK. E-mail: wirth@cf.ac.uk, MelenR@Cardiff.ac.uk

compounds has resulted in numerous publications concerning their preparation, structure and application. Aside from Willgerodt's reagent, the initial spark that fuelled interest was the discovery of reagents 2 and 6, known as Koser's reagent² and Dess-Martin periodinane (DMP)³ respectively, that are useful in various oxidative processes of organic molecules. 4-6 Further prominent representatives include (diacetoxyiodo) benzene (PIDA, 3), [bis(trifluoroacetoxy)iodo]benzene (PIFA, 4),



Ayan Dasgupta

Dr Ayan Dasgupta received his PhD degree from IIT Madras (India) in 2016 where he worked under supervision of Prof. S. Sankararaman. He subworked sequently with Prof. H. Hopf as an Indigo student exchange **Braunschweig** (Germany) 2013. He later joined TU Munich (Germany) as a postdoctoral research associate in 2017 and worked on hypervalent iodine catalysis under the supervision

of Prof. T. Gulder. Ayan joined the Melen research group as a postdoctoral research associate in 2018. His research focus is on the use of main group elements as catalysts in organic synthesis.



Christian Thiehoff

Dr Christian Thiehoff studied chemistry at the Westfälische Wilhelms–Universität Münster (Germany) and received his M.Sc. in 2014. During this time, he spent several months in the group of Prof. R. A. Batey at the University of Toronto (Canada) in 2013. He completed his doctoral studies under the supervision of Prof. R. Gilmour at Westfälische Wilhelms-Universität Münster (Germany) where his research focused on

the use of stereoelectronic effects in the design of functional small molecules. After a postdoctoral stay in the research group of Dr R. L. Melen at Cardiff University, he is currently working at Evotec (UK) Ltd.

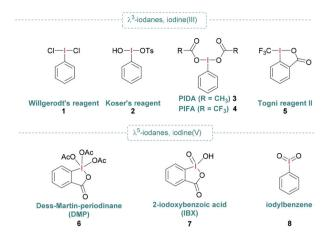


Fig. 1 Representative examples of common λ^3 and λ^5 -iodanes.

Togni reagent II (5), and 2-iodoxybenzoic acid (IBX, 7) (Fig. 1) are also commercially available and remarkably useful for metal-free synthesis due to their high nucleofugality, controllable reactivity, high stability and easy handling. Hypervalent iodine compounds are valuable reagents, having broad applicability in organic synthesis,⁶ and present themselves as non-toxic and environmentally benign alternatives to heavy metals.⁷ Moreover, hypervalent iodine compounds are commonly used in oxidation reactions,^{8–10} they have also found widespread utilisation in functionalisations, and are ideally suited for applications in total synthesis as well as the pharmaceutical industry.^{11,12} When combined with boranes,



Scheme 1 Different mode of acid activation of λ^3 -iodane.

typically Lewis acid, activation of the hypervalent iodine compound occurs as shown in Scheme 1.

However, in some cases, the borane can also play a dual role that goes beyond mere activation, for example by transferring one of its substituents to the hypervalent iodine compound.

Reactivities of hypervalent iodine compounds

The different types of hypervalent iodine compounds reported to date can be classified according to the oxidation state of the iodine atom. Two oxidation states, +3 and +5, are commonly found in these compounds which are generally represented as λ^3 - and λ^5 -iodanes.

Here the superscript states the number of bonds to an atom in comparison with its real or hypothetical parent hydride. λ^7 -Iodanes are also known in which the iodine atom has a +7 oxidation state. The unique structural features of hypervalent



Paul D. Newman

Dr Paul D. Newman obtained his PhD in 1991 under the guidance of Prof. P. Williams at Cardiff University (UK). He then worked as a PDRA with Dr R. Cross and Dr R. Peacock at the University of Glasgow (UK) followed by a return to Cardiff to work with Prof. P. G. Edwards. From 2003–2009 he was a research fellow in the Cardiff Catalysis Institute to which he remains affiliated in his current senior Lecturer role. He has a long-

standing interest in asymmetric coordination compounds and their application notably with phosphine and/or NHC-based ligands and has authored or co-authored 66 publications in the field.



Thomas Wirth

Dr Thomas Wirth is professor of organic chemistry at Cardiff University (UK). He received his PhD after studying chemistry at Bonn (Germany) and the Technical University of Berlin (Germany). After a postdoctoral stay at Kyoto University (Japan) as a JSPS fellow, he worked independently at the University of Basel (Switzerland) before taking up his current position at Cardiff University in 2000. He was invited as a visiting professor to

a number of places: Toronto (1999), Tokyo (2000), Osaka (2004, 2008), Kyoto (2012). He was awarded the Werner-Prize from the New Swiss Chemical Society (2000), the Furusato Award from JSPS London (2013), the Wolfson Research Merit Award from the Royal Society (2016) and the Bader-Award from the Royal Society of Chemistry (2016). In 2016, he was elected as a fellow of The Learned Society of Wales. His main interests of research concern stereoselective electrophilic reactions, oxidative transformations with hypervalent iodine reagents and flow chemistry performed in microreactors.

iodine compounds is the formation of linear, polarisable, formal 3-centre 4-electron bonds (3c-4e⁻ bonds)¹⁴ between the iodine atom and its two *trans* ligands. These bonds are composed of two electrons in the unhybridised 5p-orbital of the iodine atom and an electron of each ligand. This bonding type renders the iodine atom partially positively charged (polarised hypervalent bond) and highly electrophilic making it susceptible towards nucleophilic attack.

The typical reactivity of λ^5 - and λ^7 -iodanes involves oxidative processes, whereas λ^3 -iodanes display two types of reactivity which are determined by the number of heteroatom and carbon-ligands. The first group of compounds within λ^3 -iodanes are of the type RIL₂ and can act as potent oxidising agents. The presence of two heteroatom ligands is an essential requirement for this reactivity. The oxidation reaction consists of a two step process of initial ligand exchange followed by reductive elimination. These two processes constitute the fundamental reactivity behaviour of hypervalent iodine compounds. The second group, of the type R₂IL, comprises two carbon-based ligands and one heteroatom ligand on the iodine atom. These compounds act as group transfer reagents of one carbon ligand (R) to a range of nucleophiles *via* reductive elimination of RI and are poor oxidising reagents. ¹⁵

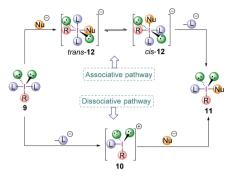
The exact mechanism of the ligand exchange reaction of λ^3 -iodanes is still unclear however, a dissociative or an associative pathway (Scheme 2) can be operative, depending on the nature of the λ^3 -iodanes. The former would proceed *via* the dissociation of a ligand L from λ^3 -iodane 9 generating iodonium ion 10 as an intermediate followed by nucleophilic attack to give compound 11. For the latter, the order of events would be reversed. The coordination of a nucleophile (Nu⁻) to the electrophilic iodine centre in 9 gives the square planar [12-I-4] species *trans*-12 with a *trans*-arrangement of the ligands (L) which is in equilibrium with its *cis*-form (*cis*-12). Subsequent loss of a ligand L yields the iodine(III) compound 11.



Rebecca Melen

Dr Rebecca Melen studied for her PhD degree at the University of Cambridge Following (UK).Postdoctoral studies in Toronto (Canada) with Prof. D. Stephan and Heidelberg (Germany) with Prof. L. H. Gade, she took up a position at Cardiff University (UK) in 2014 where she is now a Reader in Inorganic Chemistry. In 2018, she was awarded an EPSRC early career fellowship and she was the 2019 recipient of the RSC Harrison

Meldola Memorial Prize. Her research interests include diverse aspects of main group reactivity and catalysis, including the applications of main group chemistry in organic synthesis.



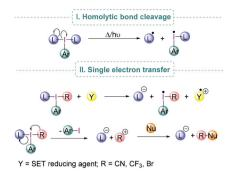
Scheme 2 Ligand exchange reaction of λ^3 -iodanes *via* the associative or dissociative pathway.

Although the dicoordinated intermediate 10 has been observed in gas phase experiments, 17 solution phase based experimental data indicate the presence of trivalent species due to coordination by anions or solvent molecules. On the other hand, isolation and X-ray crystallographic analysis of stable tetracoordinated hypervalent iodine species with a square planar geometry such as the tetrachloroiodate anion strongly corroborates the associative pathway to be most likely. 18

Hypervalent iodine compounds commonly undergo reductive elimination to liberate an iodine(1) species. The exceptionally good leaving group aptitude of a λ^3 -iodane arises from the facile and energetically favourable generation of the monovalent iodine compound in a reductive process. 19 By studying the solvolysis rates of cyclohexenyl derivatives, Ochiai and coworkers20 identified the phenyliodo group as having a remarkably good leaving group capability. It is referred to as a hypernucleofuge (super leaving group) because it was determined to be about 106 times better as a leaving group than the corresponding triflate. Despite the homonymy, reductive elimination in transition metal catalysis differs from that of hypervalent iodine and the same reactivity in the context of hypervalent iodine chemistry should be referred to as ligand coupling, the concerted process retains the stereochemical configuration of the ligands. The actual pathway of the reductive elimination reaction in λ^3 -iodanes depends strongly on the nature of the ligands on the iodine(III) species, the reaction partner, and the reaction conditions.

Other distinct reaction pathways exhibited by λ^3 -iodanes are nucleophilic substitution, elimination, or fragmentation. The nucleophilic substitutions are most common and can proceed through either S_N2 or S_N1 -type processes depending on the capability of the ligand to stabilise the positively charged intermediate. In either case, the same product(s) are formed. Basemediated elimination reactions occur in systems where an acidic proton is present in the α - or β -position of one of the ligands. While β -elimination generates double bonds, 21 α -elimination results in the generation of carbenes. 22 Less common are processes where the reductive elimination includes a fragmentation. 23

Under suitable reaction conditions, iodine(III) compounds may also facilitate transformations which involve the gene-



Scheme 3 Radical pathways in λ^3 -iodane chemistry.

ration of radical species either by homolytic cleavage of the I–L bond (Scheme 3, I) or by Single Electron Transfer (SET) to the λ^3 -iodane (Scheme 3, II).²⁴

Activation of hypervalent iodine compounds

Most reactions employing λ^3 -iodanes require activation of the hypervalent iodine compound²⁵ which is often achieved by addition of a Lewis or Brønsted acid or base. Lewis bases can be additives, the solvent or a substrate. Acid activation is arguably the most frequently employed method among the above mentioned activation modes. A range of Lewis (*e.g.* TMSOTf, BF₃·OEt₂, or metal cations such as Zn, Al, or Mg) or Brønsted (*e.g.* TfOH, TsOH, AcOH, TFA, or HF) acids that are competent in activating the λ^3 -iodane have been investigated.²⁶ Although Lewis/Brønsted acid mediated *cis*-activation or *trans*-activation of λ^3 -iodane are common, recently a double-activation mode for hypervalent iodine reagents has also been reported by Liu (Scheme 1).²⁷

Tricoordinated boron Lewis acids are a popular choice for the activation of hypervalent iodine compounds, such as BF₃, BAr3 and borosilicates. Pervasive use of trivalent boron compounds (typically BF3) to activate hypervalent iodine compounds can be explained due to their high Lewis acidity. The empty p-orbital of the central boron atom can easily be accessed by a lone pair of electrons from a Lewis site in the hypervalent iodine compound enabling activation through increased electrophilicity. This is especially true for iodosylbenzene (15) which is an amorphous, pale yellow solid.²⁸ Its polymeric zigzag structure with O-I···O linkages renders it insoluble in most organic solvents.²⁷ In 1982, Ochiai and coworkers²⁹ suggested that BF3·OEt2 activates iodosylbenzene (15) via coordination of the boron Lewis acid to the oxygen atom breaking up the polymeric structure. Analogously, BF3·OEt2 coordination to the acetate oxygen of diacetoxy(m-nitrophenyl)iodane was assumed to activate the λ^3 -iodane at room temperature to effectively oxidise alcohols to carbonyl compounds (Scheme 4).³⁰

Presumably, the transformation consists of two steps, both of which are catalysed by BF₃. The initial ligand exchange reaction on λ^3 -iodanes with the alcohol afforded 13 with sub-

AcO-OAC
$$R^1R^2CHOH$$
 $BF_3^*OEt_2$ $AcO-OO$ R^1 R^2 R^2 R^2 R^2 R^2 R^2 R^2 R^2

Scheme 4 Lewis acid mediated activation of the λ^3 -iodane.

sequent β-elimination generating aryliodide 14 along with the respective carbonyl compound. A detailed study of the commercially available PIDA (3)/BF3·OEt2 combination utilised a combined experimental and computational approach for the full investigation of the activation phenomenon.³¹ Comparison of the ¹H NMR spectra of PIDA (3) and a mixture of PIDA/ BF₃·OEt₂ (1:1) in CDCl₃ indicated a downfield shift of the aromatic signals in the latter (ca. 0.1 ppm) which implies the formation of an electron-deficient species. ¹H NMR analysis of the titration of PIDA/BF3·OEt2 mixture resulted in the gradual downfield shift of the aromatic and acetyl resonances, confirming the initial finding (Scheme 5). Upon cooling a solution of PIDA/BF₃·OEt₂ in CDCl₃, the single resonance for the acetate ligands splits into two separate signals. This suggests the change of either a fast equilibrium between the BF₃ coordinated and the non-coordinated acetate ligand, or an unsymmetrical species with two distinct acetates. X-ray crystallographic analysis31 of the PIDA-BF3 adduct further corroborates the solution phase NMR analysis as the BF3 unit is coordinated to the carbonyl oxygen of one acetate group. Structural comparison of the adduct and PIDA shows a lengthening of d = 0.13 Å for the I-O bond of the BF₃·OAc ligand (d_{I-O} = 2.15 Å in PIDA, d_{I-O} = 2.28 Å in the adduct) associated with a contraction of the other I-O bond of $d \approx$ $0.07 \text{ Å} (d_{I-O} = 2.076 \text{ Å} \text{ in the adduct}) \text{ indicative of the existence}$ of the cationic acetoxy(phenyl)iodonium. However, no interaction was observed when PIDA (3) was replaced by PIFA (4) which was attributed to the lower basicity of the latter.

A recent study by Hopkins and Murphy revealed that borosilicates can also be used to activate λ^3 -iodanes and successfully employed for the *gem*-difluorination reaction. For these reactions, borosilicate was found to be a better activator compared with BF₃·OEt₂ (Scheme 6).³²

BF₃-mediated synthesis of iodonium salts

Structurally simple iodine(III) compounds are readily obtained by direct oxidation of the corresponding aryliodide precursor

Scheme 5 Synthesis and structure of PhI(OAc)₂·BF₃.

Scheme 6 Borosilicate activation of (difluoroiodo)toluene.

under suitable conditions. 33 For example, PIDA (3) can be synthesised by treating iodobenzene with peracetic acid in the presence of acetic acid. 34

Some λ^3 -iodanes, most often iodosylbenzene (15) and PIDA (3), can themselves serve as precursors for the synthesis of more complex alkenyl(aryl)iodonium (16),35 alkynyl(aryl)iodonium (17)³⁶ or diaryliodonium salts (18) (Scheme 7).³⁵ Alkenyl (aryl)iodonium compounds represent versatile intermediates providing access to functionalised alkenes upon reaction with a variety of nucleophiles via an addition-elimination process (a formal S_N 2-type reaction). Additionally, they can undergo α or β-elimination reactions to yield alkylidene carbenes or alkynes, respectively. Reaction of a nucleophilic alkene with 15 or 3 in the presence of BF3·OEt2 followed by anion exchange with NaBF4 yields the corresponding alkenyl(aryl)iodonium tetrafluoroborates 16 in a stereospecific fashion. Synthesis of vinyliodonium salts can be obtained from the reaction between the corresponding β,β-disubstituted vinylsilanes, vinylboronic acid esters and iodine(III) species. It's noteworthy that this electrophilic substitution reaction leads to retention of configuration of the olefin. Using this reaction condition, (E)-alk-1-envlboronates stereoselectively afforded (E)-alk-1-envliodonium salts.

Okuyama reported that alkenylboronic esters bearing an acyloxy, alkoxy, or methoxycarbonyl group reacted with PIDA (3) in the presence of BF₃·OEt₂ to give the alkenyliodonium tetrafluoroborates with complete inversion of configuration.³⁷ Thus (*E*)- and (*Z*)-boronates gave (*Z*)- and (*E*)-iodonium salts, respectively (Scheme 8).³⁷ A strong solvent effect was evident as selectivity was reversed upon addition of ether to the dichloromethane solution. Neighbouring oxy group participation in the reaction was found to be responsible for the stereoselectivity of these reactions. The *anti*-addition of an internal oxy group to the electrophilic carbon centre (β -position of the boronic ester) and iodine(III) compound led to the formation of a six membered cyclic intermediate. Concerted *anti*-elimin-

Scheme 7 Common strategy for the synthesis of alkenyl-(16) and alkynylaryl iodonium (17) as well as diaryliodonium tetrafluoroborates (18).

$$\begin{array}{c} R \\ E \\ O \\ CH_3 \\ H_3C \\ CH_3 \\ R = (CH_2)_2 \\ OCOPh \\ anti-addition \\ Ph \\ O \\ H_3C \\ CH_3 \\ CH_4 \\ CH_5 \\ CH_5$$

Scheme 8 Lewis acid mediated activation of the λ^3 -iodane.

ation of the oxy group and boronic ester afforded the iodonium salts with inversion of configuration of the olefin.

Compounds 19 and 23 constitute rather unusual examples of vinyl(phenyl)iodonium species. Ochiai and coworkers described the cyclisation of alkynoic acids to iodine(III)-enol species 19 mediated by BF₃-activated 15 (Scheme 9, top). Stang reported the synthesis of dihydrofuranyl (phenyl)iodonium salt 23 which was obtained from the reaction of allenyl-phosphonate 20 and PhIF₂ in the presence of BF₃·OEt₂ in CH₂Cl₂ at -60 °C (Scheme 9, bottom). Presumably, the initially formed allyl cation 21, obtained from the regioselective addition of the BF₃-activated λ^3 -iodane to 20, undergoes intramolecular cyclisation (22) followed by loss of the methyl group to afford 23.

Furthermore, Ochiai demonstrated a mild reaction protocol for the synthesis of alkynyl(phenyl)iodonium salts. ⁴⁰ Reaction between alkynyltrimethylsilanes and iodosylbenzene (15) in the presence of a Lewis acid led to the formation of iodonium salts 25 and 26 with the trimethylsilyl group replaced by a phenyliodonium group in the product. Initially ethynyltrimethylsilane reacted with 15 and $BF_3 \cdot OEt_2$ in CH_2Cl_2 to afford (*E*)-ethoxy(vinyl)iodonium tetrafluoroborate (24). Protodesilylation of 24 using stoichiometric tetrabutylammonium fluoride in THF at -78 °C produced 25 in 63% yield (Scheme 10, top). The reaction was found to be highly

Scheme 9 Accessing alkenyliodonium compounds *via* cyclisation of alkynoic acids (top) or allenylphosponate (bottom).

Scheme 10 Access to α -silyl substituted (*E*)-configured vinyliodonium salt 24 and subsequent stereoretentive protodesilylation to give 25 and synthesis of ethynyl(phenyl)iodonium tetrafluoroborate (27).

stereoselective and retention of configuration was observed. However, when commercially available bis(trimethylsilyl) ethyne was employed for the reaction with **15** in the presence of BF₃·OEt₂, phenyl(trimethylsilylethynyl)iodonium tetrafluoroborate (**26**) was obtained (Scheme **10**, bottom).⁴¹ Treatment of **26** with hydrogen fluoride afforded the ethynyl(phenyl)iodonium tetrafluoroborate **27** in 83% yield.

Employing similar reaction conditions, Ochiai demonstrated the tandem oxidative intramolecular cyclisation of 3-phenylpropanol. Formation of 6-chromanyl(phenyl)- λ^3 -iodanes 28 (Scheme 11, top) originates from the reaction of 15 with either chromane or 3-phenylpropan-1-ol in the presence of BF₃·OEt₂. The reported work described the tandem oxidative cyclisation and λ^3 -iodanation of phenylpropanol in which a hypervalent phenyl- λ^3 -iodanyl group was regioselectively introduced at the C6-position of chromane. A more general approach to access these structures was reported by Olofsson *et al.* (Scheme 11, bottom). After *in situ* oxidation of an aryliodide using *meta*-chloroperoxybenzoic acid (*m*-CPBA) in the presence of BF₃·OEt₂, an arylboronic acid was added to the reaction mixture, resulting in the formation of the iodonium borate salt 29.

This protocol enables the rapid synthesis of a variety of symmetrical and unsymmetrical diaryliodonium compounds with electron-withdrawing or donating substituents in moderate to good yields.

Scheme 11 Regioselective synthesis of chromanyl(phenyl)- λ^3 -iodanes 28 (top) and one-pot synthesis of diaryliodonium tetrafluoroborate 29 (bottom).

Other noteworthy examples include chiral binaphthyliodonium tetrafluoroborates **31** and **32**, both of which can be synthesised from (S)-[1,1'-binaphthalen]-2-yl- λ^3 -iodanediyl diacetate **30** (Scheme 12). ⁴⁴ Interestingly, the reaction of tetraphenylsilane with 2-(diacetoxyiodo)-1,1'-binaphthyl in the presence of BF₃·OEt₂ resulted in an intramolecular arylation yielding chiral diaryliodonium salt **31** (intramolecular cyclisation at the C2' position). However, use of reactive organostannane (tetraphenylstannane), on the other hand, enables Sn-I(III) exchange resulting in binaphthaleneyl(phenyl) iodonium **32** in 76% yield.

An extensive study by Ochiai demonstrated the synthesis of different iodinane derivatives. Using 1-hydroxy-1,2-benzio-doxol-3(1H)-one as progenitor, *tert*-butylperoxy iodinane 33⁴⁵ and alkynyliodinane 34⁴⁶ were prepared from *tert*-butylperoxide or alkynylsilane, respectively, upon activation with BF₃·OEt₂ (Scheme 13).

Whilst BF3·OEt2 is the most widely used Lewis acidic borane for the activation of hypervalent iodine compounds, we have demonstrated their activation with the highly Lewis acidic tris(pentafluorophenyl)borane [B(C₆F₅)₃].⁴⁷ The reaction between triacetoxyiodane, B(C₆F₅)₃ and 2,6-lutidine in CH₂Cl₂ at -40 °C afforded the ion pair 35. X-Ray crystallographic analysis revealed the formation of a lutidine-stabilised diacetoxyiodonium cation, originating from the abstraction of one acetate unit by $B(C_6F_5)_3$ generating acetoxytriarylborate as the counterion. The reported structure of 35 showed a bidentate binding mode of one acetate with the second acetate being covalently bound via one oxygen atom (Scheme 14). Reaction of B(C₆F₅)₃ and 2,6-lutidine with the related tris(trifluoroacetoxy)iodane yielded diaryliodonium 36 and perfluorophenyliodane 37 (Fig. 2) by double and single ligand exchange, respectively.

Functionalisation of aryl boronates using trivalent iodine were demonstrated by Kita. Lewis acidic boron-substituted aromatic compounds were reacted with PIFA (4) in the presence of acetic acid using hexafluoro-2-propanol (HFIP) and $\mathrm{CH_2Cl_2}$ (5:1) to afford boron-substituted diaryliodonium salts (Scheme 15). In these reactions the less bulky neopentylglycol

Scheme 12 Synthesis of binaphthyl-based iodonium salts 31 and 32

Scheme 13 Transformation of benzoiodaoxolone into the corresponding alkylperoxyiodinane 33 and alkynyl derivative 34.

$$I(OAc)_3 \xrightarrow{\begin{array}{c} B(C_6F_5)_3 \text{ (1 equiv)} \\ CH_2Cl_2, -40 \text{ °C} \end{array}} \begin{bmatrix} H_3C & N & N & N \\ H_3C & N & N & N \\ -OAc & N \\ -OA$$

Scheme 14 Synthesis of diacetoxy iodonium 35 from $I(OAc)_3$ and $B(C_6F_5)$.

Fig. 2 Structure of diaryliodonium 36 and bis(trifluoroacetoxy)iodo pentafluorobenzene (37).

Scheme 15 Synthesis of boron-substituted iodonium salts.

boronate ester afforded better yields than BPin. Due to the lower Lewis-acidity of the boronates, it is unlikely that a direct activation of the iodine(III) reagent occurs.

Synthetic applications of the $BF_3 \cdot OEt_2/iodane$ system

Stereoselective 1,2-difunctionalisation of alkenes provides the simplest way to introduce useful vicinal bifunctional groups onto a hydrocarbon chain. Hypervalent iodine reagents can replace the ubiquitous use of transition metals, commonly utilised as catalysts for such transformations. Lewis acidic boranes, mostly $BF_3 \cdot OEt_2$, in combination with chiral trivalent iodine compounds have been employed successfully as powerful facilitating tools for enantioselective 1,2-difunctionalisation of alkenes.

The synthesis of a variety of chiral trivalent iodine compounds bearing an α -tetralol was reported recently by Wirth. The alcohol was subsequently employed for the synthesis of iodine(III) species **39a-e** (Scheme 16, top) in excellent yields (up to 88%). Pyridine containing substituents **39a** (*N*-methyl salicylamide), amide containing substituents **39b**, and 5-methoxy-1-tetralone-based substrates **39c-e** were introduced at the oxygen centre of α -tetralol to generate the corresponding iodine(III) species. A mild, efficient, and practical reaction pro-

Scheme 16 Synthesis of the tetralol-based chiral trivalent iodine compounds (top); stereoselective diacetoxylation using trivalent iodine compounds (bottom).

tocol has been demonstrated to prepare such chiral trivalent iodine compounds which can be employed as catalysts in combination with boranes for the stereoselective diacetoxylation of styrene (Scheme 16, bottom). Although good to excellent yields of the diacetoxylated compounds were obtained (yields up to 87%), the enantioselectivities (enantiomeric ratio: up to 61:39) were modest. The enantioselective oxyarylation of internal alkenes has also been studied using BF₃·OEt₂ in combination with a lactate-based chiral iodine(III).

In 2010, Fujita described the enantioselective oxyarylation of (E)-6-aryl-1-silyloxylhex-3-ene to afford **40** (Scheme 17, top). Different Lewis and Brønsted acids were screened for the cyclisation reaction and BF₃·OEt₂ was found to be the most efficient. To test the effect of the steric bulk, different silyl groups were employed for the cyclisation reaction with slightly better enantioselectivity being observed with the bulky *tert*-butyldiphenyl silane (TBDPS) compared to the *tert*-butyldi-

Scheme 17 Enantioselective oxyarylation reaction using λ^3 -iodanes.

methylsilyl ether (TBS) group. Several substrates were examined and good yields (up to 88%) of the desired products with high enantioselectivities (up to 93%) were observed. Mechanistic studies (Scheme 18) revealed that the Lewis acidic boranes are required to activate the hypervalent iodine compound which facilitates the electrophilic addition to the olefins. The nucleophilic addition of the internal oxy group afforded 42, and product 40 formed after further nucleophilic addition of the aryl group. The authors determined that the lactate-based hypervalent iodine reagent 41 reacts particularly well with one of the enantiotopic faces of the olefin (which is the rate-determining step) and induces the formation of the cyclised product.

Preparation of biologically useful isochromanone scaffolds have been carried out using λ^3 -iodane. In 2010, Fujita demonstrated the regio- and diastereo-selective oxidative lactonisation of 2-vinylbenzoic acid to 4-oxyisochroman-1-one 43a using λ^3 -iodane as a catalyst (Scheme 19, top). 53 BF $_3$ -OEt $_2$ was used as the Lewis acidic component to activate the iodine reagent. Vast studies revealed that different oxy groups such as methoxymethyl and hydroxymethyl in the alkenyl moiety does not affect the formation of δ lactone. The reported methodology can be utilised to prepare synthetically useful biologically active compounds 44 (Scheme 19, bottom).

Prévost and Woodward reactions for dioxyacetylation of alkenes using chiral hypervalent iodine compounds have also been carried out by Fujita (Scheme 20). An optically active hypervalent iodine reagent (45) in combination with a Lewis

Scheme 18 Proposed reaction mechanism for enantioselective oxy arylation reaction.

Scheme 19 Tosyloxylactonization of 2-ethenylbenzoic acid (top) and synthesis of useful biologically active compound 44 (bottom).

acidic boron BF3·OEt2 and acetic acid were employed for the reaction with different cinnamyl derivative (46) at -80 °C to enantioselective dioxyacetylated products (47).⁵⁴ Diastereoselectivities (syn/anti selectivity) in the dioxyacetylated products showed a dependence on the reaction temperature. When the reaction was carried out at -80 °C to -40 °C, a regioisomeric mixture of monoacetoxy and diacetoxy compounds were obtained. Further treatment with pyridine enabled full conversion to the diacetoxy compounds 47a (Scheme 20, top). High enantioselectivity (up to 96%) of the syn product (1S,2S) and excellent diastereoselectivity between the syn and anti-conformer (98:2) was observed. Intriguingly, the reaction at -80 °C to room temperature afforded the anticonfigured diacetoxy compound 47b (1R,2S) as the major product with excellent enantioselectivity (up to 96%) and diastereoselectivity (syn: anti 2:98) (Scheme 20, bottom).

Wirth and coworkers investigated the enantioselective synthesis of α -acetoxylated ketones using catalytic amounts of chiral λ^3 -iodanes. The λ^3 -iodanes were generated *in situ* from the reaction of chiral λ^3 -iodanes **48** and an oxidising agent in the presence of acetic acid. Lewis acidic BF₃·OEt₂ was employed to activate the hypervalent λ^3 -iodanes and then subsequent reaction with the enol ether **49** afforded an intermediate in which the activated λ^3 -iodane was attached to the α -carbon of the carbonyl functional group. Nucleophilic attack by an acetate anion (S_N2 reaction) led to the formation of the desired product **50** (Scheme 21). Excellent yields (up to 97%) of the α -acetoxylated ketones and good enantioselectivities (up to 88%) were obtained. However, cyclic substrates (for

Scheme 20 Enantioselective diacetoxylation of olefins using λ^3 -iodanes.

Scheme 21 Enantioselective acetoxylation reaction using chiral λ^3 -independent of the scheme 21 independent of the scheme 21 inde

example, 3,4-dihydronaphthalen-1-yl acetate) showed poor enantioselectivities.

Further investigations by Wirth⁵⁶ on the stereoselective intramolecular diamination reaction of alkenes using a chiral hypervalent iodine reagent **51** revealed that equimolar mixtures of trimethylsilyl triflate (TMSOTf) and BF₃·OEt₂ afforded BF₂OTf·OEt₂ which acted as a Lewis acid to activate the λ^3 -iodanes **51** (Scheme 22). Excellent enantioselectivities (up to 92%) were observed in the products **52**.

Hypervalent iodine compounds in combination with Lewis acidic boranes have also been used to introduce the nitrile functionality into an organic molecule. Electrophilic cyanation using iodanes provides an alternate to metal catalysed reactions which are useful for the generation of several biologically active compounds.⁵⁷ Further investigations revealed that the cyano group can also be introduced enantioselectively into an organic molecule utilising chiral hypervalent iodanes. In 2017, Minakata described the use of 1-cyano-3,3-dimethyl-3-(1H)-1,2benziodoxole (CDBX) 53 as the source of a CN group which can be activated by the strongly Lewis acidic borane B(C₆F₅)₃ and successively employed for catalytic electrophilic cyanation of silyl enol ethers to afford β-ketonitriles 54 (Scheme 23).⁵⁸ Commonly used Lewis acidic boranes such as BF3·OEt2 and BEt₃ both failed to activate 53 and no product formation was observed, but the more Lewis acidic B(C₆F₅)₃ would activate the CDBX reagent. Mechanistic studies revealed that coordination between the cyano functionality of 53 and B(C₆F₅)₃ (which was confirmed from in situ IR and 13C NMR spec-

Scheme 22 Enantioselective cyclisation reaction using chiral λ^3 -iodanes.

Scheme 23 Electrophilic cyanation reaction using Lewis acidic boranes and hypervalent λ^3 -iodanes.

troscopy, see later) resulted in the generation of a highly electrophilic species which facilitates the cyanation reaction. The interaction between the cyano functionality of 53 and $B(C_6F_5)_3$ was examined spectroscopically. The $C \equiv N$ stretch in the IR spectrum was shifted from 2137 cm⁻¹ (starting material-53) to 2216 cm⁻¹ (53 + $B(C_6F_5)_3$). Moreover, when an equimolar mixture of $B(C_6F_5)_3$ and 53 in CD_2Cl_2 was monitored using ^{13}C NMR, a significant downfield shift of the carbon atom of the $C \equiv N$ group was seen. Moreover, the tertiary carbon adjacent to the oxygen also exhibits a downfield shift. Based on these observations, it was concluded that the cyano group was coordinated to the Lewis acidic boranes to assist cyano group transfer to silyl enol ethers to generate β -ketonitriles.

Kita demonstrated the oxidative cyanation^{59,60} of electronrich heterocycles including pyrroles, thiophenes, and indoles. Initial investigations showed that direct oxidative cyanations of electron-rich heterocyclic compounds were possible using a hypervalent iodine(III) reagent (PIFA, 4) and BF₃·OEt₂. TMSCN was used as the source of the CN group. Premixing of PIFA (4) and TMSCN in situ generated the hypervalent iodine(III)-CN species which was further activated by BF₃·OEt₂. Cyanation of 1H-pyrrole was investigated but only poor yields of the desired products were obtained. The authors observed that the presence of a strong electron withdrawing group at the nitrogenposition significantly improved the yields of the desired product. Therefore, a tosyl group was introduced and employed for the cyanation reaction. Using the optimised reaction conditions, N-tosylpyrrole was selectively converted to 2-cyano-N-tosylpyrrole in 83% yield but 2 equivalents of PIFA (4) were required. To demonstrate a broad substrate scope, N-tosylpyrroles, substituted thiophenes, and N-tosylindole were tested with satisfactory yields of the products 55 being obtained (Scheme 24).

The reactivity of λ^3 -iodanes was further investigated and successfully employed for the halogenation reaction. Metal-free facile synthesis of organofluorine compounds are desirable as they are ubiquitous structural motifs in pharmaceutical compounds and agrochemicals. 62

In 2018, Hu reported the fluorination of aromatic diazonium salts (Scheme 25).⁶³ Catalytic Balz–Schiemann fluorination reactions were investigated using different trivalent iodine compounds and BF₃·OEt₂. All reactions were carried out in trifluorotoluene and many examples with yields of the products 56 up to 90% were reported using this methodology. Reactive functional groups (iodo, ketone, ester, carboxylic acid, nitrile, and sulfamide) remained intact and formation of undesirable products was not observed. To highlight the mechanistic

Scheme 24 PIFA-mediated oxidative cyanation of heteroarenes.

Scheme 25 Catalytic Balz-Schiemann fluorination reaction using Lewis acidic boranes and hypervalent λ^3 -iodanes.

details, the authors suggested that the Lewis acidic component BF₃·OEt₂ activated the aryliodonium(III) and generated the aryliodonium cation intermediates.⁶³ Addition of the borane increased the leaving group aptitude of dinitrogen which resulted in the formation of an Ar⁺BF₄⁻ salt and successive nucleophilic attack by a fluoride anion afforded the fluorinated product.

In 2017, Murphy used phenylallene derivatives 57 for the synthesis of α -difluoromethyl styrene compounds 58 which can be employed as fluorinated building blocks. 64 Stoichiometric amounts of difluoro(p-tolyl)- λ^3 -iodane and BF₃·OEt₂ were reacted with phenylallenes to afford the α -difluoromethyl styrenes 58. The reaction was found to be highly chemoselective with high functional group tolerance and proceeded via a fluorinative rearrangement mechanism. Several substrates such as substituted phenylallenes (phenylallenes bearing phenyl and α -allenyl substituents) and diphenylallenes were investigated.

Moderate to good yields of the desired products (many examples, yields up to 79%) were obtained (Scheme 26, top). To investigate the reaction mechanism, deuterated phenylallene [D2] was used (Scheme 26, bottom) and the crude reaction mixture analysed by multinuclear NMR spectroscopy (1H, ²H, or ¹⁹F NMR). As no deuterium scrambling was observed in the product (58a) it was concluded that the terminal double bond of the allene was not reacting (Scheme 26, bottom).

Combinations of hypervalent iodine reagents and Lewis acidic boranes are also capable of promoting C-C cross coupling reactions.65 Following Kita's cyanation reaction con-

> (1.1 equiv) BF₃•OEt₂ (20 mol%) DCE, reflux 26 examples vields up to 79% DCE = 1.2-dichloroethane yield 67%

Scheme 26 Fluorinative rearrangement of phenylallene using Lewis acidic boranes and λ^3 -iodanes.

ditions, Ramírez de Arellano demonstrated the four-component coupling reaction between naphthalene and substituted benzenes using stoichiometric amounts of PIFA (4) along with an excess of BF₃·OEt₂.⁶⁶ Here the functionalisation of C-H bonds using regioselective intermolecular four-component coupling reactions afforded novel C-C cross coupled products (Scheme 27). Direct oxidative coupling between naphthalene and different arenes such as tetramethylbenzene afforded linear tetraarenes with a binaphthalene core. Using this methodology, 1,1'-binaphthalene afforded linear hexaarene (59) chemo-selectively in excellent yields (up to 90%) and formation of tetraarene (60) as a by-product (vields up to 11%). However, when pentamethylbenzene reacted with 1,1'binaphthalene, the tetraarene 60 was the major (93%) component compared to hexaarene 59 (3%) (Scheme 27).

Recently, Shafir investigated the iodine directed ortho and para C-H alkylation of (diacetoxyiodo)benzene (3) to afford poly-substituted arenes.⁶⁷ A new synthetic strategy for paraselective C-H benzylation, and ortho-selective sulfonylation have been reported (Scheme 28). The reaction between PhI (OAc)₂ (3) and ArCH₂SiMe₃ in the presence of BF₃·OEt₂ afforded C-C cross-coupled products 61 selectively at the para position to the iodine in good to excellent yields (Scheme 28, top). When para substituted (4-benzylphenyl)- λ^3 -iodanediyl diacetate (62) was employed for the oxidation reaction with different silane compounds 63 and 64, using the optimised reaction conditions, ortho alkylation (ortho to iodine) compounds 65 and 66 were formed in 63% and 53% yields respectively (Scheme 28, bottom). Further treatment of 66 with cyclic allylsilane 63 led to the formation of 69 (76%), and reaction of 65 with trimethyl(prop-2-yn-1-yl)silane 67 afforded compound 68 in 42% yield. A [3,3] sigmatropic rearrangement mechanism was proposed to account for the formation of these products.

Additionally, hypervalent iodine compounds were tested for multicomponent coupling reactions. A mild reaction protocol was developed by Hu for the synthesis of N-substituted benzimidazolones 70 (Scheme 29).⁶⁸

Aromatic hydroxylamines, aldehydes, and TMSCN were reacted together in the presence of stoichiometric amounts of PhI(OAc)₂ (3) and excess BF₃·OEt₂ to afford benzimidazolone derivatives in good yields (Scheme 29). Mechanistic details revealed that the aromatic hydroxylamines and aldehydes

Oxidative four-component Kita coupling reaction.

*Instead of BF₃OEt₂ TfOH, TMSOTf were employed for certain substrates

Scheme 28 Iodine directed *ortho* and *para* C–H alkylation of Phl (OAc)₂.

Scheme 29 Synthesis of benzimidazolones 70.

reacted together to afford a nitrone. Initial activation of the $PhI(OAc)_2$ (3) by $BF_3 \cdot OEt_2$ and subsequent ligand exchange with TMSCN produced intermediate PhI(OAc)(CN). PhI(OAc)(CN) then underwent a ligand exchange reaction with the nitrone to give a reactive intermediate which undergoes [3,3] rearrangement to afford the final benzimidazolone product. Although high functional group tolerance for these reactions was observed, heterocyclic aldehydes, aliphatic aldehydes, and ketones failed to produce the desired product.

Beyond mere activation: dual role of the borane

In certain cases, the Lewis acidic boranes do not only activate the hypervalent iodine compounds, but also actively

participate in the reaction. Hypervalent iodine compounds in combination with Lewis acidic boranes have successfully been employed for hydroboration and fluorination reactions.

In 2017, Wei demonstrated the PhI(OAc)₂ (3) mediated hydroboration reaction of terminal alkynes with bis (pinacolato)diboron (B_2pin_2) using tBuONa (Scheme 30).⁶⁹ A simple reaction protocol has been discussed for the synthesis of various vinyl boronates 71. It was suggested that PhI(OAc)₂ initially reacted with tBuONa to generate PhI(OAc)(OtBu). Likewise, pinacol diborane also reacted with tBuONa to afford tBuOBpin. Subsequent reaction between PhI(OAc)(OtBu) and tBuOBpin afforded PhI(OAc)(Bpin) 72. In the next step, 72 reacted with the terminal alkyne stereoselectively to afford the desired vinyl boronates (71) in good to excellent yields (up to 90%).

Zhang demonstrated the use of BF₃·OEt₂ as a fluorinating agent with iodosylbenzene for the fluorination of homoallylic amines. ⁷⁰ *N*-(But-3-en-1-yl)-4-methylbenzene sulfonamide 73 exemplifies the intramolecular aminofluorination of homoallylic amines to prepare 3-fluoropyrrolidines 74 (Scheme 31). The reaction proceeds via the activation of PhIO by BF₃·OEt₂ to afford a λ^3 -iodane intermediate which reacts further with homoallylic amines to produce an iodonium intermediate 75. This reactive intermediate readily undergoes intramolecular nucleophilic attack by the amino functional group to afford an intermediate iodonium borane pyrrolidine derivative 76 which, upon reductive elimination, formed the cyclic carbo-

Scheme 30 Hydroboration of various terminal alkynes.

Scheme 31 Intramolecular aminofluorination of homoallylic amines.

cation intermediate 77. This cationic intermediate was readily trapped by the fluoride anion to produce the desired fluoropyrrolidines 74.

In 2017, Zhang demonstrated the use of hypervalent iodine compounds towards the ring-contraction monofluorination reaction using BF₃ etherate as the fluorine source.⁷¹ In the reported work, N-(cyclohex-2-en-1-yl)benzamide 79 was reacted together with iodosobenzene and BF3·OEt2 in CH2Cl2 to afford monofluorinated fused five-membered oxazoline ring products (yields up to 35%). A dramatic change in the yield of the product was observed when 3,5-dichloroiodosobenzene 78 was employed as the oxidant instead of iodosobenzene. Different N-cyclohexenyl amides 79 were tested and good to excellent yields of the desired products were obtained. In contrast with 79a (no substitution at C4 of the cyclohexenyl ring) which afforded 81 in satisfactory yield (up to 72%) (Scheme 32, bottom), when 79b (two methyl groups at C4 of the cyclohexenyl ring) was employed for the fluorination reaction, a very different product (80) with yields up to 97% were obtained (Scheme 32, top). The formation of the different products can be explained based on the stability of the carbocation intermediate. In the reaction, λ^3 -Iodanes 78 and BF₃·OEt₂ react together to form an iodine(III) intermediate which activates the double bond of 79 and form the iodonium intermediate.

Intramolecular nucleophilic attack by the oxygen atom of the amide followed by reductive elimination formed the intermediate 82 (Scheme 33). Depending on the nature of the R group, different products were formed. When R = H, alkyl and double hydride shifts generated the carbocation intermediated 83a and successive fluoride attack afforded the product 81. However, when $R = CH_3$, 82 undergoes an alkyl migration to form a more stable tertiary carbocation 83b which reacts with the fluoride ion to afford 80.

Scheme 32 Ring-contraction monofluorination reactions using λ^3 -iodanes (78) and Lewis acidic boranes.

Scheme 33 Formation of intermediate 83a and 83b

Ar = $3,4,5-C_6F_3H_2$ (yield: 74%); $2,4,6-C_6F_3H_2$ (yield: 50%); $2,5-C_6F_2H_3$ (yield: 67%); C_6H_5 (yield: 53%).

Scheme 34 Reaction between iodonium and triarylfluoroboranes to afford the 1,3-carboboration compounds 84.

The reactions between hydrazones and hydrazides with Lewis acidic triarylfluoroboranes have also been investigated. Recently, we demonstrated the synthesis of different boron dienolates **84** from the iodonium ylides in moderate to good yields (up to 74%).⁷² Acyclic iodonium ylides reacted with several triarylfluoroboranes to afford the 1,3-carboboration compounds in which aryl group transfer from boron to the iodonium ylide had occurred (Scheme 34). In these reactions, the mechanism of activation was found to be the initial coordination of a boron Lewis acid to the carbonyl group. Cyclic iodonium ylides failed to afford the 1,3-carboboration products.

Conclusions

Expanding the toolbox of the synthetic chemist is crucial for the development of enabling strategies for metal-free synthesis while simultaneously simplifying the formation of ever more complex structures. Hypervalent iodine chemistry is presented as a reliable source to achieve these goals and inspires further development. However, the prerequisite activation of λ^3 -iodanes by boranes has been limited almost exclusively to $BF_3 \cdot OEt_2$ with just a few examples with triarylboranes and borosilicate. The few reported examples of other borane-based Lewis acidic activators indicate sufficiently exciting reactivity to promise a great future potential for the further advancement of synthetic protocols. The increased availability of boron reagents and understanding of their Lewis acidities and reactivities will allow the field of hypervalent iodine to expand into novel areas of synthetic applications.

Conflicts of interest

There are no conflicts to declare.

Acknowledgements

A. D. and R. L. M. are grateful to the EPSRC for funding and the awarding of an EPSRC Early Career Fellowship (R026912/1). We are grateful to the Leverhulme Trust for a research project grant (C. T., P. D. N. and R. L. M. RPG-2016-020).

Notes and references

- 1 J. Willgerodt, J. Prakt. Chem., 1886, 33, 154.
- 2 G. F. Koser, A. G. Relenyi, A. N. Kalos, L. Rebrovic and R. H. Wettach, *J. Org. Chem.*, 1982, 47, 2487.
- 3 D. B. Dess and J. C. Martin, J. Org. Chem., 1983, 48, 4155.
- 4 R. Calvo, A. Le Tellier, T. Nauser, D. Rombach, D. Nater and D. Katayev, *Angew. Chem., Int. Ed.*, 2020, **59**, 17162.
- 5 X. Li, P. Chen and G. Liu, *Beilstein J. Org. Chem.*, 2018, 14, 1813.
- 6 A. Yoshimura and V. V. Zhdankin, Chem. Rev., 2016, 116, 3328.
- 7 Hypervalent Iodine Chemistry, ed. T. Wirth, *Topics in Current Chemistry*, 2016, p. 373.
- 8 M. S. Yusubov, N. S. Soldatova, P. S. Postnikov, R. R. Valiev, A. Yoshimura, T. Wirth, V. N. Nemykin and V. V. Zhdankin, *Chem. Commun.*, 2019, 55, 7760.
- 9 M. Uyanik, M. Akakura and K. Ishihara, J. Am. Chem. Soc., 2009, 131, 251.
- 10 M. Uyanik and K. Ishihara, Chem. Commun., 2009, 2086.
- 11 Z. Wang, New J. Chem., 2021, 45, 509.
- 12 L. F. Silva, Jr. and B. Olofsson, Nat. Prod. Rep., 2011, 28, 1722.
- 13 IUPAC, Compendium of Chemical Terminology, Blackwell Scientific Publications, Oxford, 2nd edn, 1997.
- 14 R. E. Rundle, J. Am. Chem. Soc., 1947, 69, 1327.
- 15 M. Ochiai, in *Top. Curr. Chem*, ed. T. Wirth, Springer, Berlin, Heidelberg, 2003, vol. 224, p. 5.
- 16 B. Ganji and A. Ariafard, Org. Biomol. Chem., 2019, 17, 3521.
- 17 M. S. Yubusov, V. N. Nemykin and V. V. Zhdankin, *Tetrahedron*, 2010, 66, 5745.
- 18 A. J. Edwards, J. Chem. Soc., Dalton Trans., 1978, 1723.
- 19 T. Kitamura, M. Yamane, K. Inoue, M. Todaka, N. Fukatsu, Z. Meng and Y. Fujiwara, J. Am. Chem. Soc., 1999, 121, 11674.
- 20 T. Okuyama, T. Takino, T. Sueda and M. Ochiai, *J. Am. Chem. Soc.*, 1995, 117, 3360.
- 21 P. J. Stang and V. V. Zhdankin, *Chem. Rev.*, 1996, **96**, 1123.
- 22 M. Ochiai, Y. Takaoka and Y. Nagao, *J. Am. Chem. Soc.*, 1988, **110**, 6565.
- 23 M. Ochiai, T. Ukita, S. Iwaki, Y. Nagao and E. Fujita, *J. Org. Chem.*, 1989, **54**, 4832.
- 24 X. Wang and A. Studer, Acc. Chem. Res., 2017, 50, 1712.
- 25 A. Sreenithya and R. B. Sunoj, *Dalton Trans.*, 2019, 48, 4086 and references cited therein.
- 26 J. Charpentier, N. Früh and A. Togni, *Chem. Rev.*, 2014, 115, 650.
- 27 S. Shu, Y. Li, J. Jiang, Z. Ke and Y. Liu, *J. Org. Chem.*, 2019, **84**, 458.
- 28 M. Ochiai, Iodosylbenzene-Boron Trifluoride, in *Encyclopedia of Reagents for Organic Synthesis*, 2001, DOI: 10.1002/047084289X.ri040.
- 29 M. Ochiai, E. Fujita, M. Arimoto and H. Yamaguchi, *J. Chem. Soc., Chem. Commun.*, 1982, 1108.

- 30 M. Kida, T. Sueda, S. Goto, T. Okuyama and M. Ochiai, Chem. Commun., 1996, 1933.
- 31 S. Izquierdo, S. Essafi, I. del Rosal, P. Vidossich, R. Pleixats, A. Vallribera, G. Ujaque, A. Lledós and A. Shafir, *J. Am. Chem. Soc.*, 2016, **138**, 12747.
- 32 G. S. Sinclair, R. Tran, J. Tao, W. S. Hopkins and G. K. Murphy, *Eur. J. Org. Chem.*, 2016, 4603.
- 33 A. Varvoglis, in *Best Synthetic Methods*, ed. A. B. T.-H. I. in O. S. Varvoglis, Academic Press, London, 1997.
- 34 R. M. Moriarty, C. J. Chany II, J. W. Kosmeder II and J. Du Bois, in *Encyclopedia of Reagents for Organic Synthesis*, American Cancer Society, 2006.
- 35 M. Ochiai, K. Sumi, Y. Takaoka, M. Kunishima, Y. Nagao, M. Shiro and E. Fujita, *Tetrahedron*, 1988, 44, 4095.
- 36 M. Ochiai, M. Kunishima, K. Sumi, Y. Nagao and E. Fujita, *Tetrahedron Lett.*, 1985, **26**, 4501.
- 37 M. Fujita, H. J. Lee and T. Okuyama, Org. Lett., 2006, 8, 1399.
- 38 M. Ochiai, Y. Takaoka, Y. Masaki, M. Inenaga and Y. Nagao, *Tetrahedron Lett.*, 1989, **30**, 6701.
- 39 N. S. Zefirov, A. S. Koźmin, T. Kasumov, K. A. Potekhin, V. D. Sorokin, V. K. Brel, E. V. Abramkin, Y. T. Struckov, V. V. Zhdankin and P. J. Stang, J. Org. Chem., 1992, 57, 2433.
- 40 M. Ochiai, M. Kunishima, K. Fuji, M. Shiro and Y. Nagao, J. Chem. Soc., Chem. Commun., 1988, 1076.
- 41 M. Ochiai, T. Ito, Y. Takoka, Y. Masaki, M. Kunishima, S. Tani and Y. Nagao, *J. Chem. Soc., Chem. Commun.*, 1990, 118.
- 42 K. Miyamoto, M. Hirobe, M. Saito, M. Shiro and M. Ochiai, *Org. Lett.*, 2007, **9**, 1995.
- 43 M. Bielawski, D. Aili and B. Olofsson, *J. Org. Chem.*, 2008, 3, 4602.
- 44 M. Ochiai, Y. Kitagawa, N. Takayama, Y. Takaoka and M. Shiro, *J. Am. Chem. Soc.*, 1999, **121**, 9233.
- 45 M. Ochiai, T. Ito and Y. Masaki, *J. Am. Chem. Soc.*, 1992, 114, 6269.
- 46 M. Ochiai, Z. Masaki and M. Shiro, *J. Org. Chem.*, 1991, 56, 5511
- 47 T. Hokamp, L. Mollari, L. C. Wilkins, R. L. Melen and T. Wirth, *Angew. Chem., Int. Ed.*, 2018, 57, 8306.
- 48 M. Ito, I. Itani, Y. Toyoda, K. Morimoto, T. Dohi and Y. Kita, *Angew. Chem., Int. Ed.*, 2012, **51**, 12555.
- 49 W. Zhong, J. Yang, X. Meng and Z. Li, J. Org. Chem., 2011, 76, 9997.
- 50 J. H. Lee, S. Choi and K. B. Hong, *Molecules*, 2019, 24, 2634.
- 51 T. Hokamp and T. Wirth, J. Org. Chem., 2019, 84, 8674.
- 52 M. Shimogaki, M. Fujita and T. Sugimura, *Angew. Chem.*, *Int. Ed.*, 2016, 55, 15797.
- 53 M. Fujita, Y. Yoshida, K. Miyata, A. Wakisaka and T. Sugimura, *Angew. Chem., Int. Ed.*, 2010, **49**, 7068.
- 54 M. Fujita, M. Wakita and T. Sugimura, *Chem. Commun.*, 2011, 47, 3983.
- 55 T. Hokamp and T. Wirth, Chem. Eur. J., 2020, 26, 10417

- 56 P. Mizar, A. Laverny, M. El-Sherbini, U. Farid, M. Brown, F. Malmedy and T. Wirth, *Chem. Eur. J.*, 2014, **20**, 9910.
- 57 J. Schörgenhumer and M. Waser, Org. Chem. Front., 2016, 3, 1535.
- 58 T. Nagata, H. Matsubara, K. Kiyokawa and S. Minakata, *Org. Lett.*, 2017, **19**, 4672.
- 59 T. Dohi, K. Morimoto, Y. Kiyono, H. Tohma and Y. Kita, *Org. Lett.*, 2005, 7, 537.
- 60 T. Dohi, K. Morimoto, N. Takenaga, A. Goto, A. Maruyama, Y. Kiyono, H. Tohma and Y. Kita, *J. Org. Chem.*, 2007, 72, 109.
- 61 J. Tao, R. Tran and G. K. Murphy, J. Am. Chem. Soc., 2013, 135, 16312.
- 62 X. Zhang, S. Guo and P. Tang, Org. Chem. Front., 2015, 2, 806.
- 63 B. Xing, C. Ni and J. Hu, Angew. Chem., Int. Ed., 2018, 57, 9896.
- 64 Z. Zhao, L. Racicot and G. K. Murphy, *Angew. Chem., Int. Ed.*, 2017, **56**, 11620.

- 65 T. Dohi, M. Ito, K. Morimoto, M. Iwata and Y. Kita, *Angew. Chem.*, *Int. Ed.*, 2008, 47, 1301.
- 66 E. Faggi, R. M. Sebastián, R. Pleixats, A. Vallribera, A. Shafir, A. Rodríguez-Gimeno and C. Ramírez de Arellano, J. Am. Chem. Soc., 2010, 132, 17980.
- 67 Y. Wu, S. Bouvet, S. Izquierdo and A. Shafir, *Angew. Chem.*, Int. Ed., 2019, 58, 2617.
- 68 H. Zhang, D. Huang, K.-H. Wang, J. Li, Y. Su and Y. Hu, J. Org. Chem., 2017, 82, 1600.
- 69 S. Chen, L. Yang, D. Yi, Q. Fu, Z. Zhang, W. Liang, Q. Zhang, J. Jia and W. Wei, RSC Adv., 2017, 7, 26070.
- 70 J. Cui, Q. Jia, R.-Z. Feng, S.-S. Liu, T. He and C. Zhang, *Org. Lett.*, 2014, 16, 1442.
- 71 Y.-C. Han, Y.-D. Zhang, Q. Jia, J. Cui and C. Zhang, *Org. Lett.*, 2017, **19**, 5300.
- 72 T. A. Gazis, B. A. Thaker, D. Willcox, D. M. C. Ould, J. Wenz, J. M. Rawson, M. S. Hill, T. Wirth and R. L. Melen, Chem. Commun., 2020, 56, 3345.