# ChemComm

## COMMUNICATION

Check for updates

Cite this: Chem. Commun., 2019, 55 13769

Received 16th September 2019, Accepted 21st October 2019

DOI: 10.1039/c9cc07263b

rsc.li/chemcomm

### Palladium-catalyzed regioselective C–H alkynylation of indoles with haloalkynes: access to functionalized 7-alkynylindoles\*

Songjia Fang,<sup>b</sup> Guangbin Jiang,<sup>b</sup> Meng Li,<sup>b</sup> Zhenying Liu,<sup>b</sup> Huanfeng Jiang <sup>b</sup> and Wanging Wu 🕩 \*ab

A palladium-catalyzed uniquely regioselective C-H alkynylation of indoles has been described. In this protocol, simple and readily available haloalkynes are employed as efficient alkynylating reagents, affording a series of functionalized 7-alkynylindoles in moderate to good yields. Moreover, further transformations of 7-alkynylated products were performed, which demonstrated the potential application of this method in organic synthesis.

Indole skeletons are core motifs in medicinal chemistry, organic synthesis and materials science due to their individual biological activity.<sup>1</sup> Consequently, the development of synthetic methods for functionalized indole derivatives has become one of the research hotspots.<sup>2,3</sup> Among which, most of the studies focus on the synthesis of high-value alkynylated indoles due to the significant chemical properties of the alkyne moiety.<sup>3</sup> In recent years, regioselective direct C-H alkynylation has been regarded as an efficient and powerful approach to construct alkynylindoles.<sup>4–6</sup> Generally, for indole skeletons, there are multiple C-H bonds including pyrrole rings (C2-C3 positions) and benzenoid rings (C4-C7 positions) that can be alkynylated. However, the direct C-H alkynylation of indoles is mainly at the C3 position<sup>5</sup> owing to the abundant electron effects and C2 position<sup>6</sup> near the nitrogen atom due to the intrinsic reactivity<sup>7</sup> of the indole ring (Scheme 1a, eqn (1)and (2)). Moreover, utilizing a carbonyl directing group (DG) at the C3 position results in the C4-selective alkynylation (Scheme 1a, eqn (3)).<sup>8</sup> Despite considerable progress made with indole alkynylation, the selective C7 alkynylation of indoles is rarely reported owing to the following issues: (i) the C-H bond at this electron-deficient position is difficult to activate due to

[Au], [Pd] (1) C3-selective alkynylati [Co], [Mn], [Pd] etc EBX: ethynylbenziodoxol X = Br, C(CH<sub>3</sub>)<sub>2</sub>OH [lr] (3) C4-selective alkvnvlati nis work: C7-selective alkvnvlation [Pd] oxidant, ligand X = Br

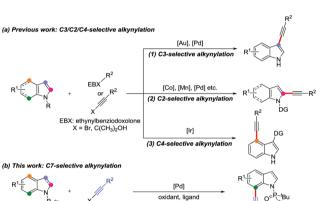
Scheme 1 Regioselective C-H alkynylations of indoles

the inherently poor reactivity; (ii) the high selectivity is interfered by the reactivity of C2 and C3 postions.9 Recently, Miura et al. developed an iridium-catalyzed and sulfur-directed C4/C7-H alkynylation between indoles and ethynylbenziodoxole.<sup>10</sup> In view of the importance of alkynes, novel and convenient methods for the selective installation of alkynyl groups at the C7 position of indoles is still desirable and challenging.

Over the past few years, haloalkynes as valuable building blocks, featuring synthetic convenience and high practicability, have exhibited versatile reactivities in organic chemistry.<sup>11</sup> In particular, in cross-coupling reactions, haloalkynes can be used as simple and effective alkynylating reagents to obtain the desired alkynyl products.<sup>12</sup> In recent years, we have investigated a series of cross-coupling reactions involving haloalkynes, including palladium-catalyzed bromoalkynylation of norbornenes,<sup>13</sup> directed alkynylation of biaryl compounds<sup>14</sup> and C2-selective alkynylation of indoles.15 Based on our continuous interest in haloalkyne chemistry, herein, we disclose a novel palladium-catalyzed C7-selective alkynylation of indoles with di-tert-butylphosphinoyl as an effective directing group<sup>16</sup> and simple haloalkynes as alkynylating reagents (Scheme 1b). It is noteworthy that this protocol shows specific regioselectivity to form 7-alkynylated indoles. In addition,



**View Article Online** 



<sup>&</sup>lt;sup>a</sup> State Key Laboratory of Luminescent Materials and Devices, South China University of Technology, Guangzhou 510640, China.

E-mail: cewuwq@scut.edu.cn; Fax: +86 20-87112906

<sup>&</sup>lt;sup>b</sup> Key Laboratory of Functional Molecular Engineering of Guangdong Province, School of Chemistry and Chemical Engineering, South China University of Technology, Guangzhou 510640, China

<sup>†</sup> Electronic supplementary information (ESI) available. CCDC 1915232. For ESI and crystallographic data in CIF or other electronic format see DOI: 10.1039/ c9cc07263b

the availability of starting materials and the derivatization of alkynylated products show the practicability of this method.

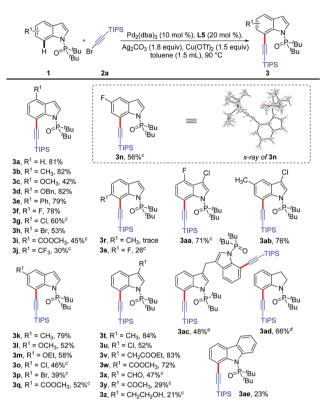
Initially, the directed C7-alkynylation of indoles was tested using di-tert-butyl(1H-indol-1-yl)phosphine oxide (1a) and (bromoethynyl)triisopropylsilane (2a) as the coupling models (Table 1). Delightfully, in the presence of  $Pd(OAc)_2$  (10 mol%) as the catalyst, Ag<sub>2</sub>CO<sub>3</sub> (2 equiv.) and Cu(OTf)<sub>2</sub> (1 equiv.) as additives, the desired product 3a was obtained in 43% vield at 120 °C (Table 1, entry 1). However, employing AgF instead of  $Ag_2CO_3$  reduced the yield of 3a to 15% and changing Cu(OTf)<sub>2</sub> to CuO inhibited the formation of 3a (Table 1, entries 2 and 3). Next, the exploration of different catalysts showed that Pd(0) catalysts suppressed the formation of C3-alkynylated product and  $Pd_2(dba)_3$  could maintain the yield of 3a at 43% (Table 1, entries 4 and 5). To promote this reaction, a series of N-ligands were studied and L5 was proved to be the most suitable ligand for the alkynylation, which might be caused by the optimum balance between the electronic and steric properties (Table 1, entries 6-10). The transformation was further improved by the screening of other reaction parameters, such as the ratio of additives, substrate amounts and dosage of toluene, giving the desired product 3a in 81% isolated yield (Table 1, entry 11). Besides, control experiments showed that the co-existence of  $Ag_2CO_3$  and  $Cu(OTf)_2$  was critical for this alkynylation (Table 1, entries 12 and 13) and no reaction occurred without palladium catalyst (Table 1, entry 14) (see the ESI<sup>†</sup> for details).

With the optimized reaction conditions in hand, a systemic investigation of the substrate scope was implemented (Table 2).

Table 1	Optimization of the reaction conditions <sup>a</sup>					
	H OF P-4Bu	+    B 2a	r	[Pd] ligand, toluene	TIPS 3a	N P=P- <sup>4</sup> Bu tBu
Entry	Catalyst		Additives		Ligand	$\operatorname{Yield}^{b}(\%)$
1 2 3 4 5 6 7 8 9 10 11 <sup>c,d,e</sup> 12 <sup>c,d</sup> 13 <sup>c,e</sup> 14 <sup>c</sup>	$\begin{array}{c} Pd(OAc)_2\\ Pd(OAc)_2\\ Pd(OAc)_2\\ Pd_2(dba)\\ Pd_2$	3	Ag <sub>2</sub> CO <sub>3</sub> /Cu Ag <sub>5</sub> /Cu(OT Ag <sub>2</sub> CO <sub>3</sub> /Cu Ag <sub>2</sub> CO <sub>3</sub> /Cu			43 15 n.d. 43 34 38 Trace 50 49 51 <b>83 (81<sup>f</sup>)</b> n.d. n.d. n.d. n.d.
			сн <sub>3</sub>		Br	CI
	L1	L2	L3	L4	L	5

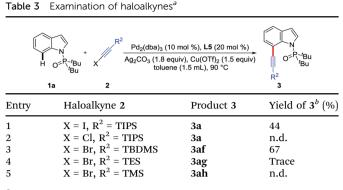
<sup>*a*</sup> Conditions: unless otherwise noted, all reactions were performed with **1a** (0.1 mmol), **2a** (2 equiv.), catalyst (10 mol%), ligand (20 mol%), Ag salt (2 equiv.), and Cu salt (1 equiv.) in toluene (1.0 mL), under air at 90 °C for 12 h. <sup>*b*</sup> Monitored by NMR using CH<sub>2</sub>Br<sub>2</sub> as the internal standard. <sup>*c*</sup> **2a** (1.8 equiv.), toluene (1.5 mL). <sup>*d*</sup> Ag<sub>2</sub>CO<sub>3</sub> (1.8 equiv.). <sup>*e*</sup> Cu(OTf)<sub>2</sub> (1.5 equiv.). <sup>*f*</sup> Isolated yield.

 Table 2
 Substrate scope of indoles<sup>a,b</sup>



<sup>*a*</sup> Conditions: unless otherwise noted, all reactions were performed with 1 (0.1 mmol), 2a (0.18 mmol),  $Pd_2(dba)_3$  (10 mol%),  $Ag_2CO_3$  (1.8 equiv.), Cu(OTf)<sub>2</sub> (1.5 equiv.), and L5 (20 mol%) in toluene (1.5 mL) under air at 90 °C for 12 h. <sup>*b*</sup> Isolated yield. <sup>*c*</sup> L4 (20 mol%). <sup>*d*</sup> 2 h. <sup>*e*</sup> 2a (0.36 mmol),  $Pd_2(dba)_3$  (15 mol%), L5 (30 mol%),  $Ag_2CO_3$  (3.6 equiv.), Cu(OTf)<sub>2</sub> (3.0 equiv.), and toluene (2.0 mL).

Gratifyingly, various substitution patterns of the indole backbone were applicable in this reaction and the desired C7 alkynylated products could be obtained in moderate to excellent yields. It was found that the indole derivatives 1 with either electron-donating (-CH<sub>3</sub>, -OCH<sub>3</sub>, -OBn and -OCH<sub>2</sub>CH<sub>3</sub>) or electron-withdrawing (-Ph, -F, -Cl, -Br, -COOCH<sub>3</sub> and -CF<sub>3</sub>) substituents at the C4 and C5 positions were successfully transformed to the corresponding C7-alkynylated products 3b-3q in 30-82% yields. The molecular structure could be verified by X-ray crystallography of 3n (CCDC 1915232<sup>†</sup>). However, the substitution at the C6 position did not show good tolerance (3r-3s). Moreover, the substrates 1 bearing various substituents (-CH3, -Cl, -CH2COOEt, -COOCH3, and -CHO) at the C3 position were smoothly alkynylated to provide the products 3t-3x. The desired products 3y and 3z were obtained in low yields without C2-alkynylated products detected. Additionally, the 3-Cl-4-F and 3-Cl-5-CH<sub>3</sub> disubstituted indole substrates also showed favorable reactivity and the corresponding products 3aa and 3ab could be obtained in 71% and 76% yields, respectively. Then, the alkynylation between the 3,3'-diindolylmethane derivative and two molecules of bromoalkyne afforded 3ac in 48% yield. When the indoline substrate was subjected to this alkynylation protocol, 3ad was formed quickly in 66% yield within 2 h. It should be noted that a sterically demanding carbazole substrate

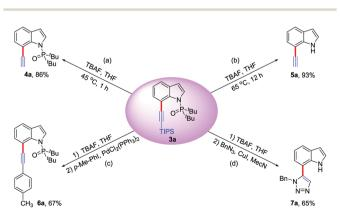


<sup>*a*</sup> Conditions: unless otherwise noted, all reactions were performed with **1a** (0.1 mmol), **2** (0.18 mmol),  $Pd_2(dba)_3$  (10 mol %),  $Ag_2CO_3$  (1.8 equiv.),  $Cu(OTf)_2$  (1.5 equiv.), and **L5** (20 mol %) in toluene (1.5 mL), under air at 90 °C for 12 h. <sup>*b*</sup> Isolated yield.

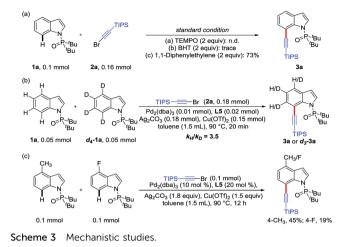
could also be transformed to the monoalkynylation product 3ae, albeit in a low yield.

After evaluating the scope of indole derivatives 1, we further investigated the effects of various haloalkynes 2 (Table 3). Ethynyltriisopropylsilanes with different halogen atoms were first examined. Pleasingly, the desired product 3a could be obtained in 44% yield when using (iodoethynyl)triisopropylsilane as the alkynylating reagent (Table 3, entry 1). However, no reaction occurred with (chloroethynyl)triisopropylsilane as the substrate (Table 3, entry 2). Moreover, the effects of substituents at silane were also examined. (Bromoethynyl)(tert-butyl)dimethylsilane was compatible with this catalytic system and the corresponding product 3af could be obtained in 67% yield, while replacing the isopropyl group to triethyl or trimethyl just showed poor reactivity (3ag-3ah), which might be caused by the coordination between low sterically hindered bromoalkynes and palladium catalyst *via*  $\pi$  bonding.<sup>17</sup> Unfortunately, ethyl 3-bromopropiolate and (bromoethynyl)benzene were found to be not suitable for the C7 alkynylation.

Furthermore, the potential applications of C7-alkynlated products as useful synthetic blocks are illustrated (Scheme 2). With appropriate reaction temperature and time, both the triisopropylsilyl group and the directing group could be easily removed upon treatment with TBAF to deliver the desilylation



Scheme 2 Derivatizations of alkynylation product **3a** (conditions: see the ESI† for details).

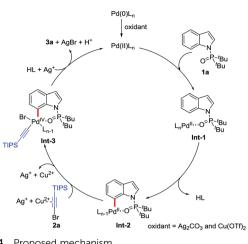


product **4a** or 7-ethynyl-1*H*-indole **5a**. The Sonogashira coupling reaction of **4a** offered the phenylacetylene product **6a** in 67% yield. Additionally, in the presence of CuI, **5a** could react with  $BnN_3$  to give triazole indole **7a** in 65% yield *via* a Click reaction, which might be used for medicinal chemistry and materials science.<sup>18</sup>

Several control experiments were then carried out to shed light on the reaction mechanism (Scheme 3). When this C7 alkynylation was respectively carried out in the presence of TEMPO (2,2,6,6-tetramethyl-1-piperidinyloxyl) or BHT (2,6-di-*tert*butyl-*p*-cresol), the yields of alkynylation product **3a** dramatically dropped. However, **3a** could be obtained in 73% yield when 1,1-diphenylethylene was added in this reaction under the optimized conditions (Scheme 3a), indicating that the oxidation system was important and specific for this transformation, and the radical pathway should not be involved in this process. Then, an intermolecular KIE of  $k_{\rm H}/k_{\rm D}$  = 3.5 suggested that the rate-determining step plausibly was the cleavage of the C7–H bond of substrate **1a** in this alkynylation reaction (Scheme 3b). In addition, the competition experiment indicated that electron-rich indole substrates reacted preferentially (Scheme 3c).

On the basis of the experimental results and related studies,<sup>14,19</sup> a plausible catalytic cycle is proposed for this C7-selective alkynylation (Scheme 4). First, the Pd(n) species is formed by the oxidation of Pd<sub>2</sub>(dba)<sub>3</sub> in the presence of Ag<sub>2</sub>CO<sub>3</sub> and Cu(OTf)<sub>2</sub>. Then the intermediate **Int-1** is generated by complexation between the Pd(n) species and **1a**. Subsequently, as the rate-determining step, the palladacycle **Int-2** is obtained by the intramolecular selective C–H activation of **Int-1**. After **2a** is activated by Ag(n) and Cu(n), the **Int-2** can further undergo oxidative addition to form the Pd(n) complex **Int-3**. Finally, the AgBr precipitate will promote the reductive elimination of **Int-3**, which leads to the formation of the alkynylation product, along with the regeneration of the Pd(n) catalyst to complete this catalytic cycle.

In conclusion, we have developed a Pd-catalyzed di-*tert*butylphosphinoyl directed C7-selective activation/alkynylation between indoles and haloalkynes, affording a series of highly functionalized 7-alkynylindole derivatives in good yields. The remarkable regioselectivity and good substrate compatibility



Scheme 4 Proposed mechanism

have been highlighted in this reaction. In addition, the easy availability of starting materials and the functionalization of the newly formed alkynylated products show the synthetic practicality of this protocol. Further investigations of this method in pharmacochemistry are currently underway in our laboratory.

The authors thank the National Key Research and Development Program of China (2016YFA0602900), the National Natural Science Foundation of China (21672072 and 21472051), and the Guangdong Natural Science Foundation (2018B030308007) for financial support.

#### Conflicts of interest

We have a patent (CN Pat., 109867694A, 2019) relevant to this work.

#### Notes and references

- (a) A. J. Kochanowska-Karamyan and M. T. Hamann, Chem. Rev., 2010, 110, 4489; (b) M.-Z. Zhang, Q. Chen and G.-F. Yang, Eur. J. Med. Chem., 2015, 89, 421; (c) T. Zhang, Z. Qiao, Y. Wang, N. Zhong, L. Liu, D. Wang and Y.-J. Chen, Chem. Commun., 2013, 49, 1636; (d) M. A. Jordan and L. Wilson, Nat. Rev. Cancer, 2004, 4, 253; (e) M. Baunach, J. Franke and C. Hertweck, Angew. Chem., Int. Ed., 2015, 54, 2604; (f) M. A. Corsello, J. Kim and N. K. Garg, Chem. Sci., 2017, 8, 5836; (g) A. Palmieri and M. Petrini, Nat. Prod. Rep., 2019, 36, 490.
- 2 (a) A. H. Sandtorv, Adv. Synth. Catal., 2015, 357, 2403; (b) L. W. Ciszewski, J. Durka and D. Gryko, Org. Lett., 2019, 21, 7028; (c) I. A. Utepova, M. A. Trestsova, O. N. Chupakhin, V. N. Charushin and A. A. Rempel, Green Chem., 2015, 17, 4401; (d) S. Agasti, A. Dey and D. Maiti, Chem. Commun., 2017, 53, 6544; (e) H.-R. Wu, L. Cheng, D.-L. Kong, H.-Y. Huang, C.-L. Gu, L. Liu, D. Wang and C.-J. Li, Org. Lett., 2016, 18, 1382.
- 3 (a) Q.-J. Liu, W.-G. Yan, L. Wang, X. P. Zhang and Y. Tang, Org. Lett., 2015, 17, 4014; (b) J. Luo, Y.-B. Fang, X.-Y. Mao, M. Yang, Y.-L. Zhao, Y.-L. Liu, G.-S. Chen and Y.-F. Ji, Adv. Synth. Catal., 2019, 361, 1408; (c) P. P. Sharp, M. G. Banwell, J. Renner, K. Lohmann and A. C. Willis, Org. Lett., 2013, 15, 2616; (d) A. J. Pearson and Y. Zhou, J. Org. Chem., 2009, 74, 4242; (e) N. Kumarswamyreddy, K. Lokesh and V. Kesavan, Tetrahedron Lett., 2018, 59, 4344; (f) O. Gherbovet, F. La Spisa, S. Thoret, M. C. García Alvarez, H. Levaique, J. Bignon and F. Roussi, Bioorg. Med. Chem. Lett., 2015, 25, 1771.

- 4 (a) E. Dickson, B. R. Copp and D. Barker, *Tetrahedron Lett.*, 2013, 54, 5239; (b) E. Brachet and P. Belmont, *J. Org. Chem.*, 2015, 80, 7519; (c) C. Chen, P. Liu, J. Tang, G. Deng and X. Zeng, *Org. Lett.*, 2017, 19, 2474; (d) C. Feng and T.-P. Loh, *Angew. Chem., Int. Ed.*, 2014, 53, 2722; (e) E. Tan, A. I. Konovalov, G. A. Fernandez, R. Dorel and A. M. Echavarren, *Org. Lett.*, 2017, 19, 5561; (f) G. L. Tolnai, S. Ganss, J. P. Brand and J. Waser, *Org. Lett.*, 2013, 15, 112; (g) L. Yang, L. Zhao and C. Li, *Chem. Commun.*, 2010, 46, 4184.
- 5 (a) J. P. Brand, J. Charpentier and J. Waser, Angew. Chem., Int. Ed., 2009, 48, 9346; (b) G. N. Hermann, M. T. Unruh, S.-H. Jung, M. Krings and C. Bolm, Angew. Chem., Int. Ed., 2018, 57, 10723; (c) Y. Gu and X.-M. Wang, Tetrahedron Lett., 2009, 50, 763.
- 6 (a) Z.-Z. Zhang, B. Liu, C.-Y. Wang and B.-F. Shi, Org. Lett., 2015, 17, 4094; (b) Z. Ruan, N. Sauermann, E. Manoni and L. Ackermann, Angew. Chem., Int. Ed., 2017, 56, 3172; (c) F. Xie, Z. Qi, S. Yu and X. Li, J. Am. Chem. Soc., 2014, 136, 4780; (d) T. Li, Z. Wang, W.-B. Qin and T.-B. Wen, ChemCatChem, 2016, 8, 2146; (e) S. M. Khake, V. Soni, R. G. Gonnade and B. Punji, Chem. Eur. J., 2017, 23, 2907; (f) N. Sauermann, M. J. González and L. Ackermann, Org. Lett., 2015, 17, 5316.
- 7 (a) N. R. Deprez, D. Kalyani, A. Krause and M. S. Sanford, J. Am. Chem. Soc., 2006, 128, 4972; (b) S. G. Modha and M. F. Greaney, J. Am. Chem. Soc., 2015, 137, 1416; (c) R. Dalpozzo, Chem. Soc. Rev., 2015, 44, 742; (d) T. Li, Z. Wang, M. Zhang, H.-J. Zhang and T.-B. Wen, Chem. Commun., 2015, 51, 6777.
- 8 X. Li, G. Wu, X. Liu, Z. Zhu, Y. Huo and H. Jiang, *J. Org. Chem.*, 2017, **82**, 13003.
- 9 (a) J. A. Leitch, Y. Bhonoah and C. G. Frost, ACS Catal., 2017, 7, 5618;
  (b) C. G. Hartung, A. Fecher, B. Chapell and V. Snieckus, Org. Lett., 2003, 5, 1899; (c) L. Xu, C. Zhang, Y. He, L. Tan and D. Ma, Angew. Chem., Int. Ed., 2016, 55, 321; (d) X.-F. Yang, X.-H. Hu, C. Feng and T.-P. Loh, Chem. Commun., 2015, 51, 2532; (e) Y. Wu, Y. Yang, B. Zhou and Y. Li, J. Org. Chem., 2015, 80, 1946; (f) N. Jin, C. Pan, H. Zhang, P. Xu, Y. Cheng and C. Zhu, Adv. Synth. Catal., 2015, 357, 1149.
- 10 C. N. Kona, Y. Nishii and M. Miura, Angew. Chem., Int. Ed., 2019, 58, 9856.
- (a) J. P. Brand and J. Waser, Chem. Soc. Rev., 2012, 41, 4165;
  (b) W. Wu and H. Jiang, Acc. Chem. Res., 2014, 47, 2483;
  (c) H. Tan, H. Li, W. Ji and L. Wang, Angew. Chem., Int. Ed., 2015, 54, 8374; (d) G. Jiang, S. Fang, W. Hu, J. Li, C. Zhu, W. Wu and H. Jiang, Adv. Synth. Catal., 2018, 360, 2297; (e) Y.-B. Bai, Z. Luo, Y. Wang, J.-M. Gao and L. Zhang, J. Am. Chem. Soc., 2018, 140, 5860;
  (f) Y. Zhao, J. Jin and P. W. H. Chan, Adv. Synth. Catal., 2019, 361, 1313; (g) H. Jiang, C. Zhu and W. Wu, Haloalkyne Chemistry, Springer Berlin Heidelberg, 2016, pp. 1–77.
- 12 (a) G. Liao, Q.-J. Yao, Z.-Z. Zhang, Y.-J. Wu, D.-Y. Huang and B.-F. Shi, Angew. Chem., Int. Ed., 2018, 57, 3661; (b) Y. Zhao, Ji. Jin and P. W. H. Chan, Adv. Synth. Catal., 2019, 361, 1313; (c) Y.-H. Xu, Q.-C. Zhang, T. He, F.-F. Meng and T.-P. Loh, Adv. Synth. Catal., 2014, 356, 1539; (d) F. Besselièvre and S. Piguel, Angew. Chem., Int. Ed., 2009, 48, 9553; (e) L. D. Caspers and B. J. Nachtsheim, Chem. – Asian J., 2018, 13, 1231; (f) F. Zhang and D. R. Spring, Chem. Soc. Rev., 2014, 43, 6906.
- 13 Y. Li, X. Liu, H. Jiang, B. Liu, Z. Chen and P. Zhou, *Angew. Chem., Int. Ed.*, 2011, **50**, 6341.
- 14 G. Jiang, W. Hu, J. Li, C. Zhu, W. Wu and H. Jiang, *Chem. Commun.*, 2018, 54, 1746.
- 15 W. Wu, S. Fang, G. Jiang, M. Li and H. Jiang, Org. Chem. Front., 2019, 6, 2200.
- 16 Y. Yang, X. Qiu, Y. Zhao, Y. Mu and Z. Shi, J. Am. Chem. Soc., 2016, 138, 495.
- 17 J. He, M. Wasa, K. S. L. Chan and J.-Q. Yu, J. Am. Chem. Soc., 2013, 135, 3387.
- 18 (a) W. H. Binder and R. Sachsenhofer, *Macromol. Rapid Commun.*, 2007, 28, 15; (b) J. E. Moses and A. D. Moorhouse, *Chem. Soc. Rev.*, 2007, 36, 1249; (c) R. Hu, N. L. C. Leung and B. Z. Tang, *Chem. Soc. Rev.*, 2014, 43, 4494.
- (a) D. Kalyani, N. R. Deprez, L. V. Desai and M. S. Sanford, J. Am. Chem. Soc., 2005, 127, 7330; (b) P. Wang, G.-C. Li, P. Jain, M. E. Farmer, J. He, P.-X. Shen and J.-Q. Yu, J. Am. Chem. Soc., 2016, 138, 14092; (c) S.-W. Tao, J.-Y. Zhou, R.-Q. Liu and Y.-M. Zhu, J. Org. Chem., 2019, 84, 8121.