Chemical Science

EDGE ARTICLE

Check for updates

Cite this: Chem. Sci., 2020, 11, 10984

All publication charges for this article have been paid for by the Royal Society of Chemistry

Received 25th August 2020 Accepted 17th September 2020

DOI: 10.1039/d0sc04685j

rsc.li/chemical-science

Introduction

Enantioenriched fluorinated amino acids (AAs) and their biopolymers have received great attention in the past decades due to their potential in preparing bioactive molecules with unique characteristics.¹ The introduction of the trifluoromethyl group into amino acids often exerts increased environmental and metabolic stability with enhanced biological activity,² thus the products have found widespread bio-organic and medical applications as, for example, biological tracers, mechanistic probes, and enzyme inhibitors.3 Accordingly, the development of innovative synthetic protocols to construct chiral trifluoromethylated amino acids with yet unknown chemical and biological attributes is in extremely high demand. Although some achievement has been made in this field, the progress in developing reliable synthetic methodologies to synthesize diverse quaternary trifluoromethyl amino acids is far from being fully explored. For example, the catalytic asymmetric synthesis of trifluoromethylated *a*-amino acids has been well established with many addition methods, such as catalytic asymmetric Strecker-type reaction, nucleophilic addition and amination.4,5 In sharp contrast, the asymmetric construction of enantioenriched trifluoromethylated AAs other than α-amino

Catalytic asymmetric synthesis of quaternary trifluoromethyl α- to ε-amino acid derivatives *via* umpolung allylation/2-aza-Cope rearrangement⁺

Xi-Shang Sun,^a Xing-Heng Wang,^a Hai-Yan Tao,^a Liang Wei^{*a} and Chun-Jiang Wang^b *^{ab}

In this study, we developed an efficient Ir-catalyzed cascade umpolung allylation/2-aza-Cope rearrangement of tertiary α -trifluoromethyl α -amino acid derivatives for the preparation of a variety of quaternary α -trifluoromethyl α -amino acids in high yields with excellent enantioselectivities. The umpolung reactivity empowered by the activation of the key isatin-ketoimine moiety obviates the intractable enantioselectivity control in Pd-catalyzed asymmetric linear α -allylation. In combination with quasi parallel kinetic resolution or kinetic resolution, the generality of this method is further demonstrated by the first preparation of enantioenriched quaternary trifluoromethyl β -, γ -, δ - and ε -amino acid derivatives.

acids, such as β -, γ -, δ - and ϵ -AAs, has been scarcely reported and in most of the methods developed so far chiral auxiliaries or enzymes were employed.⁶ In addition, the asymmetric construction of quaternary trifluoromethyl amino acids, which are particularly useful in the design of peptides and proteins with enhanced properties,⁷ represents another synthetic challenge in this area because of the disfavored steric hindrance.^{4e}

In our continuous interest in the asymmetric synthesis of unnatural amino acids,8 we recently disclosed an Ir-catalyzed asymmetric α-allylation of an α-CF3 aldimino ester (Scheme 1a, n = 0.⁹ Quasi-kinetic resolution of the formed diastereomeric allylation intermediates would produce enantioenriched quaternary α -trifluoromethyl α -amino acids (α -Tfm α -AAs) and homoallylic amines simultaneously. However, further attempts to extend this protocol for the preparation of more challenging quaternary trifluoromethyl β -, γ -, δ - and ε -amino acids through elongating the length of the ester carbon chain all failed due to the reduced nucleophilicity of the carbon connected to CF₃ in the corresponding aldimino ester. Inspired by previous investigation on the 2-azaallyl anion,10,11 we surmised that an appropriate imino activating group connected to the Nterminus of a tertiary trifluoromethylated amino ester should be capable of regulating the reactivity of the in situ-formed 2azaallyl carbanion and allowing an Ir-catalyzed asymmetric branched-selective allylation¹² exclusively at the α' -position in an umpolung manner. The generated allylation intermediate containing two adjacent multi-substituted stereogenic centers readily undergo subsequent 2-aza-Cope rearwould rangement^{11a,b,13} to release the steric congestion and produce linear allyl substituted α-Tfm α-AAs in high enantioselectivity control. Most importantly, the umpolung strategy not only obviates the intractable Pd-catalyzed linear α-allylation but



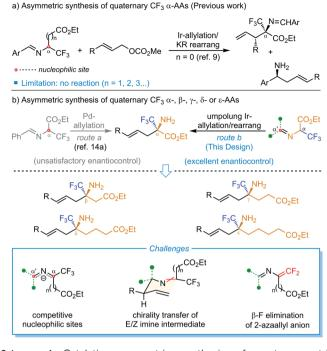
View Article Online

View Journal | View Issue

^eEngineering Research Center of Organosilicon Compounds & Materials, Ministry of Education, College of Chemistry and Molecular Sciences, Wuhan University, Wuhan, 430072, China. E-mail: cjwang@whu.edu.cn

^bState Key Laboratory of Elemento-organic Chemistry, Nankai University, Tianjin 300071, China

[†] Electronic supplementary information (ESI) available. CCDC 2018214-2018216. For ESI and crystallographic data in CIF or other electronic format see DOI: 10.1039/d0sc04685j



Scheme 1 Catalytic asymmetric synthesis of quaternary trifluoromethyl α -AAs (previous work) and α - to ϵ -AAs (this work).

might tolerate broader α-ester carbon chains, and therefore enable precise construction of diverse types of quaternary trifluoromethylated amino acids. Only one report of palladiumcatalyzed linear allylation of an α -CF₃ aldimino ester has been disclosed so far with a single example of enantioenriched quaternary α-Tfm α-AAs with 50% ee (Scheme 1b, left side).14 To realize this design, several challenging issues need to be considered: (1) regioselectivity: the competitive nucleophilicity of the α and α' positions of the 2-azaallyl anion in the first allylation step; (2) stereoselectivity: it is a formidable task to achieve high diastereo-/enantioselectivity control in the allylation/2-aza-Cope rearrangement with the bulky CF₃-containing 2-azaallyl anion as a prochiral nucleophile; (3) chemoselectivity: it is well-known that a CF3 group attached to a carbon atom bearing a hydrogen atom easily undergoes β fluorine elimination.¹⁵ Herein, we report the development, stereochemical modulation, substrate generality and synthetic applications of Ir-catalyzed umpolung allylation/2-aza-Cope rearrangement for the preparation of chiral quaternary trifluoromethyl α -, β -, γ -, δ - and ε -amino acid derivatives that are not readily accessed by other methodologies.

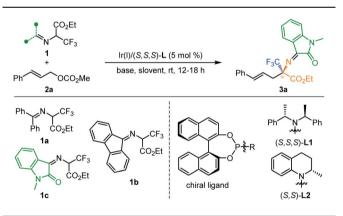
Results and discussion

Our initial trials were conducted between methyl cinnamyl carbonate **2a** and different potential 2-azaallyl anion precursors **1a–1c** using $[Ir(cod)Cl]_2/(S,S,S)-L1$ (ref. 16 and 17) as the catalyst and Cs_2CO_3 as the base in 1,2-dichloroethane (DCE) at room temperature. No reaction occurred with ketoimine esters derived from benzophenone or fluorenone (Table 1, entries 1 and 2). To our delight, with isatin-activated ketoimine ester **1c**,

the desired quaternary trifluoromethyl α-amino acid derivative 3a was isolated in 99% yield with 96% ee. Considering the significant effect of the isatin-derived imino moiety on the reactivity and the predicted pK_a values (in DMSO: 17.38 (1a), 12.66 (1b), 12.44 (1c)),^{18,19} we believed that both the steric effect and the electronic effect affect the reactivity of the tested ketoimine esters. Encouraged by these promising results, further screening of other parameters was performed. No desired product was observed in the absent of a base or using a weak organic base Et₃N, indicating that an appropriate base with sufficient basicity is essential for the formation of 2azaallyl carbanion (entries 4 and 5). When DBU was employed, 3a was obtained in 80% yield along with a small amount of β fluorine elimination byproduct (entry 6). Performing the reaction in other solvents including dichloromethane, benzene, tetrahydrofuran, and toluene all led to decreased vield although the enantioselectivities remain excellent (entries 7-10).

With optimized reaction conditions in hand, we set out to evaluate the generality of this cascade reaction. Firstly, a variety of substituted allyl carbonates were investigated. As summarized in Table 2, *para-*, *meta-*substituted and 3,4-disubstituted cinnamyl carbonates reacted smoothly with 1a, giving α -Tfm α -AAs 3b-3i in 87–99% yield with 90–96% ee (Table 2, entries 2–9). The current transformation shows good

Table 1 Optimizations on Ir-catalyzed umpolung allylation/2-aza-Cope rearrangement for the synthesis of quaternary CF_3 $\alpha\text{-amino}$ acids^a



Entry	1	Base	Solvent	$\operatorname{Yield}^{b}(\%)$	ee ^c (%)
	4.	660		ND	
1	1a	Cs_2CO_3	$(CH_2Cl)_2$	NR	_
2	1b	Cs_2CO_3	$(CH_2Cl)_2$	NR	_
3	1c	Cs_2CO_3	$(CH_2Cl)_2$	99	96
4	1c	—	$(CH_2Cl)_2$	NR	
5	1c	NEt ₃	$(CH_2Cl)_2$	NR	
6	1c	DBU	$(CH_2Cl)_2$	80	95
7	1c	Cs_2CO_3	CH_2Cl_2	90	94
8	1c	Cs_2CO_3	Benzene	85	95
9	1c	Cs_2CO_3	THF	37	96
10	1c	Cs_2CO_3	Toluene	80	93

^{*a*} All reactions were carried out with 0.2 mmol **1**, 0.22 mmol **2a** and 0.2 mmol base in 2 mL of solvent. ^{*b*} Isolated yield. ^{*c*} Determined by HPLC analysis.

Chemical Science

tolerance towards the electronic effect of the substituents; both electron-withdrawing and electron-donating groups were well-tolerated. In line with previous Ir-catalyzed asymmetric allylation with Feringa-type ligands, ortho-methyl substituted cinnamyl carbonate 2j was not a viable π -allyl precursor in this catalytic system. Fortunately, the corresponding product 3j could be obtained in 82% yield with 64% ee when using You's ligand (R,R_a) -L2 (ref. 20) (entry 10). Fused 2-naphthyl, heteroaromatic 2-thienyl and 2-furyl substituted carbonates 2k-m worked well, affording the corresponding 3k-m in good yields with high to excellent enantioselectivities (entries 11-13). In addition, crotyl carbonate 2n was also proven to be a suitable reaction partner, delivering the desired quaternary CF₃-containing α -amino acids **3n** in 95% yield with 86% ee (entry 14).

Having established the asymmetric construction of quaternary trifluoromethyl a-amino acids, we then extended the current methodology for the preparation of more challenging trifluoromethyl-containing β-amino acids using isatin-activated ketoimine ester 1d as the 2-azaallyl carbanion precursor. The reaction between 1d and 2a under identical conditions except that DBU was used as the base instead of Cs₂CO₃ affords quaternary β -CF₃ β -amino acid (β -Tfm β -AA) 4a in 37% yield along with 54% yield of isomerized allylation product 5a with excellent enantioselectivities (Table 3, entry 1). It is believed that a quasi-parallel kinetic resolution (PKR) process occurred with the two diastereomeric branched allylation intermediates formed. Although no better improvement in the ratio of the two products could be achieved via further reaction optimization,

Substrate scope for the synthesis of quaternary $CF_3 \alpha$ -amino

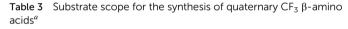
Ir(I)/(S,S,S)-L1 (5 mol %)

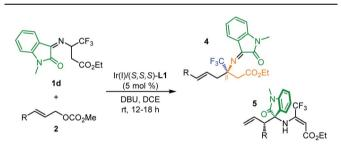
Cs₂CO₃, DCE, rt, 12-18 h



Fig. 1 X-ray of (R)-3k' and (S,S)-5a.²¹

compounds 4a and 5a could be readily separated through silica gel column purification due to the distinct polar difference, which is ascribed to the intramolecular hydrogen bond interaction existing in the isomerized allylation product 5a (Fig. 1). The isolated compound 5a (98% ee) could be further converted to ent-4a with 64% ee (opposite configuration) upon heating in dichloroethane or toluene (see the ESI[†] for more details). In view of the fact that both enantioenriched B-Tfm B-AAs and 3amino oxindole derivatives²² are useful building blocks in organic synthesis, developing a general method to prepare the two chiral compounds in one-pot is of particular interest. Thus, the generality of this transformation was then evaluated using 1d as the 2-azaallyl anion precursor. As shown in Table 3, metaand para-substituted cinnamyl carbonates are all compatible





R

Ph (2a)

 $p-MeC_{6}H_{4}(2b)$

p-BrC₆H₄ (2e)

Piperonyl (2i)

m-ClC₆H₄ (2j)

2-Thienyl (21)

2-Furyl (2m)

2-Naphthyl (2k)

p-MeOC₆H₄ (2c) p-ClC₆H₄ (2d)

 $3,4-Cl_2C_6H_3$ (2f)

m-MeOC₆H₄ (2g) m-MeC₆H₄ (2h)

Yield^{b,c} (ee) (%)

4a, 37(91)

4b, 35(90)

4c, 34(85)

4d, 38(90)

4e, 35(90)

4f, 34(92) 4g, 32(89)

4h, 39(94)

4i, 41(85)

4j, 43(93)

4k, 35(90)

41, 90(94)

4m, 81(85)

4

5

5a, 54(98)^a

5b, 45(98)

5c, 57(96)

5d, 52(98)

5e, 55(97) 5f, 48(87)

5g, 47(91)

5h, 57(97)

5i, 53(95)

5j, 56(97)

5k, 45(97)

5l, trace

5m, trace

5n. 88(89)

Entry	R	3	$\operatorname{Yield}^{b}(\%)$	ee ^c (%)	Entry	
1	Ph(2a)	3a	99	96	1	
2	p-MeC ₆ H ₄ (2b)	3b	91	94	2	
3	p-MeOC ₆ H ₄ (2c)	3c	89	96	3	
4	p-ClC ₆ H ₄ (2d)	3d	99	94	4	
5	p-BrC ₆ H ₄ (2e)	3e	87	94	5	
6	3,4-Cl ₂ -C ₆ H ₃ (2f)	3f	99	90	6	
7	m-MeOC ₆ H ₄ (2g)	3g	99	94	7	
8 ^e	m-MeC ₆ H ₄ (2h)	3h	92	94	8	
9	Piperonyl (2i)	3i	98	94	9	
10^d	o-MeC ₆ H ₄ (2j)	3j	82	63	10	
11^e	2-Naphthyl (2k)	3k	86	94	11	
12	2-Thienyl (21)	31	90	94	12	
13	2-Furyl (2m)	3m	92	86	13	
14	Me (2n)	3n	95	86	14	

3

^a All reactions were carried out with 0.2 mmol 1c, 0.22 mmol 2, Cs₂CO₃ (0.2 mmol) in 2 mL of DCE. ^b Isolated yield. ^c Ee determined by HPLC analysis. $d(R,R_a)$ -L2 was used. e X-ray structure of hydrolyzed (R)-3k' was obtained (Fig. 1).

Me (2n) ^a All reactions were carried out with 0.40 mmol 1d, 0.44 mmol 2, base (0.4 mmol) in 2 mL of DCE. ^b Isolated yield. ^c Determined by HPLC analysis. ^d X-ray structure of (S,S)-5a was obtained. ^e 89% ee (major) and 81% ee (minor).

Table 2

OCO₂Me

acids

reaction partners, giving the desired 4b-j and 5b-j in high overall yields with excellent enantioselectivities (Table 3, entries 2-10). No reaction occurred with ortho-substituted cinnamyl carbonate due to the disfavored steric hindrance at the nucleophilic 2-azaallyl anion and electronic Ir- π -allyl intermediate. 2-Naphthyl substituted 2k reacted smoothly with 1d, producing 4k and 5k in 35% and 45% yield, respectively, with excellent enantioselectivities (entry 11). To our surprise, when using 2furyl and 2-thienyl allyl carbonates as the π -allyl precursors, β -Tfm β -AA derivatives **4l** and **4m** were observed as the major products in high yields and good enantioselectivity along with a trace amount of 5 (entries 12 and 13). The varying ratios of products 4 and 5 were attributed to the different diastereoselectivities in the first allylation step. Furthermore, when crotyl carbonate 2n was tested in this reaction, only allylation product 5n was isolated in 2 : 1 dr without further rearrangement (entry 14).

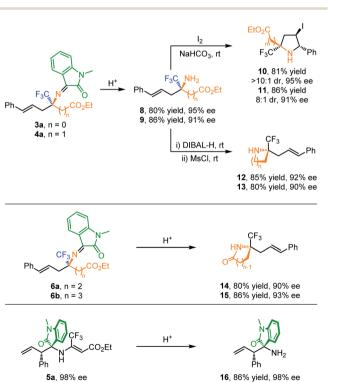
Remarkably, the current method is also capable of constructing quaternary trifluoromethyl γ -, δ - and ϵ -amino acids through further elongating the length of the ester carbon chain. As shown in Table 4, the reaction between isatin-activated Y-CF₃ γ -amino ester 1e and 2a undergoes an umpolung Ir-catalyzed allylation followed by quasi-kinetic resolution via 2-aza-Cope rearrangement, delivering the desired product 6a (44% yield, 90% ee) and less reactive allylation product 7a (35% yield, 94% ee). Similarly, using isatin-activated δ -CF₃ δ -amino ester derived 1f and ϵ -CF₃ ϵ -amino ester derived 1g as the 2-azaallyl anion precursors, the corresponding quaternary δ -CF₃ δ -amino acid 6b (45% yield, 93% ee) and ε-CF₃ ε-amino acid derivative 6c (44% yield, 94% ee) were obtained in synthetically useful yields

and excellent enantioselectivities along with the allylation products 7b (37% vield, 94% ee) and 7c (36% vield, 97% ee).

To further showcase the utility of this method, several synthetic transformations were conducted as shown in Scheme 2. Acidic hydrolysis of 3a and 4a afforded trifluoromethylated amino esters 8 and 9 in high yields with maintained enantioselectivities. I2-promoted intramolecular cyclization of compounds 8 and 9 provides a straightforward entry to highly functionalized pyrrolidines 10 and 11 in high yield with high diastereoselectivity control. Reduction of 8 and 9 with DIBAL-H followed by one-pot mesylation/intramolecular nucleophilic substitution produced enantioenriched aziridine 12 and azetidine 13 bearing a CF₃-containing N-quaternary stereogenic center in good yields without loss of enantioselectivity (Scheme 2a). On the other hand, quaternary γ -CF₃ γ -amino ester 6a and δ -CF₃ δ -amino ester **6b** could be directly transformed to γ butyrolactam 14 and δ -valerolactam 15 via acidic hydrolysis/ lactamization. Furthermore, both branched allylation products 5a and 7a could be readily hydrolyzed under mild conditions, giving compound 16 in good yield with maintained stereoselectivity.

Based on the experimental results and previous literature reports,11,13 a plausible mechanism was proposed to explain the stereochemistry outcome and the different reaction pathways (Scheme 3). The reaction between isatin-activated ketoimine

Table 4 Asymmetric synthesis of quaternary γ , δ , ε -amino acids^{*a*}



Ir(I)/(S,S,S)-L1 CO₂Et (5 mol %) DBU DCE rt. 12-18 h OCO₂Me 2a CO₂Et COLE 6a, 44% vield, 90% ee 7a, 35% yield,94% ee 6b, 45% yield, 93% ee 7b, 37% yield, 94% ee

6c, 44% yield, 94% ee

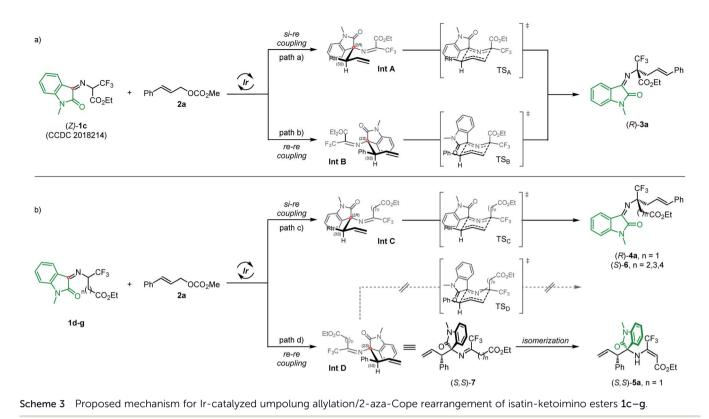
7c, 36% yield, 97% ee

CO₂Et

CO₂Et

^a All reactions were carried out with 0.40 mmol 1, 0.44 mmol 2a, base (0.4 mmol) in 2 mL of DCE. Isolated yield. The ee value was determined by HPLC analysis.

Scheme 2 Synthetic transformation.



This article is licensed under a Creative Commons Attribution-NonCommercial 3.0 Unported Licence. Open Access Article. Published on 17 septembra 2020. Downloaded on 29.9.2024 23:20:13

ester (Z)- $1c^{21}$ and 2a starts with the nucleophilic attack of either the Re- or Si-face of the 2-azaallyl carbanion via exclusive a'regioselectivity of the azadienolate to the Re-face of the in situ formed π -allyl-iridium species,²³ delivering diastereoisomeric branched allylation intermediates Int A and Int B. Driven by the steric congestion around the two adjacent stereogenic centers, Int A and Int B undergo a stereospecific aza-Cope rearrangement via highly ordered six-membered chair-like transition states TS_A and TS_B,²⁴ respectively, in both of which the bulky CF₃ group resides in the equatorial position, affording (R)-3a in good yield and excellent enantioselectivity. Similarly, the diastereomeric Int C and Int D are formed in the umpolung Ircatalyzed allylation of 1d-g; however, the carbon atoms in the imine moiety of Int C/Int D are less electron-deficient compared with those in Int A/Int B, which would decelerate the subsequent 2-aza-Cope rearrangement. Int C could undergo further rearrangement to afford the corresponding amino acid derivatives 4a and 6a-c via the energy-favored TS_c, in which the bulky CF_3 group resides in the equatorial position, while in TS_D the bulky substituent (Ph) of the oxindole ring residing in the axial position would lead to an increasing steric congestion (with a larger A value)²⁵ in comparison with TS_C, no matter whether the CF₃ or ester carbon chain resides in the axial position. Thus, Int D is incapable of undergoing further rearrangement at room temperature since the corresponding TS_D is energetically and electronically disfavored. When isatin-activated β-CF₃ β-amino ester derived 1d was employed as the reaction partner, the allylation intermediate Int D would readily convert into thermodynamically stable (S,S)-5a through imine/enamine isomerization.

Conclusions

In conclusion, we have developed a highly efficient Ir-catalyzed cascade allylation/2-aza-Cope rearrangement for the synthesis of quaternary trifluoromethylated *α*-amino acid derivatives in high yields with excellent enantioselectivities. The umpolung reactivity empowered by the activation of the isatin-ketoimine moiety is the key to success and obviates the intractable enantioselectivity control in previous Pd-catalyzed asymmetric linear α -allylation. In combination with quasi-parallel kinetic resolution or kinetic resolution, the generality of the method is further demonstrated by the first preparation of enantioenriched quaternary trifluoromethyl β -, γ -, δ - and ε -amino acids along with 3-amino oxindole in one-pot. Synthetic transformation of the obtained amino acid derivatives afforded a variety of biologically important compounds including trifluoromethylcontaining N-heterocycles and lactams. Further investigations on the mechanistic insights and synthetic applications of the current methodology are on-going in our laboratory.

Conflicts of interest

There are no conflicts to declare.

Acknowledgements

We are grateful for financial support from the National Natural Science Foundation of China (21525207, 21772147, 22071186) and Hubei Province NSF (2020CFA036). The Program of Introducing Talents of Discipline to Universities of China (111 Project) is also appreciated.

Notes and references

- 1 (*a*) J. Moschner, V. Stulberg, R. Fernandes, S. Huhmann, J. Leppkes and B. Koksch, *Chem. Rev.*, 2019, **119**, 10718; (*b*) X.-L. Qiu and F.-L. Qing, *Eur. J. Org. Chem.*, 2011, **2011**, 3261.
- 2 (a) A. Giangaspero, L. Sandri and A. Tossi, *Eur. J. Biochem.*, 2001, 268, 5589; (b) M. R. Levengood, C. C. Kerwood, C. Chatterjee and W. A. van der Donk, *ChemBioChem*, 2009, 10, 911; (c) J. Taira, Y. Kida, H. Yamaguchi, K. Kuwano, Y. Higashimoto and H. Kodama, *J. Pept. Sci.*, 2010, 16, 607; (d) A. A. Berger, J.-S. Völler, N. Budisa and B. Koksch, *Acc. Chem. Res.*, 2017, 50, 2093; (e) S. Huhmann and B. Koksch, *Eur. J. Org. Chem.*, 2018, 2018, 3667.
- 3 (a) E. N. G. Marsh, Acc. Chem. Res., 2014, 47, 2878; (b)
 M. Salwiczek, E. K. Nyakatura, U. I. M. Gerling, S. Ye and
 B. Koksch, Chem. Soc. Rev., 2012, 41, 2135; (c) N. C. Yoder
 and K. Kumar, Chem. Soc. Rev., 2002, 31, 335; (d) C. Jäckel
 and B. Koksch, Eur. J. Org. Chem., 2005, 2005, 4483.
- 4 (*a*) R. Smits, C. D. Cadicamo, K. Burger and B. Koksch, *Chem. Soc. Rev.*, 2008, 37, 1727; (*b*) J. Nie, H.-C. Guo, D. Cahard and J.-A. Ma, *Chem. Rev.*, 2011, **111**, 455; (*c*) J. L. Aceña, A. E. Sorochinsky and V. A. Soloshonok, *Synthesis*, 2012, **44**, 1591.
- 5 (a) D. Enders, K. Gottfried and G. Raabe, Adv. Synth. Catal., 2010, 352, 3147; (b) G. Huang, J. Yang and X. Zhang, Chem. Commun., 2011, 47, 5587; (c) R. Husmann, E. Sugiono, S. Mersmann, G. Raabe, M. Rueping and C. Bolm, Org. Lett., 2011, 13, 1044; (d) Y.-L. Liu, T.-D. Shi, F. Zhou, X.-L. Zhao, X. Wang and J. Zhou, Org. Lett., 2011, 13, 3826; (e) K. Morisaki, M. Sawa, J.-y. Nomaguchi, H. Morimoto, Y. Takeuchi, K. Mashima and T. Ohshima, Chem.-Eur. J., 2013, 19, 8417; (f) H. Xie, A. Song, X. Song, X. Zhang and W. Wang, Tetrahedron Lett., 2013, 54, 1409; (g) K. Morisaki, M. Sawa, R. Yonesaki, H. Morimoto, K. Mashima and T. Ohshima, J. Am. Chem. Soc., 2016, 138, 6194; (h) Y.-L. Liu, X.-P. Yin and J. Zhou, Chin. J. Chem., 2018, 36, 321; (i) U. Bhakta, P. V. Kattamuri, J. H. Siitonen, L. B. Alemany and L. Kürti, Org. Lett., 2019, 21, 9208.
- 6 (a) V. A. Soloshonok, A. G. Kirilenko, N. A. Fokina, V. P. Kukhar, S. V. Galushko, V. K. Svedas and G. Resnati, Tetrahedron: Asymmetry, 1994, 5, 1225; (b)V. A. Soloshonok, A. G. Kirilenko, N. A. Fokina, I. P. Shishkina, S. V. Galushko, V. P. Kukhar, V. K. Švedas and E. V. Kozlova, Tetrahedron: Asymmetry, 1994, 5, 1119; (c) V. A. Soloshonok and V. P. Kukhar, Tetrahedron, 1996, 52, 6953; (d) V. Michaut, F. Metz, J.-M. Paris and J.-C. Plaquevent, J. Fluorine Chem., 2007, 128, 500; (e) S. Fustero, C. del Pozo, S. Catalán, J. Alemán, A. Parra, V. Marcos and J. L. G. Ruano, Org. Lett., 2009, 11, 641; (f) P. J. Duggan, M. Johnston and T. L. March, J. Org. Chem., 2010, 75, 7365; (g) L. Brewitz, F. A. Arteaga, L. Yin, K. Alagiri, N. Kumagai and M. Shibasaki, J. Am. Chem. Soc., 2015, 137, 15929; (h) Y.-Y. Peng, P. Liu, Z.-J. Liu, J.-T. Liu,

H.-F. Mao and Y.-L. Yao, *Tetrahedron*, 2018, **74**, 3074; (*i*) M. R. Straub and V. B. Birman, *Org. Lett.*, 2018, **20**, 7550.

- 7 (a) N. Sewald, W. Hollweck, K. Mütze, C. Schierlinger, L. C. Seymour, K. Gaa, K. Burger, B. Koksch and H. D. Jakubke, Amino Acids, 1995, 8, 187; (b) B. Koksch, N. Sewald, K. Burger and H. D. Jakubke, Amino Acids, 1996, 11, 425; (c) P. Bravo, L. Bruché, C. Pesenti, F. Viani, A. Volonterio and M. Zanda, J. Fluorine Chem., 2001, 112, 153; (d) N. Margiotta, P. Papadia, F. Lazzaro, M. Crucianelli, F. De Angelis, C. Pisano, L. Vesci and G. Natile, J. Med. Chem., 2005, 48, 7821; (e) S. Rene and K. Beate, Curr. Top. Med. Chem., 2006, 6, 1483.
- 8 (a) H.-L. Teng, F.-L. Luo, H.-Y. Tao and C.-J. Wang, Org. Lett., 2011, 13, 5600; (b) Z.-Y. Xue, Q.-H. Li, H.-Y. Tao and C.-J. Wang, J. Am. Chem. Soc., 2011, 133, 11757; (c) H.-L. Teng, H. Huang and C.-J. Wang, Chem.-Eur. J., 2012, 18, 12614; (d) L. Wei, S.-M. Xu, Q. Zhu, C. Che and C.-J. Wang, Angew. Chem., Int. Ed., 2017, 56, 12312; (e) L. Wei, L. Xiao and C.-J. Wang, Adv. Synth. Catal., 2018, 360, 4715; (f) L. Wei, Q. Zhu, S.-M. Xu, X. Chang and C.-J. Wang, J. Am. Chem. Soc., 2018, 140, 1508; (g) H.-C. Liu, Y.-Z. Hu, Z.-F. Wang, H.-Y. Tao and C.-J. Wang, Chem.-Eur. J., 2019, 25, 8681; (h) L. Wei, X. Chang and C.-J. Wang, Acc. Chem. Res., 2020, 53, 1084.
- 9 X.-S. Sun, Q. Ou-Yang, S.-M. Xu, X.-H. Wang, H.-Y. Tao, L. W. Chung and C.-J. Wang, *Chem. Commun.*, 2020, **56**, 3333.
- 10 (a) L. Wei, L. Xiao, Y. Hu, Z. Wang, H. Tao and C. Wang, *Chin. J. Org. Chem.*, 2019, **39**, 2119–2130; (b) S. Tang, X. Zhang, J. Sun, D. Niu and J. J. Chruma, *Chem. Rev.*, 2018, **118**, 10393.
- 11 (a) C. Shen, R.-Q. Wang, L. Wei, Z.-F. Wang, H.-Y. Tao and C.-J. Wang, Org. Lett., 2019, 21, 6940; (b) L.-M. Shi, X.-S. Sun, C. Shen, Z.-F. Wang, H.-Y. Tao and C.-J. Wang, Org. Lett., 2019, 21, 4842; (c) Y. Wu, L. Hu and L. Deng, Nature, 2015, 523, 445; (d) Y. Zhu and S. L. Buchwald, J. Am. Chem. Soc., 2014, 136, 4500; (e) P. Chen, Z. Yue, J. Zhang, X. Lv, L. Wang and J. Zhang, Angew. Chem., Int. Ed., 2016, 55, 13316; (f) Y.-L. Su, Y.-H. Li, Y.-G. Chen and Z.-Y. Han, Chem. Commun., 2017, 53, 1985.
- 12 Q. Cheng, H.-F. Tu, C. Zheng, J.-P. Qu, G. Helmchen and S.-L. You, *Chem. Rev.*, 2019, **119**, 1855.
- 13 (a) M. Kawatsura, H. Tsuji, K. Uchida and T. Itoh, *Tetrahedron*, 2011, 67, 7686; (b) J. Liu, C.-G. Cao, H.-B. Sun, X. Zhang and D. Niu, J. Am. Chem. Soc., 2016, 138, 13103;
 (c) W.-B. Liu, N. Okamoto, E. J. Alexy, A. Y. Hong, K. Tran and B. M. Stoltz, J. Am. Chem. Soc., 2016, 138, 5234; (d) L. Wei, Q. Zhu, L. Xiao, H.-Y. Tao and C.-J. Wang, Nat. Commun., 2019, 10, 1594; (e) L. Wei, L. Xiao, Z.-F. Wang, H.-Y. Tao and C.-J. Wang, Chin. J. Chem., 2020, 38, 82; (f) C.-X. Zhuo and A. Fürstner, J. Am. Chem. Soc., 2018, 140, 10514; (g) C.-G. Cao, B. He, Z. Fu and D. Niu, Org. Process Res. Dev., 2019, 23, 1758; (h) Y. Wang, L.-F. Deng, X. Zhang and D. Niu, Org. Lett., 2019, 21, 6951; (i) R.-Q. Wang, C. Shen, X. Cheng, Z.-F. Wang, H.-Y. Tao, X.-Q. Dong and C.-J. Wang, Chin. J. Chem., 2020, 38, 807.
- 14 (*a*) M. Winter, H. Kim and M. Waser, *Eur. J. Org. Chem.*, 2019, 2019, 7122; (*b*) For the early attempt with less than 10% ee on

Pd-catalyzed allylation of *N*-PMP trifluoroalanine derivative, see: T. Konno, M. Kanda, T. Ishihara and H. Yamanaka, *J. Fluorine Chem.*, 2005, **126**, 1517.

- 15 (a) M. Hudlicky, J. Fluorine Chem., 1984, 25, 353; (b) Y. Itoh,
 M. Yamanaka and K. Mikami, J. Am. Chem. Soc., 2004, 126, 13174.
- 16 J. F. Teichert and B. L. Feringa, Angew. Chem., Int. Ed., 2010, 49, 2486.
- 17 (a) J. F. Hartwig and L. M. Stanley, *Acc. Chem. Res.*, 2010, 43, 1461; (b) C. A. Kiener, C. Shu, C. Incarvito and J. F. Hartwig, *J. Am. Chem. Soc.*, 2003, 125, 14272.
- 18 Q. Yang, Y. Li, J.-D. Yang, Y. Liu, L. Zhang, S. Luo and J.-P. Cheng, Angew. Chem., Int. Ed., DOI: 10.1002/ anie.202008528.
- 19 The predicted p*K*_a values of **1a–1c** in DMSO was obtained from, http://pka.luoszgroup.com/.
- 20 X. Zhang, W.-B. Liu, Q. Cheng and S.-L. You, *Organometallics*, 2016, **35**, 2467.

- 21 Crystallographic data have been deposited at the Cambridge Crystallographic Data Center (CCDC) as CCDC 2018214 (1c), 2018215 ((*R*)-3k) and 2018216 ((*S*,*S*)-5a).
- 22 (a) Y. Nakao, B. K. S. Yeung, W. Y. Yoshida, P. J. Scheuer and M. Kelly-Borges, J. Am. Chem. Soc., 1995, 117, 8271; (b)
 B. K. S. Yeung, Y. Nakao, R. B. Kinnel, J. R. Carney, W. Y. Yoshida, P. J. Scheuer and M. Kelly-Borges, J. Org. Chem., 1996, 61, 7168; (c) Y. Nakao, J. Kuo, W. Y. Yoshida, M. Kelly and P. J. Scheuer, Org. Lett., 2003, 5, 1387; (d)
 H. Takayama, I. Mori, M. Kitajima, N. Aimi and N. H. Lajis, Org. Lett., 2004, 6, 2945; (e) G. Ding, L. Jiang, L. Guo, X. Chen, H. Zhang and Y. Che, J. Nat. Prod., 2008, 71, 1861.
- 23 M. Jäkel, J. Qu, T. Schnitzer and G. Helmchen, *Chem.–Eur. J.*, 2013, **19**, 16746.
- 24 H. E. Zimmerman and M. D. Traxler, *J. Am. Chem. Soc.*, 1957, **79**, 1920.
- 25 F. A. Carey and R. J. Sundberg, *Advanced Organic Chemistry*, *Part A: Structure and Mechanisms*, Springer, New York, 4th edn, 2000, p. 135.