Chemical Science

EDGE ARTICLE

Check for updates

Cite this: Chem. Sci., 2021, 12, 14731

O All publication charges for this article have been paid for by the Royal Society of Chemistry

Received 16th August 2021 Accepted 11th October 2021

DOI: 10.1039/d1sc04527i

rsc.li/chemical-science

Introduction

interest.

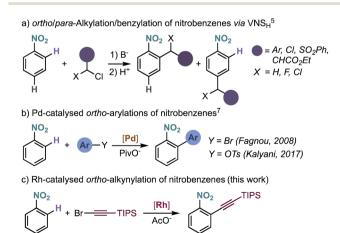
Rhodium-catalysed ortho-alkynylation of nitroarenes†

Eric Tan,^{ab} Marc Montesinos-Magraner, 🕩 ^a Cristina García-Morales, 🕩 ^{ab} Joan Guillem Mayans^{ab} and Antonio M. Echavarren (1)****

The ortho-alkynylation of nitro-(hetero)arenes takes place in the presence of a Rh(III) catalyst to deliver a wide variety of alkynylated nitroarenes regioselectively. These interesting products could be further derivatized by selective reduction of the nitro group or palladium-catalysed couplings. Experimental and computational mechanistic studies demonstrate that the reaction proceeds via a turnover-limiting electrophilic C-H metalation ortho to the strongly electron-withdrawing nitro group.

> important and yet underdeveloped transformation in organic chemistry.

The development of metal-catalysed directed C-H function-Nitrobenzenes are among the most important bulk chemicals, used in a range of applications such as dyes, organic materials, alization reactions has become an efficient method for the synthesis of functionalized arenes. Even though the ability of solvents and perfumes.¹ With a price comparable to benzene, the ubiquitous nitro group to coordinate to metals is known,7 its nitrobenzene serves as precursor to most of the functionalized aromatic building blocks. Therefore, the development of use as directing group in catalysis is rare and limited to direct arylation.8 Our group observed the intramolecular Pd-catalysed methods for the functionalization of nitrobenzenes is of high ortho C-H arylation of nitrobenzene derivatives, although in that reaction the nitro group was not acting as a regiodirecting Nitrobenzenes can be functionalized at the *ipso*-position by substituent.9a The first genuine intermolecular Pd-catalysed reduction to an aniline and formation of the diazonium salt, direct arylation of nitrobenzenes was achieved using aryl halallowing access to versatile aryl halides (Sandmeyer reaction).² ides^{8a} and tosylates,^{8b} although an excess of nitrobenzene was More recently, the functionalization of nitrobenzenes gained momentum with the discovery that rhodium,³ copper,⁴ and required (Scheme 1b). The ortho C-H arylation of nitrosubstituted nitrogen heteroarenes has been developed to palladium⁵ complexes can undergo oxidative addition to nitroa greater extent, but, in these examples, the site-selectivity is benzenes, opening the door to their use as coupling partners in a consequence of the heteroarene electronics and not of the transition-metal catalysis. Nitrobenzenes are usually functionregiodirecting effect of the nitro group.10 alized at the meta-position via electrophilic aromatic substitu-



Technology (BIST), Av. Països Catalans 16, 43007 Tarragona, Spain. E-mail: aechavarren@iciq.es ^bDepartament de Química Analítica i Química Orgànica, Universitat Rovira i Virgili, C/

"Institute of Chemical Research of Catalonia (ICIQ), Barcelona Institute of Science and

tion, although functionalization at the ortho- and para-positions is also possible via the so-called vicarious nucleophilic substi-

tution (Scheme 1a),^{1,6} where an α -halo-carbanion generated

from an active methylene compound adds to the ortho- and/or

para-position. However, this method is mainly limited to

alkylation-type functionalization and often requires electronically activated nitrobenzenes to achieve synthetically useful yields and good selectivity. Therefore, the selective ortho-func-

tionalization of unbiased nitrobenzene derivatives is an



View Article Online

View Journal | View Issue

Marcel·lí Domingo s/n, 43007 Tarragona, Spain

[†] Electronic supplementary information (ESI) available: Supplemental figures, synthetic and computational details, spectra for synthesized compounds. See DOI: 10.1039/d1sc04527j

Scheme 1 Intermolecular ortho-functionalization of nitrobenzenes and present studies. VNSH = vicarious nucleophilic substitution of hydrogen.

Here we report the Rh-catalysed nitro-directed C–H alkynylation of nitrobenzenes, which tolerates a broad range of functional groups (Scheme 1c).¹¹ Our experimental and computational mechanistic investigations are consistent with a turnover limiting electrophilic C–H activation step, followed by alkyne insertion and bromide elimination. We also disclose preliminary results on a related C–H iodination reaction, which may pave the way for other types of *ortho*-functionalization *via* sequential Rh/Pd catalysis.

Results and discussion

As part of our research program on the selective C-H alkynylation of functionalized molecules, we recently found that the combination of a Cp*Rh(III) catalyst and bromo-alkyne 2a is a highly active system for the alkynylation of a broad-range of C-H bonds.12 Our initial attempts to extend this reactivity to 2methylnitrobenzene (1a) at 50 °C proved unsuccessful (Table 1, entry 1). Interestingly, formation of the corresponding alkynylated product 3a could be observed at 80 °C as the only product (Table 1, entry 2). A further increase of the temperature to 110 °C led to the formation of 3a in 95% yield (Table 1, entry 3). Control experiments showed the essential role of all reaction components (Table 1, entries 4-7). Other catalysts frequently used in C-H functionalization, such as MnBr(CO)₅, Cp*Co(CO) I_2 , Pd(OAc)₂, [RuCl₂(*p*-cymene)]₂ or [Cp*IrCl₂]₂ were inactive (Table 1, entry 8). The use of different silver salts (Table 1, entry 9), solvents (Table 1, entry 10), or carboxylate salts (Table 1, entry 11) led to unreactive catalytic systems. Regarding the alkyne counterpart, switching bromine for chlorine (2b) did not affect the reaction outcome (Table 1, entry 12). However, using iodo-alkyne 2c led to the formation of 3a in low yield (Table 1, entry 13).

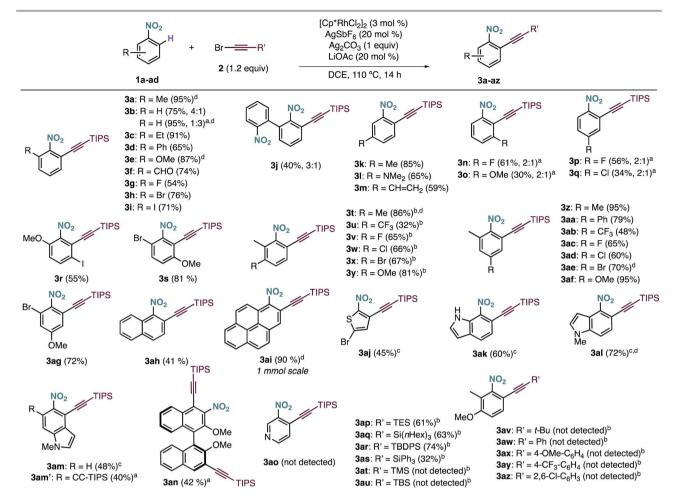
The scope of the Rh-catalysed alkynylation of nitrobenzenes was explored using the optimized conditions for the synthesis of 3a (Scheme 2). Although the reactions were typically performed overnight for convenience, reaction times can be often reduced to just a few hours. Alkynylation of nitrobenzene was performed under the optimised reaction conditions to obtain a 4 : 1 mixture of mono- and dialkynylated product in 75% yield. This ratio can be reversed by increasing the amount of bromoalkyne 2a, which results in the obtention of dialkynylated 3b' in excellent yield. Functionalities such as alkyl (3a, 3c), aryl (3d, 3j), ether (3e), aldehyde (3f) and halides (3g-i), groups at the ortho position were well tolerated, leading to 3a-j in 40-95% yield and complete ortho-selectivity. In the case of metasubstituted nitrobenzenes, the alkynylation occurred exclusively at the least hindered site leading to methyl, dimethyl amine or vinyl substituted compounds (3k-m) groups, whereas fluoro and methoxy substituents led to a 2 : 1 mixture of monoand dialkynylated products, favoring the formation of 1,2,3trisubstituted nitrobenzenes (3n,o). Regarding para-substituted derivatives, mixtures of mono- and dialkynylated products (3p,q) with complete ortho-selectivity were also obtained. Polysubstituted substrates could also be efficiently alkynylated leading to (3r-ag) in 32-95% yield with perfect regioselectivity. In this context, substituents such as alkyl, aryl, ether, halide, and even trifluoromethyl were employed in different substitution patterns. We followed our investigations with polyaromatic nitrobenzenes, which gave the corresponding products (3ah, 3ai, 3an) in moderate to excellent yields. The formation of dialkynylated compound 3an might arise from a subsequent electrophilic alkynylation directed by the electron-donating MeO group. Importantly, alkynylated 1-nitropyrene 3ai was obtained in 90% yield at 1 mmol scale in only 4 hours. Next, we applied our reaction conditions to the alkynylation of nitro-

 Table 1
 Rh-catalysed ortho-alkynylation of 1a

NO ₂ + BrTIPS	[Cp*RhCl ₂] ₂ (3 mol %) AgSbF ₆ (20 mol %), Ag ₂ CO ₃ (1 equiv) LiOAc (20 mol %)
	DCE, 110 °C, 14 h
1a 2a (1.2 equiv)	3a

Entry	Deviation from optimized conditions	Yield $3a^{a}$ (%)
1	50 °C	0
2	80 °C	35^{b}
3	None	95^{b}
4	Without [Cp*RhCl ₂] ₂	0
5	Without Ag_2CO_3	0
6	Without LiOAc	0
7	Without AgSbF ₆	0
8	MnBr(CO), Cp*Co(CO)I ₂ , Pd(OAc) ₂ , [Cp*IrCl ₂] or [RuCl ₂ (<i>p</i> -cymene)] ₂ instead of [Cp*RhCl ₂] ₂	0
9	With AgNO ₃ or Ag ₂ O instead of Ag_2CO_3	0
10	THF or <i>tert</i> -amyl alcohol instead of DCE	0
11	NaOPiv instead of LiOAc	0
12	TIPS-Cl-acetylene (2b) instead of 2a	96
13	TIPS-I-acetylene (2c) instead of 2a	10

^a Yield determined by ¹H NMR with an internal standard. ^b Isolated yield.



Scheme 2 Rh-catalyzed *ortho*-alkynylation of nitrobenzenes. Yields of isolated products in parentheses. In cases in which dialkynylated products were also formed, mono- vs. dialkynylation selectivity is shown in parentheses. ^aWith 2 equiv. of bromo-alkyne. ^bAt 100 °C. ^cWith 2 equiv. of nitro-heteroarene. ^d4 h reaction time.

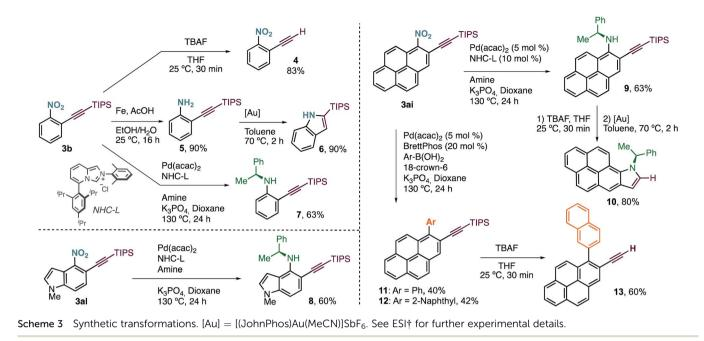
heteroarenes. Expectedly, π -deficient heteroarenes, such as 3nitropyridine, were unreactive.¹³ On the other hand, when π excessive nitro-thiophene (1ai) and differently substituted nitroindoles (1ak-am) were added in slightly excess (2 equiv.), the corresponding alkynylated products 3ak-am were obtained in moderate to good yields. Additionally, when 2 equivalents of 2a were used with 5-nitroindole 1am, double alkynylated 3am' was produced selectively. Interestingly, other bromoalkynes bearing different bulky silyl protecting groups could be used as alkynylating reagents affording products 3ap-3as in moderate to good yields. However, when smaller silyl groups were tried, the desired products could not be observed (3at, 3au). Careful analysis of the crude reaction mixtures revealed that these silyl alkynes react preferentially with AgSbF₆ yielding the corresponding trialkylsilyl fluorides. In all cases, the alkyne dimer and the chloroalkyne could also be detected. Similarly, carbonsubstituted bromo-alkynes could not be used as alkynylating reagents (3av-3az).

Terminal alkyne **4** was easily accessed by treatment of **3b** with a solution of TBAF in THF (Scheme 3). Selective reduction of the nitro group with Fe under acidic conditions delivered aniline **5** in excellent yield, with the triple bond untouched. We

derivatized this compound further towards the synthesis of 2-(triisopropyl)silylindole (6) *via* Au(1)-catalysed cyclisation. This new protocol of alkynylation/reduction/cyclisation allows for the efficient synthesis of important indoles from nitroarene feedstocks. More complex anilines, such as chiral 7, can also be prepared by denitrative Pd-catalysed C–N coupling, following the procedure reported by Wu and coworkers.^{5g}

This protocol can also be applied to the synthesis of more complex structures such as chiral aminoalkynylated indole **8**, prepared in just two steps from simple nitroindole **1al**.

Our alkynylation protocol can also be of high interest in the synthesis and modification of π -extended systems, which are attracting attention from the synthetic community due to their interesting properties.¹⁴ In this context, we performed the alkynylation of 1-nitropyrene, easily accessed by electrophilic nitration, in a 1 mmol scale with an excellent result (Scheme 2). The corresponding alkynylated nitropyrene **3ai** was then subjected to the C–N coupling conditions to form chiral secondary aniline **9**, again in good yield (Scheme 3). Deprotection followed by Au(1)-catalysed cyclisation delivered chiral π -extended heteroarene **10** in excellent overall yield. Alternatively, denitrative Suzuki–Miyaura-type coupling was possible by slightly

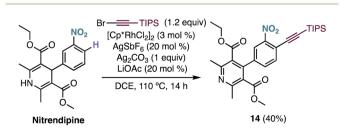


modifying the reported reaction conditions.^{5*a*} Different aromatic boronic acids were successfully coupled with **3ai** to obtain the desired biaryl systems **11** and **12**. The corresponding terminal alkynes are also accessible by TBAF deprotection. Thus, as an example of functionalized polycyclic aromatic hydrocarbon, 2-ethynyl-1-(naphthalen-2-yl)pyrene (**13**) can be easily obtained in just four steps regioselectively from pyrene by nitration, *o*-alkynylation, cross-coupling, and deprotection.

Interestingly, under our optimised reaction conditions, the alkynylation of nitrendipine, a commercialized antihypertensive agent, leads to alkynylated product **14** in 40% yield with concomitant oxidation of the 1,4-dihydropyridine ring (Scheme 4).

The site selective Rh-catalysed *ortho*-functionalization could also be extended to the iodination of nitrobenzenes using *N*iodosuccinimide (Scheme 5a).¹⁵ Interestingly, an overall regioselective *ortho*-arylation of nitrobenzene could be performed by a sequential Rh-catalysed *ortho*-iodination/Pd-catalysed Suzuki-Miyaura coupling leading to biaryl **16** in 50% yield (Scheme 5b).

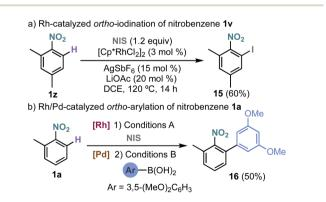
To understand the mechanism of this unprecedented nitrodirected Rh-catalysed *ortho*-alkynylation, we performed a series of studies encompassing experimental and computational approaches. The computational calculations were carried out



Scheme 4 Functionalization of nitrendipine *via* Rh-catalysed C-H alkynylation.

using DFT at ω B97XD/6-31G(d)(H, C, O, N, F, Cl) + LANL2DZ(Rh, Ag, Br)//6-311G++(d,p)(H, C, O, N, F, Cl) + LANL2DZ(Br) + LANL2TZ(Rh, Ag) level of theory, taking into account the solvent effect (SMD = 1,2-dichloroethane).¹⁶

First, we studied computationally the complete mechanism of the Rh-catalysed alkynylation of nitrobenzene **1a**.¹⁷ According to our studies, after several dissociative ligand events, intermediate **II** undergoes a turnover limiting C–H bond cleavage ($\Delta G^{\ddagger} = 25.1 \text{ kcal mol}^{-1}$, energy span) which proceeds through a concerted six-membered cyclic transition state with intramolecular acetate-assistance (**TS**_{II-III}) (Fig. 1, violet section).¹⁸ Dissociative substitution of acetic acid by bromoalkyne **2a** gives (η²-alkyne)Rh intermediate **IV**, which undergoes alkyne insertion through a low energy transition state (**TS**_{IV-V}, $\Delta G^{\ddagger} =$ **16.1** kcal mol⁻¹) (Fig. 1, pink section). The final step consists in an almost barrierless AgOAc-assisted β-debromination ($\Delta G^{\ddagger} =$



Scheme 5 Rh-catalysed *ortho*-iodination of 2-methylnitrobenzene and one-pot *ortho*-arylation *via* sequential Rh/Pd catalysis. Conditions A: $[Cp*RhCl_2]_2$ (3 mol%), AgSbF₆ (15 mol%), LiOAc (20 mol%), NIS (1.2 equiv.), DCE, 120 °C, 14 h. Conditions B: Pd(PPh_3)₄ (5 mol%), DCE, K₂CO₃, 60 °C, 14 h.

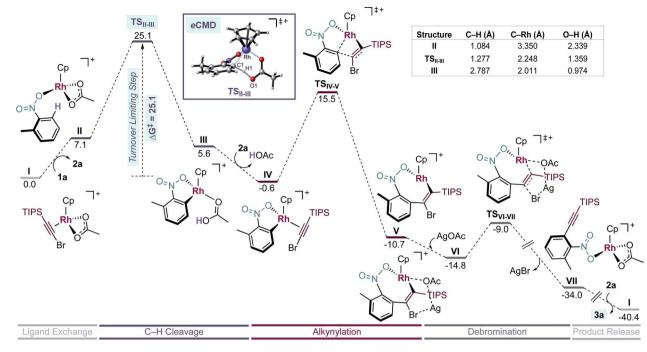


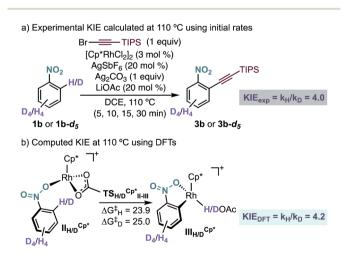
Fig. 1 Simplification of the computed free energy profile for the Rh-catalysed alkynylation of 2-methylnitrobenzene (1a) and relevant structural information of stationary points II, TS_{II-III} and III. Free energies in kcal mol⁻¹ at 25 °C.

5.8 kcal mol⁻¹) to form *o*-alkynylated nitrobenzene 3**a** in an overall exergonic reaction ($\Delta G = -40.4 \text{ kcal mol}^{-1}$) (Fig. 1, grey sections). The C-H cleavage transition state (**TS**_{II-III}) features a slightly elongated C1-H1 (1.277 Å) bond, whereas C1-Rh (2.248 Å) and H1-O1 (1.359 Å) bond distances are considerably contracted compared to the previous intermediate **II** (Table in Fig. 1). The NBO analysis of **TS**_{II-III} reveals two main electronic interactions not present in intermediate **II** related to the C-H bond cleavage event.¹³

First, a lone pair on O1 delocalized over H1 (η_{O1} , 86.3% O1 and 7.2% H1), which highlights the role of the acetate in the abstraction of H1 during $\mathbf{TS}_{\mathbf{II-III}}$ (Fig. S6†). Second, a NLMO associated to σ -C1–H1 bond which is delocalized over Rh (Ω_{C1-} H1, 65.4% C, 20.6% H and 8.6% Rh) indicating the formation of the C1–Rh bond during $\mathbf{TS}_{\mathbf{II-III}}$ (Fig. S7†). All in all, the indicated bond distances and the NBO analysis suggest that $\mathbf{TS}_{\mathbf{II-III}}$ is considerably asynchronous with a greater extent of C1–Rh and O1–H1 bonds forming than C1–H1 bond cleavage.

Experimentally, we found a significant kinetic isotope effect (KIE = 4.0) (Scheme 6a), which supports the computational finding that the C-H bond cleavage corresponds to the turnover determining step of the catalytic cycle. Moreover, the computed KIE at 110 °C using Cp*Rh was 4.2 and accurately reproduces the experimental results (Scheme 6b).¹⁹ Interestingly, the computed KIE using a model system bearing Cp ligand was significantly smaller (KIE = 2.7).

Next, to understand whether or not a positive charge could build-up *ortho* to the nitro group, we performed initial rates measurements of *meta*-substituted 2-methylnitrobenzenes **1a,ty** (Fig. 2a). A Hammett correlation was found ($R^2 = 0.95$ using σ_p) with a negative ρ value ($\rho = -3.6$), suggesting a decrease of electron density at the aryl ring in the C–H activation step (Fig. 2c, dark blue data, triangles). A computational Hammett correlation was also found for a series of *meta*-substituted nitrobenzenes and the $\sigma_{\rm p}$ parameter ($\rho = -2.7, R^2 = 0.81$) (Fig. 2c, clear blue data, circles).^{20,21} The computed negative ρ value is in agreement with the experimental results. To understand the charge distribution in the transition state of the turnover-limiting step, we assessed the charge accumulation ($\Delta \delta^+$) over the *meta*-substituted nitrobenzene fragment in the concerted transition states by NBO analysis (Fig. 2b and c, pink data). There is a slight positive charge built up on the



Scheme 6 (a) Experimental and (b) computational KIE for the Rhcatalysed *ortho*-alkynylation of nitrobenzenes 1b and $1b-d_5$. Free energies in kcal mol⁻¹ at 110 °C.

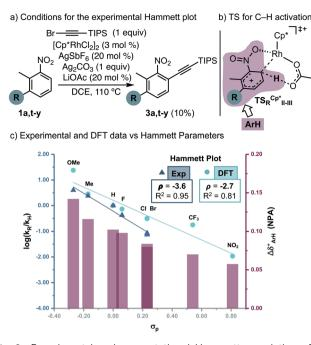
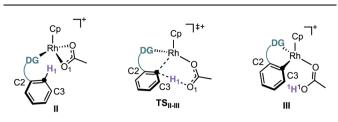


Fig. 2 Experimental and computational Hammett correlations. The charge accumulation ($\Delta \delta^+$, represented as pink bars) has been calculated as the sum of the NPA on all the atoms of the nitrobenzene fragment on the TS_R^{Cp*}_{II-III} for all the different substituents specified in the graph (pink area in Fig. 2b).

substituted nitrobenzenes ($\Delta \delta^+ = 0.06-0.14$), which agrees with the trends observed by Hammett analysis. In fact, a straight regression line was obtained by plotting $\Delta \delta^+ vs. \sigma_p$ parameters ($R^2 = 0.89$) (Fig. S13†). Both the Hammett and NBO analysis suggest that the Rh-catalysed C–H activation corresponds to an electrophilic concerted metalation deprotonation process,¹² in which both an electrophilic metal and a basic ligand cooperate in the cleavage of the C–H bond and subsequent rhodacycle formation.

Despite our previous observation of this mechanism for the alkynylation of esters, ethers and ketones,^{12a} the engagement of nitrobenzenes in acetate-assisted internal electrophilic substitution is rather remarkable, considering the strong electron-withdrawing character and reduced coordination ability of the nitro group. An inspection of the structural features in intermediate **II** (Table 2) shows an elongated O–Rh bond for the nitro (2.253 Å) when compared to the other directing groups (2.178–2.209 Å), showcasing the limited coordination offered by the –NO₂ group (Table 2). Moreover, **TS_{II-III}** exhibits a shorter C1–H1 bond and longer C1–Rh and O–Rh distances for nitrobenzene.

We also examined theoretically the formation of dialkynylated nitrobenzene **3b**' (Scheme 7). Structurally similar transition states were found both for the C-H cleavage of **1b** and the subsequent C-H activation step of mono-alkynylated nitrobenzene **3b**.¹³ The small differences between the activation barriers calculated for the first ($\Delta G^{\ddagger}_{CH-1} = 26.2 \text{ kcal mol}^{-1}$) and the second ($\Delta G^{\ddagger}_{CH-2} = 26.4 \text{ kcal mol}^{-1}$) *ortho*-C-H cleavages of nitrobenzene **1j** explains the moderate mono/di-alkynylation Table 2 Representative calculated bond distances



Structure	Directing group	C1-H1 (Å)	C1–Rh (Å)	O2(DG)-Rh (Å)
II	NO_2	1.085	3.378	2.253
	CO_2Me	1.084	3.684	2.187
	CH ₂ OMe	1.087	3.510	2.209
	C(O)Me	1.086	3.340	2.178
TSII-III	NO ₂	1.272	2.251	2.212
	CO_2Me	1.304	2.228	2.191
	CH ₂ OMe	1.306	2.186	2.191
	C(O)Me	1.308	2.214	2.169
III	NO ₂	2.923	2.008	2.152
	CO_2Me	2.273	2.023	2.165
	CH ₂ OMe	2.066	1.022	2.170
	C(O)Me	2.798	2.012	2.132

selectivity observed experimentally under the optimal conditions (3b: $3b'_{exp}$, 4: 1).

Regarding nitro-heteroarenes, we found that the activation energy for the C–H metalation step is energetically more demanding for thiophene (**1aj**) and 3-nitropyridine (**1ao**) than for nitroarenes which make the overall *ortho*-alkynylation more challenging.¹³

Surprisingly, our calculations show that the alkyne insertion/ Ag-assisted- β -debromination sequence is energetically feasible for the experimentally unsuccessful alkyne counterparts **2c**, **2d**, and **2f**,¹³ which suggests that alkyne **2a** has the correct steric and electronic balance to prevent scenarios in which the alkyne is unproductively consumed leading to secondary products prior to its insertion into the C–Rh bond. Particularly intrigued by the low activation barrier for the β -debromination for non-Si containing bromo phenylacetylene (**2f**) ($\Delta G^{\ddagger} = 4.3$ kcal mol⁻¹), we examined the hyperconjugative interactions on the previous intermediates to the bromo elimination **V** and **V**' for alkynes **2a** and **2f**, respectively (Fig. 3).²² For **V**, the NBO analysis revealed a strong interaction between $\sigma(\text{Rh-C}_{\alpha})$ and $\sigma^*(\text{Br-C}_{\beta})$ orbitals ($E_{ij}^{(2)} = 22.7$ kcal mol⁻¹) (Fig. 3, left), while no interaction was found between the $\sigma(\text{Si-C}_{\alpha})$ and $\sigma^*(\text{Br-C}_{\beta})$ orbitals. The same



Scheme 7 Energy comparison for the Rh-catalysed mono and dialkynylation of nitrobenzene 1b. Free energies at 25 $^\circ$ C.

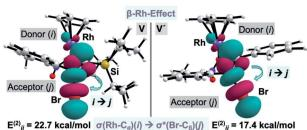


Fig. 3 Plot of the donor-acceptor NBO interaction for the $\sigma-\sigma$ -conjugation across alkenyl-Rh for V and V'. Cutoff: 0.05.

scenario was encountered for V', in which the $\sigma(\text{Rh-C}_{\alpha})$ and $\sigma^*(\text{Br-C}_{\beta})$ orbitals also interact significantly $(E_{ij}^{(2)} = 17.4 \text{ kcal mol}^{-1})$ (Fig. 3, right). These results indicate that the Ag-assisted debromination is facilitated by the σ - σ -conjugation arising from the so-called " β -Rh effect", ^{17*a*,*b*} rather than by β -Si effect.²³

Conclusions

We have developed the first general *o*-alkynylation of abundant nitroarenes, which proceeds in a rather straightforward manner under catalytic conditions. Despite the strongly electron-withdrawing nature of the nitro group, our experimental and computational results demonstrate that the rhodium-catalysed *o*-alkynylation of nitroarenes takes place by an electrophilic concerted metalation/deprotonation pathway. The resulting *o*-alkynyl nitroarenes are precursors of indoles by reduction to the corresponding anilines and cyclization²⁴ and have also been used as synthons for the preparation of other valuable products.²⁵ In this context, the nitro group can be viewed as a "super pseudo-halogen", that participates in a manifold of cross-coupling reactions,³⁻⁵ while allowing also the introduction of highly versatile alkynyl groups at the *ortho* position under catalytic conditions.

Data availability

All experimental and computational data associated with the article are incorporated into the ESI.[†]

Author contributions

Conceptualization: A. M. E. and E. T.; formal analysis: C. G.-M.; funding acquisition: A. M. E.; investigation: E. T., M. M.-M., C. G.-M., and J. G. M; methodology: E. T., and C. G.-M; project administration: A. M. E.; supervision: A. M. E.; visualization: E. T., M. M.-M., C. G.-M., and J. G. M.; writing – original draft: E. T., C. G.-M., and A. M. E.; writing – review & editing: E. T., M. M.-M., C. G.-M., J. G. M., and A. M. E.

Conflicts of interest

There are no conflicts to declare.

Acknowledgements

We thank the MCIN/AEI/10.13039/501100011033 (PID201910 4815GB-I00 and Severo Ochoa Excellence Accreditation 2020–2023 CEX2019-000925-S), the AGAUR (2017 SGR 1257), and CERCA Program/Generalitat de Catalunya for financial support. M. M.-M. thanks Ministerio de Ciencia e Innovación for a Juan de la Cierva contract (IJC2019-040181-I).

Notes and references

- 1 (*a*) Nitro Compounds, Aromatic, in *Ullmann's Encyclopedia of Industrial Chemistry*, G. Booth, Wiley-VCH, Weinheim, 6th edn, 2000; (*b*) N. Ono, *The Nitro Group in Organic Synthesis*, Wiley-VCH, 2001.
- 2 M. B. Smith and J. March, *March's Advanced Organic Chemistry*, John Wiley & Sons, Inc., New York, 5th edn, 2001.
- 3 X. Zheng, J. Ding, J. Chen, W. Gao, M. Liu and H. Wu, *Org. Lett.*, 2011, **13**, 1726–1729.
- 4 (a) J. Zhang, J. Chen, M. Liu, X. Zheng, J. Ding and H. Wu, Green Chem., 2012, 14, 912–916; (b) S. S. Bahekar, A. P. Sarkate, V. M. Wadhai, P. S. Wakte and D. B. Shinde, Catal. Commun., 2013, 41, 123–125.
- 5 (a) M. R. Yadav, M. Nagaoka, M. Kashihara, R.-L. Zhong, T. Miyazaki, S. Sakaki and Y. Nakao, J. Am. Chem. Soc., 2017, 139, 9423–9426; (b) F. Inoue, M. Kashihara, M. R. Yadav and Y. Nakao, Angew. Chem., Int. Ed., 2017, 56, 13307–13309; (c) B. Yang, C. Lian, G. Yue, L. Wei, Y. Ding, X. Zheng, K. Lu, D. Qiu and X. Zhao, Org. Biomol. Chem., 2018, 16, 8150–8154; (d) M. Kashihara, M. R. Yadav and Y. Nakao, Org. Lett., 2018, 20, 1655–1658; (e) K. Chen, W. Chen, X. Yi, W. Chen, M. Liu and H. Wu, Chem. Commun., 2019, 55, 9287–9290; (f) M. Kashihara, R.-L. Zhong, K. Semba, S. Sakaki and Y. Nakao, Chem. Commun., 2019, 55, 9291–9294; (g) W. Chen, K. Chen, W. Chen, M. Liu and H. Wu, ACS Catal., 2019, 9, 8110–8115.
- 6 (a) M. Makosza and J. Winiarski, Acc. Chem. Res., 1987, 20, 282–289; (b) V. V. Khutorianskyi, B. Klepetárová and P. Beier, Org. Lett., 2019, 21, 5443–5446; (c) J. Brześkiewicz, R. Loska and M. Mąkosza, J. Org. Chem., 2018, 83, 8499–8508; (d) J. Czaban-Jóźwiak, R. Loska and M. Mąkosza, J. Org. Chem., 2016, 81, 11751–11757; (e) K. Błaziak, W. Danikiewicz and M. Mąkosza, J. Am. Chem. Soc., 2016, 138, 7276–7281.
- 7 (a) X. Zhang, M. Kanzelberger, T. J. Emge and A. S. Goldman, J. Am. Chem. Soc., 2004, 126, 13192–13193; (b) M. Puri, S. Gatard, D. A. Smith and O. V. Ozerov, Organometallics, 2011, 30, 2472–2482.
- 8 (a) L. Caron, L.-C. Campeau and K. Fagnou, *Org. Lett.*, 2008, 10, 4533–4536; (b) A. Yi, Y. Aschenaki, R. Daley, S. Davick, A. Schnaith, R. Wander and D. Kalyani, *J. Org. Chem.*, 2017, 82, 6946–6957.
- 9 Pd-catalysed C-H arylation of nitrobenzenes in which nitro group is not acting as directing group: (a) J. J. Gonzalez, N. Garcia, B. Gomez-Lor and A. M. Echavarren, J. Org. Chem., 1997, **62**, 1286-1291; (b) L. Zhou and W. Lu, Organometallics, 2012, **31**, 2124-2127.

- 10 (a) P. Guo, J. M. Joo, S. Rakshit and D. Sames, J. Am. Chem. Soc., 2011, 133, 16338–16341; (b) V. O. Iaroshenko, A. Gevorgyan, O. Davydova, A. Villinger and P. Langer, J. Org. Chem., 2014, 79, 2906–2915; (c) V. O. Iaroshenko, A. Gevorgyan, S. Mkrtchyan, K. Arakelyan, T. Grigoryan, J. Yedoyan, A. Villinger and P. Langer, J. Org. Chem., 2015, 80, 2103–2119; (d) V. O. Iaroshenko, A. Gevorgyan, S. Mkrtchyan, K. Arakelyan, T. Grigoryan, E. Movsisyan, A. Villinger and P. Langer, ChemCatChem, 2015, 7, 316– 324; (e) For an example of C-H arylselenation of 4-nitropyrazoles: M. Jakubczyk, S. Mkrtchyan, I. D. Madura, P. H. Marek and V. O. Iaroshenko, RSC Adv., 2019, 9, 25368–25376.
- 11 For references in $C(sp^2)$ -H alkynylation: (a) D. A. Colby, R. G. Bergman and J. A. Ellman, Chem. Rev., 2010, 110, 624-655; (b) A. S. Dudnik and V. Gevorgyan, Angew. Chem., Int. Ed., 2010, 49, 2096-2098; (c) Z. Chen, B. J. Wang, W. Zhang, W. yu, Z. Liu and Y. Zhang, Org. Chem. Front., 2015, 2, 1107-1295; (d) J. Waser, Synlett, 2016, 27, 2761-2773; (e) S. H. Kim, J. Yoon and S. Chang, Org. Lett., 2011, 13, 1474-1477; (f) C. Feng, D. Feng, Y. Luo and T.-P. Loh, Org. Lett., 2014, 16, 5956-5959; (g) C. Feng and T.-P. Loh, Angew. Chem., Int. Ed., 2014, 53, 2722-2726; (h) C. Feng, D. Feng and T.- P. Loh, Chem. Commun., 2014, 50, 9865-9868; (i) X. Zhang, Z. Qi, J. Gao and X. Li, Org. Biomol. Chem., 2014, 12, 9329-9332; (j) Z.-Z. Zhang, B. Liu, C.-Y. Wang and B.-F. Shi, Org. Lett., 2015, 17, 4094-4097; (k) N. Sauermann, M. J. González and L. Ackermann, Org. Lett., 2015, 17, 5316-5319; (l) V. G. Landge, S. P. Midya, J. Rana, D. R. Shinde and E. Balaraman, Org. Lett., 2016, **18**, 5252–5255; (*m*) R. Boobalan, P. Gandeepan and C.-H. Cheng, Org. Lett., 2016, 18, 3314-3317; (n) E. Tan, Konovalov, G. A. Fernández, R. Dorel A. and A. M. Echavarren, Org. Lett., 2017, 19, 5561-5564; (o) S.-B. Wang, Q. Gu and S.-L. You, J. Org. Chem., 2017, 82, 11829-11835; (p) A. Székely, A. Péter, K. Aradi, G. L. Tolnai and Z. Novák, Org. Lett., 2017, 19, 954-957; (q) S. Hu, L. Lu, T. Zhu, Q. Wu, Y. Chen, J. J. Li and J. Zhao, Org. Biomol. Chem., 2018, 16, 43-47; (r) A. Mondal, H. Chen, L. Flämig, P. Wedi and M. van Gemmeren, J. Am. Chem. Soc., 2019, 141, 18662-18667; (s) X. Sun, W. Zhao and B.-J. Li, Chem. Commun., 2020, 56, 1298-1301; (t) A. Mondal and M. van Gemmeren, Angew. Chem., Int. Ed., 2021, 60, 742-746; For a recent example of allylic C-H alkynylation: (u) S. Mondal, T. Pinkert, C. G. Daniliuc and F. Glorius, Angew. Chem., Int. Ed., 2021, 60, 5688-5692.
- 12 (a) E. Tan, O. Quinonero, M. E. De Orbe and A. M. Echavarren, ACS Catal., 2018, 8, 2166–2172; (b) E. Tan, L. J. Nannini, O. Stoica and A. M. Echavarren, Org. Lett., 2021, 23, 1263–1268; (c) F. Della-Felice, M. Zanini, X. Jie, E. Tan and A. M. Echavarren, Angew. Chem., Int. Ed., 2021, 60, 5693–5698.
- 13 See ESI for further details.†
- 14 (a) W. Yang, J. H. S. K. Monteiro, A. de Bettencourt-Dias,
 V. J. Catalano and W. A. Chalifoux, *Angew. Chem., Int. Ed.*,
 2016, 55, 10427–10430; (b) R. K. Kawade, C. Hu, N. R. Dos
 Santos, N. Watson, X. Lin, K. Hanson and I. V. Alabugin,

Angew. Chem., Int. Ed., 2020, **59**, 14352–14357; (c) S. Werner, T. Vollgraff and J. Sundermeyer, Angew. Chem., Int. Ed., 2021, **60**, 13631–13635.

- 15 For references in Rh-catalysed C-H halogenations, see: (a)
 N. Schröder, J. Wencel-Delord and F. Glorius, *J. Am. Chem. Soc.*, 2012, 134, 8298–8301; (b) H. Hwang, J. Kim, J. Jeong and S. Chang, *J. Am. Chem. Soc.*, 2014, 136, 10770–10776.
- 16 A dataset collection of computational results is available in the ioChem-BD repository and can be accessed through https://doi.org/10.19061/iochem-bd-1-158, M. Álvarez-Moreno, C. Graaf, N. Lopez, F. Maseras, J. M. Poblet and C. Bo, J. Chem. Inf. Model., 2015, 55, 95–103.
- 17 (a) B. E. Haines, R. Sarpong and D. G. Musaev, J. Am. Chem. Soc., 2018, 33, 10612–10618; (b) K. Usui, B. E. Haines, D. G. Musaev and R. Sarpong, ACS Catal., 2018, 8, 4516–4527; (c) R. A. Alharis, C. L. McMullin, D. L. Davies, K. Singh and S. A. MacGregor, J. Am. Chem. Soc., 2019, 141, 8896–8906; (d) A. P. Walsh and W. D. Jones, Organometallics, 2015, 34, 3400–3407; (e) L. Wang and B. P. Carrow, ACS Catal., 2019, 9, 6821–6836.
- 18 The alternative 4-membered cyclic transition state (TS_{CH-4}, $\Delta G^{\ddagger} = 38.7 \text{ kcal mol}^{-1}$) and the intermolecular acetateassisted transition state (TS_{CH}-inter, $\Delta G^{\ddagger} = 45.4 \text{ kcal mol}^{-1}$) were found to be much higher in energy.
- 19 The KIE was calculated based on the free energy difference between [Cp*RhAlkyneOAc] (I^{Cp*}) and the corresponding $TS_{H/D}^{Cp*}_{II-III}$ (T = 110 °C).
- 20 The Hammett plot was calculated based on the free energy difference between [Cp*RhAlkyneOAc] (I^{Cp*}) and the corresponding $TS_R^{Cp*}_{II-III}$. A better-fitting correlation was found using potential energies (ΔE^{\ddagger}) ($\rho = -2.57$, $R^2 = 0.91$) (Fig. S11[†]).
- 21 For an explanation on the plausible pitfalls using free activation energies to run comparisons between similar structures: H. Ryu, J. Park, H. K. Kim, J. Y. Park, S.-T. Kim and M.-H. Baik, *Organometallics*, 2018, **19**, 3228–3239.
- 22 Similar results were obtained for **VI** and **VI**' and no interaction was found between Br and Ag. See Fig. SX.†
- 23 (a) Z. X. Ruan, N. Sauermann, E. Manoni and L. Ackermann, Angew. Chem., Int. Ed., 2017, 56, 3172–3176; (b) G. Cera, T. Haven and L. Ackermann, Chem.–Eur. J., 2017, 23, 3577– 3582.
- 24 (a) W.-M. Dai, L.-P. Sun and D.-S. Guo, *Tetrahedron Lett.*, 2002, 43, 7699–7702; (b) K. Hiroya, S. Itoh and T. Sakamoto, J. Org. Chem., 2004, 69, 1126–1136; (c) J. S. Kim, J. H. Han, J. J. Lee, Y. M. Jun, B. M. Lee and B. H. Kim, *Tetrahedron Lett.*, 2008, 49, 3733–3738; (d) Y. Yamane, X. Liu, A. Hamasaki, T. Ishida, M. Haruta, T. Yokoyama and M. Tokunaga, Org. Lett., 2009, 11, 5162–5165; (e) W. Fu, K. Yang, J. Chen and Q. Song, Org. Biomol. Chem., 2017, 15, 8354–8360; (f) For a review: J. S. S. Neto and G. Zeni, Org. Chem. Front., 2020, 7, 155–210.
- 25 Lead references on other uses of *o*-alkynyl nitroarenes as synthons: (*a*) M. S. Maier, K. Huell, M. Reynders, B. S. Matsuura, P. Leippe, T. Ko, L. Schaeffer and D. Trauner, *J. Am. Chem. Soc.*, 2019, 43, 17295–17304; (*b*) H. Chen, G. Cai, A. Guo, Z. Zhao, J. Kuang, L. Zheng,

L. Zhao, J. Chen, Y. Guo and Y. Liu, *Macromolecules*, 2019, 52, 6149–6159; (*c*) C. Wagner, O. Huebner, E. Kaifer and H.-J. Himmel, *Chem.-Eur. J.*, 2019, 25, 3781–3785; (*d*) A. B. Marco, D. Cortizo-Lacalle, I. Pérez-Miqueo, G. Valenti, A. Boni, J. Plas, K. Strutynski, S. De Feyter, F. Paolucci, M. Montes, A. N. Khlobystov, M. Melle-Franco and A. Mateo-Alonso, *Angew. Chem., Int. Ed.*, 2017, 56, 6946–6951; (*e*) P. Biegger, M. Schaffroth, O. Tverskoy,

F. Rominger and U. H. F. Bunz, *Chem.-Eur. J.*, 2016, 22, 15896–15901; (f) E. J. M. Maduli, S. J. Edeson, S. Swanson, P. A. Procopiou and J. P. A. Harrity, *Org. Lett.*, 2015, 17, 390–392; (g) N. Marien, B. Brigou, B. Pinter, F. De Proft and G. Verniest, *Org. Lett.*, 2015, 17, 270–273; (h) A. M. Jadhav, S. Bhunia, H.-Y. Liao and R.-S. Liu, *J. Am. Chem. Soc.*, 2011, 133, 1769–1771.