ChemComm



COMMUNICATION

View Article Online

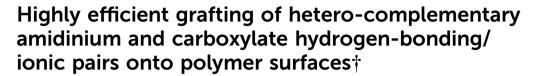


Cite this: Chem. Commun., 2024, 60. 1571

Received 5th November 2023 Accepted 11th January 2024

DOI: 10.1039/d3cc05452g

rsc.li/chemcomm



Ana M. Fernandes, Da Manuel C. Martos-Maldonado, Da Javier Araujo-Morera, Da

We describe a grafting methodology, based on thiol-fluoroarene chemistry, to efficiently incorporate complementary hydrogenbonding carboxylate and amidinium groups into polymer backbones. The process was optimized both in solution and on the surface of processed films, with the aim to produce materials showing heterocomplementary adhesion.

Self-assembly and molecular recognition phenomena are ubiquitous in natural systems and, in some cases, adhesion is the resulting property. Noncovalent interactions are central design elements in biological adhesion, where adaptive and reversible connectivity is required. Examples include cell and bacterial adhesion to surfaces, and a broad range of adhesive animal secretions found in mussels, tubeworms, etc. In a bioinspired fashion, the development of synthetic adhesive materials² using the tools and concepts of supramolecular chemistry is becoming an excellent approach to target unprecedented properties that rely on the versatile, reversible, dynamic, and selective nature of non-covalent interactions.3

Among these, hydrogen (H)-bonding interactions established between residues that present multiple H-bond donor and acceptor atoms are particularly attractive due to their high directionality, tuneable strength, and ease of incorporation in macromolecules.4 These units can be designed to exhibit a selfcomplementary H-bonding pattern, so that the binding unit (A) can establish multiple interactions with itself, leading to dimers (A₂) or oligomers (A_n), which can be exploited to introduce adhesive function.4-7 However, supramolecular chemistry can also bring new, very appealing properties to polymer-based adhesives through the concept of hetero-complementary binding of dissimilar molecular fragments attached to two different surfaces. In this case, the H-bonding motifs employed for establishing noncovalent contacts in the material (A and B) are designed to present complementary patterns, so that the A:B interaction becomes stronger than A:A or B:B interactions.

The use of hetero-complementary H-bonding fragments for adhesion purposes was introduced by the Long's group with nucleobase-containing polymers.8,9 While nucleobases can selfdimerize via H-bonding, the complementary Watson-Crick binding of nucleobases is usually stronger and brings an appealing design for molecular recognition-based adhesion. More recently, Zimmerman et al. increased the strength of intermolecular interactions through synthetic heterocycles that can form strong quadruple Hbonds. 10,11 However, despite the concept of producing molecular materials that function as Velcro® is very appealing, the adhesion enhancements reached so far as a result of hetero-complementary supramolecular binding are not very high. Moreover, adhesion must withstand the presence of moisture on polymer surfaces, since water is an excellent competitor for H-bonding. 12,13

Along the last decade, our group has been actively exploring diverse H-bonding units, mostly nucleobase derivatives, 14,15 to build well-defined nanostructures 16,17 and to introduce function to self-assembled systems and materials. 18,19 Among these units, we recently put our focus on the carboxylate:amidinium pair (Fig. 1)^{20,21} as a suited candidate to potentially provide high hetero-/homo-adhesion ratio and low moisture sensitivity to polymer materials, since it offers a balanced combination of H-bonding and ionic interactions. On one hand, heterocomplementary H-bonds are reinforced by Coulombic attraction between the carboxylate anion and the amidinium cation, while homo-complementary interactions are weakened. On the other, this charge-assisted H-bonding pair, which is reminiscent of the biological carboxylate: guanidinium "salt bridge", 22 also interacts strongly in polar solvents like water, 23 which should notably reduce moisture sensitivity at interfaces.

Here, we describe a method to efficiently incorporate these highly polar, ionizable, hetero-complementary units into polymer

^a Nanostructured Molecular Systems and Materials Group, Departamento de Química Orgánica, Universidad Autónoma de Madrid, Madrid 28049, Spain. E-mail: david.gonzalez.rodriguez@uam.es

^b Institute for Advanced Research in Chemical Sciences (IAdChem), Universidad Autónoma de Madrid, Madrid 28049, Spain

[†] Electronic supplementary information (ESI) available. See DOI: https://doi.org/ 10.1039/d3cc054529

Communication ChemComm

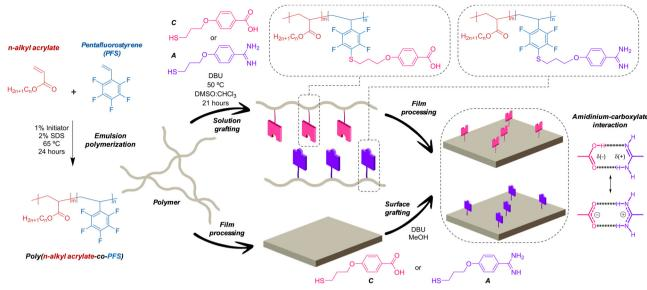


Fig. 1 Schematic Illustration of the preparation of acrylic-PFS copolymers, grafting reaction and film processing.

materials (Fig. 1). We optimized a grafting reaction between thiols containing the "sticky" carboxylate and amidinium functions, and pendant pentafluorophenyl groups present in poly(*n*-alkyl acrylate-*co*-pentafluorostyrene) copolymers. Interestingly, the procedure affords excellent grafting yields when carried out both with the dissolved polymer and directly onto polymer surfaces.

A wide range of comonomers was selected in order to obtain a good balance between the soft (acrylic moieties: methyl- (MA; n=1), ethyl- (EA; n=2), butyl- (BA; n=4) or hexyl-acrylate (HA; n=6)) and hard segments (pentafluorostyrene (PFS)), leading out to materials with good film forming ability. The final composition of the copolymers, the different conditions employed, and the most important experimental data obtained are presented in Table 1. The number-average molecular weight ($M_{\rm n}$) and polydispersity index (PDI) ranged from 70 to 1078 kDa, and from 2 to 5.5, respectively. Lower $M_{\rm n}$ values were obtained in solution (entry 6) than in the batch conditions. The final co-monomer composition was determined by 1 H-NMR (Fig. 2a and Fig. S1, ESI†), and it was found to be in good

agreement with the initial monomer feeding ratio (Table 1). The increase in PFS co-monomer content also led to an enhancement of the IR band associated to C–F bond stretching (Fig. S2, ESI†). The data compiled in Table 1 also shows that the introduction of PFS and the nature of the acrylic moiety affects the glass transition temperature ($T_{\rm g}$) of the copolymers in the expected order: $T_{\rm g}$ poly(HA-co-PFS) $< T_{\rm g}$ poly(BA-co-PFS) $< T_{\rm g}$ poly(EA-co-PFS).

Grafted copolymers were obtained by the addition of a small excess of a thiol that contains the amidine (**A**) or the carboxylic acid function (**C**) to the precursor copolymers in basic media (DBU), as schematically shown in Fig. 1 and detailed in the S.I. This aromatic nucleophilic substitution reaction between a thiolate and pentafluorophenyl-containing polymers, being selective for the C-F bond at the *para*-position, ²⁴ was optimized to proceed in a mild, high-yielding manner, as monitored using ¹H NMR, ¹⁹F NMR and FT-IR spectroscopy. Fig. 2 shows representative spectra of the grafted polymers with **A** and **C** units compared to the pristine copolymers and the **A** and **C**

 $\textbf{Table 1} \quad \text{Summary of structural properties and glass transition temperature } (\mathcal{T}_g) \text{ of the synthesized and grafted copolymers}$

Entry	Monomer ratio	Initiator ^a	Final Conversion (%)	Final Composition ^b (%)	<i>M</i> _n kDa	PDI	$T_{ m g}$ $^{\circ}{ m C}$	$T_{ m g}~{ m A}^c~^{\circ}{ m C}$	$T_{ m g} \ { m C}^c \ {}^{\circ}{ m C}$
1	HA/PFS (90:10)	AIBN	91	91:9	932	2.7	-49	-46	-45
2	BA/PFS (95:5)	AIBN	94	95:5	692	3.0	-49	-41	-43
3	BA/PFS (90:10)	AIBN	94	90:10	836	2.6	-44	-35	-35
4	BA/PFS (80:20)	AIBN	90	82:18	627	4.1	-37	-17	-15
5	BA/PFS (70:30)	AIBN	89	71:29	1078	5.5	-33	-8	-10
6	EA/PFS (90:10)	AIBN	82	91:9	110	7.4	-13	-6	-13
7	EA/PFS (80:20)	AIBN	79	81:19	297	3.3	-10	-3	-1
8	MA/PFS (95:5)	KPS	99	95:5	295	4.3	-2	6	5
9	MA/PFS (90:10)	KPS	98	89:11	556	4.1	4	18	19
10	MA/PFS (80:20)	KPS	99	79:21	508	3.4	10	41	40
11	MA/PFS (50:50)	KPS	98	52:48	416	3.7	35	51	52

 $[^]a$ 1% with respect to total monomer. b Copolymer composition was calculated by 1 H NMR (see Table S1 and Fig. S1, ESI). c Data from copolymers grafted with **A** or **C**. All copolymers generated suitable thin films as long as the relative amount of PFS was kept low (< 20%).

ChemComm

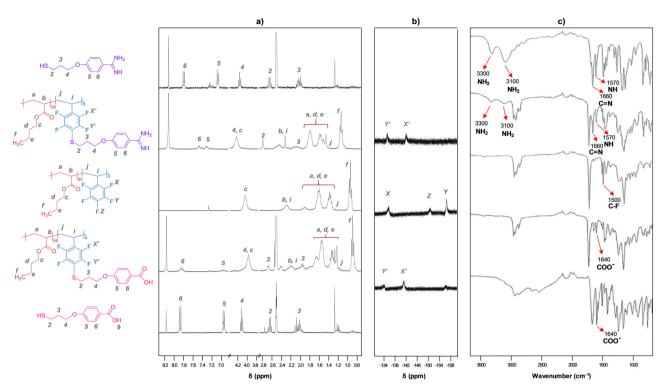


Fig. 2 Representative (a) ¹H NMR, (b) ¹⁹F NMR and (c) FT-IR spectra of the polymers grafted with **A** and **C** units, in comparison with the spectra of the precursor copolymers and the A and C thiols. NMR spectra were recorded in CDCl₃:DMSO-d₆ mixtures.

thiols. Small chemical shifts were observed for the aromatic protons of the pendant amidinium and carboxylate groups attached to the polymers (Fig. 2a). Larger shifts were in contrast observed for the ¹⁹F nuclei of the perfluoroarene moiety (Fig. 2b and Fig. S3, ESI†). The signal corresponding to the ¹⁹F atom at the para-position (-151 ppm) disappears after complete grafting reaction, while the signals of the meta-fluorine atoms shift from -156 ppm to -134 ppm.²⁵ The FT-IR spectra (Fig. 2c) show the expected bands associated with the functional groups of the acrylate-PFS copolymers, together with the characteristic bands of the amidinium group at ~ 3300, 3100, 1660 and 1570 cm^{-1} , or the carboxylate $\sim 1640 \text{ cm}^{-1}$, as also observed in the A and C precursors, respectively.

Altogether, the different characterization techniques confirmed the successful incorporation of thiols A and C into the copolymer backbone. Moreover, an indirect indication that grafting occurs is the slight increase of the final T_g observed for the copolymers bearing A and C, as displayed in Table 1. Another evidence is the substantial change in solubility of the polymers, which affected their film-forming ability. While the copolymers grafted with the carboxylate function could still be solubilized under certain conditions, the amidinium-grafted copolymers were insoluble, or only partially soluble (depending on the acrylic composition), in all solvents tested and tended to form gels with polar (co)solvents. SEM images of cross sections of this material (Fig. S4, ESI†) illustrate a highly porous internal structure, which supports their performance as gels.

Due to these solubility problems and the associated loss of processability, we decided to generate the functionalized materials

by grafting directly on the surface of films processed from the pristine poly(acrylate-PFS) material. This strategy has the advantage that most physicochemical properties of the bulk copolymer remain unaltered, so that processability is no longer a problem, and only the surface is modified with the hetero-complementary H-bonding/ionic units. Among the solvents tested that could dissolve the A and C thiols, but not the films, methanol was the best option. Surface grafting (Fig. 1) was therefore performed by adding the thiol and the base dissolved in methanol onto the polymer thin film, and letting stand for 2-3 days at room temperature, as explained in the S.I. (Scheme S2, ESI†). Thorough washing of the surface with abundant methanol afforded the final modified films. The copolymers containing MA were not suitable for surface grafting using this protocol.

Substantial functionalization of the thin films was evidenced in first place by some changes in their solubility. Both the film functionalized with A and C were insoluble in CHCl₃, but a film treated under the same conditions in the absence of thiol (only methanol and DBU were added) was effortlessly dissolved in that solvent, just like the pristine precursor copolymers. The addition of a small amount of a polar cosolvent, like DMSO, led in contrast to complete solubilization in most cases. The ¹⁹F-NMR spectra of the re-solubilized samples showed the presence of new signals in the on-surface-grafted films, which were ascribed to the anchoring of the thiols onto the pentafluorophenyl units (Fig. S5, ESI†). The presence of multiple signals may be explained by partial and random modification of the pentafluorophenyl moieties, which leads to a complex mixture of functionalized and unmodified pentafluorophenyl

moieties with different chemical environments. In addition, the ¹H-NMR spectra of the functionalized films exhibited signals in the aromatic regions that were not present in the unmodified polymer, which corresponded to the aromatic moieties of the thiols (Fig. S6 and S7, ESI†).

In short, a grafting reaction between thiols and pendant pentafluorophenyl groups present in poly(n-alkyl acrylate-copentafluorostyrene) copolymers was optimized for both the dissolved polymers and for processed polymer surfaces, so as to introduce the hetero-complementary H-bonding carboxylate and amidinium groups. Although some preliminary ad hoc tests were made (see Fig. S8 and Video S1, ESI†), future work will be directed to characterize qualitatively and quantitatively the adhesion process between these hetero-complementarily functionalized polymers, so as to assess the impact of combining ionic and H-bonding recognition units.

Funding from MICINN (PDC2021-121487-I00) and the European Research Council (ERC-PoC-754795) is gratefully acknowledged.

Conflicts of interest

There are no conflicts to declare.

References

Communication

- 1 K. Autumn, Y. A. Liang, S. T. Hsieh, W. Zesch, W. P. Chan, T. W. Kenny, R. Fearing and R. J. Full, Nature, 2000, 405, 681.
- 2 K. M. Herbert, S. Schrettl, S. J. Rowan and C. Weder, *Macromolecules*, 2017, 50, 8845.
- 3 C. Heinzmann, C. Weder and L. M. de Espinosa, Chem. Soc. Rev., 2016, 45, 342,
- 4 K. Yamauchi, J. R. Lizotte and T. E. Long, Macromolecules, 2003, 36, 1083.
- 5 P. Woodward, D. H. Merino, I. W. Hamley, A. T. Slark and W. Hayes, Austr. J. Chem., 2009, 62, 790.

- 6 G. M. L. van Gemert, J. W. Peeters, S. H. M. Söntiens, H. M. Janssen and A. W. Bosman, Macromol. Chem. Phys., 2012, 213, 234.
- 7 C. Heinzmann, C. Weder and L. de Espinosa, ACS Appl. Mater. Interfaces, 2014, 6, 4713.
- 8 K. Viswanathan, H. Ozhalici, C. L. Elkins, T. C. Ward and T. E. Long, Langmuir, 2006, 22, 1099.
- 9 S. Cheng, M. Zhang, N. Dixit, R. B. Moore and T. E. Long, Macromolecules, 2012, 45, 805.
- 10 C. A. Anderson, A. R. Jones, E. M. Briggs, E. J. Novitsky, D. W. Kuykendall, N. R. Sottos and S. C. Zimmerman, J. Am. Chem. Soc., 2013, 135, 7288.
- 11 Y. Zhang, C. A. Anderson and S. C. Zimmerman, Org. Lett., 2013, **15**, 3506.
- 12 Y. Ahn, Y. Jang, N. Selvapalam, G. Yun and K. Kim, Angew. Chem., Int. Ed., 2013, 52, 3140.
- 13 O. Roling, L. Stricker, J. Voskuhl, S. Lamping and B. J. Ravoo, Chem. Commun., 2016, 52, 1964.
- 14 A. del Prado, D. González-Rodríguez and Y.-L. Wu, ChemistryOpen, 2020, 9, 409,
- 15 J. Camacho-García, C. Montoro-García, A. M. López-Pérez, N. Bilbao, S. Romero-Pérez and D. González-Rodríguez, Org. Biomol. Chem., 2015, 13, 4506.
- 16 F. Aparicio, M. J. Mayoral, C. Montoro-García and D. González-Rodriguez, Chem. Commun., 2019, 55, 7277.
- 17 S. Romero-Pérez, J. Camacho-García, C. Montoro-García, A. M. López-Pérez, A. Sanz, M. J. Mayoral and D. González-Rodríguez, Org. Lett., 2015, 17, 2664.
- 18 M. García-Iglesias, T. Torres and D. González-Rodríguez, Chem. Commun., 2016, 52, 9446.
- 19 R. Chamorro, L. Juan-Fernández, B. Nieto-Ortega, M. J. Mayoral, S. Casado, L. Ruiz-González, E. M. Pérez and D. González-Rodríguez, Chem. Sci., 2018, 9, 4176.
- 20 M. García-Iglesias, K. Peuntinger, A. Kahnt, J. Krausmann, P. Vázquez, D. González-Rodríguez, D. M. Guldi and T. Torres, J. Am. Chem. Soc., 2013, 135, 19311.
- 21 I. López-Martín, J. Veiga-Herrero, F. Aparicio and D. González-Rodríguez, Chem. - Eur. J., 2023, e202302279.
- 22 B. R. Crane, L. M. Siegel and E. D. Getzoff, Science, 1995, 270, 59.
- 23 M. Morshedi, M. Thomas, A. Tarzia, C. J. Doonan and N. G. White, Chem. Sci., 2017, 8, 3019.
- 24 G. Delaittre and L. Barner, Polym. Chem., 2018, 9, 2679.
- 25 C. R. Becer, K. Babiuch, D. Pilz, S. Horning, T. Heinze, M. Gottschaldt and U. S. Schubert, Macromolecules, 2009, 42, 2387.