# **INORGANIC** CHEMISTRY

FRONTIERS



**View Article Online** 

View Journal | View Issue

## HIGHLIGHT



Cite this: Inorg. Chem. Front., 2020, 7, 2556

# Journey to the Holy Grail of a coordination saturated buckyball

Dandan Chu, Yuhao Liu, Yingguo Li, Yan Liu and Yong Cui 🗅 \*

Received 7th May 2020, Accepted 3rd June 2020 DOI: 10.1039/d0qi00511h rsc.li/frontiers-inorganic Exohedral metallofullerenes are increasingly gaining attention from both academia and industry due to their unique structural and electronic properties.  $C_{60}$  provides an incredible opportunity to bind up to 30 metals on the surface to realize an icosidodecahedral  $C_{60}$ @M<sub>30</sub> supramolecular complex, the Holy Grail of a coordination saturated buckyball. Recently, the Li and Zhan groups reported a rhombicuboctahedral  $C_{60}$ @Cu<sub>24</sub> core-shell structure, a giant leap on their journey toward the Holy Grail.

Since the discovery in 1985,<sup>1</sup> fullerene-C<sub>60</sub> (C<sub>60</sub>, buckyball) and its derivatives have always been a research hotspot because of their unique structures and physicochemical properties.<sup>2–17</sup> One particular direction is to exploit the exohedral metallofullerenes,<sup>7–9,18,19</sup> coordination complexes of transition metals (M) spreading over the surface of C<sub>60</sub> binding to its C=C bonds in  $\eta^2$  fashion, resulting in various C<sub>60</sub> derivatives with intriguing photofunctional/electronic properties.<sup>4</sup> As a spherical polyene system, the 30 C=C bonds of C<sub>60</sub> provide an incredible opportunity to bind up to 30 metal atoms in a  $\mu_{30}$ -( $\eta^2$ )<sub>30</sub> fashion and realize the C<sub>60</sub>@M<sub>30</sub> core–shell structure, an icosidodecahedral supramolecular complex featuring 20 vertex-shared M<sub>3</sub>-trigons, the Holy Grail of a coordination saturated buckyball (Scheme 1).

School of Chemistry and Chemical Engineering, Frontiers Science Center for Transformative Molecules and State Key Laboratory of Metal Matrix Composites, Shanghai Jiao Tong University, Shanghai 200240, China. E-mail: yongcui@sjtu.edu.cn Simple as it may seem, the highest nuclearity of the reported exohedral metallofullerenes to date is merely 6,<sup>8,9</sup> including  $C_{60}$ @M<sub>6</sub> structures with six mononuclear clusters in  $\eta^2$  fashion (octahedron geometry)<sup>20</sup> and two trinuclear clusters in ( $\mu_3$ - $\eta^2$ : $\eta^2$ : $\eta^2$ ) fashion.<sup>21</sup> Intuitively, metallofullerenes with nuclearity of more than 6 have been, until now, difficult to synthesize, most likely due to the steric crowding between bulky stabilizing ligands.

One of the key requisites to achieve a coordination saturated buckyball is adopting a vertex-shared  $M_3$ -trigon coordination configuration. However, it seems like an impossible mission as the multiple auxiliary ligands surrounding the  $M_3$  unit prevent other  $M_3$  units from hovering over the neighbor hexagons and thus restrict the total number of  $M_3$  units on the  $C_{60}$  surface, particularly for these open-shell transition metals with a coordination number no less than 4.

The studies of metallofullerenes can be dated back to the early 1990s, when several metal-coated fulleride clusters with high nuclearity such as  $C_{60}$ @Li<sub>12</sub>,<sup>22,23</sup>  $C_{60}$ @Ba<sub>32</sub>,  $C_{60}$ @Ca<sub>32</sub>,<sup>24</sup>



Dandan Chu

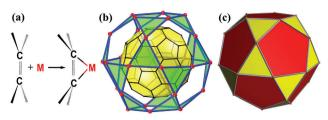
Dandan Chu was born in Anhui province, China. She received her BS degree from Anhui Normal University in 2014. Then, she joined the research group of Prof. Yong Cui at Shanghai Jiao Tong University. Her research interest focuses on chiral metal-organic cages.



Yuhao Liu obtained his MS degree from Fuzhou University in 2016, where he worked on the synthesis of 2D nanosheets under the supervision of Dr Ling Wu. Then, he joined the research group of Prof. Yong Cui at Shanghai Jiao Tong University. His research interest is focused on the synthesis, properties, and applications of supramolecular materials.

Yuhao Liu

**Inorganic Chemistry Frontiers** 



Scheme 1 Formation of  $\eta^2$ -fashion metal-olefin complex (a), the proposed icosidodecahedral  $C_{60} @M_{30}$  structure in a  $\mu_{30}$ - $(\eta^2)_{30}$  coordination mode (b), and the icosidodecahedron polyhedron (c). For clarity, the coordination interactions between M and C=C are omitted in (b).

and others<sup>25,26</sup> were speculated to exist under specific conditions. *Ab initio* molecular dynamics calculation revealed that  $C_{60}$ @Li<sub>12</sub> could be a stable cluster. However, their exact structures were not confirmed due to the lack of analytical techniques, preventing further investigation of their functions.

Recently, Li's group at Jinan University and Zhan's group at Shantou University jointly reported a rhombicuboctahedral C60@Cu24, a metallofullerene of unprecedented high nuclearity.<sup>27</sup> It is a giant leap toward complete coordination on the C<sub>60</sub> surface. Overall, the ingenious strategies in their endeavor toward high nuclearity include: (i) adopting closed-shell Cu(I) with a lower coordination number instead of open-shell metals and (ii) adopting anionic bridge ligands instead of terminal ligands. Both of these strategies were intended to minimize the steric crowd of the M<sub>3</sub> coordination sphere. As a continuous effort of the two research groups to explore metallofullerene complexes, four exohedral Cu(1)-C<sub>60</sub> (cuprofullerene) carboxylate complexes with nuclearities of 6, 12, and 24 were successfully synthesized by solvothermal reactions of fluorocarboxylic/bicarboxylic acid, Cu2O, and C60 in aromatic solvents. From a structure perspective, all of the cuprofullerene complexes embody the same coordination mode of  $[\mu_3 - \eta^2: \eta^2: \eta^2: \eta^2] - C_{60} - Cu_3 - [(\mu_2 - \kappa^1: \kappa^1) - COO]_3$  (Fig. 1a) with a  $Cu_3: C_{60}$ ratio of 2:1, 4:1, and 8:1 (Fig. 1b-d). Particularly, the 24-nuclear cuprofullerene represents a rhombicuboctahedral C<sub>60</sub>@Cu<sub>24</sub> core-shell structure with 8 Cu<sub>3</sub> units canopying on

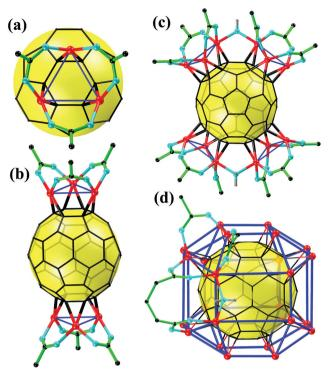


Fig. 1 The simplified structures of the synthesized cuprofullerenes. (a)  $Cu_3$  unit, (b)  $C_{60}@Cu_{60}$ , (c)  $C_{60}@Cu_{12}$  and (d)  $C_{60}@Cu_{24}$ . Color code: red, Cu; cyan, O; black, C; green, F; gray, H.


the 8 independent hexagons of  $C_{60}$  (Fig. 1d), paving the road toward the completely coordinated  $C_{60}$ . For detailed structural analysis, please refer to their recently published paper.<sup>27</sup>

As opposed to the reported exohedral M<sub>3</sub>-metallofullerenes, in which the monodentate auxiliary ligands such as phosphine, CO, and isocyanide were frequently used,<sup>7-9</sup> the synergistic associations of  $(\mu_2 - \kappa^1:\kappa^1)$ -carboxylate and  $(\mu_3 - \eta^2:\eta^2:\eta^2)$ -hexagon could significantly enhance the stability of the Cu<sub>3</sub> units. Furthermore, the low coordination of Cu(I) and the outward orientation of carboxylates far away from the bucky-ball could endow the Cu<sub>3</sub> unit with much relieved steric crowd-



Yingguo Li

Yingguo Li was born in Henan province, China. He received his BS degree from Xuchang University in 2013 and MS degree in 2016 at Lanzhou University. Then, he joined the research group of Prof. Yong Cui group at Shanghai Jiao Tong University. His research interest focuses on metal-organic cages for catalysis and separation.



Yan Liu

Yan Liu received her BS degree in applied chemistry in 2006 and PhD in chemistry in 2011 from Shanghai Jiao Tong University. She conducted her postdoctoral research at the University of North Carolina (2011–2013). She joined Shanghai Jiao Tong University in 2014, where she is now a professor of chemistry. Her research interest focuses on supramolecular chemistry and coordination chemistry. ing on the surface of  $C_{60}$ , which provides an opportunity to squeeze in more  $Cu_3$  units on the adjacent hexagons to increase the overall nuclearity.

Besides adopting low coordination Cu(1) and carboxylate as auxiliary ligands, the use of fluorocarboxylate as ligands might also play an essential role in the formation of cuprofullerene complexes of high nuclearity. Compared with the non-fluorinated carboxylate, the poorly coordinated fluorocarboxylate facilitates relatively strong association of the weak basic olefin  $C_{60}$  with Cu(I), as reported in the tris( $\eta^2$ -ethene)-Cu(I) cationic complexes.<sup>28</sup> As a matter of fact, using non-fluorinated *n*-butylcarboxylate under similar conditions did not produce a complex of similar nuclearity. Inspired by the successful evolution of nuclearity from C60@Cu6 to C60@Cu12 through increasing the concentration of heptafluorobutyrate auxiliary ligands, the C<sub>60</sub>@Cu<sub>24</sub> structure was eventually realized by using dicarboxylate, hexafluoroglutarate and glutarate, as bridging ligands, which is vital to further increase the local concentration of carboxylates around the surface of the buckyball. As a result, the bridging dicarboxylate provides extra bridging interactions beyond  $\mu_2$ -H<sub>2</sub>O associating eight Cu<sub>3</sub> units, further stabilizing the rhombicuboctahedral C60@Cu24 coreshell structure. It is worth pointing out that the authors were also able to obtain the extremely high-nuclear structure with non-fluorinated glutarate in 1-chloronaphthalene, in which the high solubility of C<sub>60</sub> might have played an important role. It exemplifies the intricacy and complexity of the crystallization process, which leads us to believe that the final mission, the complete coordination of C<sub>60</sub>, can be accomplished by the fine tuning of the reaction systems. In addition, by closely looking into the geometry of the obtained C60@Cu24 molecule, it appears there is enough space above the 6 vacant C=C bonds to allow additional metal atoms and complete the proposed C60@Cu30 icosidodecahedron, provided the suitable auxiliary ligands are used. We look forward to the realization of the great Holy Grail by the authors as soon as possible.



Yong Cui

Yong Cui received his PhD in physical chemistry in 1999 from Fujian Institute of Research on the Structure of Matter, CAS. He conducted his postdoctoral research at the University of Science and Technology of China, the University of North Carolina and the University of Chicago from 1999 to 2005. He joined Shanghai Jiao Tong University in 2005, where he is now a chair professor of chemistry. His research interest

focuses on the fields of molecular assembly, porous materials and chiral materials.

Note that solvothermal conditions were utilized for the first time to prepare exohedral metallofullerene in this work. The high-boiling-point aromatic solvents make it possible to run the solvothermal reactions at rather high temperatures, and thus to overcome the energy barriers toward these highnuclear cuprofullerenes.

The initial photophysical/photochemical properties were studied for the above-obtained Cu<sub>3</sub>-metallofullerenes. Their solid-state UV-Vis diffuse reflectance spectra exhibit absorption of the whole UV-visible area, indicating more efficient absorption of visible light than the pristine C<sub>60</sub> due to the complexation of Cu(I). Theoretical calculations confirmed that the complexation could reduce the symmetry and disturb the  $\pi$ -system of C<sub>60</sub>, resulting in the symmetry-allowed excitation in the visible-light region. With the increase of nuclearity, the lowest absorptions of the four complexes show a hypsochromic shift, suggesting the potential influence of nuclearity on their electronic structures. Compared with the pristine C<sub>60</sub> material, the cuprofullerene complexes show not only much higher efficient absorption of visible light, but also more controllable HOMO-LUMO gap, which implies an attractive prospect in utilizing solar energy.

As organocopper reagents, we could also expect these cuprofullerene complexes to function as novel catalysts in preparing organic fullerene derivatives,<sup>29</sup> opening a new door for organic fullerene chemistry.

#### Conclusions

In short, the Li and Zhan groups have successfully prepared a series of exohedral cuprofullerene complexes, featuring Cu<sub>3</sub> units canopying on the C<sub>60</sub> surface in a  $(\mu_3 - \eta^2: \eta^2: \eta^2)$  fashion, by judiciously selecting fluorocarboxylate/dicarboxylate as auxiliary ligands and solvothermal reaction conditions. The ratio of  $M_3: C_{60}$  has been expanded from 2:1 to 4:1 and 8:1, forming the unprecedented 12- and 24-nuclear cuprofullerenes. Particularly, the 24-nuclear complex, a rhombicuboctahedral C60@Cu24 core-shell structure, represents an exohedral metallofullerene of the most nuclearity, a giant leap toward the coordination saturated C60@M30. This work greatly enriches the structural diversity of exohedral metallofullerenes and is expected to bring advanced applications such as in the photoelectric conversion and catalytic synthesis of organic fullerene derivatives. We look forward to the realization of C60@M30 icosidodecahedron and its intriguing applications in the near future.

#### Conflicts of interest

There are no conflicts to declare.

#### Acknowledgements

This work was financially supported by the National Key Basic Research Program of China (2016YFA0203400), the Key Project of Basic Research of Shanghai (17JC1403100 and 18JC1413200) and the Shanghai Rising-Star Program (19QA1404300).

### References

- 1 H. W. Kroto, J. R. Health, S. C. O'Brein, R. F. Curl and R. E. Smalley, C<sub>60</sub>: Buckminsterfullerene, *Nature*, 1985, **318**, 162–163.
- 2 D. M. Guldi and M. Prato, Excited-State Properties of C<sub>60</sub> Fullerene Derivatives, *Acc. Chem. Res.*, 2000, **33**, 695–703.
- 3 H. Kang, W. Lee, J. Oh, T. Kim, C. Lee and B. J. Kim, From Fullerene–Polymer to All-Polymer Solar Cells: The Importance of Molecular Packing, Orientation, and Morphology Control, Acc. Chem. Res., 2016, 49, 2424–2434.
- 4 K. Lee, H. Song and J. T. Park, [60]Fullerene-Metal Cluster Complexes: Novel Bonding Modes and Electronic Communication, *Acc. Chem. Res.*, 2003, **36**, 78–86.
- 5 T. Wang and C. Wang, Endohedral Metallofullerenes Based on Spherical  $I_h$ - $C_{80}$  Cage: Molecular Structures and Paramagnetic Properties, *Acc. Chem. Res.*, 2014, 47, 450–458.
- 6 J. Zhang, S. Stevenson and H. C. Dorn, Trimetallic Nitride Template Endohedral Metallofullerenes: Discovery, Structural Characterization, Reactivity, and Applications, *Acc. Chem. Res.*, 2013, **46**, 1548–1557.
- 7 A. L. Balch and M. M. Olmstead, Reactions of Transition Metal Complexes with Fullerenes (C<sub>60</sub>,C<sub>70</sub>, *etc.*) and Related Materials, *Chem. Rev.*, 1998, **98**, 2123–2165.
- 8 A. L. Balch and K. Winkler, Two-Component Polymeric Materials of Fullerenes and the Transition Metal Complexes:
  A Bridge between Metal-Organic Frameworks and Conducting Polymers, *Chem. Rev.*, 2016, **116**, 3812–3882.
- 9 M. A. Lebedeva, T. W. Chamberlain and A. N. Khlobystov, Harnessing the Synergistic and Complementary Properties of Fullerene and Transition-Metal Compounds for Nanomaterial Applications, *Chem. Rev.*, 2015, **115**, 11301– 11351.
- 10 O. Ostroverkhova, Organic Optoelectronic Materials: Mechanisms and Applications, *Chem. Rev.*, 2016, **116**, 13279–13412.
- 11 S. S. Babu, H. Mohwald and T. Nakanishi, Recent progress in morphology control of supramolecular fullerene assemblies and its applications, *Chem. Soc. Rev.*, 2010, **39**, 4021– 4035.
- 12 C. García-Simón, M. Costas and X. Ribas, Metallosupramolecular receptors for fullerene binding and release, *Chem. Soc. Rev.*, 2016, **45**, 40–62.
- 13 S.-Z. Zhan, J.-H. Li, G.-H. Zhang, M.-D. Li, S. Sun, J. Zheng, G.-H. Ning, M. Li, D.-B. Kuang, X.-D. Wang and D. Li, Coordination disk-type nano-Saturn complexes, *Chem. Commun.*, 2020, 56, 3325–3328.
- 14 H. Cong, B. Yua, T. Akasak and X. Lu, Endohedral metallofullerenes: An unconventional core-shell coordination union, *Coord. Chem. Rev.*, 2013, 257, 2880–2898.

- 15 A. Hirsch and M. Brettreich, *Fullerenes: Chemistry and Reactions*, Wiley-VCH, Weinheim, 2005.
- 16 Y. Zhang, M. Yao, M. Du, Z. Yao, Y. Wang, J. Dong, Z. Yang, B. Sundqvist, E. Kovats, S. Pekker and B. Liu, Negative Volume Compressibility in Sc<sub>3</sub>N@C<sub>80</sub>-Cubane Cocrystal with Charge Transfer, *J. Am. Chem. Soc.*, 2020, **142**, 7584– 7590.
- 17 Y. Chai, X. Liu, B. Wu, L. Liu, Z. Wang, Y. Weng and C. Wang, In Situ Switching of Photoinduced Electron Transfer Direction by Regulating the Redox State in Fullerene-Based Dyads, *J. Am. Chem. Soc.*, 2020, **142**, 4411– 4418.
- 18 P. J. Fagan, J. C. Calabrese and B. Malone, The Chemical Nature of Buckminsterfullerene (C<sub>60</sub>) and the Characterization of a Platinum Derivative, *Science*, 1991, 252, 1160–1161.
- 19 J. M. Hawkins, A. Meyer, T. A. Lewis, S. Loren and F. J. Hollander, Crystal Structure of Osmylated C<sub>60</sub>: Confirmation of the Soccer Ball Framework, *Science*, 1991, 252, 312–313.
- 20 P. J. Fagan, J. C. Calabrese and B. Malone, A multiply-substituted buckminsterfullerene ( $C_{60}$ ) with an octahedral array of platinum atoms, *J. Am. Chem. Soc.*, 1991, **113**, 9408–9409.
- 21 B. K. Park, C. Y. Lee, J. Jung, J. H. Lim, Y.-K. Han, C. S. Hong and J. T. Park, [Os<sub>3</sub>(CO)<sub>6</sub>(PMe<sub>3</sub>)<sub>3</sub>](μ3-η2:η2:η2-C<sub>60</sub>)[Re<sub>3</sub>(μ-H)<sub>3</sub>(CO)<sub>9</sub>]: A Fullerene[60] Coordinated to Two Different Trinuclear Clusters, *Angew. Chem., Int. Ed.*, 2007, 46, 1436–1439.
- 22 Y. Chabre, D. Djurado, M. Armand, W. R. Romanow, N. Coustel, J. John, P. McCauley, J. E. Fischer and A. B. Smith, Electrochemical Intercalation of Lithium into Solid C<sub>60</sub>, *J. Am. Chem. Soc.*, 1992, **114**, 764–766.
- 23 J. Kohanoff, W. Andreoni and M. Parrinello, A possible new highly stable fulleride cluster: Li<sub>12</sub>C<sub>60</sub>, *Chem. Phys. Lett.*, 1992, **198**, 472–477.
- 24 U. Zimmermann, N. Malinowski, U. Näher, S. Frank and T. P. Martin, Multilayer metal coverage of fullerene molecules, *Phys. Rev. Lett.*, 1994, 72, 3542–3545.
- 25 F. Tast, N. Malinowski, S. Frank, M. Heinebrodt, I. M. L. Billas and T. P. Martin, Cage Destruction in Metal-Fullerene Clusters, *Phys. Rev. Lett.*, 1996, 77, 3529–3532.
- 26 F. Tast, N. Malinowski, S. Frank, M. Heinebrodt, I. M. L. Billas and T. P. Martin, Transition metal coated fullerenes, Z. Phys. D, 1997, 40, 351–354.
- 27 S.-Z. Zhan, G.-H. Zhang, J.-H. Li, J.-L. Liu, S.-H. Zhu, W. Lu, J. Zheng, S. W. Ng and D. Li, Exohedral Cuprofullerene: Sequentially Expanding Metal Olefin Up to a C<sub>60</sub>@Cu<sub>24</sub> Rhombicuboctahedron, *J. Am. Chem. Soc.*, 2020, **142**, 5943– 5947.
- 28 G. Santiso-Quinñones, A. Reisinger, J. Slattery and I. Krossing, Homoleptic Cu-phosphorus and Cu-ethene complexes, *Chem. Commun.*, 2007, 47, 5046–5048.
- 29 Y. Matsuo and E. Nakamura, Selective Multiaddition of Organocopper Reagents to Fullerenes, *Chem. Rev.*, 2008, 108, 3016–3028.