# Chemical Science



### **EDGE ARTICLE**

View Article Online



Cite this: Chem. Sci., 2023, 14, 11237

d All publication charges for this article have been paid for by the Royal Society of Chemistry

Received 7th July 2023 Accepted 14th September 2023

DOI: 10.1039/d3sc03488q

rsc.li/chemical-science

## Reversible C-H bond silylation with a neutral silicon Lewis acid†

Thaddaus Thorwart and Lutz Greb \*\*

The silicon-carbon bond is a valuable linchpin for synthetic transformations. However, installing Si-C functionalities requires metalated C-nucleophiles, activated silicon reagents (silylium ions, silyl radicals, and silvl anions), or transition metal catalysis, and it occurs irreversibly. In contrast, spontaneous C-H silvlations with neutral silanes leading to anionic silicates, and their reversible deconstruction, are elusive. Herein, the CH-bond silvlation of heterocycles or a terminal alkyne is achieved by reaction with bis(perfluoro(N-phenyl-ortho-amidophenolato))silane and 1,2,2,6,6-pentamethylpiperidine. Computational and experimental insights reveal a frustrated Lewis pair (FLP) mechanism. Adding a silaphilic donor to the ammonium silicate products induces the reformation of the C-H bond, thus complementing previously known irreversible C-H bond silylation protocols. Interestingly, the FLP "activated" N-methylpyrrole exhibits "deactivated" features against electrophiles, while a catalytic functionalization is found to be effective only in the absence of a base.

### Introduction

Organo-silicon species are of high interest in materials science1-5 and biological research6-10 and represent strategic connections for carbon-carbon or carbon-heteroatom bond formations.11-13 The introduction of silyl groups in organic substrates is traditionally performed via stoichiometric metalation followed by the sequestering of the C-nucleophiles with R<sub>3</sub>SiX (Fig. 1a). During the past decades, significant progress has been made in catalytic C-H bond silvlations. 14-16 The available approaches can be classified into transition metalcatalyzed silvlation (Fig. 1c), electrophilic aromatic substitution via silylium ions (Fig. 1b), nucleophilic substitution via silyl anions (Fig. 1d), silyl radical reactions (Fig. 1e), or approaches based on designed reagents as alternative silicon sources. 15-17 Along every individual path, the corresponding silicon reagent X-SiR<sub>3</sub> needs to be activated by either Si-X bond heterolysis, homolysis, or hypercoordination before reacting with the C-H bond. Examples of C-H silylation leading to anionic silicates without the need for prior activation of the silicon reagent are unknown. In contrast, such chemistry is well established for Lewis acidic boranes, 18-25 and was recently extended to phosphonium ions.26 The primary cause for the lack of reactivity of neutral silanes is their poor electrophilicity, which turns the attack of prospective nucleophilic substrates kinetically

Ruprecht-Karls-Universität Heidelberg, Anorganisch-Chemisches Institut, Im Neuenheimer Feld 270, Heidelberg 69120, Germany. E-mail: greb@uni-heidelberg.de † Electronic supplementary information (ESI) available. CCDC 2279861. For ESI and crystallographic data in CIF or other electronic format see DOI: https://doi.org/10.1039/d3sc03488g

unfeasible and the anionic silicate products thermodynamically

We recently launched a program on the chemistry of highly Lewis acidic silanes based on the catecholate ligand and advanced its use as a catalyst, e.g., in C-O bond metathesis.27

A dominant limitation of this substance class was its poor solubility stemming from the polymeric structure formed via reversible Si-O dynamic covalent chemistry.28 Thus, a second

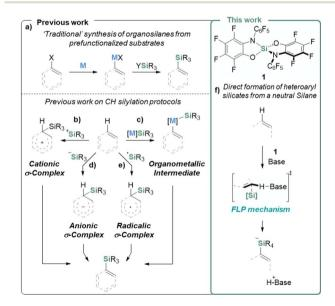


Fig. 1 (a) Previously reported conventional silane syntheses, (b)-(e) direct C-H silylation strategies,15 and (f) FLP type silylation reported in this work.

oen Access Article. Published on 14 Fuulbana 2023. Downloaded on 19/10/2024 12:50:07 AM.

Chemical Science

generation of highly Lewis acidic, non-oligomerizing bis(per-fluoro(*N*-phenyl-*ortho*-amidophenolato))silane **1** was developed (Fig. 1f), allowing unprecedented H<sub>2</sub> cleavage with a neutral silane.<sup>29</sup> In the present study, we employ **1** for the first C–H bond silylation reaction with a neutral silane, delivering organosilicates by the co-action of a Brønsted base. Remarkably, this process is reversible and can redeliver the C–H bond upon the addition of silaphilic agents.

#### Results and discussion

Reacting *N*-methylindole with one equivalent of 1,2,2,6,6-pentamethylpiperidine (pmp) and 1 in  $CD_2Cl_2$ , resulted in a fast conversion at rt. NMR spectroscopy suggested clean transformation toward the *N*-methylindol-3-yl silicate [2a]<sup>-</sup> and the [pmpH]<sup>+</sup> cation (Fig. 2a). The molecular structure of the proposed ion pair was confirmed from the SCXRD analysis of the crystals grown by gas diffusion of *n*-pentane into the reaction mixture (Fig. 2b).

Encouraged by this reactivity, related N-methyl- and N-phenylpyrrole were tested and found to analogously react to the corresponding silicates under mild conditions. A similar reaction was observed for phenylacetylene, leading to silicate  $[2d]^-$ . For thiophene, an activation product could not be detected at rt; heating 1/pmp in neat thiophene to  $80\,^{\circ}$ C resulted in the formation of the C–H silylated thiophene  $[2e]^-$ . All products could be isolated up to 91% yields. While the C–H silylation of N-heterocycles $^{30-33}$  and acetylenes $^{34-43}$  that rely on the prior activation of the silicon reagents are established, we assumed a different mechanism in the present case.

Thus, the reaction was examined computationally (DLPNO-CCSD(T)/def2-TZVPP + SMD(CH<sub>2</sub>Cl<sub>2</sub>)//PBE0-D3(BJ)/def2-TZVPP, for details, see ESI†). The thermodynamic data demonstrated the stability of all products [pmpH][2x] ( $\Delta G = -52.8$  to -80.1 kJ mol<sup>-1</sup>). *N*-Methylpyrrole was investigated in detail concerning possible mechanisms. The initial deprotonation of the C-H bond by pmp was assumed implausible from

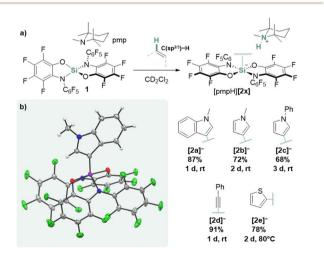


Fig. 2 (a) General synthesis of silicates [pmpH][2x] from 1 and (b) SCXRD-derived structure of [2a]<sup>-</sup> ([pmpH]<sup>+</sup> cation omitted for clarity, ellipsoids shown at 50% probability).

the consideration of the respective  $pK_a$  values (see Table S1, ESI†). Thus, a Friedel-Crafts-type process via the Wheland intermediate, as found with silylium ions,44 element-ligandcooperation (ELC), as per the results of bis(catecholato) phosphonium ions,26 or an FLP process, in accordance with an intramolecular aminoborane,25 were considered viable. First, the interaction between the substrate and Lewis acid was investigated. The distance between the silicon center and Nmethylpyrrole in the endergonic precomplex INT-2b ( $\Delta G =$ 36 kJ mol<sup>-1</sup>) is relatively large, and the pyrrole carbon do not pyramidalize - overall not indicating the formation of a Wheland intermediate, but rather a van-der-Waals complex (Fig. 3, INT-2b). Four different ELC-type transition states are possible by combining the two basic sites in the ligand of 1 (O and N) with the 2- or 3-position at the pyrrole. Barriers of >150 kJ  $\text{mol}^{-1}$ disagree with the mild reaction conditions (Fig. 3, orange path). Instead, the FLP-type cleavage in the 3-position revealed a low barrier of  $\Delta G^{\ddagger} = 72 \text{ kJ mol}^{-1}$ , well in line with the observed reactivity at rt (Fig. 3, green path). The high selectivity is satisfactorily explained by a significantly higher barrier for the 2position ( $\Delta G^{\ddagger} = 94 \text{ kJ mol}^{-1}$ , Fig. 3, blue path).

Based on these insights, we concluded that the FLP mechanism is operative. For *N*-methylindole, an even lower barrier for bond cleavage in 3-position was revealed ( $\Delta G^{\ddagger} = 60 \text{ kJ mol}^{-1}$ ), whereas C–H silylation at C2 was found to be less favored ( $\Delta G^{\ddagger} = 120 \text{ kJ mol}^{-1}$ ). The C2 selectivity in thiophene is in line with a barrier of  $\Delta G^{\ddagger} = 98 \text{ kJ mol}^{-1}$ , and a significant barrier of  $\Delta G^{\ddagger} = 122 \text{ kJ mol}^{-1}$  at C3. Given the simultaneous C–H deprotonation in the transition state, it is also interesting to compare the  $pK_a$  values of the C2–H bonds in this context: thiophene = 33.0, *N*-methylindole = 38.1, and *N*-methylpyrrole = 39.5.<sup>45</sup> Since the  $pK_a$  values do not correlate with the computed barriers, it can be concluded that it is not the C–H bond acidity, but the donorinteraction with the silane that determines the barrier.

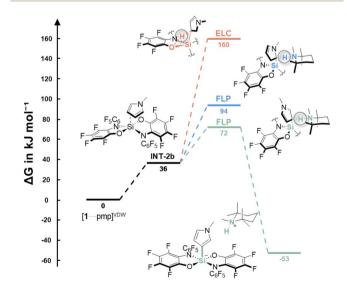


Fig. 3 Free-energy profile for the C–H silylation of N-methylpyrrole with  $\bf 1$  and pmp (bottom, DLPNO-CCSD(T)/def2-TZVPP + SMD(CH<sub>2</sub>-Cl<sub>2</sub>)//PBE0-D3(BJ)/def2-TZVPP). For details and the energies of other ELC transition states, see ESI.†

Accordingly, for the even weaker donor benzene, a calculated barrier of  $\Delta G^{\ddagger} = 154 \text{ kJ mol}^{-1}$  explains the absence of an activation product even at elevated temperatures.

To corroborate the C-H bond cleavage as the ratedetermining step, we measured the kinetic isotope effect (KIE). Equimolar amounts of the respective 3-proteo- and 3deutero- N-methylindole were dissolved in CD2Cl2 and reacted with 0.5 eq. of pmp and 1. The quantification of the H/D ratios before and after the reaction revealed a significantly faster reaction for the proteo derivative (KIE = 3.5, for details, see ESI†). This value is in line with an FLP-type C-H bond cleavage, as observed previously by Fontaine et al.25 Another experimental indication for the FLP-type mechanism was obtained by using 2,6-di-tert-butyl-pyridine as the base, in which case, no reaction occurred. The reactivity of FLPs is decisively influenced by weak association through secondary interactions, 46,47 for which the choice of the base can be crucial.18 In a Friedel-Crafts or ELC mechanism, the base would not be involved in the ratedetermining step and less sensitivity on their nature would be expected.

Despite considerable recent progress with group 14 FLPs, 48-58 the cleavage of C-H bonds states a novum. Thus, we were interested in how other silanes would perform in such reactivity. We computed the FLP mechanism for SiCl<sub>4</sub> as 'archetypal' silicon Lewis acid with N-methylpyrrole as a substrate. A barrier of  $\Delta G^{\ddagger} = 181 \text{ kJ mol}^{-1}$  renders the reaction very unlikely. Accordingly, a control experiment with SiCl<sub>4</sub>/pmp did not result in any observable reaction after 7 d at rt or 2 d at 60 °C. To account for a stronger silicon Lewis acid, we computed the process with Si(cat<sup>Cl</sup>)2,72 which revealed a sufficiently low calculated barrier ( $\Delta G^{\ddagger} = 63 \text{ kJ mol}^{-1}$ ). Indeed, similar reactivity could be observed for the FLP [Si(cat<sup>Cl</sup>)<sub>2</sub>]<sub>n</sub>/pmp, but with substantially prolonged reaction times (56% conversion after 5 d), compared to 1/pmp (78% after 16 h). This discrepancy arises from the polymeric nature of  $[Si(cat^{Cl})_2]_n$ , which causes extremely poor solubility in non-donor solvents.<sup>59</sup> While the monomeric, Lewis superacidic Si(cat<sup>Cl</sup>)<sub>2</sub> is easily formed with donor-substrates (e.g., ethers, amines), the cleavage of C-H bonds is favorable only with 1, which is monomeric and soluble right away.

Next, we probed the reactivity of the ammonium silicate products. Interestingly, when [pmpH][2a] was handled in strong donor solvents such as DMSO, we observed partial reformation of N-methylindole. Aiming for a complete reconstruction of the C–H bond, [pmpH][2a] was dissolved in  $\mathrm{CD_2Cl_2}$ , and one equivalent of 1,3-dimethylimidazolidin-2-one (DMI) was added. Heating the mixture to 60 °C resulted in the formation (>90%) of N-methylindole and pmp, along with the DMI adduct of 1 (Fig. 4a). Experiments to transfer a benzyl group, instead of a proton, to the silylated C3 in [2a] $^-$  using trimethylbenzyl-ammonium chloride were unsuccessful, but again led to N-methylindole.

To probe the potential of the C-H bond silylation for subsequent electrophilic functionalization, the reaction of [pmpH][2a] with acrylonitrile was tested (Fig. 4b).<sup>60,61</sup> The formation of 3a could be observed, but the process occurred only slowly and incompletely at 60 °C (38%, details see ESI†).

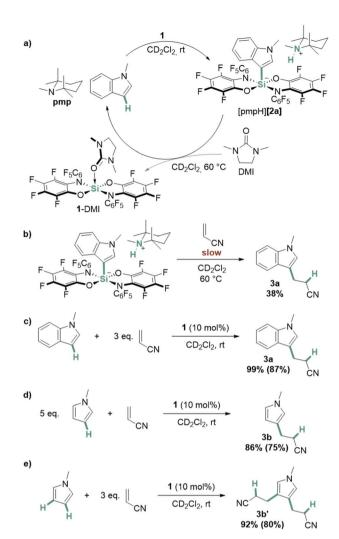


Fig. 4 Schematic depiction of (a) the synthesis of [pmpH][2a] from *N*-methylindole and the reverse reaction triggered by DMI, (b) the reaction of acrylonitrile and [pmpH][2a], the addition of (c) *N*-methylindole and (d)/(e) *N*-methylpyrrole to acrylonitrile catalyzed by 1. Yields were determined against cyclooctane as an internal standard, yields in parentheses are isolated yields (details see ESI†).

Based on the computed energies (Fig. 3), we attributed the poor reactivity of [pmpH][2a] to its high thermodynamic stability. Thus, we considered the absence of a base to avoid this energetic sink. Indeed, the reaction between *N*-methylindole and acrylonitrile proceeded at rt to quantitative conversion using 10 mol% of 1 (Fig. 4c).

To our delight, we found **1** also to catalyze the one- and two-fold addition of *N*-methylpyrrole to acrylonitrile to yield **3b** and **3b**' at room temperature (Fig. 4d and e, respectively). Of course, in the absence of a base, the Lewis acid activation of acrylonitrile by **1** is more likely than the involvement of a C-H silylated intermediate. Thus, the formation of [pmpH][2a] would represent a "bond activation" that corresponds to an overall substrate deactivation – a situation always to be suspected if one aims for catalysis with highly reactive reagents. Instead, the observed reactivity ultimately exploits the ability of this class of Lewis acids to bind even weakly donating nitriles<sup>62-66</sup> – and

unlocks a substrate class that is challenging to activate with less reactive catalysts.

Indeed, while the Lewis acid-mediated addition of *N*-heteroarenes to Michael systems has been investigated for nitroolefins or acrolein derivatives,<sup>67-70</sup> only a few examples have been reported for catalytic additions to acrylonitrile. For the synthesis of **3a** from *N*-methylindole, we only found a gold(III) catalyzed protocol resulting in a 52% yield.<sup>71</sup> For less nucleophilic pyrroles, such reactivity is even more sparsely reported. Using osmium catalysis, **3b** could be synthesized in 40% yield.<sup>72</sup> Related protocols for the synthesis of **3b**′ were, to the best of our knowledge, not reported.

### Conclusions

A C-H bond cleavage using a neutral Lewis superacidic silane 1 and the amine pmp is introduced as a valuable extension to existing C-H silylation protocols. The process occurs via an FLPtype mechanism, which represents a novum for silicon Lewis acid-base pairs. Lewis acid 1 offers superior properties over other neutral silicon Lewis acids due to solubility-enhanced kinetic advantages, improving the young class of Lewis superacidic silanes. The bond cleavage at N-methylindole can be reversed using a donor, such as DMI. Because carbonsubstituted bis(catecholato)silicates have proven to be versatile for generating C-radicals, 73-78 or as transmetalation reagents in coupling reactions, 79-81 strategic combinations with the herein-discovered C-H silylation can be considered. However, this study also emphasizes that an apparent "bond activation" does not necessarily correspond to "substrate activation", as exemplified in the electrophilic alkylation of N-methylindole.

### Data availability

Cartesian coordinates of the computed structures and characterization data of the described compounds are available in the ESI.† Crystallographic data have been deposited at the Cambridge Crystallographic Data Centre (CCDC: 2279861).

### **Author contributions**

L. G. and T. T. devised the project and designed the experiments. T. T. carried out the calculations, performed the experimental work, and analyzed the data. L. G. and T. T. wrote the manuscript.

#### Conflicts of interest

There are no conflicts to declare.

### Acknowledgements

The authors acknowledge support by the state of Baden-Württemberg through bwHPC and the German Research Foundation (DFG) through grant no INST 40/575-1 FUGG (JUSTUS 2 cluster). Dr D. Hartmann is thanked for her assistance with structure

refinement and finalization. Open Access funding enabled and organized by Projekt DEAL.

#### References

- N. Mizoshita, T. Tani and S. Inagaki, *Chem. Soc. Rev.*, 2011, 40, 789–800.
- 2 M. Choi, H. S. Cho, R. Srivastava, C. Venkatesan, D. H. Choi and R. Ryoo, *Nat. Mater.*, 2006, 5, 718–723.
- 3 C. Velasco-Santos, A. L. Martinez-Hernandez, M. Lozada-Cassou, A. Alvarez-Castillo and V. M. Castano, *Nanotechnology*, 2002, **13**, 495–498.
- 4 F. Wang, Z. Xie, H. Zhang, C. Y. Liu and Y. G. Zhang, *Adv. Funct. Mater.*, 2011, 21, 1027–1031.
- 5 Z. L. Zhang, Y. H. Wang, W. F. Ren, Q. Q. Tan, Y. F. Chen, H. Li, Z. Y. Zhong and F. B. Su, *Angew. Chem., Int. Ed.*, 2014, 53, 5165–5169.
- 6 R. J. Fessenden and J. S. Fessenden, Adv. Drug Res., 1967, 4, 95–132.
- 7 R. J. Fessenden and J. S. Fessenden, in *Adv. Organomet. Chem.*, Elsevier, 1980, vol. 18, pp. 275–299.
- 8 S. Gately and R. West, Drug Dev. Res., 2007, 68, 156-163.
- 9 M. W. Mutahi, T. Nittoli, L. X. Guo and S. M. Sieburth, *J. Am. Chem. Soc.*, 2002, **124**, 7363–7375.
- 10 R. Tacke and U. Wannagat, *Bioactive Organo-Silicon Compounds*, Springer, Berlin, Heidelberg, 1979.
- 11 S. Rendler and M. Oestreich, *Synthesis*, 2005, **11**, 1727–1747.
- 12 E. W. Colvin, Chem. Soc. Rev., 1978, 7, 15-64.
- 13 W. P. Weber, Silicon Reagents for Organic Synthesis, Springer, Berlin, Heidelberg, 2012.
- 14 C. Cheng and J. F. Hartwig, Chem. Rev., 2015, 115, 8946–8975.
- 15 S. C. Richter and M. Oestreich, Trends Chem., 2020, 2, 13-27.
- 16 H. Khatua, S. Das, S. Patra and B. Chattopadhyay, *Synthesis*, 2023, DOI: 10.1055/a-2110-4581.
- 17 B. Neil, F. Lucien, L. Fensterbank and C. Chauvier, *ACS Catal.*, 2021, 11, 13085–13090.
- 18 V. Iashin, K. Chernichenko, I. Pápai and T. Repo, *Angew. Chem., Int. Ed.*, 2016, 55, 14146–14150.
- 19 M. A. Dureen and D. W. Stephan, *J. Am. Chem. Soc.*, 2009, 131, 8396–8397.
- 20 C. M. Mömming, S. Frömel, G. Kehr, R. Fröhlich, S. Grimme and G. Erker, *J. Am. Chem. Soc.*, 2009, **131**, 12280–12289.
- 21 K. Chernichenko, Á. Madarász, I. Pápai, M. Nieger, M. Leskelä and T. Repo, *Nat. Chem.*, 2013, 5, 718–723.
- 22 C. Jiang, O. Blacque and H. Berke, *Organometallics*, 2010, 29, 125–133.
- 23 K. Chernichenko, M. Lindqvist, B. Kótai, M. Nieger, K. Sorochkina, I. Pápai and T. Repo, J. Am. Chem. Soc., 2016, 138, 4860–4868.
- 24 G. Ménard and D. W. Stephan, *Angew. Chem., Int. Ed.*, 2012, 51, 4409–4412.
- 25 M.-A. Légaré, M.-A. Courtemanche, É. Rochette and F.-G. Fontaine, *Science*, 2015, **349**, 513–516.
- 26 D. Roth, J. Stirn, D. W. Stephan and L. Greb, J. Am. Chem. Soc., 2021, 143, 15845–15851.

27 N. Ansmann, T. Thorwart and L. Greb, *Angew. Chem., Int. Ed.*, 2022, **61**, e202210132.

**Edge Article** 

- 28 D. Hartmann, T. Thorwart, R. Müller, J. Thusek, J. Schwabedissen, A. Mix, J. H. Lamm, B. Neumann, N. W. Mitzel and L. Greb, *J. Am. Chem. Soc.*, 2021, 143, 18784–18793.
- 29 T. Thorwart, D. Hartmann and L. Greb, *Chem. Eur. J.*, 2022, **28**, e202202273.
- 30 Q.-A. Chen, H. F. T. Klare and M. Oestreich, *J. Am. Chem. Soc.*, 2016, **138**, 7868–7871.
- 31 K. S. Lee, D. Katsoulis and J. Choi, *ACS Catal.*, 2016, **6**, 1493–1496.
- 32 B. Lu and J. R. Falck, *Angew. Chem., Int. Ed.*, 2008, **47**, 7508–7510.
- 33 D. Y. Wang, X. Y. Chen, J. J. Wong, L. Q. Jin, M. J. Li, Y. Zhao, K. N. Houk and Z. Z. Shi, *Nat. Commun.*, 2021, 12, 524.
- 34 T. Tsuchimoto, M. Fujii, Y. Iketani and M. Sekine, *Adv. Synth. Catal.*, 2012, 354, 2959–2964.
- 35 Y. H. Ma, S. J. Lou, G. Luo, Y. Luo, G. Zhan, M. Nishiura, Y. Luo and Z. M. Hou, *Angew. Chem.*, *Int. Ed.*, 2018, 57, 15222–15226.
- 36 K. Yamaguchi, Y. Wang, T. Oishi, Y. Kuroda and N. Mizuno, *Angew. Chem., Int. Ed.*, 2013, **52**, 5627–5630.
- 37 T. Baba, A. Kato, H. Yuasa, F. Toriyama, H. Handa and Y. Ono, *Catal. Today*, 1998, **44**, 271–276.
- 38 J. Ishikawa and M. Itoh, J. Catal., 1999, 185, 454-461.
- 39 J. Ishikawa, K. Inoue and M. Itoh, *J. Organomet. Chem.*, 1998, 552, 303–311.
- 40 M. G. Voronkov, N. I. Ushakova, I. I. Tsykhanskaya and V. B. Pukhnarevich, J. Organomet. Chem., 1984, 264, 39–48.
- 41 A. A. Toutov, K. N. Betz, D. P. Schuman, W. B. Liu, A. Fedorov, B. M. Stoltz and R. H. Grubbs, *J. Am. Chem. Soc.*, 2017, 139, 1668–1674.
- 42 A. A. Andreev, V. V. Konshin, N. V. Komarov, M. Rubin, C. Brouwer and V. Gevorgyan, *Org. Lett.*, 2004, 6, 421–424.
- 43 R. Shimizu and T. Fuchikami, *Tetrahedron Lett.*, 2000, 41, 907–910.
- 44 S. Bähr and M. Oestreich, *Angew. Chem., Int. Ed.*, 2017, 56, 52–59
- 45 R. R. Fraser, T. S. Mansour and S. Savard, *Can. J. Chem.*, 1985, **63**, 3505–3509.
- 46 T. A. Rokob, A. Hamza, A. Stirling, T. Soos and I. Pápai, *Angew. Chem., Int. Ed.*, 2008, 47, 2435–2438.
- 47 S. Grimme, H. Kruse, L. Goerigk and G. Erker, *Angew. Chem.*, *Int. Ed.*, 2010, **49**, 1402–1405.
- 48 D. Hartmann, S. Braner and L. Greb, *Chem. Commun.*, 2021, 57, 8572–8575.
- 49 G. R. Whittell, E. I. Balmond, A. P. M. Robertson, S. K. Patra, M. F. Haddow and I. Manners, *Eur. J. Inorg. Chem.*, 2010, 3967–3975.
- 50 B. Waerder, M. Pieper, L. A. Korte, T. A. Kinder, A. Mix, B. Neumann, H. G. Stammler and N. W. Mitzel, *Angew. Chem.*, *Int. Ed.*, 2015, 54, 13416–13419.
- 51 P. Holtkamp, F. Friedrich, E. Stratmann, A. Mix, B. Neumann, H. G. Stammler and N. W. Mitzel, *Angew. Chem., Int. Ed.*, 2019, **58**, 5114–5118.

- 52 P. Sarkar, S. Das and S. K. Pati, *Chem.-Asian J.*, 2022, **17**, e202200148.
- 53 R. T. Cooper, J. S. Sapsford, R. C. Turnell-Ritson, D. H. Hyon, A. J. P. White and A. E. Ashley, *Philos. Trans. R. Soc.*, A, 2017, 375, 20170008.
- 54 D. J. Scott, N. A. Phillips, J. S. Sapsford, A. C. Deacy, M. J. Fuchter and A. E. Ashley, *Angew. Chem.*, *Int. Ed.*, 2016, 55, 14738–14742.
- 55 T. J. Herrington, B. J. Ward, L. R. Doyle, J. McDermott, A. J. P. White, P. A. Hunt and A. E. Ashley, *Chem. Commun.*, 2014, 50, 12753–12756.
- 56 M. Reissmann, A. Schäfer, S. Jung and T. Müller, *Organometallics*, 2013, **32**, 6736–6744.
- 57 A. Schäfer, M. Reissmann, A. Schäfer, W. Saak, D. Haase and T. Müller, *Angew. Chem., Int. Ed.*, 2011, **50**, 12636–12638.
- 58 F. Medici, J. Maury, G. Lemiere and L. Fensterbank, *Chem. Eur. J.*, 2019, 25, 9438–9442.
- 59 N. Ansmann, D. Hartmann, S. Sailer, P. Erdmann, R. Maskey, M. Schorpp and L. Greb, *Angew. Chem., Int. Ed.*, 2022, 61, e202203947.
- 60 U. Frick and G. Simchen, Synthesis, 1984, 11, 929-930.
- 61 M. W. Majchrzak and G. Simchen, *Synthesis*, 1986, **1986**, 956–958.
- 62 A. L. Liberman-Martin, R. G. Bergman and T. D. Tilley, *J. Am. Chem. Soc.*, 2015, **137**, 5328–5331.
- 63 D. Hartmann, M. Schädler and L. Greb, *Chem. Sci.*, 2019, 10, 7379–7388.
- 64 R. Maskey, M. Schädler, C. Legler and L. Greb, *Angew. Chem., Int. Ed.*, 2018, 57, 1717–1720.
- 65 T. Thorwart, D. Roth and L. Greb, *Chem. Eur. J.*, 2021, 27, 10422–10427.
- 66 F. S. Tschernuth, T. Thorwart, L. Greb, F. Hanusch and S. Inoue, *Angew. Chem., Int. Ed.*, 2021, **60**, 25799–25803.
- 67 L. T. An, J. P. Zou, L. L. Zhang and Y. Zhang, *Tetrahedron Lett.*, 2007, **48**, 4297–4300.
- 68 P. Chauhan and S. S. Chimni, RSC Adv., 2012, 2, 6117-6134.
- 69 H. Firouzabadi, N. Iranpoor and F. Nowrouzi, *Chem. Commun.*, 2005, **6**, 789–791.
- 70 C. C. Lin, J. M. Hsu, M. N. V. Sastry, H. L. Fang, Z. J. Tu, J. T. Liu and C. F. Yao, *Tetrahedron*, 2005, 61, 11751–11757.
- 71 Z. G. Li, Z. J. Shi and C. He, *J. Organomet. Chem.*, 2005, **690**, 5049–5054.
- 72 L. M. Hodges, J. Gonzalez, J. I. Koontz, W. H. Myers and W. D. Harman, J. Org. Chem., 1993, 58, 4788–4790.
- 73 V. Corce, L. M. Chamoreau, E. Derat, J. P. Goddard, C. Ollivier and L. Fensterbank, *Angew. Chem., Int. Ed.*, 2015, 54, 11414–11418.
- 74 L. Chenneberg, C. Leveque, V. Corce, A. Baralle, J. P. Goddard, C. Ollivier and L. Fensterbank, *Synlett*, 2016, 27, 731–735.
- 75 M. Jouffroy, D. N. Primer and G. A. Molander, *J. Am. Chem. Soc.*, 2016, **138**, 475–478.
- 76 C. Leveque, L. Chenneberg, V. Corce, J. P. Goddard, C. Ollivier and L. Fensterbank, *Org. Chem. Front.*, 2016, 3, 462–465
- 77 C. Leveque, L. Chenneberg, V. Corce, C. Ollivier and L. Fensterbank, *Chem. Commun.*, 2016, **52**, 9877–9880.

- 78 E. Levernier, K. Jaouadi, H. R. Zhang, V. Corce, A. Bernard, G. Gontard, C. Troufflard, L. Grimaud, E. Derat, C. Ollivier and L. Fensterbank, *Chem. Eur. J.*, 2021, 27, 8782–8790.
- 79 S. Witzel, K. Sekine, M. Rudolph and A. S. K. Hashmi, *Chem. Commun.*, 2018, **54**, 13802–13804.
- 80 W. M. Seganish and P. DeShong, *Org. Lett.*, 2004, **6**, 4379–4381.
- 81 W. M. Seganish and P. DeShong, J. Org. Chem., 2004, 69, 1137–1143.