Energy & Environmental Science

Accepted Manuscript



This is an *Accepted Manuscript*, which has been through the Royal Society of Chemistry peer review process and has been accepted for publication.

Accepted Manuscripts are published online shortly after acceptance, before technical editing, formatting and proof reading. Using this free service, authors can make their results available to the community, in citable form, before we publish the edited article. We will replace this Accepted Manuscript with the edited and formatted Advance Article as soon as it is available.

You can find more information about *Accepted Manuscripts* in the **Information for Authors**.

Please note that technical editing may introduce minor changes to the text and/or graphics, which may alter content. The journal's standard <u>Terms & Conditions</u> and the <u>Ethical guidelines</u> still apply. In no event shall the Royal Society of Chemistry be held responsible for any errors or omissions in this *Accepted Manuscript* or any consequences arising from the use of any information it contains.





High Tap Density Secondary Silicon Particle Anodes by Scalable Mechanical Pressing for Lithium-ion Batteries

Dingchang Lin,^a Zhenda Lu,^a Po-Chun Hsu,^a Hye Ryoung Lee,^b Nian Liu,^a Jie Zhao,^a Haotian Wang,^c Chong Liu,^a Yi Cui^{* a d}

^aDepartment of Materials Science and Engineering, Stanford University, Stanford, California 94305, USA.

^bDepartment of Electrical and Engineering, Stanford University, Stanford, California 94305, USA.

^cDepartment of Applied Physics, Stanford University, Stanford, California 94305, USA

^dStanford Institute for Materials and Energy Sciences, SLAC National Accelerator Laboratory, 2575 Sand Hill Road, Menlo Park, California 94025, USA

*Correspondence to: yicui@stanford.edu

ABSTRACT

Much progress has been made in developing high capacity lithium ion battery electrode materials such as silicon anode. With the powerful nanomaterials design approach, cycle life of silicon anodes has been increased significantly. However, nanomaterials have three major issues to be addressed, including severe side reactions due to large surface area, low tap density and poor scalability. Nanostructured Si secondary cluster (nano-Si SC) is promising for reducing side reactions and increasing tap density, yet the scalability and tap density could still be further improved. Here, we propose a mechanical approach for SC fabrication to address all the problems. With the mechanical approach, >20 g of nano-Si SC per batch was produced even at our university lab scale, with >95% yield. Moreover, much denser packing of nanostructures can be achieved (1.38 g cm⁻³, pellet form), which gives much higher tap density (0.91 g cm⁻³, powder form) and better electrical contact. Accordingly, over 95% of initial capacity is retained after 1400 cycles at 1C, with average specific capacity ~1250 mAh g⁻¹. Stable cycling with >2 mg cm⁻² of areal mass loading (~3.5 mAh cm⁻²) is obtained. After uniformly integrating carbon nanotubes(CNTs) into SCs, intracluster electrical conductivity is further improved. As a result, notably enhanced rate capability is attained, with high reversible specific capacity ~1140 mAh g^{-1} and ~880 mAh g^{-1} at 2C and 4C, respectively.

Main Text

Driven by emerging demands for high energy density batteries on consumer electronics and electric vehicles, extensive research has been conducted on high-capacity electrode materials for lithium ion battery (LIB).¹⁻⁵ Silicon, with up to 4200 mAh g⁻¹ of theoretical specific capacity as anode material, 10 times higher than its conventional graphite counterpart (370 mAh q⁻¹), has triggered strong scientific and technological interest.⁶⁻⁹ However, successful implementation of silicon as anode material has been impeded by the large volume change. Similar to other alloy-type anode materials, a large volume change (~300%) of silicon during (de)alloying limits its cycle life by resulting in pulverization of silicon and continuous formation of solid-electrolyte interface (SEI).¹⁰⁻¹⁴ Though pulverization has been successfully resolved by decreasing the size to nanoscale, tremendous volume change is unavoidable.^{6, 10, 15} The repeating volume change not only breaks the interparticle electrical contact, but also destroys the asformed SEI and exposes fresh interface, which continuously consumes electrolyte by side reactions and finally blocks active materials from electron/ion exchange.^{13, 14, 16} To address these problems, engineered void space and electrolyte blocking layer were proposed and proven to be very powerful.¹⁷⁻²⁶ With built-in void space, silicon nanostructures are allowed to expand and contract without breaking interparticle connection. And engineered electrolyte blocking layer can maintain mechanically and chemically stable thin SEI.

Despite nanomaterials design has resolved some major problems and immensely extended cycle life, other challenges still exist regarding to the nanostructured electrodes. In nanostructured silicon anode, largely exposed surface results in severe side reactions which lowers Coulombic efficiency. The reduced size scale also creates more interparticle space and surface, giving rise to low tap density and high interparticle resistance, respectively. The low tap density causes low volumetric capacity, thicker electrodes and longer electron pathway for the same mass loading. The large interparticle resistance creates barrier for the electron transport between current collector and active materials. These factors altogether hinder the achievement of high areal mass loading with nanoparticles.

Recently, we present a solution by forming pomegranate-like micrometer-sized secondary clusters (SC) with nanostructured building block.²⁷ It not only reduces the surface area without sacrificing the superiority of nanostructure, but builds up the conducting framework among nanoparticles for improving electrical conductivity. As a great demonstration, pomegranate-like structure produced by micro-emulsion has proved high Coulombic efficiency as well as impressive areal mass loading with CNT network.²⁷ However, there are still several critical issues remain to be solved. Firstly, the density of SC is still not high enough due to the weak packing force created by solvent evaporation, with resulting tap density of 0.53 g cm⁻³. Much higher packing density is strongly desired. Secondly, scalability, yield and manufacturing efficiency are still far from practical requirement. To the best of our knowledge, few works, if any, have reported either the fabrication of nanostructured silicon anode with extremely high packing density or economical synthesis processes with excellent industrial compatibility. Here, we demonstrate a general strategy for the nanostructured SC synthesis to address the multifaceted problems. In contrast to conventional strategy which assembles nanostructures directly to micrometer-sized SC, bulks are firstly made based on nanostructures with high pressure dry press (HPDP). Afterwards, bulks are further

broken into micrometer-sized powder with high energy mechanical milling (HEMM). This approach has several distinguished advantages. First of all, both of the techniques are industrially mature. Neither of them calls for elaborate nanostructured assembly. As a consequence, high yield, mass production and efficient manufacture can be expected. Even at our university lab scale, we achieved >20 g of final product per batch fabrication, with yield higher than 95%. Secondly, the techniques exhibit high flexibility for SC synthesis. In dry press, density of bulk is tunable by simply varying the applied pressure, while the average size of SC can be easily controlled by HEMM power and time. Moreover, since the approach is based on mechanical processes, it can be applied to a broad range of materials, regardless their surface properties which are sensitive in solvent-based assembly.²⁷⁻³⁰ Above all, mechanical pressure offers an opportunity to produce high packing density of nanostructures. It has been reported that mechanical pressure can give up to 60%-70% of fractional volume compaction in as-obtained pellets,³¹ which is the most efficient approach to produce ultrahigh-density packing of solids. In this work, high density (up to 1.38 g cm⁻³) is produced under ~100 MPa. This is critical for building up closely-packed carbon frameworks and their tight connection with silicon. As a consequence, more than 95% of initial capacity is retained after 1400 cycles at 1C, with average specific capacity ~1250 mAh g^{-1} . Stable cycling of electrode with >2 mg cm⁻² is obtained without CNT additive. In contrast to other solvent-based SC assembly, the mechanical-based techniques provide more opportunities for modifying SC structures. Here, by uniformly integrating CNTs into SC, further improved intracluster electrical conductivity and consequently notable enhanced rate capability can be attained, with specific capacity ~1140 mAh g^{-1} and ~880 mAh g^{-1} at 2C and 4C, respectively.

Figure 1a schematically illustrates the major procedures we exerted for micrometersized SC synthesis through mechanical approach. With silica-coated silicon nanoparticles (Si@SiO₂, overall ~150 nm diameter in average) as starting materials synthesized as in our previous study^{20, 27}, we firstly exerted mechanical pressure to produce bulk pellets (2nd state in Figure 1a) which consists of densely packed Si@SiO₂ nanostructures. Afterwards, bulk pellets are broken into micrometer-sized SC's with HEMM. By controlling the milling time (5 to 40 minutes), we are able to produce the SCs with desired size in the range of 1~15 µm, which is suitable for later cell manufacturing processes with small enough surface exposure. It is noted that before HEMM process, calcining the pellets at 600 °C for 2 hours is crucial for mechanical stability of the clusters by bridging neighboring nanoparticles together through thermal sintering, which prevents the clusters from breaking into free nanoparticles in the later processes. After powder of SC's was obtained, carbon coating³² was exerted to build up conducting framework, and hydrofluoric acid etching was performed to remove SiO₂ sacrificing layer for engineered void space.

To gain pellets with high packing density, different pressures were tested to study the density evolution with increased pressure. As shown in Figure 1b, with various pressures from 17.6 MPa to 123 MPa applied on Si@SiO₂ (0.25 g each), the volume of the particles tremendously shrunk compared to their powder counterpart shown on the very left. It is noted that, with higher pressure, the color of pellet gets darker, indicating denser packing of nanostructures. For the pellets obtained under different pressures, their thicknesses were measured with micrometer screw gauge. It shows that at low pressure region, from 17.6 MPa to 88 MPa, the thickness drops from 0.132 cm to 0.108 cm as pressure increases, which indicates remarkable density augmentation from 1.11 g

cm⁻³ to 1.36 g cm⁻³. However, further increase of applied pressure from 88 MPa to 123 MPa does not increase the density significantly (1.38 g cm⁻³ at 123 MPa). The evolution trend of density versus applied pressure is summarized in supplementary Figure S1. This indicates that >88 MPa is large enough to achieve densely-packed nanostructures. After HEMM, the as-obtained powders still maintain high tap density. In figure 1c, tightly packed pristine Si nanoparticle, SC of Si produced by micro-emulsion as in our previous study,²⁷ and that produced by mechanical process, are shown from left to right, respectively, in 4 mL glass vials. Each vial contains 0.4 g of powders. As is shown, shrunk volume can be observed with micro-emulsion approach, resulting in tap density augmentation from 0.15 g cm⁻³ to 0.53 g cm⁻³. By mechanical approach, even higher tap density, up to 0.91 g cm⁻³ can be produced, which almost doubles the value of that produced by its micro-emulsion counterpart.

In the past, few works, if any, have proven the potential mass production of nanostructured silicon anodes with high yield, mass production and superior manufacturing efficiency. At lab scale, hundreds of milligrams of sample were typically made for research purpose. Even though high performance has been achieved, few techniques can be employed to scale up economically. Since mechanical-based HPDP and HEMM are known to be scalable, the process provides opportunities for synthesis far beyond what lab scale achieved before. Here, we show that even at lab scale, over 20 g per batch of final product (Figure 1e) can be produced from Si@SiO₂ starting powder(Figure 1d). Moreover, the HPDP and HEMM are so efficient that both can finish processing a large amount of materials in minutes. This is hard to be achieved by solvent-based methods.

To evaluate the size and structure, characterizations of scanning electron microscopy (SEM) and X-ray diffraction (XRD) on as-obtained SC were performed. (Figure 2) According to the low magnification SEM image (Figure 2a) and the corresponding statistical analysis (Figure 2b), the size of SCs shown here varies from 1 µm to 11 µm, with average diameter of ~4.4 µm, which is among the preferred range for electrode fabrication. Diverse size here exhibits good capability for dense electrode preparation. Rather than packing uniform SCs which will leave large interstitial volume, diverse size helps efficient occupation by filling interstitial space with smaller SCs. In addition, the survival of nanostructure in mechanical processes is of great importance. Figure 2c shows the magnified image of a typical SC's (Inset of Figure 2c) surface. As it illustrates, silicon nanoparticles are well coated by carbon shells, with rare free silicon exposed. Inside the carbon shells, void space was left off to adapt volume expansion. This guarantees stable electrode structure and thin SEI layer on SC's outer surface. Typical XRD pattern is also shown in Figure 2d. The characteristic peaks indicate the crystalline phase of Si nanoparticles as active materials.

With well-established SCs built from optimized nanostructures, superior electrochemical performance can be attained. Here, electrochemical properties were evaluated with galvanostatic cycling between 1 V and 0.01 V. Specific capacity was calculated based on the total weight of silicon nanoparticles and carbon framework. As shown in Figure 3a, stable cycling of battery for 1400 cycles with ~95% of capacity retention is obtained at 1C (4.2 A g⁻¹) for the capacity loading of ~0.25 mAh cm⁻² (~0.2 mg Si/cm²). This indicates that enough void space (~350%) allowing for large volume expansion is of great importance for stable cycle life. In contrast, when not enough void space (Si volume to void space= 1:1) is established (Figure 3a), capacity faded much faster.

Energy & Environmental Science

Samples without any void space were even worse, with only ~50% of initial capacity after 600 cycles. It is noted that the first Coulombic efficiency has also been highly improved here when compared to previously reported nanosized Si anode.²⁰⁻²³ In Supplementary figure S4, normalized first cycle voltage profiles of Si SC with different carbon ratio are shown to indicate the first Coulombic efficiency. As is shown, with ~6 wt% of carbon in the structure, close to 80% of first Coulombic efficiency can be obtained.

The strong interparticle connection as well as stable SEI contributes to the superior cycle life. To study the SEI formation, surfaces of SC before and after the removal of SEI are compared here. Hydrochloric acid can be used to etch most of the inorganic components in SEI such as Li₂O, LiF and Li₂CO₃ while it can simultaneously break the stable SEI layer and facilitate the removal of the other insoluble components. As shown in Figure 3b and c, which refer to the as-obtained surface of SC after 200 deep cycles and its counterpart with SEI removed by diluted hydrochloric acid solution, respectively, there is no significant change on the particle size before and after removal of SEI layer, indicating that thin and stable layers of SEI are formed on the outer carbon shell. Besides, no morphological change on carbon shell can be observed, which implies the notable impact of engineered void space on preventing structural collapse during cycles.

The capability for high areal mass loading is another advantage of the structure. With mechanical-based techniques, denser packing in SC and further improved electrical conductivity can be expected. These are known to be critical features for high areal mass loading. In the past, though high areal mass loading has been achieved for SC electrodes, CNT network is still needed to build up efficient electron transfer among

SCs.²⁷ Here, with improved packing density and electrical conductivity, areal mass loading as high as 2.02 mg cm⁻³ without addition of CNT can be achieved with high areal capacity of ~3.5 mAh cm⁻² at current density of 0.1 mA cm⁻² (Figure 3d). At increased current density of 0.5 mA cm⁻², we can still retain ~2.3 mAh cm⁻² with stable cycle for >100 cycles without capacity decay.

When size increased to micrometer-scale, conductivity inside the SC unavoidably becomes an issue. The conducting carbon frameworks, which mostly consist of amorphous carbon, generally has poor electrical conductivity.³³ The nanoparticles deep inside the SC may not be fully activated especially under high rate, which partially contributes to the significant specific capacity drop with increased rate. As such, introducing one dimensional conducting pathway into SC's will be helpful for improving intracluster electrical conductivity. As shown schematically in Figure 4a, with sole carbon framework, electron may not be able to efficiently transport into the center of SC, especially at high rate. With embedded multi-wall CNT, which is known to be good one dimensional electron conductor, efficient electron transport pathways can be built up inside the clusters. Together with local electron transport through carbon framework, more silicon nanoparticles in a SC can be activated. Here, mechanical-based processes are proven to be efficient for uniform addition of CNT into SC's by mixing CNT with Si nanoparticles before mechanical pressing (See Methods in supplementary information for details). SEM image and corresponding energy-dispersive X-ray spectroscopy (EDX) mappings of CNT-embedded SC without carbon coating are shown in figure 4b. The carbon and silicon mapping all show that CNTs and silicon nanostructures are uniformly spread in the SC. Figure 4d shows the final SC with CNTs and carbon framework. Magnified image of its surface (Figure 4e) indicates that CNTs, labeled with dash rectangles in the image, is uniformly dispersed in SCs, providing extra links among Si nanostructures.

The embedded CNTs in SC further improve the electrical conductivity of electrode. This is supported by the electrochemical impedance spectroscopy (EIS) carried out after the completion of the first cycle at fully delithiated state (held at 1 V vs Li⁺/Li). According to previous studies, semicircle of Nyquist plots at high-frequency region is a good indication of the resistance at the Ohmic surface laver.³⁴ As shown in figure 4c, with the integration of CNTs in SC, the interparticle contact resistance drops significantly, almost half the value of unmodified SC. This result is in good agreement with the rate capability of these cells. Figure 4h shows the rate capability of cells with and without embedded CNTs in SC. The rate capability is measured with same discharge/charge rate in each cycle and rate is calculated based on theoretical capacity of Si (1C =4.2 A q^{-1}). It is noted that even without embedded CNTs, good rate capability has been obtained, with ~950 mAh g^{-1} of specific capacity at 2C and \sim 500 mAh g⁻¹ at 4C. This suggests that with dense packing and good interparticle connection induced by HPDP, the interparticle resistance has been highly reduced in the whole structure. With embedded CNTs in SC, rate capability is further improved. Specific capacity as high as 1140 mAh g⁻¹ and 880 mAh g⁻¹ can be obtained at 2C and 4C, respectively. This noticeable improvement further supports that embedded CNTs indeed enhance electrical conductivity in SCs and activate more silicon at the center.

In electrochemical performance points of view, significant improvement in areal mass loading and rate capability have been demonstrated. High areal mass loading >2 mg cm⁻ ² is achieved without the addition of any CNTs as conductive additive, which doubles the value that can be obtained before.²⁷ This improvement can be attributed to the increased

packing density by mechanically pressing and thus the improved interparticle electrical conductivity inside clusters. The improvement in interparticle electrical conductivity also contributes to the enhanced rate capability. It is noted that, without embedded CNTs, the rate capability is already better than similar structure fabricated by solution process.²⁷ By pressing CNTs networks into clusters, even better interparticle electrical conductivity is attained and further improvement in rate capability is achieved. (from ~500 mAh g⁻¹ to ~880 mAh g⁻¹ at 4C)

In summary, a general approach is developed to fabricate densely packed SC in a scalable, industrially compatible, and efficient approach. Rather than elaborate solventbased assembly used before, industrially-mature mechanical-based approach is introduced here. This can not only be broadly used for solid materials regardless the surface properties, but provides more opportunities in tuning the packing density and SC's size. With the approach, even better battery performance is achieved. At the rate of 1C, 1400 stable cycles with average specific capacity at ~1250 mAh q^{-1} is attained. with >95% initial capacity retained. Moreover, mass loading >2 mg cm⁻² and capacity loading ~3.5 mAh cm⁻² are achieved without CNT. With solvent-free process, introducing a broad range of additives for SC modification becomes efficient. As a demonstration. CNTs were uniformly integrated into the SC to improve the intracluster electrical conductivity. With CNTs embedded, SC shows highly improved rate capability, with ~1140 mAh g^{-1} and ~880 mAh g^{-1} at 2C and 4C, respectively. We believe that, by combining with economic nanoparticle synthesis³⁵ and prelithiation techniques,^{36, 37} the scalable, industrially compatible and generally applicable approach we developed for densely-packed nanostructured anode materials will open up a promising opportunity for the forthcoming low-cost and high energy density batteries.

Acknowledgement

Y.C. acknowledges the support from the Assistant Secretary for Energy Efficiency and Renewable Energy, Office of Vehicle Technologies of the U.S. Department of Energy under the Battery Materials Research (BMR) Program.

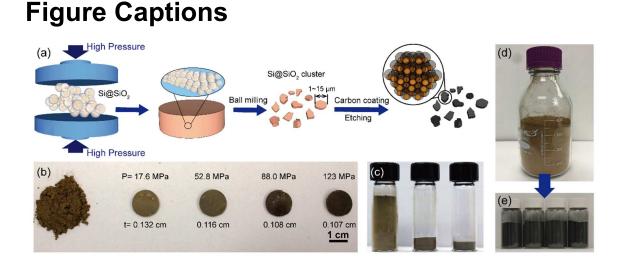


Figure 1. Mechanical fabrication of nanostructured silicon (nano-Si) secondary cluster. (a) Schematic illustration of the mechanical-based nano-Si SC fabrication process. (b) Produced pellets under various pressure and their evolution of thickness under increasing applied pressure. Left shows the pristine powder before pressing. Each contains 0.25 g of Si@SiO₂. (c) Volume comparison on 0.4 g samples in 4 mL vials. From left to right, Si nanoparticle, micro-emulsion produced cluster, and mechanically produced cluster, respectively. (d) Starting materials of Si@SiO₂ powders. (e) 20.12 g of final product (bottom) produced at lab scale from starting powders shown in (d).

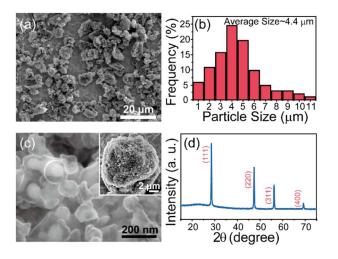


Figure 2. Characterization of nano-Si SC (a) Low-magnification SEM image showing the size distribution of SC. (b) Statistical analysis of the distribution of SCs' size based on (a). (c) Magnified SEM image of the surface of SC showing the well-define void space as well as intact carbon framework. Inset image shows one typical cluster. (d) X-ray diffraction pattern of as-obtained nano-Si SC powders.

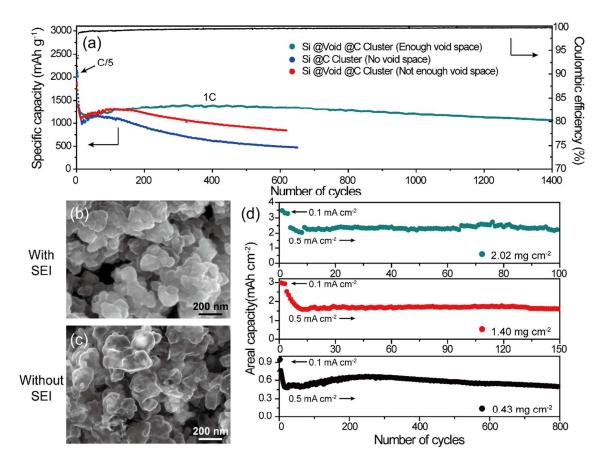


Figure 3. Electrochemical characterization of nano-Si SC. (a) Delithiation cycling performance and Coulombic efficiency of nano-Si SC at the first 1400 galvanostatic cycles and other structures tested under the same conditions. Rate was set at C/5 for the first 3 cycles and 1C for later cycles. (1 C=4.2 A g⁻¹ of SC) (b) Typical SEM image of nano-Si SC surface after 200 deep cycles with SEI. (c) Corresponding SEM image with SEI removed (d) Cycling performance of different areal mass loading cell. All electrodes were run at 0.1 mA cm⁻² for the first 3 cycles and 0.5 mA cm⁻² for later cycles.

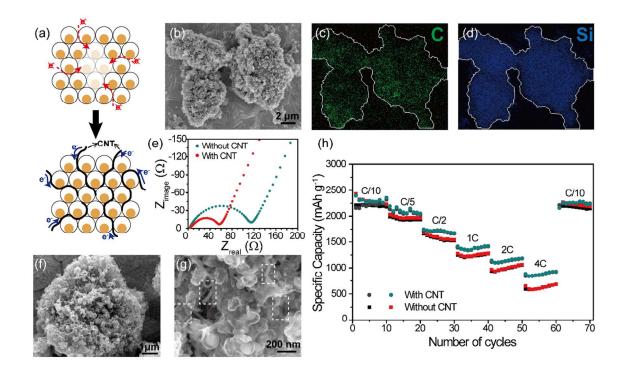


Figure 4. CNT-embedded Nano-Si SC for improved intracluster conductivity. (a) Schematically shows electron transport in SC with and without CNTs. CNTs assist radial electron transport and activate more active materials. (b) SEM image of SC before carbon coating. Corresponding Energy-dispersive X-ray spectroscopy maps of (c) Carbon distribution and (d) Silicon distribution. (e) Nyquist plots of nano-Si SC with/without embedded CNTs after the completion of first delithiation. (f) Typical SEM image of CNT-embedded nano-Si SC. (g) Magnified SEM image showing surface distribution of CNTs and Si nanostructures. (h) Rate capability of SC with/without embedded CNTs with various rates from C/10 to 4C.

Reference

- 1. J. M. Tarascon and M. Armand, *Nature*, 2001, **414**, 359-367.
- 2. M. Armand and J. M. Tarascon, *Nature*, 2008, **451**, 652-657.
- 3. J. B. Goodenough and Y. Kim, *Chemistry of Materials*, 2009, **22**, 587-603.
- 4. J. R. Szczech and S. Jin, *Energy & Environmental Science*, 2011, **4**, 56-72.
- 5. Y. K. Jeong, T.-w. Kwon, I. Lee, T.-S. Kim, A. Coskun and J. W. Choi, *Energy & Environmental Science*, 2015, **8**, 1224-1230.
- 6. C. K. Chan, H. Peng, G. Liu, K. McIlwrath, X. F. Zhang, R. A. Huggins and Y. Cui, *Nat Nano*, 2008, **3**, 31-35.
- 7. A. Magasinski, P. Dixon, B. Hertzberg, A. Kvit, J. Ayala and G. Yushin, *Nat Mater*, 2010, **9**, 353-358.
- 8. H. Kim, B. Han, J. Choo and J. Cho, *Angewandte Chemie*, 2008, **120**, 10305-10308.
- 9. W.-J. Zhang, Journal of Power Sources, 2011, **196**, 13-24.
- 10. J. O. Besenhard, J. Yang and M. Winter, *Journal of Power Sources*, 1997, **68**, 87-90.
- 11. L. Y. Beaulieu, K. W. Eberman, R. L. Turner, L. J. Krause and J. R. Dahn, *Electrochemical and Solid-State Letters*, 2001, **4**, A137.
- 12. M. N. Obrovac and L. Christensen, *Electrochemical and Solid-State Letters*, 2004, **7**, A93.
- 13. D. Aurbach, *Journal of Power Sources*, 2000, **89**, 206-218.
- 14. C. K. Chan, R. Ruffo, S. S. Hong and Y. Cui, *Journal of Power Sources*, 2009, **189**, 1132-1140.
- 15. M. T. McDowell, I. Ryu, S. W. Lee, C. Wang, W. D. Nix and Y. Cui, *Advanced Materials*, 2012, **24**, 6034-6041.
- 16. P. Verma, P. Maire and P. Novák, *Electrochimica Acta*, 2010, **55**, 6332-6341.
- 17. Y. Yao, M. T. McDowell, I. Ryu, H. Wu, N. Liu, L. Hu, W. D. Nix and Y. Cui, *Nano Letters*, 2011, **11**, 2949-2954.
- 18. H. Wu, G. Chan, J. W. Choi, I. Ryu, Y. Yao, M. T. McDowell, S. W. Lee, A. Jackson, Y. Yang, L. Hu and Y. Cui, *Nat Nano*, 2012, **7**, 310-315.
- 19. H. Wu, G. Zheng, N. Liu, T. J. Carney, Y. Yang and Y. Cui, *Nano Letters*, 2012, **12**, 904-909.
- N. Liu, H. Wu, M. T. McDowell, Y. Yao, C. Wang and Y. Cui, *Nano Letters*, 2012, **12**, 3315-3321.
- 21. X. Li, P. Meduri, X. Chen, W. Qi, M. H. Engelhard, W. Xu, F. Ding, J. Xiao, W. Wang, C. Wang, J.-G. Zhang and J. Liu, *Journal of Materials Chemistry*, 2012, **22**, 11014-11017.
- 22. S. Chen, M. L. Gordin, R. Yi, G. Howlett, H. Sohn and D. Wang, *Physical Chemistry Chemical Physics*, 2012, **14**, 12741-12745.
- 23. Y. Park, N.-S. Choi, S. Park, S. H. Woo, S. Sim, B. Y. Jang, S. M. Oh, S. Park, J. Cho and K. T. Lee, *Advanced Energy Materials*, 2013, **3**, 206-212.
- 24. H. Wu and Y. Cui, *Nano Today*, 2012, **7**, 414-429.
- 25. Y. Yao, K. Huo, L. Hu, N. Liu, J. J. Cha, M. T. McDowell, P. K. Chu and Y. Cui, *ACS Nano*, 2011, **5**, 8346-8351.
- 26. W. J. Lee, T. H. Hwang, J. O. Hwang, H. W. Kim, J. Lim, H. Y. Jeong, J. Shim, T. H. Han, J. Y. Kim, J. W. Choi and S. O. Kim, *Energy & Environmental Science*, 2014, **7**, 621-626.
- 27. N. Liu, Z. Lu, J. Zhao, M. T. McDowell, H.-W. Lee, W. Zhao and Y. Cui, *Nat Nano*, 2014, **9**, 187-192.
- 28. D. S. Jung, T. H. Hwang, S. B. Park and J. W. Choi, *Nano Letters*, 2013, **13**, 2092-2097.
- 29. Z. Lu and Y. Yin, *Chemical Society Reviews*, 2012, **41**, 6874-6887.

- 30. P. J. Bruinsma, A. Y. Kim, J. Liu and S. Baskaran, *Chemistry of Materials*, 1997, **9**, 2507-2512.
- 31. A. R. Cooper and L. E. Eaton, *Journal of the American Ceramic Society*, 1962, **45**, 97-101.
- 32. N. Li, Q. Zhang, J. Liu, J. Joo, A. Lee, Y. Gan and Y. Yin, *Chemical Communications*, 2013, **49**, 5135-5137.
- 33. D. Dasgupta, F. Demichelis and A. Tagliaferro, *Philosophical Magazine Part B*, 1991, **63**, 1255-1266.
- 34. R. Ruffo, S. S. Hong, C. K. Chan, R. A. Huggins and Y. Cui, *The Journal of Physical Chemistry C*, 2009, **113**, 11390-11398.
- 35. N. Liu, K. Huo, M. T. McDowell, J. Zhao and Y. Cui, *Sci. Rep.*, 2013, **3**, 1919.
- 36. N. Liu, L. Hu, M. T. McDowell, A. Jackson and Y. Cui, *ACS Nano*, 2011, **5**, 6487-6493.
- 37. J. Zhao, Z. Lu, N. Liu, H.-W. Lee, M. T. McDowell and Y. Cui, *Nat Commun*, 2014, **5**, 5088.

Large-scale fabrication of high-tape-density and high-performance nanostructured Si anode was achieved by mechanical-based approach.



Broader Context:

Developing high energy density rechargeable batteries has become a major research topic due to their broad applications in electric vehicles, portable electronics and grid-scale energy storage. Silicon (Si) anode for lithium-ion batteries is attractive for its tentime higher theoretical capacity (4200 mAh g⁻¹) compared to its graphite counterpart (370 mAh g⁻¹). In the past, powerful nanotechnology has been developed to solve the critical volume change and pulverization problems, which highly improve its electrochemical performance. However, low tap density, poor scalability and high surface area of nanostructures, still severely hinder its application. In this work, a mechanical-based approach for nanostructured Si fabrication has been developed to solve all the above-mentioned problems. By combining industrially mature mechanical performance can be achieved. The developed approach provides a new methodology to commercially produce high tap density, low surface area nanostructured electrochemical performance area high tap density, low surface area nanostructured electrochemical performance area nanostructured. The developed approach provides a new methodology to commercially produce high tap density, low surface area nanostructured electrochemical performance can be achieved. The developed approach provides a new methodology to commercially produce high tap density, low surface area nanostructured electrochemical performance of the performance of t