RSC Advances



REVIEW

View Article Online



Cite this: RSC Adv., 2021, 11, 32513

Alkoxysulfenylation of alkenes: development and recent advances

Yan Cao, a Somayeh Soleimani-Amiri, b * Roya Ahmadi, Alibek Issakhov. de Abdol Ghaffar Ebadi^f and Esmail Vessally pg

Among the wide variety of synthetic transformations of inexpensive and abundant feedstock alkenes, vicinal difunctionalization of carbon-carbon double bonds represent one of the most powerful and effective strategies for the introduction of two distinct functional groups into target compounds in a one-pot process. In this context, the direct alkoxysulfenylation of alkenes has emerged as an elegant method to construct valuable β-alkoxy sulfides in an atom- and pot-economic manner utilizing readily accessible starting materials. Here, we review the available literature on this appealing research topic by hoping that it will be beneficial for eliciting further research and thinking in this domain.

Received 22nd May 2021 Accepted 24th August 2021

DOI: 10.1039/d1ra03980f

rsc.li/rsc-advances

"School of Mechatronic Engineering, Xi'an Technological University, Xi'an, 710021,

^bDepartment of Chemistry, Karaj Branch, Islamic Azad University, Karaj, Iran. E-mail: s.soleimani@kiau.ac.ir

Department of Chemistry, College of Basic Sciences, Yadegar-e-Imam Khomeini (RAH) Shahre Rey Branch, Islamic Azad University, Tehran, Iran

^dDepartment of Mathematical and Computer Modelling, al-Farabi Kazakh National University, 050040, Almaty, Kazakhstan

^eDepartment of Mathematics and Cybernetics, Kazakh British Technical University, 050000, Almaty, Kazakhstan

^fDepartment of Agriculture, Jouybar Branch, Islamic Azad University, Jouybar, Iran *Department of Chemistry, Payame Noor University, P.O. Box 19395-3697, Tehran,

Introduction

Sulfides (thioethers; R-S-R') are undoubtedly one of the most important subclasses of organosulfur compounds and play a significant role in the field of drug discovery and development due to their diversified biological activities such as anticancer, anti-inflammatory, antipsychotic, antiretroviral, muscarinic, antiarrhythmic, and antiplatelet properties.1,2 Intriguingly, more than thirty FDA-approved drugs contain one or more thioether motifs in their structures.2 It is noteworthy to mention that this privileged moiety is also found in various agrochemicals, mainly in fungicides, herbicides and



Somayeh Soleimani-Amiri was born in Tehran, Iran, in 1975. She received her B.S. degree in Pure Chemistry from Shahid Beheshti University, Tehran, Iran, and her M.S. degree in organic chemistry from Alzahra University, Tehran, Iran, in 2002 under the supervision of Prof. S. H. Abdi Oskooie and M. M. Heravi. She completed his Ph.D. degree in 2009 under the supervision of

Prof. M. Z. Kassaee. Now she is working at Karaj Branch, Islamic Azad University as Assistant Professor. Her research interests include Computational Organic Chemistry, Nano Chemistry, Synthesis of Organic Compounds.



Roya Ahmadi began her bachelor's degree in pure chemistry in 1992 at Shahid Beheshti University in Tehran, where she completed her master's degree in inorganic chemistry at Kharazmi University of Tehran (Teacher Training) in 2000 and received her Ph.D. in mineral chemistry from Islamic Azad University, Tehran Science and Research branch in 2007. In the same year, he worked as an assistant

professor at Islamic Azad University, Imam Khomeini's Yadegar branch, and in 2014 he was promoted to associate professorship in the field of experimental and computational chemistry over the years, more than 115 articles in chemistry journals and 163 papers in national and international conferences as posters and lectures. Guidance and counseling of more than 75 graduate students, master's and doctoral degrees.

RSC Advances Review

$$R^{2} \longrightarrow R^{3} + R^{4} \longrightarrow H + \begin{bmatrix} SR^{5} \end{bmatrix} \xrightarrow{\text{Alkoysuffenylation of alkenes}} R^{2} \longrightarrow R^{3}$$

$$R^{2} \longrightarrow R^{3} \longrightarrow R^{2} \longrightarrow R^{3}$$

$$R^{1} \longrightarrow R^{2} + \begin{bmatrix} SR^{3} \end{bmatrix} \xrightarrow{\text{Suffether if ication alkends}} \bigvee_{R^{1}} R^{2}$$

Fig. 1 Inter- and intramolecular alkoxysulfenylation of C-C double bonds.

insecticides.3 In this family of compounds, β-alkoxy sulfides have recently attracted significant interest among chemists not only because of their interesting biological properties but also widespread synthetic applications.4 Traditionally, these compounds are obtained through the reaction of β-alkoxy haloalkoxides with thiophenol sodium salts.5 Another conventional approach is to react β-hydroxy thioethers with haloalkanes under alkaline conditions.6 However, these methods suffer from certain disadvantages, such as limited substrate diversity and complicated multi-step operations. In order to bypass these limitations, the direct alkoxysulfenylation of widely available and inexpensive alkenes with alcohols and various sulfenylating agents (e.g., thiols, disulfides, sulfonyl chlorides, sulfonyl hydrazides, sodium sulfinates) has emerged as a powerful and ideal strategy for the synthesis of the titled compounds which offer numerous advantages over the classical approaches such as simpler starting materials, shorter reaction steps, and higher atom economy. Since a number of remarkable discoveries and developments in this domain have taken place during the past few decades, seems it is an appropriate time to summarize those achievements. In continuation of our interest on organosulfur chemistry7,8 and difunctionalization reactions,9-16 in this review, we intend to highlight the literature reports on the alkoxysulfenylation of alkene substrates from 1981 till today. For clarity, the topic is divided into two major

parts. The first section covers methods of intermolecular alkoxysulfenylation reactions, while the second focuses exclusively on the intramolecular reactions (Fig. 1).

2. Intermolecular alkoxysulfenylation of C–C double bonds

After seminal works by the groups of Ogawa¹⁷ and Franck¹⁸ on trimethylsilyl trifluoromethanesulfonate (TMSOTf)-catalyzed alkoxylative sulfenylation of a small library of glucal derivatives employing sulfenate esters as both alkoxylating and sulfenylating agents, the first general and practical methodology for intermolecular alkoxysulfenylation of alkenes was published by Tian and co-workers in 2014.19 In this report they showed that the three-component reaction between terminal aromatic alkenes 1, sulfonyl hydrazides 2, and aliphatic alcohols 3 catalyzed by molecular iodine afforded β-alkoxy sulfides 4 in good to excellent yields and outstanding regioselectivity, in which sulfenyl group selectively attached to the terminal carbon atom of the C-C double bond (Scheme 1). However, when aliphatic terminal alkenes were used as the substrates, mixtures of both possible isomers were obtained. Interestingly, while acyclic 1,2disubstituted alkenes (e.g., stilbene) failed to participate in this reaction, cyclohexene (a cyclic alkene) served as a suitable substrate and the target product was obtained in good yield as



Abdol Ghaffar Ebadi finished his doctoral degree in Environmental Biotechnology (Algology) from Tajik Academy of Sciences. Now he is a researcher in TAS in Tajikistan and faculty member at the Islamic Azad University of Jouybar in Mazandaran. Dr Ebadi published more than 400 scientific papers in qualified international journals and attended more than 50 international conferences. He has

cooperation with many research project teams around world such as China, Malaysia, and Thailand. His interests are Environmental Biotechnology, Biochemistry, Gene pathways in the phytoremediation processes.



Esmail Vessally was born in Sharabiyan, Sarab, Iran, in 1973. He received his B.S. degree in pure chemistry from university of Tabriz, Tabriz, Iran, and his M.S. degree in organic chemistry from Tehran university, Tehran, Iran, in 1999 under the supervision of Prof. H. Pirelahi. He completed his Ph.D. degree in 2005 under the supervision of Prof. M. Z. Kassaee. Now he is working at Payame

Noor University as Professor in organic chemistry. His research interests include theoretical organic chemistry, new methodologies in organic synthesis and spectral studies of organic compounds.

Review **RSC Advances**

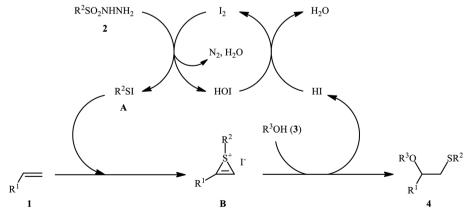
$$R^{1} = Ph, 4-Cl-C_{6}H_{4}, 4-CN-C_{6}H_{4}, 1-naphthyl, 2-naphthyl \\ R^{2} = Ph, 4-Me-C_{6}H_{4}, 4-OMe-C_{6}H_{4}, 4-F-C_{6}H_{4}, 4-F-C_$$

Scheme 1 Tian's synthesis of β-alkoxy sulfides 4.

a single stereoisomer with trans configuration. Unfortunately, extension of the reaction to 1,1-disubstituted alkenes was not successful. Instead, in these cases, the corresponding vinyl thioethers were obtained in high yields. The following mechanism was proposed by the authors for this difunctionalization reaction: the sulfenyl iodide A formed from sulfonyl hydrazides 2 and I_2 is added to alkene 1 to form thiiranium intermediate B, then, the nucleophilic attack of alcohol 3 at the substituted carbon atom of thiiranium ion affords the expected ringopening products 4 (Scheme 2).

Subsequently, Braga and colleagues demonstrated that the same transformation could be achieved by using disulfides as sulfur sources.20 Thus, in the presence of 20 mol% of I2 as a catalyst and 1.0 equiv. of DMSO as an oxidant under microwave irradiation, alkoxysulfenylation of styrene 5 with a small series of aromatic disulfides 6 and aliphatic alcohols 7 furnished the corresponding β-alkoxy sulfides 8 in high yields and regioselectivities (Scheme 3a). Of note, in this reaction alcohols not only were served as substrates but also as solvents. Intriguingly, when disulfides were replaced with diselenides, the respective β -alkoxy selenide products were obtained in fair to excellent yields. The authors proposed a mechanistic course analogous to that of Tian and co-workers for the alkoxysulfenylation with sulfonyl hydrazides. Recently, Meng and Wang along with their co-workers demonstrated the similar alkoxysulfenylation under visible light irradiation and photocatalyst-free conditions.21 The transformation was performed in DCM at room temperature by using the combination of blue LED and carbon tetrabromide (CBr₄). Under these

conditions several styrene derivatives 9 carrying various substituents were slowly converted to the corresponding βalkoxy sulfides 12 in moderate to good yields by treatment with diaryl disulfides 10 and diols 11 (Scheme 3b). The results proved that the lengths of carbon chain in diols had a notable impact on the rate of reaction. Generally, shorter chain diols were found to be more reactive than the longer chain alternatives. The authors attributed this observation to the interaction of the intermolecular hydroxyl groups. It is worth noting that when H₂O was used in place of diols under the identical conditions, the hydroxysulfenylated products were obtained in modest to high yields. However, no product was observed when aliphatic alkene or aliphatic disulfide were used as one of the substrates. Furthermore, the process is not viable for gram-scale due to the drastic reduction in the yield (from 69% in the 0.6 mmol scale, to 40% in the 5.0 mmol scale). Several control experiments were implemented to probe the mechanism of this reaction; no reaction was observed in the absence of CBr₄ or a light source. Additionally, no reaction could be observed when TEMPO (2,2,6,6-tetramethyl-1-piperidinyloxy) was added to the reaction mixture. On this basis, the authors proposed a plausible mechanistic pathway in which the S-S bond in disulfide 10 undergoes hemolytic cleavage under the irradiation of blue LED to generate thiyl radical A, which after reaction with CBr₄ affords a tribromomethyl radical B. Next, abstraction of a hydrogen by the newly formed radical B from diol 11 leads to alkoxyl radical C and HCBr3. Conversely, the addition of another molecule of thiyl radical A to alkene 9 provides carbon-

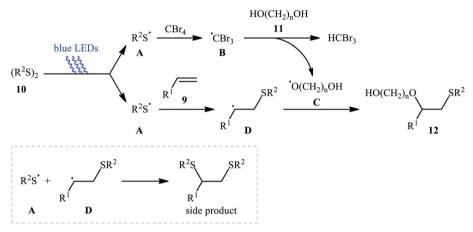


Scheme 2 | 12-catalyzed alkoxylative sulfenylation of alkenes 1 with sulfonyl hydrazides 2 and alcohols 3.

RSC Advances Review

(a)
$$I_{2} (20 \text{ mol}\%)$$
 $I_{2} (20 \text{ mol}\%)$ $I_{3} (20 \text{ mol}\%)$ $I_{4} (20 \text{ mol}\%)$ $I_{5} (20 \text{ mol}\%)$ $I_{5} (20 \text{ mol}\%)$ $I_{6} (20 \text{ mol}\%)$ $I_{7} (20 \text{ mol}\%)$ $I_{8} (20 \text{ mol$

Scheme 3 (a) I₂-catalyzed alkoxysulfenylation of styrene 5 with aromatic disulfides 6 and aliphatic alcohols 7 developed by Braga; (b) visiblelight-induced alkoxysulfenylation of alkenes 9 with disulfides 10 and diols 11.



Scheme 4 Possible mechanism for the formation of β-alkoxy sulfides 12.

centered radical D. Finally, coupling of alkoxyl radical C with intermediate C gives the desired product 12 (Scheme 4).

In 2015, Fu's research team disclosed the use of easily available 1-(arylthio)pyrrolidine-2,5-diones as an alternative sulfenylating reagent in oxysulfenylation reactions.22 In this investigation, thirty one β -alkoxy sulfides 16 were synthesized in moderate to quantitative yields by direct reaction of various mono-, 1,1-di-, and 1,2-di-substituted alkenes 13 with functionalized 1-(arylthio)pyrrolidine-2,5-diones 14 and aryl/benzyl alcohols 15 in CHCl3 under catalyst- and additive-free conditions (Scheme 5). Noteworthy, in this transformation, the terminal alkenes were more reactive than the internal ones, and aliphatic alkenes were also tolerated, although the products were obtained in lower yields. Regarding the reaction

Scheme 5 Catalyst-free oxysulfenylation of alkenes 13 with 1-(arylthio)pyrrolidine-2,5-diones 14 and alcohols 15.

Scheme 6 The plausible mechanistic pathway for the reaction in Scheme 5

Scheme 7 Synthesis of β -alkoxy methyl sulfides 20 through the NH₄I-mediated three-component coupling alkenes 17, dimethyl sulfoxide 18 and alcohols 19.

mechanism, the authors proposed the formation of a carbonium ion intermediate **A** *via* the reaction of alkene **13** with 1-(arylthio)pyrrolidine-2,5-dione **14** followed by electrophilic attack of the alcohol **15** on the carbocation center (Scheme 6). Recently, Liang and Zhao applied this chemistry in highly enantiselective synthesis of a library of thiolated 1,3-amino-alcohols using a chiral selenide catalyst.²³

A promising contribution to this field was reported by Yuan, Li, and co-workers in 2015, 24 when various terminal aromatic and heteroaromatic alkenes 17 were converted to the corresponding β -alkoxy methyl sulfides 20 through the NH₄I-mediated alkoxysulfenylation with dimethyl sulfoxide (DMSO; 18) and alcohols 19 under metal-free conditions. As shown in

Scheme 7, this reaction tolerated various primary and secondary alcohols and both electron-rich and electron-poor alkenes, and gave the final products in moderate to high yields and excellent regioselectivities. Two α -substituted styrenes have also been tested and afforded the expected products in good yields. Notably, β -substituted styrenes were also tolerated under the reaction conditions, however, the diastereoselectivity of products was modest at best. The proposed mechanism for this transformation is shown in Scheme 8 which is based on a radical process. First, molecular iodine (I_2) and methanethiol (MeSH) are formed from NH₄I and DMSO through a series of reactions. Next, I_2 is decomposed under the thermal condition to form iodine radical (I'), which is later reacted with precursor

$$NH_{4}I \xrightarrow{\Delta} NH_{3} + HI$$

$$Me_{2}S=O + 2HI \longrightarrow Me_{2}S + I_{2} + H_{2}O$$

$$Me_{2}S=O \xrightarrow{\Delta} MeSH + CH_{2}O$$

$$I_{2} \xrightarrow{\Delta} 2I$$

$$ROH \longrightarrow HI + RO$$

$$I' \longrightarrow MeSH \longrightarrow HI + MeS$$

$$Ar \longrightarrow Ar \longrightarrow RO$$

$$RO \longrightarrow RO$$

Scheme 8 Possible mechanism for the formation of β-alkoxy methyl sulfides 20.

Scheme 9 (a) TBAI-mediated synthesis of β-alkoxy sulfides 24 reported by Lin and Guo; (b) NaI/HBr-mediated three-component alkoxysulfenylation reaction of alkenes 25 with sulfinic acids 26 and alcohols 27.

MeSH resulting in a methylthiyl radical (MeSC') and concurrently abstracted a hydrogen atom from alcohols to afford alkoxy radical (ROC'). Subsequently, addition of the methylthivl radical to the C=C double bond of alkene leads to an alkyl radical intermediate. Finally, the rapid combination of alkoxy radical and the newly formed carbon-centered radical delivers the desired product. Recently, Liu et al. extended the substrate scope of this reaction to aliphatic (terminal and internal) alkenes by performing the process in the presence of (COCl)₂ in MeCN.25 Noteworthy, cycloalkenes selectively afforded transadducts under these conditions. Besides alcohols, carboxylic acids also could be applied as suitable O-nucleophiles under the identical conditions.

2-thienyl, -(CH₂)₇Me R^3 = Me, Et, ⁿPr, ⁱPr, ⁿBu, ^cHex, Bn

In 2016, Lin and Guo realized the effectiveness of broadly available and bench-stable sulfonyl chlorides as sulfenylating

agents in alkoxysulfenylation reactions of C-C double bonds.26 In this study, they showed that treatment of aromatic terminal alkenes 21 with arylsulfonyl chlorides 22 and aliphatic alcohols 23 in the presence of excess amounts of tetrabutylammonium iodide (TBAI) as a promoter and HBr as an acidic additive in toluene furnished the corresponding β-alkoxy sulfides 24 in good to excellent yields, ranging from 62% to 90% (Scheme 9a). Internal aliphatic alkenes were also found to be suitable substrates for this protocol as exemplified by the formation of (2-ethoxycyclohexyl) (p-tolyl) sulfane by using cyclohexene as the substrate. However, just like previous works, aromatic alcohols were inert in this transformation. The mechanism proposed by the authors to explain this difunctionalization reaction is analogous to the one depicted for in Scheme 2. Along this line, the same research group also reported that in the presence of

(average yield: 81%)

Scheme 10 Electrochemical alkoxysulfenvlation of alkenes 29 with thiols 30 and alcohols 31.

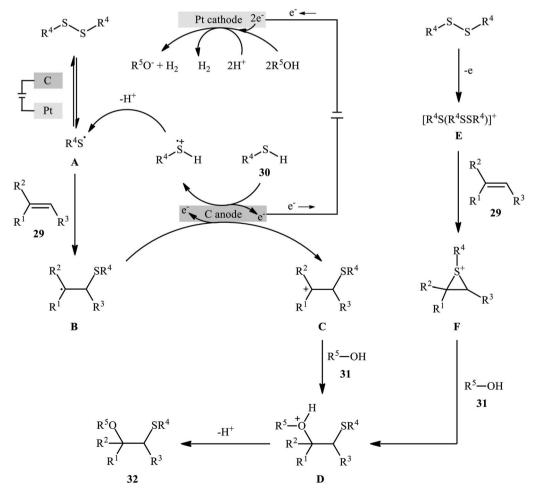
Review RSC Advances

over-stoichiometric amounts of NaI and HBr, styrene derivatives 25 were similarly coupled with various aryl/alkyl-sulfinic acids 26 and alkyl/benzyl-alcohols 27 to obtain β -alkoxy sulfide products 28 with yields of up to 95% (Scheme 9b). ²⁷

In 2018, Lei and co-workers developed an elegant electrochemical alkoxysulfenylation of alkenes 29 with thiols 30 and alcohols 31 under external oxidant-free conditions which exhibited better substrate scope compared to previously reported examples of this chemistry.28 The reactions were conducted in an undivided cell under a constant current of 12 mA cm⁻² with carbon anode and platinum plate cathode employing ⁿBu₄NBF₄ as the electrolyte and MeCN as the solvent at 40 °C, which afforded the β-alkoxy sulfide products 32 in 20-95% yields (Scheme 10). Noteworthy, other nucleophiles such as amines, acetic acid and water were also developed as the coupling partners in this reaction. Some important information of this oxidative sulfenvlation reaction are listed below: (i) although both aromatic and aliphatic thiols were compatible with this reaction, aliphatic thiols afforded significantly poorer vields compared to aromatic ones; (ii) like previous works, the scope of alcohols was restricted to the use of aliphatic and benzylic alcohols; and (iii) the protocol for difunctionalization of aliphatic and internal alkenes was considerably less efficient than aromatic and terminal alkenes. According to the authors proposed mechanism (Scheme 11), this reaction proceeds through a thiiranium ion intermediate.

3. Intramolecular alkoxysulfenylation of C–C double bonds

Cyclofunctionalization reactions represent an important strategy for the synthesis of functionalized (hetero)cyclic structures from simple starting materials that would otherwise be difficult to prepare.29 In this family of reactions, sulfetherification of alkenols offers a promising strategy for the selective synthesis of sulfenyl-substituted oxacycles within a single click. One of the earliest reports on the cyclizative sulfenylation of alkenols was published by Capozzi and co-workers in 1981,30 who showed that the treatment of o-allylphenols 33 with methyl(bismethy1thio)sulfonium hexachloroantimonate 34 in the absence of any catalyst or additive in anhydrous DCM, resulted in the formation of methylthio-substituted dihydrobenzofurans 35 in good yields and selectivities (Scheme 12a). The reaction is noteworthy in that both electron-rich and electron-poor o-allylphenols were well tolerated. However, in the case of unsubstituted o-allylphenol, besides the desired 2-



Scheme 11 A plausible mechanism for the reaction in Scheme 10.

RSC Advances Review

Scheme 12 (a) Synthesis of 2-((methylthio)methyl)-2,3-dihydrobenzofurans 35 through intramolecular sulfetherification of alkenols 33 with methyl(bismethylthio)sulfonium hexachloroantimonate 34; (b) the plausible mechanistic pathway for the formation of dihydrobenzofurans 35.

((methylthio)methyl)-substituted dihydrobenzofuran, a small amount of 5-(methylthio)-2-((methylthio)methyl)-2,3dihydrobenzofuran was obtained as a side-product. Intriguingly, the authors nicely controlled the selectivity of this reaction by using different reaction conditions. The formation of dithiolated product was selectively accomplished simply by using a two-fold excess of the sulfonium salt. A reasonable selectivity for the synthesis of the mono-thiolated dihydrobenzofuran 35a was obtained running the reaction at -40 °C. The author also provided the possible mechanism for the formation of benzofuran derivatives 35 (Scheme 12b), in which the thiiranium intermediate A formed via attack of the methylthiolating agent at the double bond of the allylic residue undergoes ring opening through intramolecular nucleophilic attack by the phenolic oxygen at the internal carbon to give regiospecifically the dihydrobenzofuran ring although the possibility of ring closure to a dihydrobenzopyrane ring also exist. Four years later, O'Malley and Cava reported a similar sulfetherification of γ,δ-unsaturated alcohols using dimethyl(methylthio)sulfonium tetrafluoroborate (DMTSF) as the

methylsulfenylation reagent and ${}^{i}Pr_{2}NEt$ as a base in anhydrous acetonitrile solvent. Notably, γ , δ -unsaturated carboxylic acids could also undergo intramolecular cyclofunctionalization reaction under the identical conditions and give the corresponding lactones in good to high yields. This transformation was later reinvestigated by Okuma and colleagues employing dimethyl(methylthio)sulfonium trifluoromethanesulfonate (DMTST) as the sulfenylation agents and good results were observed. 32

In 1987, Brownbridge introduced the use of N-(phenylthio) morpholine as an efficient phenylthiolating agent for intramolecular sulfenyl etherification of alkenols under metal-free conditions. Thus, a library of thiophenol-functionalized five-, six-, and seven-membered cyclic ethers **38** were successfully synthesized by treatment of the corresponding unsaturated alcohols **36** with *N*-(phenylthio)morpholine **37** in the presence of a stoichiometric amount of triflic acid (TfOH) as a promoter in a dry solvent at -20 °C (Scheme 13). However, cyclization to give four-membered ring systems did not take place by this method. Interestingly, when a *cis*-disubstituted alkenol (5-

Scheme 13 Brownbridge's synthesis of thiol-substituted cyclic ethers 38.

Review RSC Advances

Scheme 14 Acid-dependent regioselective sulfetherification of alkenols 39 in the presence of N-(benzylthio)succinimide 40 reported by Shi.

octen-1-ol) subjected to this reaction condition, a single regioand stereo-isomer **38d** was formed, indicated *trans*-addition without any alkene isomerization. Shortly afterwards, the author found that the regio- and stereo-selectivity of this cyclofunctionalization reaction is highly dependent on the substitution patterns of the employed alkenols.³⁴ Benzenesulfenyl chloride was also found to be useful for the cyclization, though few examples are available.³⁵⁻³⁷

Drawing inspiration from these works, in 2011, Shi's group demonstrated an interesting acid-catalyzed regio- and stereoselective sulfetherification of alkenols 39 with the use of N-(benzylthio)succinimide 40, thus providing either the corresponding tetrahydrofurans 41 and tetrahydropyrans 42 depending upon the acid catalyst used (Scheme 14).38 Studies indicated the formation of 5-exo cyclization products with camphorsulfonic acid (CSA) or tosylic acid (TsOH) and 6-endo cyclization products in the presence of triflic acid (TfOH). The results proved that cis-alkenes gave higher 5-exo selectivity as compared to trans-alkenes. The authors ascribed this observation by the steric effect during the cyclization. Studies also showed that when isolated 5-exo products were treated with a catalytic amount of TfOH at room temperature, 6-endo products were formed in high yields. These results clearly indicated that the cyclization route to tetrahydrofurans 41 was under kinetic control, while the formation of tetrahydropyrans 42 was thermodynamically favored.

Concurrently, Denmark and colleagues developed a robust asymmetric sulfetherification of various alkenols using a chiral

BINAM-based selenophosphoramide catalyst 43 and a Brønsted acid (methanesulfonic acid, MsOH) additive.39 A library of conjugated and trans nonconjugated alkenes 44 reacted efficiently with N-phenylsulfenyl-phthalimide 45 in the presence of 10 mol% of 43 to afford sulfenylated tetrahydropyrans 46 in modest to excellent yields and outstanding enantioselectivities along with a small amount of sulfenylated tetrahydrofuran sideproducts (Scheme 15). Notably, when unsubstituted, cis nonconjugated and geminally disubstituted alkenes were subjected to the same reaction conditions, sulfenylated tetrahydrofurans were formed as the main reaction products, thus suggesting that the regioselectivity of this transformation is strongly dependent on the substitution patterns of the employed alkenols. Besides alkenols, unsaturated carboxylic acids could also be elegantly used in this cyclofunctionalization reaction. Moreover, several successful examples of the intermolecular sulfetherification of simple alkenes with methanol also reported under this reaction condition.

In a related investigation, Shi and co-workers reacted 5-substituted-pent-4-en-1-ols 47 with trifluoroethyl benzene-sulfenate 48 in the presence of chiral tartaric acid-based catalyst 49 to selectively provide enantioenriched tetrahydrofurans 50 in good to excellent yields (68–90%) and low to good enantiose-lectivities (31–63% ee) (Scheme 16a).⁴⁰ Although the reaction showed good tolerance to a series of *cis*-alkenols, *trans*-alkenols completely failed to participate in this transformation. Subsequently, Wu and Jiang along with their co-workers demonstrated the synthesis of a diverse range of sulfenylated four-

Scheme 15 Denmark's synthesis of chiral sulfenvlated tetrahydropyrans 45.

Scheme 16 (a) Shi's synthesis of enantioenriched tetrahydrofurans 50; (b) selected examples of the Cu(II)-catalyzed sulfenyl etherification of alkenols 51 with sodium sulfinates 52 reported by Wu and Jiang.

53h, $R = 4 - F - C_6 H_4$; (81%)

53i, R = 1-naphthyl; (85%)

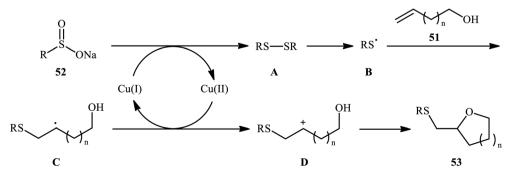
five-, six-, and seven-membered cyclic ether derivatives 53 *via* CuBr₂-catalyzed sulfetherification of the corresponding alkenols 51 employing sodium sulfinates 52 as sulfenylating agents.⁴¹ The reaction was run in DMF at 120 °C, tolerated various aliphatic, benzylic, and (hetero)aromatic sodium sulfinates, and provided the desired sulfenylated O-heterocycles in good to excellent yield. However, the only example of strained four-membered ring product was obtained in medium yield. Some reported examples are shown in Scheme 16b. It should be

53c, n=3; (81%)

53d, n=4; (87%)

mentioned that other simple copper salts such as CuCl, CuBr, CuI, and CuCl₂ were also found to catalyze this sulfenylative cyclization reaction, albeit with reduced efficiencies. On the basis of a series of preliminary control experiments, it was suggested that this sulfetherification reaction starts with the formation of disulfide intermediate \mathbf{A} via Cu-catalyzed dimerization of sodium sulfinate 52, which then undergoes radical cracking to give the sulfur radical \mathbf{B} . Subsequently, this radical adds to the double bond of alkene 51 to form the α -sulfenyl-

53j, R = 4-Me-C₆H₄; (79%)



Scheme 17 Mechanism of the Cu(ii)-catalyzed sulfetherification of alkenols 51 with sodium sulfinates 52.

Review **RSC Advances**

Scheme 18 Nal-catalyzed sulfetherification of 2-allylphenol 54 with thiosulfates 55

alkyl radical C that, after a single-electron oxidation converts to the carbocation D. Finally, the internal nucleophilic trapping of the newly formed intermediate D affords the desired product 53 (Scheme 17).

In 2017, Zhang, Yan, and Lin studied the possibility of synthesizing sulfenylated 2,3-dihydrobenzofurans through the intramolecular sulfetherification of 2-allylphenol 54 with environmentally friendly thiosulfates 55.42 To determine the best conditions, they meticulously probed the activities of different iodine-based catalysts (e.g., I2, NaI, TBAI, NH4I) and oxidants (e.g., H₂O₂, DMSO, TBHP, Cu(OAc)₂, K₂S₂O₈) in the sulfenyl etherification of 2-allylphenol with sodium S-benzyl sulfothioate in MeCN, as a model reaction. The optimal system was recognized with the used of 20 mol% NaI and 2 equiv. of DMSO at 100 °C. Under the optimized conditions, 2-allylphenol 54 was reacted with various aromatic, aliphatic, and benzylic thiosulfates 55 to provide the corresponding 2-(thiomethyl)-2,3dihydrobenzofurans 56 in good to excellent yields within 3 h (Scheme 18). The authors have also examined pent-4-en-1-ol in place of 2-allylphenol to give the respective tetrahydrofuran in good yield. Furthermore, three component reaction between alkenes, acetic acid, and thiosulfates also successfully implemented under the identical conditions to provide the desired β acetoxy sulfides in good yields.

Along this line, recently, Gao et al. found that a combination of dimethyl sulfoxide (DMSO) and oxalyl chloride [(COCl)₂] is a suitable reagent for sulfenyletherification of unsaturated alcohols under catalyst- and additive-free conditions. 43 Methanesulfenyl chloride (MeSCl) is assumed to be the compound responsible for the sulfenyletherification, which is generated by the reaction of DMSO and (COCl)2. Various unsaturated alcohols including 3, 4, and 5-alkenols were all compatible by this reaction, thus indicating its broad applicability. However, cis-3alkenols 57 cannot be converted to cyclic ethers due to the effect of steric bulk in the intermediates. In these cases, instead of cyclic ethers, seven-membered cyclic acetals 58 with cis configurations were generated as the sole reaction products (Scheme 19a). According to the authors proposed mechanism (Scheme 19b), this transformation began with the addition of methanechloride to the double bond of cis-3-alkenol 57 to achieve cisthiiranium ion intermediate A. Then, the oxygen of carbonyl group of formaldehyde, generated in situ during the formation of methanesulfenyl chloride, was attached at the less substituted carbon atom of thiiranium ion to form carbocation intermediate B. Finally, intramolecular cyclization of intermediate B led to the observed seven-membered cyclic acetal 58.

Conclusion

Vicinal difunctionalization of alkenes is an attractive and efficient way to incorporation of two new adjacent functional groups onto a carbon-carbon bond, producing complicated

Scheme 19 (a) Gao's synthesis of seven-membered cyclic acetals 58; (b) plausible reaction mechanism for the formation of seven-membered cyclic acetals 58

molecular scaffolds in one step. In this family of reactions, the direct alkoxysulfenylation of alkenes with alcohols and appropriate sulfenylating agents has been attracted considerable attention as an ideal strategy for the preparation of β -alkoxy sulfide derivatives, which serve as versatile building blocks in chemical synthesis. As illustrated, not only intermolecular but also intramolecular version of this transformation using alkenols as both the C–C double bond and hydroxy sources have been extensively investigated. Although several common sulfenylating agents have been successfully applied in this difunctionalization reaction, the scope of alcohols is mainly restricted to the aliphatic alcohols. Additionally, the scope of alkenes is largely limited to styrene derivatives. Therefore, of course,

further investigations and improvements are still needed that

Conflicts of interest

this research field matures.

There are no conflicts to declare.

References

RSC Advances

- (a) M. Feng, B. Tang, S. H. Liang and X. Jiang, Curr. Top. Med. Chem., 2016, 16, 1200-1216; (b) X. Lin, Z. Li, B. Liang, H. Zhai, W. Cai, J. Nan and A. Wang, Water res, 2019, 162, 236-245; (c) X. Li, Sci. Total environ., 2021, 765, 144497; (d) X. Wang, et al., Green Chem., 2020, 22, 6157-6169; (e) H. Wang, J. Cui, Y. Zhao, Z. Li and J. Wang, Green Chem., 2021, 23, 405-411; (f) Z. Li, et al., Angew. Chem., Int. Ed., 2021, 60, 3928-3933; (g) P. Dong, T. Zhang, H. Xiang, X. Xu, Y. Lv, Y. Wang and C. Lu, J. Mater. Chem. B, 2021, 9, 958-968; (h) Z. Wang, T. Zhang, L. Pi, H. Xiang, P. Dong, C. Lu and T. Jin, Biointerfaces, 2021, 198, 111480.
- 2 (a) K. A. Scott and J. T. Njardarson, Top. Curr. Chem., 2018, 376, 5; (b) L. Zhang, et al., J. Environ. Sci., 2020, 91, 212–221; (c) X. Wang, P. Gao, Y. Liu, H. Li and F. Lu, Curr. Bioinform., 2020, 15, 493–502; (d) Q. Wang, et al., Bioresour. Technol., 2021, DOI: 10.1016/j.biortech.2021.125120; (e) S. Sun, L. Xu, Q. Zou, G. Wang and J. Gorodkin, Bioinformatics, 2021, 37, 1319–1321.
- 3 (a) P. Devendar and G. F. Yang, Top. Curr. Chem., 2017, 375,
 82; (b) M. Niu, Y. Lin and Q. Zou, Plant Mol. Biol., 2021, 105,
 483-495; (c) H. Wang, et al., ACS Appl. Mater. Interfaces, 2021,
 13, 25918-25925; (d) Q. Pan, et al., Angew. Chem., Int. Ed.,
 2021, 60, 11835-11840.
- 4 (a) L. P. Yang and S. J. Keam, *Drugs*, 2009, **69**, 919–942; (b) C. M. Rayner, in *Organosulfur Chemistry: Synthetic Aspects*, ed. P. Page, Academic Press, London, 1995, p. 89.
- 5 W. E. Doering and K. C. Schreiber, *J. Am. Chem. Soc.*, 1955, 77, 514–520.
- 6 T. Takeda, H. Furukawa, M. Fujimori, K. Suzuki and T. Fujiwara, *Bull. Chem. Soc. Jpn.*, 1863, 57, 1863–1869.
- 7 Selected reviews: (a) F. A. H. Nasab, L. Z. Fekri, A. Monfared,
 A. Hosseinian and E. Vessally, RSC Adv., 2018, 8, 18456–18469; (b) A. Hosseinian, S. Ahmadi, F. A. H. Nasab,
 R. Mohammadi and E. Vessally, Top. Curr. Chem., 2018,
 376, 1–32; (c) M. Hamzehloo, A. Hosseinian,

- S. Ebrahimiasl, A. Monfared and E. Vessally, *J. Fluorine Chem.*, 2019, 224, 52–60.
- 8 Z. Liu, A. Ebadi, M. Toughani, N. Mert and E. Vessally, *RSC Adv.*, 2020, **10**, 37299–37313.
- 9 Selected reviews: (a) A. Bakhtiary, M. R. P. Heravi, A. Hassanpour, I. Amini and E. Vessally, RSC Adv., 2020, 11, 470–483; (b) M. R. J. Sarvestani, N. Mert and E. Vessally, J. Chem. Lett., 2020, 1, 93–102; (c) L. Sreerama, E. Vessally and F. Behmagham, J. Chem. Lett., 2020, 1, 9–18; (d) L. Sreerama, E. Vessally and F. Behmagham, J. Chem. Lett., 2020, 1, 25–31; (e) E. A. Mahmood, B. Azizi and S. Majedi, Chem. Rev. Lett., 2020, 3, 2–8; (f) N. Salehi and B. Azizi, J. Chem. Lett., 2021, 2, 2–8; (g) D. Tayde and M. Lande, Chem. Rev. Lett., 2021, 4, 30–36; (h) M. Daghagheleh, M. Vali, Z. Rahmani, S. Sarhandi and E. Vessally, Chem. Rev. Lett., 2018, 1, 23–30.
- 10 B. Azizi, M. R. P. Heravi, Z. Hossaini, A. Ebadi and E. Vessally, *RSC Adv.*, 2021, **11**, 13138–13151.
- 11 X. Wang, W. Ping, A. G. Ebadi, S. Majedi, Z. Hossaini and M. Toughani, *J. CO2 Util.*, 2021, 50, 101592, DOI: 10.1016/ j.jcou.2021.101592.
- 12 X. Ma, Z. Kexin, W. Yonggang, A. G. Ebadi and M. Toughani, *Iran. J. Chem. Chem. Eng.*, 2021, DOI: 10.30492/IJCCE.2021.529010.4694.
- 13 A. Hassanpour, E. Ghavidelaghdam, A. G. Ebadi, M. R. P. Heravi and E. Vessally, *RSC Adv.*, 2021, **11**, 22305–22316.
- 14 Z. Hossaini, E. A. Mahmood, M. R. P. Heravi, A. G. Ebadi and E. Vessally, *RSC Adv.*, 2021, **11**, 21651–21665.
- 15 S. Ahmadi, A. Hosseinian, P. D. Kheirollahi Nezhad, A. Monfared and E. Vessally, *Iran. J. Chem. Chem. Eng.*, 2019, 38, 1–19.
- 16 E. Vessally, S. Mohammadi, M. Abdoli, A. Hosseinian and P. Ojaghloo, *Iran. J. Chem. Chem. Eng.*, 2020, 39, 11–19.
- 17 Y. Ito and T. Ogawa, Tetrahedron Lett., 1987, 28, 2723-2726.
- 18 S. Ramesh and R. W. Franck, *J. Chem. Soc., Chem. Commun.*, 1989, 960–962.
- 19 F. L. Yang, F. X. Wang, T. T. Wang, Y. J. Wang and S. K. Tian, *Chem. Commun.*, 2014, **50**, 2111–2113.
- 20 A. A. Vieira, J. B. Azeredo, M. Godoi, C. Santi, E. N. da Silva Junior and A. L. Braga, *J. Org. Chem.*, 2015, **80**, 2120–2127.
- 21 H. Ruan, L. G. Meng, L. Zhu and L. Wang, *Adv. Synth. Catal.*, 2019, **361**, 3217–3222.
- 22 J. Yu, C. Gao, Z. Song, H. Yang and H. Fu, *Org. Biomol. Chem.*, 2015, 13, 4846–4850.
- 23 Y. Liang and X. Zhao, ACS Catal., 2019, 9, 6896-6902.
- 24 X. Gao, X. Pan, J. Gao, H. Jiang, G. Yuan and Y. Li, *Org. Lett.*, 2015, 17, 1038–1041.
- 25 Y. Liu, Y. Gao, Z. Wang, J. Dong, R. Ding, B. Sun and H. Tian, *Synth. Commun.*, 2019, **49**, 2662–2670.
- 26 D. Wang, R. Zhang, S. Lin, Z. Yan and S. Guo, *Synlett*, 2016, 27, 2003–2008.
- 27 D. Wang, R. Zhang, W. Ning, Z. Yan and S. Lin, *Org. Biomol. Chem.*, 2016, **14**, 5136–5140.
- 28 Y. Yuan, Y. Chen, S. Tang, Z. Huang and A. Lei, *Sci. Adv.*, 2018, 4, eaat5312.

Review

29 (a) H. T. Huang, T. C Lacy, B. Błachut, G. X. Ortiz Jr and Q. Wang, Org. Lett., 2013, 15, 1818–1821; (b) N. Liu, H. Y. Wang, W. Zhang, Z. H. Jia, I. A. Guzei, H. D. Xu and W. Tang, Chirality, 2013, 25, 805–809; (c) X. F. Xia, S. L. Zhu, J. B. Liu, D. Wang and Y. M. Liang, J. Org. Chem., 2016, 81, 12482–12488; (d) W. Wei, L. Liao, T. Qin and X. Zhao, Org. Lett., 2019, 21, 7846–7850; (e) W. Huang, C. Xu, J. Yu and M. Wang, J. Org. Chem., 2021, 86, 1987–1999.

- 30 G. Capozzi, V. Lucchini, F. Marcuzzi and G. Modena, *J. Chem. Soc. Perkin Trans.* 1, 1981, 3106–3110.
- 31 G. J. O'Malley and M. P. Cava, *Tetrahedron Lett.*, 1985, 26, 6159–6162.
- 32 K. Okuma, T. Yasuda, I. Takeshita, K. Shioji and Y. Yokomori, *Tetrahedron*, 2007, **63**, 8250–8254.
- 33 P. Brownbridge, J. Chem. Soc., Chem. Commun., 1987, 1280-1281.
- 34 P. L. López-Tudanca, K. Jones and P. Brownbridge, *Tetrahedron Lett.*, 1991, 32, 2261–2264.

- 35 S. M. Tuladhar and A. G. Fallis, *Can. J. Chem.*, 1987, **65**, 1833–1837.
- 36 S. M. Tuladhar and A. G. Fallis, *Tetrahedron Lett.*, 1987, 28, 523–526.
- 37 K. Hegemann, B. Wibbeling and G. Haufe, *J. Prakt. Chem. Chem.*, 1998, **340**, 455–458.
- 38 H. Wang, D. Huang, D. Cheng, L. Li and Y. Shi, *Org. Lett.*, 2011, **13**, 1650–1653.
- 39 S. E. Denmark, D. J. Kornfilt and T. Vogler, *J. Am. Chem. Soc.*, 2011, **133**, 15308–15311.
- 40 H. Guan, H. Wang, D. Huang and Y. Shi, *Tetrahedron*, 2012, **68**, 2728–2735.
- 41 Y. Gao, Y. Gao, X. Tang, J. Peng, M. Hu, W. Wu and H. Jiang, *Org. Lett.*, 2016, **18**, 1158–1161.
- 42 R. Zhang, Z. Yan and S. Lin, Synlett, 2018, 29, 336-339.
- 43 Y. Gao, S. Cheng, T. Zhang, R. Ding, Y. Liu, B. Sun and H. Tian, *Synth. Commun.*, 2018, **48**, 2773–2781.