RSC Advances



View Article Online

View Journal | View Issue

PAPER

Check for updates

Cite this: RSC Adv., 2024, 14, 1626

Rational design of galactopyranoside-substituted N-heterocyclic carbene palladium(II) complexes. Stable and efficient catalyst for C-C coupling in aqueous media[†]

Ariana W. Hobsteter, Marcos J. Lo Fiego 📴 🛨 and Gustavo F. Silbestri 匝 🛨

Following a rational design, three novel palladium(II) complexes bearing galactopyranoside-based Nheterocyclic carbene ligands have been synthesized via transmetalation of the corresponding Ag(I) complexes. Palladium(II) complexes have been characterized by NMR, FT-IR and elemental analysis. Catalytic studies, using the Stille and Suzuki-Miyaura cross-coupling reactions as model C-C coupling, reveal that the complexes are active and reusable. The best results in terms of TON values were achieved in aqueous medium using either the in situ deacetylation of the catalyst or the previously deacetylated catalyst. The catalytic condition using in situ deacetylation was more efficient because it avoids an additional deprotection step.

Received 23rd November 2023 Accepted 20th December 2023

DOI: 10.1039/d3ra08031e

rsc.li/rsc-advances

Introduction 1.

Carbohydrates and their derivatives are important biomolecules with essential physiological functions, e.g., energy production and storage, structural integrity, and biological recognition processes.¹ Incorporating glycan units into the N-heterocyclic carbene (NHC) backbone provides ligands with some unique properties including hydrophilicity, chirality, and biocompatibility.² In addition, their metal complex derivatives are notably attractive as water-soluble catalysts.2b,d,3 However, a limited number of sugar-incorporated NHC complexes with different transition metals have been reported in recent years, holding a variety of bonds between the NHC core and the carbohydrate unit, using generally D-glucose as a representative sugar.⁴ Sugarincorporated NHC complex catalysts are promising for their low cost and the possibility of replacing organic reaction media with aqueous media in catalysis. The aqueous medium allows easy separation of organic products and their reuse, as well as replacing volatile and flammable organic solvents. Enlargement of these catalysts has been an approach toward environmentally friendly chemical processes.5

Palladium-catalyzed cross-coupling reactions are significant methods for carbon-carbon and carbon-heteroatom bond formation. For more than 40 years, the Stille reaction has

1 Member of CONICET.

proven to be an accessible and efficient method for organic synthesis.6 The main advantages include the stability and functional group tolerance of stannanes and the broad reaction scope of aryl halides. Therefore, this reaction has increased interest in pharmaceutical and fine chemical industries.7 Stille coupling reactions take place in organic solvents and are usually catalyzed homogeneously. Therefore, it is difficult to recover the expensive catalyst from the reaction mixture, leading to waste. Development of a recyclable and reusable catalyst system is valuable in green chemistry terms and practical application. Several strategies have developed involving the use of supported palladium complexes. Besides, implementing green solvents such as water simplifies catalyst separation by creating a biphasic reaction mixture.8 In 1990, Casalnuovo et al., reported the Suzuki reaction between aryl halides and boron reagents in water.9 This reaction has been crucial in the advancements of aqueous phase cross-coupling reactions.10 As a consequence, numerous catalysts capable of promoting Suzuki coupling under mild conditions in pure water or in combination with co-solvents are currently known.11

Regarding carbohydrate-based Pd-NHC, in 2007 Glorius et al.,4b reported the synthesis and characterization of the first $Pd(\pi)$ -(NHC)₂ complex starting from α -D-glucopyranosyl bromide and mesityl imidazole via Ag(1)-(NHC)2 complex. Later, Lin et al.4e prepared three different Pd-NHC complexes based on C6-substituted glucopyranose through a five-step sequential approach. The debenzoylated complexes were active and reusable for three cycles in a Suzuki-Miyaura type reaction, in water at 100 °C. On the other hand, Nishioka et al.12 reported the first carbohydrate-based C-C-N pincer-type Pd-NHC complexes via a Click type reaction. Moreover, the same group synthesized

INQUISUR, Departamento de Química, Universidad Nacional del Sur (UNS)-CONICET, Av. Alem 1253, B8000CPB Bahía Blanca, Argentina. E-mail: ariana.hobsteter@uns.edu.ar; marcos.lofiego@uns.edu.ar; gsilbestri@uns.edu.ar

[†] Electronic supplementary information (ESI) available: ¹H, ¹³C NMR, 2D-HSQC and FTIR spectra for compounds 3a-c and 4a. See DOI: https://doi.org/10.1039/d3ra08031e

Paper

a series of similar complexes by changing the terminal alkyl groups (methyl, isopropyl, benzyl, and p-glucopyranosyl) in the NHC moiety.3b All complexes were investigated as catalysts in aqueous Suzuki-Miyaura reactions, using K₂CO₃ to remove the acetyl groups which improved both solubility and yield. Finally, the same group reported the synthesis of complexes Pd-[bis-NHC-(CH₂)₂]Cl₂ and Pd-[bis-NHC-(CH₂)₃]Cl₂ and their catalytic ability in water.13 These complexes exhibited a moderate catalytic activity, decomposing after three uses. The yields improved with the addition of tetrabutylammonium bromide, enhancing the solubility of the aryl halide. Recently, Zhou et al.3c synthesized and fully characterized glucopyranoside-functionalized Nheterocyclic carbenes based pyridine-enhanced precatalyst preparation, stabilization and initiation (PEPPSI) type palladium(II) complexes and their catalytic activity in Suzuki reaction. The synthesis involves three steps starting from D-glucose to obtain the NHC precursors. They found that a less flexible and bulkier substituent around the palladium metal probably contributed to the formation of isomers mixture. All complexes show good catalytic activity and recyclability in the Suzuki-Miyaura reaction carried out in a solvent mixture of EtOH/H2O. Furthermore, the same group reported the synthesis of four Pd-NHC PEPPSI complexes that contain glucose and different alkyl chains (C_n, with n = 1, 3, 8 and 16).^{3d} The catalyst with the longest alkyl chain proved to be the most efficient in the Suzuki-Miyaura transformation.

Inspired by our previous work on the synthesis and catalytic evaluation of galactopyranoside-incorporated Au(1)–NHC complexes,¹⁴ we performed a rational design of analogous Pd(II)–PEPPSI type precatalyst complexes. The new targets were based on D-galactopyranose due to the commercial availability of its precursors and their almost unexplored application in this topic. On the other hand, the substituents on the imidazole nitrogen will allow us to understand correlations between complex structures and catalyst activities. The complexes were fully characterized and evaluated as catalysts in Stille and Suzuki–Miyaura cross-coupling reactions in aqueous medium with excellent results.

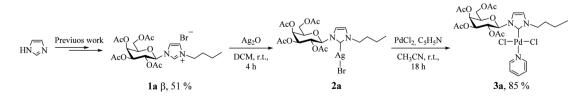
2. Results and discussion

According to our recent report,¹⁴ we carried out the synthesis of the imidazolium salt **1a** from imidazole, in 51% yield as pure β anomer. Subsequently, we adapted the synthetic strategies reported by Lin *et al.*, to synthesize palladium(II) complex **3a** using **2a** as NHC transfer agents.^{4e} This method employed PdCl₂ as the metal precursor and incorporated stoichiometric amounts of pyridine as the fourth coordinating ligand (Scheme 1; see Experimental section for details).

It is noteworthy to mention that, Lee et al.¹⁵ reported the exclusive formation of PdCl₂Py₂ using PdCl₂ as palladium source by attempting to synthesize palladium(II) complexes using imidazolium salts as precursors and pyridine as both base and solvent. Nevertheless, in our optimized reaction conditions, we obtained PdCl₂Py₂ as a byproduct. All the efforts to prevent its formation by modifying reaction variables including temperature and stoichiometry did not produce favorable results. However, it was successfully separated by column chromatography (hexane : ethyl acetate 1:1). Another aspect to highlight is that the reaction was carried out at room temperature, while the literature suggests 80 or 100 °C.3c,d Besides, under the employed reaction conditions formation of biscarbene complex [Pd(II)-(NHC)2] was not detected. Palladiu $m(\pi)$ -carbene complex 3a was fully characterized by ¹H, ¹³C NMR, and 2D-HSQC, FT-IR spectroscopy and elemental analysis (see Experimental section for details). The ¹H NMR data unambiguously confirmed the metal coordination by the disappearance of the proton signal of the imidazole ligand (singlet at δ 10.57 ppm). In addition, the ¹³C NMR spectra display the characteristic signal of the carbene carbon bound to palladium with value of 151.5 ppm,16 shifted to higher ppm, relative to the starting salts (136.8 ppm). Complex 3a was found to be stable at air and can be stored for prolonged periods.

In order to study the catalytic activity of complex **3a**, we assessed the Stille cross-coupling reaction in both organic solvents and aqueous medium. Table 1 summarizes the main results obtained.

We initiated the study by performing a cross-coupling reaction between (p-methylphenyl)tributylstannane and bromobenzene as a model system. The transformation was conducted in toluene at 80 °C with addition of 2.0 mol% of catalyst. Under these reaction conditions, the desired product was achieved after 18 h in 27% yield (Table 1, entry 1). A second experiment carried out in DMF, a polar solvent suitable for both reagents and catalyst, significantly increased the yield of the reaction to 63% (entry 2). However, a 48-hours reaction did not cause any change in performance (entry 3). Likewise, raising the temperature did not enhance the reaction; instead, it resulted in a decline in the catalytic efficacy (entry 4). Next, we continued the study using DMF/H₂O (1:5) mixture as solvent, at 80 °C. Water was added to the reaction medium for its environmental benefits as well as for its role to facilitate the separation of compounds that are insoluble in water. In these conditions the reaction yield significantly reduced to 36%, probably due to the low catalyst solubility (entry 5). To improve the solubility of the complex in water, we conducted an experiment by adding K₂CO₃ to achieve *in situ* deacetylation of the carbohydrate unit.



Scheme 1 Procedure for synthesis of Pd(II)-NHC complex 3a.

Entry

1

2 3^d 4

5^e 6^e 7 8^e

Table 1 Initial study of Stille cross-coupling reaction^a

$H_{3}C \xrightarrow{\text{SnBu}_{3}} F \xrightarrow{\text{IPd]} (2 \text{ mol}\%)} CH_{3}$					
Complex	Solvent (1.5 mL)	Additive	Temp (°C)	$\operatorname{Yield}^{b,c}(\%)$	
3a	Toluene	_	80	27	
3a	DMF		80	63	
3a	DMF		80	69	
3a	DMF		100	60	
3a	DMF/H ₂ O	—	80	36	
3a	DMF/H ₂ O	K_2CO_3	80	85^{f}	
3a	H_2O	K ₂ CO ₃	80	38	
4a	DMF/H ₂ O	_	80	87^g	
4a	H_2O	—	80	30	

^{*a*} Relation ArSn/PhBr 1 : 1.2. ^{*b*} Determinated by GC, with an external standard. ^{*c*} Homo-coupling product <10–15%. ^{*d*} 48 h. ^{*e*} DMF/H₂O = 1 : 5. ^{*f*} TON = 43. ^{*g*} TON = 44.

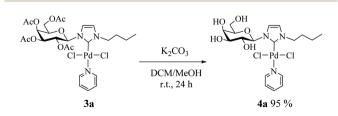
Interestingly, the conversion rate was quantitative (entry 6). Additionally, after a second catalytic cycle, we verified that the catalyst remained active, although its activity decreased significantly to 19% yield (see Experimental section for details of catalyst reuse process).

A similar reaction as in entry 6 using pure water gave the same result as the base-free reaction, indicating that the reactants are insoluble in these conditions (entry 7).

Consequently, we decided to isolate the deacetylated complex (4a) and evaluate it as a catalyst. To perform the deacetylation step, the complex 3a was dissolved in DCM/MeOH and K_2CO_3 was added.¹⁷ The reaction mixture was stirred at room temperature for 24 h and after removing the solvent the deacetylated complex was obtained as a yellow solid (Scheme 2, see Experimental section for details). Complex 4a was characterized by NMR noting the disappearance of signals corresponding to acetyl groups.¹⁸

The catalytic evaluation of **4a**, was carried out employing the conditions described in entry 5. This reaction using **4a** yielded similar results to those obtained through the *in situ* deprotection conditions (Table 1, compare entries 6 and 8). However, as can be seen in entry 9, the yield decreased significantly when the reaction was performed in pure water, similar to the observations in entry 7.

Following a rational design, our main goal was to evaluate the impact of substituents on the imidazole nitrogen in Pd(II)– NHC complexes in terms of stability and catalytic activity. Based on the previously reported bulky imidazolium salts,¹⁴ we



Scheme 2 Procedure for preparation of deacetylated Pd(n)-NHC complex 4a.

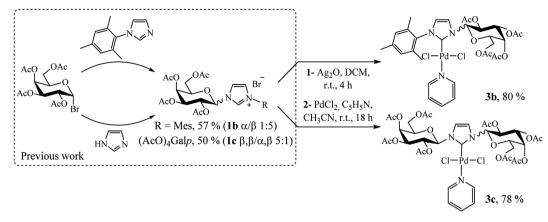
synthesized two novel compounds following a similar procedure employed for complex **3a** (Scheme 3, see Experimental section).

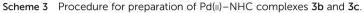
The relevant results for 3b and 3c complexes as catalysts in the Stille cross-coupling reaction with K₂CO₃, in DMF/H₂O, at 80 °C are summarized in Table 2. As can be seen, the catalytic activity of both complexes is similar in terms of TON values or CG yield, with a slightly higher activity for complex 3c (entries 1 and 2). Even in an experiment with a reduced loading of 3c (1.0 mol%) no significant changes were observed (entry 3). In contrast, a decrease in catalytic activity was observed with the addition of 0.2 mol% of 3c. However, it is important to highlight that the turnover number increased more than 7 times compared with 2 mol% and more than 3 times compared with 1 mol% (entry 4). In comparison, commercial PdCl₂ and mixed $PdCl_2/1c$ (1:1) catalyst with 1.0 mol% loading provided 2% and 6% yields, respectively (entries 5 and 6). Furthermore, when $PdCl_2/1c/C_5H_5N(1:1:1)$ was added, 13% was obtained (entry 7).

All complexes were stable, but since that **3c** showed better performance, we decided to study the reactivity of a set of arylstannanes and aryl bromides with different steric and electronic demands (Table 3).

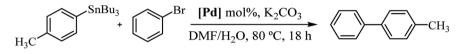
As shown in Table 3, the catalyst was found to be active and efficient with all selected reactant pairs. In general, no significant correlations were found between the electronic and steric effects of substituents on the arylstannane and the outcome of the reactions. Nevertheless, the highest yields are achieved when electron-donating groups are present in the haloarene. This study represents the first report of carbohydratecontaining Pd–NHC catalysts in the Stille reaction.

Recognizing the prominence of Suzuki–Miyaura type reactions in forming C–C bonds and their efficiency in an aqueous medium, we aimed to evaluated our catalyst in such transformations. To achieve this, we have replaced the arylstannane with boronic acid and conducted the Suzuki–Miyaura reaction study using complex **3c** (Table 4).¹⁹









Entry	Catalyst (mol%)	TON	$\operatorname{Yield}^{b,c}(\%)$
1	3b (2.0)	43	86
2	3c (2.0)	45	90
3	3c (1.0)	87	87
4	3c(0.2)	315	63
5	$PdCl_2$ (1.0)		2
6	$PdCl_2/1c$ (1.0, 1:1)		6
7	$PdCl_2/1c/C_5H_5N(1.0, 1:1:1)$		13

^{*a*} Relation ArSn/PhBr 1 : 1.2; DMF/H₂O (1 : 5). ^{*b*} Determinated by GC, with an external standard. ^{*c*} Homo-coupling product <10–15%.

As shown in Table 4, the cross-coupling product was obtained in a 73% yield in pure water (TON = 73). A similar result was found with the tin derivative in DMF/H_2O (compare

Table 3 Stille reaction catalyzed by 3c⁴

		(1 mol%) MF/H ₂ O, _{3,} 80 °C, 18 h	∑ → ¬¬×
Entry	Z	Y	$\mathrm{Yield}^{b,c}\left(\%\right)$
1	<i>m</i> -CH ₃	Н	84
2	<i>m</i> -Cl	Н	68
3	o-OCH ₃	Н	70
4	<i>m</i> -OCH ₃	Н	64
5	p-OCH ₃	Н	77
6	Н	<i>m</i> -CH ₃	82
7	Н	o-OCH ₃	76
8	Н	<i>m</i> -OCH ₃	85
9	Н	p-OCH ₃	89
10	Н	p-CN	77

^{*a*} Relation ArSn/PhBr 1:1.2; DMF/H₂O (1:5). ^{*b*} Determinated by GC, with an external standard. ^{*c*} Homo-coupling product <10–15%.

with Table 3, entry 5, TON = 77). Notably, when the reaction was carried out in DMF/H₂O, the yield increased to 87% (TON = 87), possibly due to the improved solubility of bromobenzene in the reaction mixture. Additionally, after a second catalytic cycle, we verified that the catalyst remained active without a significant loss of activity (72% yield). The most important advantage lies on the recyclability and reuse of 3c being reused up to two times in our reaction scale. However, on a larger scale probably it can be reused multiple times. Similar to the reaction carried out with an arylstannane, decreasing the catalyst loading to 0.2 mol% increased the turnover number by more than 3 times (compare entry 3 with entry 4 in Table 2). Complex 3c showed moderate catalytic activity in the Suzuki-Miyaura reaction compared to similar carbohydrate-containing Pd-NHC catalysts tested under similar conditions.3c,d

3. Experimental section

General procedures

The solvents were distilled, dried and stored according to standard procedures.²⁰ Unless otherwise stated, reagents were obtained from commercial sources and were used as received. The imidazolium

	$H_{3}CO \xrightarrow{B(OH)_{2}} * \bigcup \xrightarrow{Br} \xrightarrow{3c \pmod{0}, K_{2}CO_{3}} \xrightarrow{POCH_{3}} OCH_{3}$				
Entry	3c (mol%)	Solvent	TON	Yield ^{b,c} (%)	
1	1.0	H ₂ O	73	73	
	1.0	DMF/H ₂ O	87	87	
2					

salts were synthesized according to our previously reported method.¹⁴ ¹H, ¹³C NMR, and 2D-HSQC spectra were recorded with a Bruker Advance 300 spectrometer. Chemical shifts (δ) are reported in ppm with the residual solvent resonance signal: δ H/C 7.27 : 77.2 for CDCl₃; and δ H 4.79 for D₂O. Melting points were determined on a Reichert–Kofler hot-stage microscope and were uncorrected. Microanalytical data were obtained using an Exeter Analytical Inc. CE-440 microanalyzer. Infrared spectra were collected on an FTIR spectrometer Nicolet Nexus-470. Stille coupling and Suzuki-Miyaura reactions mixture were analyzed by gas–liquid chromatography using a Shimadzu GC-14B instrument equipped with a flame-ionization detector and a HP-5MS column (30 m × 0.25 mm) × 0.25 mm), using nitrogen as carrier gas. Mass spectra (EI) were obtained at 70 eV on a Hewlett Packard HP-5890 GC/MS instrument equipped with a HP-5972 selective mass detector.

General procedure for the synthesis of galactopyranosidesubstituted-NHC palladium(II) complexes (3a-c)

In a 25 mL round-bottom flask, equipped with a nitrogen inlet, was prepared a solution of [Ag(I)-NHC-Br], from the imidazolium salt (0.4 mmol) and silver oxide (0.2 mmol), in dry DCM (4 mL). The reaction mixture was stirred at room temperature for 4 h in dark. The solution was filtered through a pad of Celite and the solvent was removed in vacuum. Then, a [Ag(I)-NHC-Br] solution in 1 mL acetonitrile under N₂, PdCl₂ (0.4 mmol) and pyridine (0.4 mmol) was added and the mixture was stirred at room temperature. After 18 h, the solution was filtered through a pad of Celite and the solvent was removed in vacuum. The palladium complex was purified by column chromatography (hexane/ethyl acetate 1:1).

1-Butyl-3-(2,3,4,6-tetra-O-acetyl-β-D-galactopyranosyl) imidazol-2-ylidene palladium(II) pyridine dichloro (3a)

Pale yellow solid, 85% yield; mp 82–84 °C; $R_{\rm f} = 0.50$ (hexane/ethyl acetate 4 : 6). ¹H NMR (300 MHz, CDCl₃) δ 8.98 (d, J = 4.9 Hz, 2H, H_{Py}); 7.78 (t, J = 8.4 Hz, 1H, H_{Py}); 7.36 (t, 2H, H_{Py}); 7.23 (d, J = 2.2 Hz, 1H, H4_{Imi}); 6.96 (d, J = 2.1 Hz, 1H, H5_{Imi}); 6.77 (d, J = 9.2 Hz, 1H, H1β); 5.63–5.48 (m, 2H, H4,2β); 5.41 (dd, J = 10.3, 3.3 Hz, 1H, H3β); 4.87–4.64 (m, 1H, NCH₂); 4.38–4.16 (m, 3H, H5,6β, NCH₂); 4.09 (dd, J = 10.6, 6.3 Hz, 1H, H6β); 2.19 (s, 3H, CH₃CO); 2.05 (s, 3H, CH₃CO); 2.02 (s, 3H, CH₃CO); 2.00 (s, 5H, CH₃CO, NCH₂CH₂); 1.48 (q, J = 7.4 Hz, 2H, CH₂CH₃); 1.01 (t, J = 7.3 Hz, 3H, CH₃). ¹³C NMR

(75 MHz, CDCl₃) δ 170.6 (CO); 170.4 (CO); 170.1 (CO); 169.9 (CO); 152.6 (C2_{Imi}); 151.5 (CH_{Py}); 138.3 (CH_{Py}); 124.6 (CH_{Py}); 122.5 (C5_{Imi}); 119.5 (C4_{Imi}); 86.9 (C1); 73.8 (C5); 71.3 (C3); 67.8 (C2); 67.3 (C4); 61.1 (C6); 51.2 (NCH₂); 32.5 (NCH₂CH₂); 21.2 (CH₃CO); 20.8 (CH₃CO); 20.8 (CH₃CO); 20.6 (CH₃CO); 20.0 (*C*H₂CH₃); 13.8 (CH₃). FTIR (neat): 3053.8; 2985.6; 2962.1; 2929.4; 1751.4; 1605.6; 1444.8; 1429.6; 1370.3; 1260.6; 1227.6; 1090.2; 1065.2; 921.7; 896.4; 749.9; 700.7. Elemental analysis calcd for C₂₆H₃₅Cl₂N₃O₉Pd: C 43.93, H 4.96, N 5.91; found C 43.79, H 4.87, N 5.57.

1-Mesityl-3-(2,3,4,6-tetra-O-acetyl-β-D-galactopyranosyl) imidazol-2-ylidene palladium(π) pyridine dichloro (3b)

Yellow solid, 80% yield; mp 122–124 °C; $R_{\rm f} = 0.62$ (hexane/ethyl acetate 4:6). ¹H NMR (300 MHz, CDCl₃) δ 8.77 (d, J = 5.0 Hz, 2H, H_{Pv} ; 7.68 (t, J = 7.6 Hz, 1H, H_{Pv}), 7.44 (d, J = 1.9 Hz, 1H, $H4_{Imi}$); 7.28–7.21 (m, 2H, H_{Pv}); 7.03 (s, 1H, H_{Ar}); 6.98 (d, J = 9.2 Hz, 1H, H1 β); 6.95 (s, 1H, H_{Ar}); 6.90 (d, J = 2.0 Hz, 1H, H5_{Imi}); 5.67–5.53 (m, 2H, H4,2 β); 5.47 (dd, J = 10.3, 3.2 Hz, 1H, H3 β); 4.43–4.08 (m, 3H, H5,6β); 2.38 (s, 3H, CH_{3Ar}), 2.34 (s, 3H, CH₃CO), 2.22 (s, 3H, CH₃CO), 2.12 (s, 3H, CH₃CO), 2.07 (s, 3H, CH₃CO), 2.04 (s, 3H, CH_{3Ar}), 2.03 (s, 3H, CH_{3Ar}). ¹³C NMR (75 MHz, CDCl₃) δ 170.6 (CO); 170.5 (CO); 170.2 (CO); 169.9 (CO); 154.3 (C2_{Imi}); 151.6 (CH_{Pv}); 139.4 (CAr); 138.3 (CHPv); 136.3 (CAr); 135.9 (CAr); 134.8 (CHAr); 129.3 (CH_{Ar}); 125.2 (C5_{Imi}); 124.4 (CH_{Py}); 119.8 (C4_{Imi}); 87.2 (C1); 73.9 (C5); 71.2 (C3); 68.2 (C2); 67.3 (C4); 61.0 (C6); 21.3 (CH_{3Ar}); 21.2 (CH₃CO); 20.9 (CH₃CO); 20.8 (CH₃CO); 20.7 (CH₃CO); 19.3 (CH_{3Ar}); 18.6 (CH_{3Ar}). FTIR (neat): 3054.0; 2986.8; 1752.6; 1422.3; 1370.6; 1262.7; 1224.4; 896.2; 749.7; 703.5. Elemental analysis calcd for C₃₁H₃₇-Cl₂N₃O₉Pd: C 48.17, H 4.83, N 5.44; found C 47.95, H 4.91, N 4.99.

1-(2,3,4,6-Tetra-O-acetyl-β-D-galactopyranosyl)-3-(2,3,4,6-tetra-O-acetyl-β-D-galactopyranosyl)imidazol-2-ylidene palladium(ıı) pyridine dichloro (3c)

Pale yellow solid, 78% yield; mp 102–124 °C; $R_{\rm f} = 0.40$ (hexane/ ethyl acetate 1:1). ¹H NMR (300 MHz, CDCl₃) δ 8.98 (d, J =5.1 Hz, 2H, H_{Py}); 7.80 (t, J = 7.6 Hz, 1H, H_{Py}); 7.39 (t, J = 6.9 Hz, 2H, H_{Py}); 7.26 (s, 2H, H4,5_{Imi}); 6.76 (d, J = 9.2 Hz, 2H, H1 β); 5.59–5.46 (m, 4H, H4,2 β); 5.40 (dd, J = 10.2, 3.2 Hz, 2H, H3 β); 4.33–4.02 (m, 6H, H5,6 β); 2.20 (s, 6H, CH₃CO); 2.04 (s, 6H, CH₃CO); 1.99 (s, 12H, 2 × CH₃CO). ¹³C NMR (75 MHz, CDCl₃) δ 170.5 (CO); 170.3 (CO); 170.2 (CO); 169.9 (CO); 156.5 (C2_{Imi}); 151.7 (CH_{Py}); 138.4 (CH_{Py});

Paper

124.7 (CH_{Py}); 120.3 (C4,5_{Imi}); 87.2 (C1); 74.0 (C5); 71.2 (C3); 67.9 (C2); 67.3 (C4); 61.1 (C6); 21.0 (CH₃CO); 20.8 (CH₃CO); 20.7 (CH₃CO); 20.6 (CH₃CO). FTIR (neat): 3054.5; 2985.0; 1746.2; 1437.5; 1368.0; 1263.8; 1221.3; 1094.0; 1063.1; 742.8; 704.2. Elemental analysis calcd for $C_{36}H_{45}Cl_2N_3O_{18}Pd$: C 43.89, H 4.60, N 4.27; found C 43.40, H 4.61, N 4.12.

Procedure for the synthesis of deacetylated complex (4a)

In a 10 mL round bottom flask, 0.1 mmol of **3a** was dissolved in 3 mL of DCM/MeOH (1:1) and 0.03 mmol of K_2CO_3 was added. The reaction mixture was stirred at room temperature for 24 h. The mixture was filtered through a pad of Celite and concentrated in vacuum to give the desired deprotected complex.

1-Butyl-3-(β -D-galactopyranosyl)imidazol-2-ylidene palladium(II) pyridine dichloro (4a)

Yellow solid, 95% yield. ¹H NMR (300 MHz, D_2O) δ 8.87 (d, J = 5.4 Hz, 2H, H_{Py}); 7.81 (t, J = 7.6 Hz, 1H, H_{Py}); 7.34 (s, 1H, H_{4}_{Imi}); 7.27 (s, 1H, H_{5}_{Imi}); 7.22 (t, 2H, H_{Py}); 5.10 (d, J = 9.4 Hz, 1H, H1 β); 4.79 (s, 2H, NCH₂); 4.15–4.08 (m, 2H, H3,2 β); 4.09–4.00 (m, 1H, H4 β); 3.87–3.76 (m, 2H, H6 β); 3.48 (dd, J = 8.7, 4.0 Hz, 1H, H5 β); 1.99–1.86 (m, 2H, NCH₂CH₂); 1.63–1.52 (m, 2H, CH₂CH₃); 1.04 (t, J = 7.3 Hz, 3H, CH₃). ¹³C NMR (75 MHz, D_2O) δ 153.2 (C2_{Imi}); 139.0 (CH_{Py}); 126.0 (C5_{Imi}); 125.1 (CH_{Py}); 121.4 (C4_{Imi}); 89.4 (C1); 86.0 (C5); 78.0 (C3); 77.2 (C2); 72.3 (C4); 62.3 (C6); 52.0 (NCH₂); 32.2 (NCH₂CH₂); 19.5 (CH₂CH3), 13.1 (CH₃).

General procedure for the Stille cross-coupling reaction catalyzed by palladium(II) complexes (3a-c)

In a Schlenk tube loaded with 1.5 mL of DMF/H₂O (1:5), 2 mol% of palladium(II) complex and 0.007 mmol K₂CO₃ were added. After stirring for 5 min, 0.48 mmol of bromobenzene and 0.4 mmol of arylstannane were added consequently. The mixture was stirred for 18 h at 80 °C and then ethyl ether (10 mL \times 2) was added and extracted. The organic layer was dried over MgSO₄ and injected on GC-MS to determine to reaction conversion. The product was purified by flash chromatography on silica gel doped with 10% of KF (hexane : EtOAc, 9:1–7:3). To the aqueous phase containing hydrophilic catalyst, bromobenzene and arylstannane were added. The mixture was stirred at room temperature for 18 h. This process was repeated several times until the transformation was no longer efficient.

C-C coupling product characterization

o-Methoxybiphenyl. Colorless oil; ¹H NMR (300 MHz, CDCl₃) δ 7.60–7.57 (m, 2H), 7.46 (t, J = 7.5 Hz, 2H), 7.40–7.33 (m, 3H), 7.13–6.98 (m, 2H), 3.85 (s, 3H); ¹³C NMR (75 MHz, CDCl₃) δ 156.6, 138.6, 131.0, 130.8, 129.7, 128.7, 128.1, 127.0, 120.9, 111.3, 55.7. MS (*m*/*z*, relative intensity): 184 (75, M⁺), 141 (70); 139 (30), 115 (100).

m-Methoxybiphenyl. Colorless oil; ¹H NMR (300 MHz, CDCl₃) δ 7.50–7.43 (m, 2H), 7.34–7.26 (m, 2H), 7.25–7.17 (m, 2H), 7.10–6.99 (m, 2H); 6.77 (m, 1H), 3.71 (s, 3H); ¹³C NMR (75

MHz, CDCl₃) δ 160.1, 142.9, 141.2, 129.8 × 2, 127.5, 127.3, 119.8, 113.1, 112.8, 54.4. MS (*m*/*z*, relative intensity): 184 (70, M⁺), 154 (32, M⁺ – 30), 141 (66), 139 (36), 115 (100).

p-Methoxybiphenyl. White solid; mp 89–91 °C; ¹H NMR (300 MHz, CDCl₃) δ 7.59–7.52 (m, 4H), 7.47–7.39 (m, 2H), 7.35–7.26 (m, 1H), 6.99 (d, *J* = 8.8 Hz, 2H); 3.86 (s, 3H); ¹³C NMR (75 MHz, CDCl₃) δ 159.4, 141.0, 134.0, 128.9, 128.3, 126.9, 126.8, 114.4, 55.5. MS (*m*/*z*, relative intensity): 184 (83, M⁺), 169 (51, M⁺ – 15), 141 (98), 115 (100).

m-Methylbiphenyl. Colorless oil; ¹H NMR (300 MHz, CDCl₃) δ 7.65 (d, J = 8.1 Hz, 2H), 7.52–7.43 (m, 4H), 7.42–7.36 (m, 2H), 7.23 (d, J = 7.5 Hz, 1H), 2.48 (s, 3H); ¹³C NMR (75 MHz, CDCl₃) δ 141.5, 141.4, 138.4, 128.8 × 2, 128.1 × 2, 127.3 × 2, 124.4, 21.7. MS (m/z, relative intensity): 168 (100, M⁺); 167 (57, M⁺ – 1); 152 (36); 139 (20); 115 (32).

p-Methylbiphenyl. Colorless syrup; ¹H NMR (300 MHz, CDCl₃) δ 7.62 (d, J = 7.2 Hz, 2H), 7.54 (d, J = 7.9 Hz, 2H), 7.47 (t, J = 7.6 Hz, 2H), 7.36 (m, 1H), 7.29 (d, J = 7.8 Hz, 2H), 2.44 (s, 3H); ¹³C NMR (75 MHz, CDCl₃) δ 141.3, 138.5, 137.2, 129.6, 128.8, 127.1 × 2, 21.3. MS (m/z, relative intensity): 168 (100, M⁺), 167 (71, M⁺ - 1), 165 (27), 152 (23).

m-Chlorobiphenyl. Colorless oil; ¹H NMR (300 MHz, CDCl₃) δ 7.49–7.42 (m, 3H), 7.38–7.30 (m, 3H), 7.29–7.21 (m, 3H); ¹³C NMR (75 MHz, CDCl₃) δ 143.2, 139.9, 134.8, 130.1, 129.0, 128.0, 127.4, 127.3, 127.2, 125.4. MS (*m*/*z*, relative intensity): 188/190 (3/1, 100, M⁺); 152 (95, M⁺ – Cl); 151 (34, M⁺ – HCl); 126 (20).

p-Cyanobiphenyl. Colorless syrup; ¹H NMR (300 MHz, CDCl₃) δ 7.76–7.76 (m, 4H), 7.59 (d, J = 7.5 Hz, 2H), 7.53–7.40 (m, 3H); ¹³C NMR (75 MHz, CDCl₃) δ 145.9, 139.3, 132.7, 129.2, 128.8, 127.9, 127.4, 119.2, 111.0. MS (m/z, relative intensity): 180 (15, M⁺ + 1), 179 (100, M⁺), 178 (27), 177 (11), 152 (9), 151 (17).

4. Conclusions

Galactopyranosyl imidazolium salts from aryl- or β -D-galactosyl imidazole as precursors were used to synthesize three new stable Pd(n)–PEPPSI type precatalyst complexes, in excellent yield under mild conditions, employing PdCl₂ as metal precursor and stoichiometric amounts of pyridine.

Catalytic studies indicate that the complexes are active and reusable, in the C–C cross-coupling reactions in aqueous medium. It is important to note that the Stille reaction necessarily requires the use of organic solvents to dissolve the reactants. Excellent yields have been obtained using a mixture of DMF/H₂O, reducing the use of organic solvent by up to 80%. On the other hand, in the Suzuki-Miyaura reaction, excellent yields were observed using pure water or DMF/H₂O due to the solubility of boronic acid. In both C–C cross-coupling type reactions, a decrease in catalytic activity and an increase of more than 3 times in the turnover number were observed with 0.2 mol% of catalyst. These methodologies allow for excellent conversion percentages and provide a more ecological perspective to these types of transformations.

Further work is under development in our laboratory focused on the effectiveness of these Pd(n)-NHC complexes in other aqueous phase reactions.

Author contributions

Ariana W. Hobsteter: methodology, validation, formal analysis, investigation, writing original draft. Marcos J. Lo Fiego: conceptualization, methodology, validation, supervision, formal analysis, writing original draft, writing – review & editing. Gustavo F. Silbestri: conceptualization, funding acquisition, investigation, methodology, project administration, resources, visualization, writing original draft, writing – review & editing. All authors have given approval to the final version of the manuscript.

Conflicts of interest

There are no conflicts to declare.

Acknowledgements

This work was partially supported by Agencia Nacional de Promoción Científica y Tecnológica (PICT 2019-2522), and Universidad Nacional del Sur (PGI 24/Q108), Bahía Blanca, Argentina. CONICET is thanked for a research fellowship to A. W. H.

Notes and references

- 1 *Essentials of glycobiology*, ed. A. Varki, R. D. Cummings, J. D. Esko, P. Stanley, G. W. Hart, M. Aebi, A. G. Darvill, T. Kinoshita, N. H. Packer, J. H. Prestegard, R. L. Schnaar and P. H. Seeberger, Cold Spring Harbor Laboratory Press, Cold Spring Harbor, NY, 4th edn, 2022.
- 2 (a) P. de Frémont, E. D. Stevens, M. D. Eelman, D. E. Fogg and S. P. Nolan, Synthesis and characterization of gold(I) N-heterocyclic carbene complexes bearing biologically compatible moieties, Organometallics, 2006, 25, 5824-5828; (b) W. Zhao, V. Ferro and M. V. Baker, Carbohydrate-Nheterocyclic carbene metal complexes: synthesis, catalysis and biological studies, Coord. Chem. Rev., 2017, 339, 1-16; (c) M. E. Cucciolito, M. Trinchillo, R. Iannitti, R. Palumbo, D. Tesauro, A. Tuzi, F. Ruffo and A. D'Amora, Sugar-incorporated N-heterocyclic-carbene-containing gold(I) complexes: synthesis, characterization, and cytotoxic evaluation, Eur. J. Inorg. Chem., 2017, 42, 4955-4961; (d) J. P. Byrne, P. Musembi and M. Albrecht, Carbohydrate-functionalized N-heterocyclic carbene Ru(II) complexes: synthesis, characterization and catalytic transfer hydrogenation activity, Dalton Trans., 2019, 48, 11838-11847; (e) A. Annunziata, A. Amoresano, M. E. Cucciolito, R. Esposito, G. Ferraro, I. Iacobucci, P. Imbimbo, R. Lucignano, M. Melchiorre, M. Monti, C. Scognamiglio, A. Tuzi, D. M. Monti, A. Merlino and F. Ruffo, Pt(II) versus Pt(IV) in carbene glycoconjugate antitumor agents: minimal structural variations and great performance changes, Inorg. Chem., 2020, 59, 4002-4014.
- 3 (a) M. Guitet, F. Marcelo, S. A. de Beaumais, Y. Zhang,J. Jiménez-Barbero, S. Tilloy, E. Monflier, M. Ménand andM. Sollogoub, Diametrically Opposed Carbenes on an

α-Cyclodextrin: Synthesis, Characterization of Organometallic Complexes and Suzuki-Miyaura Coupling in Ethanol and in Water, Eur. J. Org Chem., 2013, 18, 3691-3699; (b) Y. Imanaka, H. Hashimoto and T. Nishioka, Syntheses and catalytic ability of sugar-incorporated Nheterocyclic carbene pincer Pd complexes possessing various N-substituents, Bull. Chem. Soc. Jpn., 2015, 88, 1135–1143; (c) Z. Zhou, Q. Xie, J. Li, Y. Yuan, Y. Liu, Y. Liu, D. Lu and Y. Xie, Glucopyranoside-functionalized NHCs-Pd(II)-PEPPSI complexes: anomeric isomerism controlled and catalytic activity in aqueous Suzuki reaction, Catal. Lett., 2022, 152, 838-847; (d) Q. Xie, J. Li, X. Wen, Y. Huang, Y. Hu, Q. Huang, G. Xu, Y. Xie and Z. Zhou, Carbohydrate-substituted N-heterocyclic carbenes palladium complexes: high efficiency catalysts for aqueous Suzuki-Miyaura reaction, Carbohydr. Res., 2022, 512, 108516. 4 (a) T. Nishioka, T. Shibata and I. Kinoshita, Sugarincorporated N-heterocyclic carbene complexes, Organometallics, 2007, 26, 1126-1128; (b) F. Tewes, A. Schlecker, K. Harms and F. Glorius, Carbohydratecontaining N-heterocyclic carbene complexes, J. Organomet. Chem., 2007, 692, 4593-4602; (c) J. C. Shi, N. Lei, Q. Tong, Y. Peng, J. Wei and L. Jia, Synthesis of chiral imidazolinium carbene from a carbohydrate and its rhodium(I) complex, Eur. J. Inorg. Chem., 2007, 15, 2221-2224; (d) B. K. Keitz and R. F. Grubbs, Ruthenium olefin metathesis catalysts bearing carbohydrate-based Nheterocyclic carbenes, Organometallics, 2010, 29, 403-408; (e) C. C. Yang, P. S. Lin, F. C. Liu, I. J. B. Lin, G. H. Lee and S. M. Peng, Glucopyranoside-incorporated N-heterocyclic carbene complexes of silver(I) and palladium(II): efficient water-soluble Suzuki-Miyaura coupling palladium(II) catalysts, Organometallics, 2010, 29, 5959-5971; (f) T. Shibata, S. Ito, M. Doe, R. Tanaka, H. Hashimoto, I. Kinoshita, S. Yanod and T. Nishioka, Dynamic behaviour attributed to chiral carbohydrate substituents of Nheterocyclic carbene ligands in square planar nickel complexes, Dalton Trans., 2011, 40, 6778-6784; (g) T. Shibata, H. Hashimoto, I. Kinoshita, S. Yanod and T. Nishioka, Unprecedented diastereoselective generation of chiral-at-metal, half sandwich Ir(III) and Rh(III) complexes via anomeric isomerism on "sugar-coated" Nheterocyclic carbene ligands, Dalton Trans., 2011, 40, 4826-4829; (h) Z. Zhou, J. Qiu, L. Xie, F. Du, G. Xu, Y. Xie and Q. Ling, Synthesis of chiral imidazolium salts from a carbohydrate and their application in Pd-catalyzed Suzuki-Miyaura reaction, Catal. Lett., 2014, 144, 1911-1918; (i) A. S. Henderson, J. F. Bower and M. C. Galan, Pseudo-enantiomeric carbohydrate-based N-heterocyclic carbenes as promising chiral ligands for enantiotopic discrimination, Org. Biomol. Chem., 2020, 18, 3012-3016; (j) Z. Zhou, Y. Zhao, H. Zhen, Z. Lin and Q. Ling, Poly(ethylene glycol)- and glucopyranoside-substituted Nheterocyclic carbene precursors for the synthesis of arylfluorene derivatives using efficient palladium-catalyzed aqueous Suzuki reaction, Appl. Organomet. Chem., 2016, 30, 924–931; (k) S. Denizalti, F. Çetin telli, S. Yildiran,

A. Y. Salman and B. Cetinkaya, Newly synthesized furanoside-based NHC ligands for the arylation of aldehydes, *Turk. J. Chem.*, 2016, **40**, 689–697.

- 5 (*a*) C. J. Li and T. H. Chan, *Organic reactions in aqueous media*, Wiley, New York, 1997; (*b*) P. A. Grieco, *Organic synthesis in water*, Blackie Academic & Professional, London, 1998.
- 6 (a) M. Kosugi and K. Fugami, A historical note of the Stille reaction, *J. Organomet. Chem.*, 2002, 653, 50–53; (b)
 C. Cordovilla, C. Bartolomé, J. M. Martinez-Ilarduya and
 P. Espinet, The Stille reaction, 38 years later, *ACS Catal.*, 2015, 5, 3040–3053.
- 7 K. Shaughnessy and R. DeVasher, Palladium-Catalyzed Cross-Coupling in Aqueous Media: Recent Progress and Current Applications, *Curr. Org. Chem.*, 2005, **9**, 585–604.
- 8 J. C. Flores, G. F. Silbestri and E. de Jesús, Water-soluble transition-metal complexes with hydrophilic N-heterocyclic carbene ligands for aqueous-phase applications, *Adv. Organomet. Chem.*, 2022, 77, 169–242.
- 9 A. L. Casalnuovo and J. C. Calabrese, Palladium-catalyzed alkylations in aqueous media, *J. Am. Chem. Soc.*, 1990, **112**, 4324–4330.
- 10 (a) N. E. Leadbeater, Fast, easy, clean chemistry by using water as a solvent and microwave heating: the Suzuki coupling as an illustration, Chem. Commun., 2005, 2881-2902; (b) C. J. Li, Organic reactions in aqueous media with a focus on carbon-carbon bond formations: a decade undate. Chem. Rev., 2005, 105, 3095-3166: (c)V. Polshettiwar, A. Decottignies, C. Len and A. Fihri, Suzuki-Miyaura Cross-Coupling Reactions in Aqueous Media: Green and Sustainable Syntheses of Biaryls, ChemSusChem, 2010, 3, 502-522; (d) K. H. Shaughnessy, Chapter 1: Metal-Catalyzed Cross-Couplings of Aryl Halides to Form C-C Bonds in Aqueous Media, in Metal-Catalyzed Reactions in Water, ed. P. H. Dixneuf and V. Cadierno, Wiley-VCH, Weinheim, Germany, 2013, pp. 1-46.
- 11 (a) A. Chatterjee and T. R. Ward, Recent advances in the palladium catalyzed Suzuki-Miyaura cross-coupling reaction in water, *Catal. Lett.*, 2016, 146, 820-840; (b) D. Q. Dong, H. Yang, M. Y. Zhou, Z. H. Wei, P. Wu and Z. L. Wang, Recent Advances in Palladium-Catalyzed Reactions in Water, *Curr. Opin. Green Sustainable Chem.*, 2023, 40, 100778.

- 12 Y. Imanaka, H. Hashimoto, I. Kinoshita and T. Nishioka, Incorporation of a sugar unit into a C–C–N pincer Pd complex using click chemistry and its dynamic behavior in solution and catalytic ability toward the Suzuki–Miyaura coupling in water, *Chem. Lett.*, 2014, **43**, 687–689.
- 13 Y. Imanaka, K. Nakao, Y. Maeda and T. Nishioka, Sugarincorporated chelating bis-N-heterocyclic carbene palladium complexes. Synthesis, structures, and catalytic ability for Suzuki-Miyaura cross-coupling reactions in water, *Bull. Chem. Soc. Jpn.*, 2017, **90**, 1050–1057.
- 14 A. W. Hobsteter, M. A. Badajoz, M. J. Lo Fiego and G. F. Silbestri, Galactopyranoside-substituted Nheterocyclic carbene gold(I) complexes: synthesis, stability, and catalytic applications to alkyne hydration, *ACS Omega*, 2022, 7, 21788–21799.
- 15 C. Y. Liao and H. M. Lee, Transdichlorodipyridinepalladium(II), *Acta Crystallogr., Sect. E: Struct. Rep. Online*, 2006, **62**, m680–m681.
- 16 Similar displacement for analogous species. Ref. 3d.
- 17 B. Wang, D. D. McClosky, C. T. Anderson and G. Chen, Synthesis of a suite of click-compatible sugar analogs for probing carbohydrate metabolism, *Carbohydr. Res.*, 2016, 433, 54–62.
- 18 4a is stable at room temperature, but not in D_2O solution, having a spectrum that is not superimposable after 3 days. Furthermore, black palladium was not observed.
- 19 In a Schlenk tube loaded with 1.5 mL of solvent, 1 mol% of palladium(π) complex (3c) and 0.8 mmol K₂CO₃ were added. After stirring for 5 min, 0.4 mmol of bromobenzene and 0.6 mmol of (p-methoxyphenyl) boronic acid were added consequently. The mixture was stirred for 18 h at 80 °C and then ethyl ether (10 mL \times 2) was added and extracted. The organic layer was dried over MgSO₄ and injected on GC-MS to determine to reaction conversion. To the aqueous phase containing hydrophilic catalyst, bromobenzene and (p-methoxyphenyl) boronic acid were added. The mixture was stirred at room temperature for 18 h. This process was repeated several times until the transformation was no longer efficient.
- 20 D. D. Perrin, W. L. F. Armarego and D. R. Perrin, *Purification of laboratory chemicals*, 2nd edn, Pergamon Press, 1980.