# ORGANIC CHEMISTRY

### **RESEARCH ARTICLE**



View Article Online View Journal | View Issue

Ph

## Palladium-catalyzed cascade cyclization for the construction of *spiro-N,O*-acetals<sup>†</sup>

Cite this: Org. Chem. Front., 2014, 1, 289

Jiashun Cheng, Pinhong Chen and Guosheng Liu\*

Received 2nd January 2014, Accepted 29th January 2014 DOI: 10.1039/c4qo00002a A facile Pd-catalyzed cascade cyclization of *N*-alkenylamine and pyruvic acids has been developed to construct *spiro-N,O*-acetals. This transformation was initiated by an intramolecular oxidative amination of alkenes, followed by hydrolysis to give a ketone intermediate, which further reacts with pyruvic acid to deliver the final *spiro-N,O*-acetals.

Ph

rsc.li/frontiers-organic

 Table 1
 Optimization of the reaction conditions<sup>a</sup>

The rich variety of nitrogen-containing molecules that occur as natural and pharmaceutical compounds has inspired considerable interest in the development of new methods for their syntheses.<sup>1</sup> For instance, the moiety of *spiro-N,O*-acetal is a core of bioactive natural products.<sup>2</sup> This skeleton was generally obtained from oxidative spirocyclization of furan derivatives.<sup>3</sup> Herein, we report a highly efficient synthetic approach to construct this *spiro-N,O*-acetal from simple alkenes by using palladium as a catalyst.

In 2009, our group reported a palladium-catalyzed intra molecular aminofluorination of N-tosyl alkenes to give fluor nated pipyridine derivatives with high regioselectivity.<sup>4</sup> Quit recently, the regioselectivity could be switched from endo- t exo-cyclization by replacing a tosyl group at nitrogen with chelating group, such as the aminocarbonyl group.<sup>5</sup> A variet of monofluoromethyl containing heterocycles were efficient obtained with good substrate scope and functional group com patibility. In this study, we observed that the addition of a acidic proton is beneficial for the aminofluorination. During the screening of acidic additives, a spiro-N,O-acetal product 3 was detected from the reaction of 1a with benzoylformic acid 2a as an additive, *albeit* in low yield (<10%). The highly efficient construction of a spiro-N,O-acetal product inspired us to optimize the reaction conditions, and a series of oxidants were screened in the absence of AgF. As shown in Table 1, the reaction of 1a afforded product 3a in a slightly low yield  $(\sim 30\%)$  using a hypervalent iodine oxidant (entries 1 and 2), and the aminooxygenation product was the major product. Strong oxidants  $(NH_4)_2S_2O_8$  and  $Na_2S_2O_8$  also gave 3a in low yields (entries 3 and 4). Other oxidants <sup>t</sup>BuO<sub>2</sub>H and H<sub>2</sub>O<sub>2</sub> urea complex were ineffective for this transformation, but provided

	Ph NH Me <sub>2</sub> N O	PhCOCOOH 2a (2 equ [O] (2 equiv.) CH <sub>3</sub> CN, 70°C	hiv.) <sup>Ph</sup> NOTO Me <sub>2</sub> N
	1a		3a
Entry		[O]	Yield <sup>b</sup>
1		Phl(OPiv) <sub>2</sub>	26%
2		$Phl(OAc)_2$	19%
3		$(NH_4)_2S_2O_8$	16%
4		$Na_2S_2O_8$	20%
5		<sup>t</sup> BuOOH	$0(25\%)^{c}$
6		H <sub>2</sub> O <sub>2</sub> ·urea	$0(42\%)^{c}$
7		BQ	98%
8		$Cu(OAc)_2$	87%
9		CuO	40% (25%
10		$Ag_2O$	86%
11		AgNO <sub>3</sub>	13% (26%
12		$O_2$ (1 atm)	30% (17%
13 <sup><i>d</i></sup>		BQ	

 $Pd(OAc)_{a}$  (5 mol%)

<sup>*a*</sup> Reaction conditions: **1a** (0.1 mmol), Pd(OAc)<sub>2</sub> (5 mol%), [O] (2 equiv.), PhCOCO<sub>2</sub>H (2 equiv.) in CH<sub>3</sub>CN (0.5 mL). <sup>*b*</sup> <sup>1</sup>H NMR yield with CF<sub>3</sub>-DMA as an internal standard. <sup>*c*</sup> Yield of the isomer of **1a**. <sup>*d*</sup> Without Pd(OAc)<sub>2</sub>.

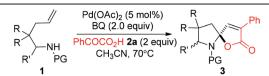
alkene isomerization products (entries 5 and 6). Excitingly, the reaction afforded product **3a** in 98% yield with benzoquinone (BQ) as an oxidant (entry 7).  $Cu(OAc)_2$  and  $Ag_2O$  were also good oxidants for this reaction, but CuO and  $AgNO_3$  gave inferior results (entries 8–11). Dioxygen was proven to be a less effective oxidant (entry 12). Importantly, no reaction occurred in the absence of palladium catalyst (entry 13).

With the above optimized reaction conditions in hand, substrate scope was further investigated. Firstly, different protecting groups on nitrogen were surveyed. As shown in Table 2, substrates **1a–1d** bearing an aminocarbonyl group on nitrogen were compatible with these reaction conditions to afford

State Key Laboratory of Organometallic Chemistry, Shanghai Institute of Organic Chemistry, 345 Lingling Road, Shanghai, China. E-mail: gliu@mail.sioc.ac.cn; Fax: +86-21-64166128; Tel: +86-21-54925346

<sup>†</sup>Electronic supplementary information (ESI) available. See DOI: 10.1039/c4qo00002a

#### Table 2 Pd-catalyzed cascade cyclization<sup>a,b</sup>



Entry	Substrate	Product	Yield (%)
		Ph	
		Ph	
		N O	
1 2	R <sub>2</sub> N	R₂N <sup>∕™</sup> O 3a 3b	90% 74%
3	$1c R_2 = (CH_2)_5$	30	97%
	_//	Ph Ph	
	Ph Ph	Ph	
1	∽NH ≻⊂O 1d	Me Me	71%
L	Me-N	Ph	7170
	Ph	Ph	
		Ph	
		N O O	
5	PnNH S′O ⊳′´O 1e R = p-CH₃C₅H₄	R <sup>SEO</sup> O	$64\%^c$
6	R <sup>,0S</sup> O <b>1e</b> R = p-CH <sub>3</sub> C <sub>6</sub> H <sub>4</sub> <b>1f</b> R = NMe₂	3e 3f	84%
		Ph Ph	
-	Ph Ph NH 1g	L X L	270/
7	<sup>Pn</sup> ∕—NH 1g Boc	N O 3g Boc	27%
		Ph Ph	
8	Ph Ph NH 1h		71%
0	Ph NH 1h	$O^{n} N$ $O^{n}$ 3h $Pr^{n}$	/1/0
	//	Ph Me	
9	Me ⊂NH ≽⊂0 1i	Me <sub>2</sub> N O 3i	$73\% (3.7:1)^{a}$
	Me <sub>2</sub> N	Me <sub>2</sub> N <sup>O</sup> O	
		Ph	
10 11	O <b>1j</b> R = Me	$R_2N O 3j$	69% 88%
	$R_2N'$ <b>1</b> k R = Et	$R_2N \sim 0$ 3k	0070
		Ph	
	NH		
12	$\begin{array}{c} \searrow \\ \square \\ Me_2 N \\ 1mn = 2 \end{array}$	Me <sub>2</sub> N 0 3I	72% 70%
13	$m_{2}$ , $m_{n} = 2$		7070
	″	Ph	
	ŃН	RNOO	
14	Ŕ ≻≕O Me₂N 1n R = Me	Me <sub>2</sub> N O 3n	$92\% (10:1)^d$
15	<b>1o</b> R = Bu <sup>n</sup>	30	$95\% (10.1) 95\% (11:1)^{d} 88\% (16:1)^{d}$
16	<b>1p</b> R = Ph	3р	$88\% (16:1)^d$

<sup>*a*</sup> Reaction conditions: **1a** (0.2 mmol), Pd(OAc)<sub>2</sub> (5 mol%), benzoquinone (2 equiv.), PhCOCO<sub>2</sub>H **2a** (2 equiv.), in CH<sub>3</sub>CN (1.0 mL) at 70 °C for 16 h. <sup>*b*</sup> Isolated yield. <sup>*c*</sup> At 90 °C. <sup>*d*</sup> *d.r.* Ratio of crude product.

**Organic Chemistry Frontiers** 

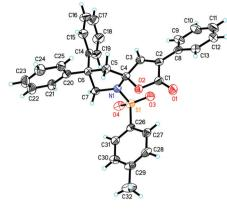
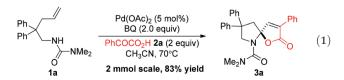
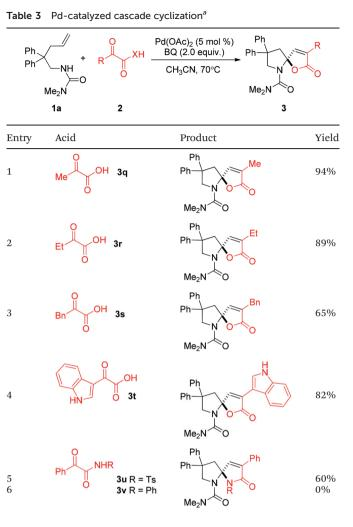


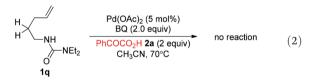
Fig. 1 The X-ray of compound **3e**.

products 3a-3d in good yields (entries 1-4). In addition, the sulfonyl group proved to be a good protecting group. For instance, the reaction of substrate 1e bearing a p-toluenesulfonyl group afforded the corresponding product 3e in 64% yield, and the structure of 3e was confirmed by X-ray crystallization spectroscopy (Fig. 1). The reaction of 1f bearing a sulfonylamide group gave product 3f in 84% yield (entries 5 and 6). Compared to the aforementioned substrates, substrate 1g installing a tertbutoxycarbonyl (Boc) protecting group was incompatible with the reaction conditions to give product 3g in 27% yield (entry 7). However, amide substrate 1h was suitable for this transformation to produce 3h in 71% yield (entry 8). The above results demonstrated that diverse protecting groups were compatible with the standard conditions to deliver the spiro-N,Oacetal products. Next, we turned our attention to explore the substrate scope of alkenes. The substrate 1i bearing methyl and phenyl groups on the carbon chain afforded product 3i in 73% yield but with moderate diastereoselectivity (3.7:1, entry 9). Substrates 1j and 1k bearing the dimethyl group provided corresponding products 3j-3k in good yields (entries 10 and 11). In addition, cyclic substrates 11-1m proved to be compatible for this reaction to give bis-spiro-N,O-acetal products 3l-3m in good yields (entries 12 and 13). Finally, substrates 1n-1p bearing a substituent on the adjacent position to nitrogen were tested. Gratifyingly, high diastereoselectivities were observed in these reactions, and products 30-3p were delivered in excellent yields (entries 14-16).6 It was worth noting that the reaction of 1a on the 2 mmol scale also provided the desired product 3a in 83% yield (eqn (1)). However, significant Thorpe-Ingold effect was observed in this cyclization reaction. No desired product was obtained in the reaction of substrate 1q without substituents on the carbon chain (eqn (2)).





<sup>a</sup> Reaction conditions are the same as in Table 2.



Next, several pyruvic acids were investigated for this Pdcatalyzed cascade cyclization. As shown in Table 3, pyruvic acids **2b–2d** exhibited a similar reactivity as **2a** to form *spiro-N*,*O*-acetals **3q–3s** in moderate to excellent yields (entries 1–3). Very excitingly, 3-indoleglyoxylic acid **2e** without the protecting group on nitrogen was also compatible with current reaction conditions to afford the corresponding product **3t** in good yield (82%). Furthermore, the amide derivatives from phenylpyruvic acid were surveyed. We were delighted to find that substrate **2f** with the tosyl group was also suitable for this transformation to give *spiro-N*,*N*-acetal **3u** in 60% yield (entry 5). However, the less acidic substrate **2g** proved to be ineffective (entry 6). In order to understand the mechanism, the reaction of **1a** was monitored by <sup>1</sup>H NMR at 30 °C. As shown in Fig. 2, we found that an intermediate **4a** was initially formed, and then gradually transformed to product **3a** (Fig. 2). An independent experiment demonstrated that compound **4a** could be easily reacted with **2a** to produce **3a** in the absence of  $Pd(OAc)_2$  in high yield (86%). In addition, in the case of **1e**, when the reaction was conducted at 70 °C, product **3e**' was obtained in 39% yield, combined with 35% yield of **3e** (eqn (3)). These results indicate that the reaction is possibly initiated to give a ketone product **4a**, followed by a sequential addol reaction<sup>7</sup> and condensation to give intermediate **III**, which undergoes dehydration to deliver the final product **3a** (Scheme 1).<sup>8</sup>

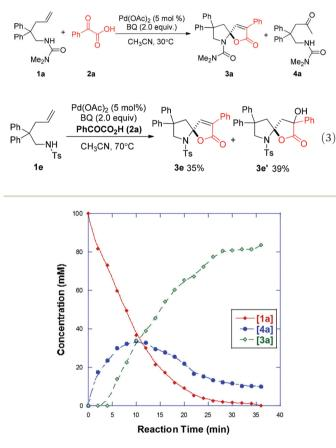
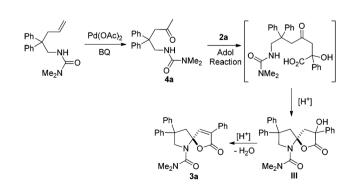
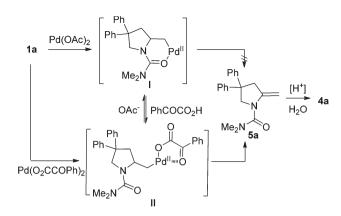


Fig. 2 Time course of reaction of 1a.

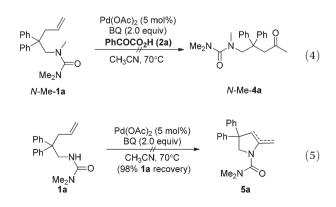


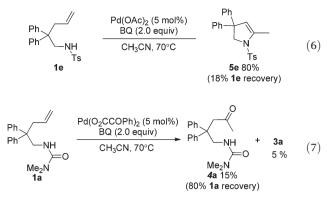
Scheme 1 Proposed mechanism.



Scheme 2 Proposed pathway for 4a formation.

For the formation of compound 4a, the reaction might involve a Wacker process.<sup>9</sup> However, when the substrate N-Me-1a was treated under standard reaction conditions, the corresponding Wacker product N-Me-4a was not observed (eqn (4)).<sup>10</sup> The result revealed that this pathway is unlikely.<sup>11</sup> Alternatively, 4a might be derived from the hydrolysis of enamide 5a, which was generated from an intramolecular Aza-Wacker reaction catalyzed by Pd catalyst.<sup>12</sup> When the reaction of 1a was treated with Pd(OAc)<sub>2</sub> in the presence of BO but without acid, no reaction occurred, and 1a was recovered quantitatively (eqn (5)). In contrast, the reaction of 1e afforded oxidative amination product 5e in 80% yield (eqn (6)). The possible reason is that, after aminopalladation of alkenes,  $\beta$ -H elimination was inhibited due to the chelation of palladium intermediate I. However, the final β-H elimination occurs in the reaction of 1e due to the very weak chelation of the tosyl group, followed by alkene isomerization to give enamine 5e (Scheme 2). Very interestingly, when the catalyst  $Pd(OAc)_2$  was replaced with  $Pd(O_2CCOPh)_2$ , the reaction of **1a** yielded product **4a** in 15% yield, combined with a small amount of spiro product 3a (eqn (7)).<sup>13</sup> This result implied that palladium intermediate I could be equilibrated with intermediate II in the case of Pd(O<sub>2</sub>CCOPh)<sub>2</sub> or in the presence of PhCOCO<sub>2</sub>H, and palladium intermediate II could undergo  $\beta$ -H elimination to afford 5a (Scheme 2). With further hydrolysis, compound 5a could be converted to ketone product 4a in the presence of a strong acid (such as 2a).<sup>14</sup>





In conclusion, we have discovered a facile Pd-catalyzed cascade cyclization to synthesize a variety of *spiro-N*,O-acetals from simple alkenylamines. Further mechanistic study indicated that the reaction involves a palladium-catalyzed intramolecular oxidative Aza-Wacker cyclization and the following hydrolysis, aldol reaction, cyclization, and dehydration. Among these transformations, strongly acidic properties of pyruvic acid play an important role.

We are grateful for financial support from 973 program (no. 2011CB808700), NSFC (no. 21225210, 20923005 and 21121062), STCSM (11JC1415000), and the CAS/SAFEA International Partnership Program for Creative Research Teams.

### Notes and references

- (a) R. F. Heck, Palladium Reagents in Organic Synthesis, Academic, New York, 1985; (b) A. Ricci, Modern Amination Methods, Wiley-VCH, Weinheim, 2000; (c) K. C. Nicolaou and E. J. Sorensen, Classics in Total Synthesis: Targets, Strategies, Methods, Wiley-VCH, Weinheim, 1996; (d) E. Negishi, Handbook of Organopalladium Chemistry for Organic Synthesis, John Wiley & Sons, New York, 2002; (e) B. M. Trost and I. Fleming, Comprehensive Organic Synthesis, Pergamon, Oxford, 1991.
- 2 (a) E. Breuer and S. Zbaida, Tetrahedron, 1975, 31, 499;
  (b) E. Leete and G. B. Bodem, J. Am. Chem. Soc., 1976, 98, 6321;
  (c) F. He, Y. Bo, J. D. Altom and E. J. Corey, J. Am. Chem. Soc., 1999, 121, 6771;
  (d) K. C. Nicolaou, S. M. Dalby, S. Li, T. Suzuki and D. Y.-K. Chen, Angew. Chem., Int. Ed., 2009, 48, 7616;
  (e) H. Satoh, H. Ueda and H. Tokuyama, Tetrahedron, 2013, 69, 89;
  (f) S. Sumi, K. Matsumoto, H. Tokuyama and T. Fukuyama, Tetrahedron, 2003, 59, 8571.
- 3 (a) S. Naud, S. J. Macnaughton, B. S. Dyson, D. J. Woollaston, J. W. P. Dallimore and J. Robertson, Org. Biomol. Chem., 2012, 10, 3506; (b) J. L. Bullington and J. H. Dodd, J. Heterocycl. Chem., 1998, 35, 397.
- 4 T. Wu, G. Yin and G. Liu, J. Am. Chem. Soc., 2009, 131, 16354.
- 5 T. Wu, J. Cheng, P. Chen and G. Liu, *Chem. Commun.*, 2013, **49**, 8707.

- 6 For the X-ray structure of **3n** and **3o**, see the Supporting Information.
- 7 (a) J. Liu, Z. Yang, Z. Wang, F. Wang, X. Chen, X. Liu, X. Feng, Z. Su and C. Hu, J. Am. Chem. Soc., 2008, 130, 5654; (b) X. Zhu, A. Lin, L. Fang, W. Li, C. Zhu and Y. Cheng, Chem.-Eur. J., 2011, 17, 8281; (c) X. Xu, Z. Tang, Y. Wang, S. Luo, L. Cun and L. Gong, J. Org. Chem., 2007, 72, 9905; (d) A. Bender, D. Gtlnther and R. Wingen, Liebigs Ann. Chem., 1985, 579; (e) R. B. Salem and G. Jenner, Tetrahedron Lett., 1986, 27, 1575.
- 8 (a) P. Wang and W. J. Asbell, Patent, US4968812 A, 1990;
  (b) J. S. Yadav, K. V. Raghavendra Rao, A. Kavita and D. K. Mohapatra, Eur. J. Org. Chem., 2013, 2849;
  (c) L. N. Aldrich, C. B. Berry, B. S. Bates, L. C. Konkol, M. So and C. W. Lindsley, Eur. J. Org. Chem., 2013, 4215;
  (d) G. Spagnol, A. Rajca and S. Rajca, J. Org. Chem., 2007, 72, 1867; (e) Y. Fu, F. Ye and W. Xu, Heterocycl. Commun., 2010, 16, 43.
- 9 (a) P. M. Henry, Palladium Catalyzed Oxidation of Hydrocarbons, D. Reidel, Dordrecht, Holland, 1980, p. 41;
  (b) P. M. Henry, in Handbook of Organopalladium Chemistry for Organic Synthesis, ed. E. Negishi, Wiley & Sons, New York, 2001, p. 209.
- 10 The reaction of *N*-Me-1a afforded allylic acetoxylation product in 93% yield with a 2.3:1 linear: branch ratio. For selective examples, see: (a) Y. Wu and G. Liu, *Top. Curr. Chem.*, 2010, 292, 195; (b) M. S. Chen and M. C. White, *J. Am. Chem. Soc.*, 2004, 126, 1346; (c) A. N. Campell, P. B. White, I. A. Guzei and S. S. Stahl, *J. Am. Chem. Soc.*, 2010, 132, 15116.
- 11 When some simple alkenes, such as styrene and 1-octene, were treated under standard reaction conditions, no ketone products were observed. These results are also against the Wacker process pathway.
- 12 (a) V. Kotov, C. C. Scarborough and S. S. Stahl, *Inorg. Chem.*, 2007, 46, 1910; (b) M. M. Rogers, V. Kotov, J. Chatwichien and S. S. Stahl, *Org. Lett.*, 2007, 9, 4331; (c) J. E. Redford, R. I. McDonald, M. L. Rigsby, J. D. Wiensch and S. S. Stahl, *Org. Lett.*, 2012, 14, 1242; (d) A. B. Weinstein, D. P. Schuman, Z. X. Tan and S. S. Stahl, *Angew. Chem., Int. Ed.*, 2013, 52, 11867; (e) F. E. Michael and B. M. Cochran, *J. Am. Chem. Soc.*, 2006, 128, 4246.
- 13 The low conversion is possibly due to the exhaustion of benzoyl-formic acid 2a, which reacted with 4a to give 3a.
- 14 (a) P. J. A. Demoen, P. A. J. Janssen and J. L. M. Loomans, J. Am. Chem. Soc., 1959, 81, 6286; (b) D. H. R. Barton, N. J. A. Gutteridge, R. H. Hesse and M. M. Pechet, J. Org. Chem., 1969, 34, 1473; (c) H.-Y. Lee and Y.-H. Lee, Synlett, 2001, 1656.