# Chemical Science

## **EDGE ARTICLE**

Check for updates

Cite this: Chem. Sci., 2023, 14, 143

All publication charges for this article have been paid for by the Royal Society of Chemistry

Received 19th September 2022 Accepted 21st November 2022

DOI: 10.1039/d2sc05198b

rsc.li/chemical-science

#### Introduction

Both organofluorine compounds<sup>1</sup> and *N*-heterocycles<sup>2</sup> are prevalent in pharmaceuticals, agrochemicals, and other bioactive molecules. In particular, a number of therapeutic drugs contain  $CF_3$ -substituted tertiary alcohols<sup>3</sup> or *N*-heteroarenes,<sup>4</sup> as illustrated in Scheme 1A. The combination of these two functional groups, trifluoromethyl carbinols and *N*-heteroarenes, is similarly impactful, expanding the chemical space for drug discovery.<sup>5</sup>

While numerous methods have been developed to generate CF<sub>3</sub>-substituted tertiary alcohols,<sup>6</sup> access to *N*-heteroaryl trifluoromethyl carbinols remains underdeveloped.<sup>56,7</sup> The prevailing approach to CF<sub>3</sub>-substituted tertiary alcohols involves nucleophilic addition of a nucleophile, such as organometallic reagents or electron-rich arenes, to the readily available trifluoromethyl ketones (Scheme 1B, left).<sup>6e,8</sup> In contrast, the C–H hydroxyalkylation of electron-deficient *N*-heteroarenes with trifluoromethyl ketones remains unknown, probably due to their mismatched polarity (Scheme 1B, right).

The umpolung strategy, which converts trifluoromethyl ketones to the nucleophilic ketyl radicals,<sup>9</sup> presents an attractive solution for this unprecedented coupling (Scheme 1C), but also raises formidable synthetic challenges. Currently, ketyl radical generation still relies primarily on stoichiometric amounts of Zn, Ti or SmI<sub>2</sub>.<sup>10</sup> Alternatively, photoredox catalysis

### Cobalt-electrocatalytic C–H hydroxyalkylation of *N*-heteroarenes with trifluoromethyl ketones†

Tianyu He, Chaoqiang Liang and Shenlin Huang 🗅 \*

Trifluoromethyl carbinols and *N*-heteroarenes are both prevalent in bioactive molecules. However, access to high-value pharmacophores combining these two functional groups still remains a challenge. Herein, we report an electro-chemical redox-neutral coupling for the synthesis of *N*-heteroaryl trifluoromethyl carbinols from readily available *N*-heteroarenes and trifluoromethyl ketones. The reaction starts with reversing the polarity of ketones to nucleophilic ketyl radicals through an electrocatalytic proton-coupled electron transfer (PCET), followed by radical addition to heteroarenes and rearomatization to afford tertiary alcohol products. Importantly, the merging of paired electrolysis and cobalt catalysis is crucial to this regioselective C–H hydroxyalkylation of heteroarenes, and thus avoids several known competing pathways including the spin-center shift (SCS) process. Collectively, this protocol provides straightforward access to heteroaryl trifluoromethyl carbinols, featuring ideal atom economy, excellent regioselectivity, and paired redox-neutral electrolysis.

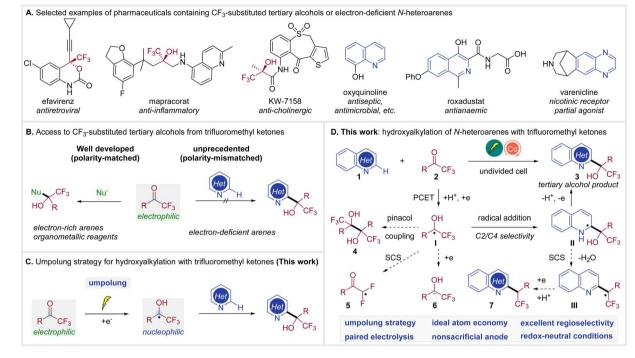
has been proved to be capable of generating ketyl radicals from ketones.<sup>11</sup> However, this method typically requires the use of terminal reductants. Recently, Wang reported a photocatalytic C-H alkylation of heteroarenes with ketyl radicals from ketones.<sup>12</sup> This reaction was achieved by the addition of ketyl radicals to heterarenes *via* a Minisci reaction<sup>13</sup> pathway in combination with a spin-center shift (SCS) process,<sup>14</sup> yielding alkylated products and not hydroxyalkylated adducts. Furthermore, organic electrochemistry<sup>15</sup> has also been demonstrated as a sustainable method for the conversion of ketones to ketyl radicals.<sup>16</sup> However, these protocols commonly require a divided cell setup or a sacrificial anode. Consequently, there remains no general method for accessing tertiary alcohols through the Minisci reaction of ketones and electron-deficient *N*-heteroarenes.

Herein, we report cobalt-electrocatalytic C-H hydroxvalkylation of N-heteroarenes with trifluoromethyl ketones for the synthesis of CF<sub>3</sub>-substituted tertiary alcohols (Scheme 1D). We envisioned that ketyl radical I could be generated from trifluoromethyl ketone 2 via a proton-coupled electron transfer (PCET)17 under mild electroreductive18 conditions. The desired alcohol product 3 would be constructed through selective radical addition to heteroarene 1 and subsequent anodic oxidation of intermediate II. The following competing reaction pathways need to be suppressed. Firstly, a homocoupling of ketyl radical I is possible to deliver pinacol 4. Secondly, the CF3substituted ketyl radical I may undergo a defluorinative spincenter shift giving radical 5.19 Alternatively, I may be further reduced to 6,<sup>20</sup> which can undergo other side reactions. Moreover, the C2/C4 selectivity is also highly challenging.13c,21 Furthermore, intermediate II may be susceptible to SCS

C ROYAL SOCIETY OF CHEMISTRY

View Article Online

Jiangsu Co-Innovation Center of Efficient Processing and Utilization of Forest Resources, International Innovation Center for Forest Chemicals and Materials, Nanjing Forestry University, Nanjing 210037, China. E-mail: shuang@njfu.edu.cn † Electronic supplementary information (ESI) available: Experimental procedures and characterization data. See DOI: https://doi.org/10.1039/d2sc05198b



Scheme 1 Context and strategy to access trifluoromethyl tertiary alcohols from trifluoromethyl ketones

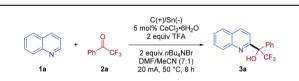
fragmentation<sup>12,22</sup> to generate **III**, which could lead to alkylated side-product 7, since the  $\alpha$ -hydroxy group proved to be active towards elimination of water. These challenges could be addressed *via* identification of a suitable paired electrocatalytic system.<sup>23</sup> This electrocatalytic methodology enables a general, regioselective, and efficient synthesis of heteroaryl trifluoromethyl carbinols from trifluoromethyl ketones and *N*heteroarenes.

#### **Results and discussion**

We commenced our investigation with the coupling of quinoline (1a) and 2,2,2-trifluoroacetophenone (2a) as the model reaction (Table 1). Pleasingly, the desired alcohol product 3a was isolated in 76% yield, when the electrolysis was conducted in a DMF/MeCN (7:1) solution of 1a and 2a at 50 °C in the presence of CoCl<sub>2</sub>·6H<sub>2</sub>O (5 mol%) as the catalyst, trifluoroacetic acid (TFA) as the acid, and *n*Bu<sub>4</sub>NBr as the electrolyte with an undivided cell (entry 1). Notably, only C2-substituted quinoline product 3a was isolated, without the detection of a C4substituted isomer. When a sacrificial zinc anode was used, no desired reaction was observed, highlighting the essential role of the paired electrolysis (entry 2). Other cathodes with a lower overpotential than stannum, for example, aluminum, were less suitable, indicating that a Sn cathode was necessary to avoid the competing proton reduction (entry 3).24 Further evaluation of various solvents revealed that the use of DMF/MeCN (7:1) was crucial for the efficient conversion of this coupling reaction. Reactions using other solvents, such as, DMF, MeCN, and DMSO, exhibited a dramatic decrease in reaction efficiency (entries 4-6). The choice of electrolyte also proved important to the success of the coupling, with *n*Bu₄NBr being optimal, while

electrolytes with other counteranions, for example,  $nBu_4NOAc$ ,  $nBu_4NI$ , and  $nBu_4NCl$ , were less effective (entries 7–9). Replacing TFA with other acids, such as HCl and H<sub>2</sub>SO<sub>4</sub>, led to no formation of CF<sub>3</sub>-substituted tertiary alcohol **3a** (entry 10). In

Table 1 Optimization of the reaction conditions<sup>a</sup>



Entry	Variation from standard conditions	Yield <sup>b</sup>
1	None	76%
2	Zn(+)/Sn(-) instead of $C(+)/Sn(-)$	0%
3	C(+)/Al(-) instead of $C(+)/Sn(-)$	34%
4	DMF as the solvent	65%
5	MeCN as the solvent	30%
6	DMSO as the solvent	21%
7	<i>n</i> Bu <sub>4</sub> NOAc instead of <i>n</i> Bu <sub>4</sub> NBr	19%
8	<i>n</i> Bu <sub>4</sub> NI instead of <i>n</i> Bu <sub>4</sub> NBr	40%
9	<i>n</i> Bu <sub>4</sub> NCl instead of <i>n</i> Bu <sub>4</sub> NBr	61%
10	Conc. HCl or H <sub>2</sub> SO <sub>4</sub> instead of TFA	0%
11	SmI <sub>2</sub> instead of CoCl <sub>2</sub> ·6H <sub>2</sub> O	54%
12	CoBr <sub>2</sub> instead of CoCl <sub>2</sub> ·6H <sub>2</sub> O	66%
13	Co(OAc) <sub>3</sub> instead of CoCl <sub>2</sub> ·6H <sub>2</sub> O	52%
14	10 mA, 36 h instead of 20 mA, 8 h	70%
15	rt	49%
16	Without current	0%

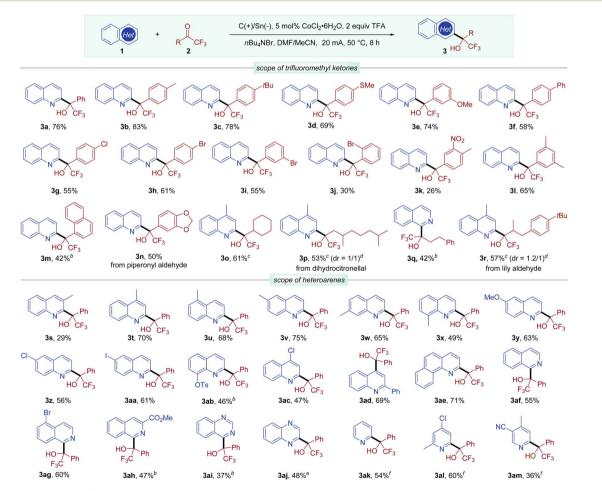
<sup>*a*</sup> Conditions: **1a** (0.3 mmol), **2a** (2 equiv.),  $CoCl_2 \cdot 6H_2O$  (5 mol%), TFA (2 equiv.),  $nBu_4NBr$  (2 equiv.), DMF (3.5 mL), MeCN (0.5 mL), graphite anode (1 cm × 1 cm × 0.2 cm), Sn cathode (1 cm × 1 cm × 0.1 cm), constant current (20 mA), undivided cell, 50 °C, 8 h. <sup>*b*</sup> Isolated yield.

addition, switching  $CoCl_2 \cdot 6H_2O$  to  $SmI_2$ ,  $CoBr_2$ , or  $Co(OAc)_3$  gave inferior yields (entries 11–13). Notably, the coupling reaction worked equally well at a lower current (10 mA), albeit with a longer reaction time (entry 14). When the electrolysis was conducted at room temperature, the isolated yield of **3a** was modest (49%, entry 15). As expected, no conversion was observed without current (entry 16).

With these optimized conditions in hand, we then sought to evaluate the substrate scope with respect to trifluoromethyl ketones (Scheme 2). Trifluoromethyl aryl ketones bearing different substituents on the phenyl ring were well tolerated (**3a-3k**), including electron-donating groups (Me, *t*Bu, MeS or MeO), phenyl, and electron-withdrawing groups (Cl, Br, or NO<sub>2</sub>). Aryl ketones with *meta* or *para* bromo-substituents exhibited good reactivity (**3h** and **3i**), while *ortho* bromo-substituted aryl ketones delivered the desired product **3j** in a lower yield, probably due to steric hindrance. 3,5-Dimethylphenyl and naphthyl alcohol products **3l** and **3m** were also obtained in synthetically useful yields. The heterocyclic substrate derived from piperonyl aldehyde was also effective, leading to tertiary alcohol **3n** in 50% yield. Unfortunately, methyl 4-(2,2,2-trifluoroacetyl)benzoate with an ester group gave a complex mixture and 2,2,3,3,3-pentafluoro-1-phenylpropan-1-one with a longer perfluoroalkyl group was unreactive (see Scheme S1, in the ESI<sup>†</sup>).

Besides aryl ketones, aliphatic trifluoromethyl ketones were also examined in this transformation. A cycloalkyl trifluoromethyl ketone was converted to the corresponding alcohol product **30** in 61% yield. Trifluoromethyl ketones with linear alkyl substituents also underwent efficient Minisci-type reactions to afford alcohols (**3p-3r**). Specifically, trifluoromethyl ketones derived from natural products, including dihydrocitronellal and lily aldehyde, were well transformed into the desired alcohols **3p** and **3r**.

We next investigated the scope of the heteroarene component using 2,2,2-trifluoroacetophenone (2a). An initial evaluation of the substituent effect at different positions of quinolines demonstrated that the reactivity was mainly determined by steric effects, with 3-methylquinoline delivering 3s in 29% yield. Quinolines bearing a methyl group at other positions afforded alcohol products 3t–3x in good yields. Simple quinolines bearing MeO, Cl, and I were suitable substrates, regioselectively providing C2-substituted products 3y–3aa in good yields. Interestingly, an 8-hydroxyquinoline derivative could be



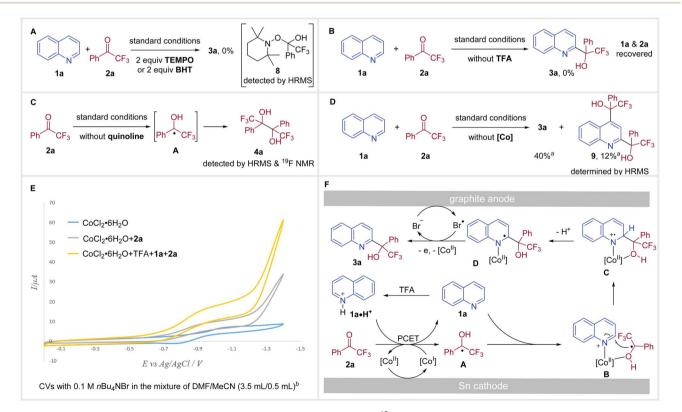
Scheme 2 Substrate scope <sup>a</sup>reaction conditions: undivided cell, graphite anode ( $1 \text{ cm} \times 1 \text{ cm} \times 0.2 \text{ cm}$ ), Sn cathode ( $1 \text{ cm} \times 1 \text{ cm} \times 0.1 \text{ cm}$ ), constant current (20 mA), 1 (0.3 mmol), 2 (2 equiv.), CoCl<sub>2</sub>·6H<sub>2</sub>O (5 mol%), TFA (2 equiv.), Bu<sub>4</sub>NBr (2 equiv.), DMF (3.5 mL), MeCN (0.5 mL), 50 °C, 8 h. Isolated yield. <sup>b</sup>12 h. <sup>c</sup>ketones (3 equiv.). <sup>d</sup>Determined by <sup>1</sup>H NMR. <sup>e</sup>TFA (3 equiv.). <sup>f</sup>6,6'-dimethyl-2,2'-bipyridine (10 mol%) was used.

#### **Chemical Science**

functionalized to provide 3ab without incident, showing potential for pharmacological applications.<sup>4b</sup> 4-Chloroquinoline underwent coupling with 2a exclusively at the C2-position (3ac), while 2-phenylquinoline was selectively hydroxyalkylated at the C4-position (3ad). Benzo[h]quinoline was also an effective coupling partner leading to 3ae in 71% yield. Moreover, simple isoquinoline and isoquinolines bearing a Br or ester group reacted well in this coupling reaction at the C1 site (3af-3ah). It is important to note that guinazoline and guinoxaline readily participated in this electrocatalytic protocol, affording 3ai and 3aj, respectively. Notably, simple pyridine and pyridines bearing methyl, chloro, or cyano substituents were also found to be amenable to this coupling reaction, providing 3ak-3am in 36-60% yields, when 6,6'-dimethyl-2,2'-bipyridine was employed as a ligand. Moreover, selective mono-alkylation could be achieved with 2,6-unsubstituted pyridine substrates.

To gain further insight into the mechanism of this redoxneutral coupling of *N*-heteroarenes with trifluoromethyl ketones, we conducted several control experiments (Scheme 3). A ketyl radical pathway was indicated by the radical-trapping experiment, as no desired reaction was observed in the presence of 2,2,6,6-tetramethyl-1-piperidinyloxy (TEMPO) or butylated hydroxytoluene (BHT) and TEMPO-adduct **8** could be detected by HRMS (Scheme 3A). In the absence of TFA, no reactivity was obtained with only the recovery of starting materials **1a** and **2a** (Scheme 3B), suggesting that a PCET process might be involved. Evidence that electrolysis of ketone **2a** delivers the ketyl radical **A** is supported by the formation of pinacol product **4a** from the reaction carried out in the absence of a *N*-heteroarene under standard conditions (Scheme 3C). Without using a cobalt catalyst, the reaction of quinoline **1a** with **2a** underwent inefficiently to provide C2-substituted product **3a** in 40% yield, along with 12% of C2 and C4 disubstituted product **9** (Scheme 3D), highlighting the importance of the cobalt catalyst for both reactivity and regioselectivity. During the solvent screening, we did not observe any significant influence of solvents on C2/C4 regioselectivity. Therefore, the coordination of C0 with substrates was proposed to explain regioselectivity.<sup>13c,21</sup>

In order to reveal the essential role of  $CoCl_2\cdot 6H_2O$ , we next performed the cyclic voltammetry (CV) experiments. Examination of  $CoCl_2\cdot 6H_2O$  showed a reversible reduction peak at E =-1.02 V vs. Ag/AgCl, which was assigned to the reduction of  $Co(\pi)$  to  $Co(\pi)$ .<sup>25</sup> Addition of **2a** to the CV solution of  $CoCl_2\cdot 6H_2O$ resulted in increased reductive current and loss of reversibility (Scheme 3E, gray trace).<sup>26</sup> When **1a**, TFA, and **2a** were added to the CV solution of  $CoCl_2\cdot 6H_2O$ , a more significant increase in catalytic current was observed (Scheme 3E, yellow trace). Moreover, the catalytic current increased as a function of the ketone concentration (see Fig. S7 in the ESI†). Taken together, these results suggest that a PCET process takes place between  $Co(\pi)$  and **2a** forming a ketyl radical and the resulting  $Co(\pi)$  is reduced to  $Co(\pi)$  at the cathode.



Scheme 3 Mechanistic experiments and proposal <sup>a</sup>yields were determined by <sup>19</sup>F NMR analysis using (trifluoromethyl)benzene as an internal standard. <sup>b</sup>CVs of a 0.01 M solution of CoCl<sub>2</sub>·6H<sub>2</sub>O (blue trace), the mixture of 0.01 M CoCl<sub>2</sub>·6H<sub>2</sub>O and 0.1 M **2a** (gray trace), the mixture of 0.01 M CoCl<sub>2</sub>·6H<sub>2</sub>O, 0.1 M **2a**, 0.1 M TFA and 0.1 M **1a** (yellow trace) with 0.1 M TBAB at 100 mV s<sup>-1</sup> in the mixture of DMF/MeCN (3.5 mL/0.5 mL).

On the basis of these mechanistic experiments, a plausible reaction pathway for our redox-neutral coupling of N-heteroarenes with trifluoromethyl ketones is outlined in Scheme 3F. Initially, reduction of Co(II) at the cathode forms the Co(II)catalyst, which facilitates a homogeneous PCET with 2a to give ketyl radical A. At this stage, the ketyl radical A and 1a could be coordinated onto the Co(II) catalyst, forming the intermediate B. Subsequently, intramolecular radical addition delivers C, which then loses a proton to afford **D**. Meanwhile, *n*Bu<sub>4</sub>NBr performs a dual role as supporting electrolyte and a redox mediator. Thus, bromine radicals (Br') could be generated from the oxidation of bromide ions (Br<sup>-</sup>) at the anode (E = +0.84 V vs. Ag/ AgCl, see Fig. S8 in the ESI<sup>+</sup>).<sup>27</sup> In the final step, Br' accomplishes a single electron oxidation of intermediate D,28 and the subsequent dissociation of Co(II) delivers the desired tertiary alcohol product 3a.

#### Conclusions

In summary, we have established the cobalt-electrocatalytic C– H hydroxyalkylation of *N*-heteroarenes with trifluoromethyl ketones, featuring broad substrate scope, ideal atom economy, and excellent regioselectivity. This redox-neutral method involves carbonyl umpolung *via* electrocatalytic proton-coupled electron transfer, radical addition to heteroarenes, and rearomatization. By merging paired electrolysis and cobalt catalysis, this regioselective C–H hydroxyalkylation avoids the known competing spin-center shift process and offers an efficient access to high-value pharmacophores, *N*-heteroaryl trifluoromethyl carbinols.

### Data availability

The ESI<sup>†</sup> contains method description, product characterization data, and NMR spectra.

### Author contributions

T. H. and C. L. performed the experiments, obtained all data, and analyzed the results. S. H. designed the project, directed the study, and wrote the manuscript.

### Conflicts of interest

There are no conflicts to declare.

### Acknowledgements

Financial support provided by the Natural Science Foundation of China (32171724) is warmly acknowledged. We are also grateful for the support from the advanced analysis and testing center of Nanjing Forestry University.

### Notes and references

1 (a) Y. Ogawa, E. Tokunaga, O. Kobayashi, K. Hirai and N. Shibata, *iScience*, 2020, **23**, 101467; (b) H. Mei, J. Han, K. D. Klika, K. Izawa, T. Sato, N. A. Meanwell and V. A. Soloshonok, *Eur. J. Med. Chem.*, 2020, **186**, 111826; (*c*) N. A. Meanwell, *J. Med. Chem.*, 2018, **61**, 5822; (*d*) D. O'Hagan and H. Deng, *Chem. Rev.*, 2015, **115**, 634; (*e*) J. Wang, M. Sanchez-Rosello, J. L. Acena, C. del Pozo, A. E. Sorochinsky, S. Fustero, V. A. Soloshonok and H. Liu, *Chem. Rev.*, 2014, **114**, 2432; (*f*) S. Purser, P. R. Moore, S. Swallow and V. Gouverneur, *Chem. Soc. Rev.*, 2008, **37**, 320; (*g*) W. K. Hagmann, *J. Med. Chem.*, 2008, **51**, 4359; (*h*) K. Muller, C. Faeh and F. Diederich, *Science*, 2007, **317**, 1881.

- 2 (a) C. Prandi and E. G. Occhiato, *Pest Manage. Sci.*, 2019, 75, 2385; (b) M. D. Delost, D. T. Smith, B. J. Anderson and J. T. Njardarson, *J. Med. Chem.*, 2018, 61, 10996; (c) A. P. Taylor, R. P. Robinson, Y. M. Fobian, D. C. Blakemore, L. H. Jones and O. Fadeyi, *Org. Biomol. Chem.*, 2016, 14, 6611; (d) C. Cabrele and O. Reiser, *J. Org. Chem.*, 2016, 81, 10109; (e) E. Vitaku, D. T. Smith and J. T. Njardarson, *J. Med. Chem.*, 2014, 57, 10257.
- 3 (a) L. A. Solt, N. Kumar, P. Nuhant, Y. Wang, J. L. Lauer, J. Liu, M. A. Istrate, T. M. Kamenecka, W. R. Roush, D. Vidovic, S. C. Schurer, J. Xu, G. Wagoner, P. D. Drew, P. R. Griffin and T. P. Burris, Nature, 2011, 472, 491; (b) J. W. Proksch, E. R. Lowe and K. W. Ward, Drug Metab. Dispos., 2011, 39, 1181; (c) H. Schacke, T. M. Zollner, W. D. Docke, H. Rehwinkel, S. Jaroch, W. Skuballa, R. Neuhaus, E. May, U. Zugel and K. Asadullah, Br. J. Pharmacol., 2009, 158, 1088; (d) S. M. Robertson, S. R. Penzak, J. Lane, A. K. Pau and J. M. Mican, Clin. Infect. Dis., 2005, 41, e15; (e) A. Sculptoreanu, N. Yoshimura and W. C. de Groat, J. Pharmacol. Exp. Ther., 2004, 310, 159; (f) J. Ren, L. E. Bird, P. P. Chamberlain, G. B. Stewart-Jones, D. I. Stuart and D. K. Stammers, Proc. Natl. Acad. Sci. U. S. A., 2002, 99, 14410; (g) S.-H. Lu, T. Yamagata, K. Atsuki, L. Sun, C. P. Smith, N. Yoshimura, M. B. Chancellor and W. C. de Groat, Brain Res., 2002, 946, 72.
- 4 (a) V. Yadav, J. Reang, V. Sharma, J. Majeed, P. C. Sharma, K. Sharma, N. Giri, A. Kumar and R. K. Tonk, Chem. Biol. Drug Des., 2022, 100, 389; (b) A. R. Joaquim, M. P. Gionbelli, G. Gosmann, A. M. Fuentefria, M. S. Lopes and S. Fernandes de Andrade, J. Med. Chem., 2021, 64, 16349; (c) J. Barratt, B. Andric, A. Tataradze, M. Schomig, M. Reusch, U. Valluri and C. Mariat, Nephrol., Dial., Transplant., 2021, 36, 1616; (d) S. Dhillon, Drugs, 2019, 79, 563; (e) A. Hansson, M. Thevis, H. Cox, G. Miller, D. Eichner, U. Bondesson and M. Hedeland, J. Pharm. Biomed. Anal., 2017, 134, 228; (f) V. Prachayasittikul, S. Prachayasittikul, S. Ruchirawat and V. Prachayasittikul, Drug Des., Dev. Ther., 2013, 7, 1157; (g) V. Sridharan, P. A. Suryavanshi and J. C. Menendez, Chem. Rev., 2011, 111, 7157; (h) L. A. Solt, N. Kumar, P. Nuhant, Y. Wang, J. L. Lauer, J. Liu, M. A. Istrate, T. M. Kamenecka, W. R. Roush, D. Vidovic, S. C. Schurer, J. Xu, G. Wagoner, P. D. Drew, P. R. Griffin and T. P. Burris, Nature, 2011, 472, 491.
- 5 (a) M. Awale, R. Visini, D. Probst, J. Arus-Pous and J. L. Reymond, *Chimia*, 2017, **71**, 661; (b) J. L. Reymond

and M. Awale, ACS Chem. Neurosci., 2012, 3, 649; (c) K. Kuroiwa, H. Ishii, K. Matsuno, A. Asai and Y. Suzuki, ACS Med. Chem. Lett., 2015, 6, 287.

- 6 (a) K. Domino, C. Veryser, B. A. Wahlqvist, C. Gaardbo, K. T. Neumann, K. Daasbjerg, W. M. De Borggraeve and T. Skrydstrup, Angew. Chem., Int. Ed., 2018, 57, 6858; (b) H. Zhang and S. L. Buchwald, J. Am. Chem. Soc., 2017, 139, 11590; (c) S. Li and J. A. Ma, Chem. Soc. Rev., 2015, 44, 7439; (d) S. M. Manolikakes, M. Jaric, K. Karaghiosoff and P. Knochel, Chem. Commun., 2013, 49, 2124; (e) J. Nie, H. C. Guo, D. Cahard and J. A. Ma, Chem. Rev., 2011, 111, 455; (f) M. J. O'Connor, K. N. Boblak, M. J. Topinka, P. J. Kindelin, J. M. Briski, C. Zheng and D. A. Klumpp, J. Am. Chem. Soc., 2010, 132, 3266.
- 7 W. J. Kong, L. H. Finger, A. M. Messinis, R. Kuniyil, J. C. A. Oliveira and L. Ackermann, *J. Am. Chem. Soc.*, 2019, 141, 17198.
- 8 C. B. Kelly, M. A. Mercadante and N. E. Leadbeater, *Chem. Commun.*, 2013, **49**, 11133.
- 9 X. Xu, Q. Q. Min, N. Li and F. Liu, *Chem. Commun.*, 2018, 54, 11017.
- 10 A. Peter, S. Agasti, O. Knowles, E. Pye and D. J. Procter, *Chem. Soc. Rev.*, 2021, **50**, 5349.
- 11 Q. Xia, J. Dong, H. Song and Q. Wang, *Chem.-Eur. J.*, 2019, 25, 2949.
- 12 J. Dong, Z. Wang, X. Wang, H. Song, Y. Liu and Q. Wang, *Sci. Adv.*, 2019, **5**, eaax9955.
- 13 (a) W. Meng, K. Xu, B. Guo and C. Zeng, Chin. J. Org. Chem., 2021, 41, 2621; (b) J. Dong, Y. Liu and Q. Wang, Chin. J. Org. Chem., 2021, 41, 3771; (c) R. S. J. Proctor and R. J. Phipps, Angew. Chem., Int. Ed., 2019, 58, 13666; (d) G. Evano and C. Theunissen, Angew. Chem., Int. Ed., 2019, 58, 7558; (e) M. A. J. Duncton, MedChemComm, 2011, 2, 1135; (f) J. Jin and D. W. MacMillan, Angew. Chem., Int. Ed., 2015, 54, 1565.
- 14 (a) F. L. Zhang, B. Li, K. N. Houk and Y. F. Wang, JACS Au, 2022, 2, 1032; (b) P. Wessig and O. Muehling, Eur. J. Org. Chem., 2007, 2007, 2219.
- 15 (a) C. Zhu, N. W. J. Ang, T. H. Meyer, Y. Qiu and L. Ackermann, ACS Cent. Sci., 2021, 7, 415; (b) L. F. T. Novaes, J. Liu, Y. Shen, L. Lu, J. M. Meinhardt and S. Lin, Chem. Soc. Rev., 2021, 50, 7941; (c) D. Pollok and S. R. Waldvogel, Chem. Sci., 2020, 11, 12386; (d) R. D. Little, J. Org. Chem., 2020, 85, 13375; (e) C. Kingston, M. D. Palkowitz, Y. Takahira, J. C. Vantourout, B. K. Peters, Y. Kawamata and P. S. Baran, Acc. Chem. Res., 2020, 53, 72; (f) A. Wiebe, T. Gieshoff, S. Mohle, E. Rodrigo, M. Zirbes and S. R. Waldvogel, Angew. Chem., Int. Ed., 2018, 57, 5594; (g) M. Yan, Y. Kawamata and P. S. Baran, Chem. Rev., 2017, 117, 13230.
- 16 (*a*) P. Hu, B. K. Peters, C. A. Malapit, J. C. Vantourout, P. Wang, J. Li, L. Mele, P. G. Echeverria, S. D. Minteer and

P. S. Baran, J. Am. Chem. Soc., 2020, 142, 20979; (b)
W. Ding, J. Sheng, J. Li and X. Cheng, Org. Chem. Front., 2022, 9, 2634; (c) H. Wu, W. Chen, W. Deng, L. Yang, X. Li,
Y. Hu, Y. Li, L. Chen and Y. Huang, Org. Lett., 2022, 24, 1412; (d) T. Shono, Y. Morishima, N. Moriyoshi,
M. Ishifune and S. Kashimura, J. Org. Chem., 1994, 59, 273; (e) T. Shono, S. Kashimura, Y. Mori, T. Hayashi, T. Soejima and Y. Yamaguchi, J. Org. Chem., 1989, 54, 6001; (f)
T. Shono and M. Mitani, J. Am. Chem. Soc., 1971, 93, 5284.

- 17 (a) P. R. D. Murray, J. H. Cox, N. D. Chiappini, C. B. Roos,
  E. A. McLoughlin, B. G. Hejna, S. T. Nguyen,
  H. H. Ripberger, J. M. Ganley, E. Tsui, N. Y. Shin,
  B. Koronkiewicz, G. Qiu and R. R. Knowles, *Chem. Rev.*,
  2022, 122, 2017; (b) R. Tyburski, T. Liu, S. D. Glover and
  L. Hammarstrom, *J. Am. Chem. Soc.*, 2021, 143, 560; (c)
  E. C. Gentry and R. R. Knowles, *Acc. Chem. Res.*, 2016, 49,
  1546; (d) K. T. Tarantino, P. Liu and R. R. Knowles, *J. Am. Chem. Soc.*, 2013, 135, 10022.
- 18 (a) J. Derosa, P. Garrido-Barros and J. C. Peters, *Inorg. Chem.*, 2022, 61, 6672; (b) M. J. Chalkley, P. Garrido-Barros and J. C. Peters, *Science*, 2020, 369, 850; (c) D. Lehnherr, Y. H. Lam, M. C. Nicastri, J. Liu, J. A. Newman, E. L. Regalado, D. A. DiRocco and T. Rovis, *J. Am. Chem. Soc.*, 2020, 142, 468.
- 19 Y. J. Yu, F. L. Zhang, T. Y. Peng, C. L. Wang, J. Cheng, C. Chen, K. N. Houk and Y. F. Wang, *Science*, 2021, 371, 1232.
- 20 J. R. Box, A. P. Atkins and A. J. J. Lennox, *Chem. Sci.*, 2021, 12, 10252.
- 21 R. S. J. Proctor, H. J. Davis and R. J. Phipps, *Science*, 2018, 360, 419.
- 22 J. Jin and D. W. MacMillan, Nature, 2015, 525, 87.
- 23 (a) S. Zhang and M. Findlater, Chem.-Eur. J., 2022, e202201152; (b) W. Zhang, N. Hong, L. Song and N. Fu, Chem. Rec., 2021, 21, 2574; (c) T. Wu and K. D. Moeller, Angew. Chem., Int. Ed., 2021, 60, 12883; (d) N. Sbei, T. Hardwick and N. Ahmed, ACS Sustainable Chem. Eng., 2021, 9, 6148; (e) F. Marken, A. J. Cresswell and S. D. Bull, Chem. Rec., 2021, 21, 2585.
- 24 D. M. Heard and A. J. J. Lennox, *Angew. Chem., Int. Ed.*, 2020, **59**, 18866.
- 25 D. P. Hickey, C. Sandford, Z. Rhodes, T. Gensch, L. R. Fries, M. S. Sigman and S. D. Minteer, *J. Am. Chem. Soc.*, 2019, 141, 1382.
- 26 C. Sandford, M. A. Edwards, K. J. Klunder, D. P. Hickey, M. Li, K. Barman, M. S. Sigman, H. S. White and S. D. Minteer, *Chem. Sci.*, 2019, **10**, 6404.
- 27 L.-S. Kang, M.-H. Luo, C. M. Lam, L.-M. Hu, R. D. Little and C.-C. Zeng, *Green Chem.*, 2016, 18, 3767.
- 28 P. Xu, P. Y. Chen and H. C. Xu, Angew. Chem., Int. Ed., 2020, 59, 14275.

This article is licensed under a Creative Commons Attribution-NonCommercial 3.0 Unported Licence