
Volume 60 Number 50 25 June 2024 Pages 6331-6456

ChemComm

Chemical Communications



ISSN 1359-7345



COMMUNICATION Martin Oestreich, Hiroto Yoshida *et al.* Copper-catalyzed silylation of aryl and alkenyl triflates with silylboronic esters avoiding base-mediated borylation



ChemComm



View Article Online

View Journal | View Issue

COMMUNICATION

Check for updates

Cite this: *Chem. Commun.*, 2024, **60**, 6379

Received 2nd March 2024, Accepted 1st May 2024

DOI: 10.1039/d4cc01005a

rsc.li/chemcomm

Copper-catalyzed silulation of aryl and alkenyl triflates with silulboronic esters avoiding base-mediated borylation[†]

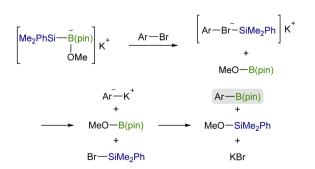
Shintaro Kamio,^{abc} Masaaki Nakamoto,^a Takehiro Yamagishi,^b Martin Oestreich^b*^c and Hiroto Yoshida^{*}

Silylation of aryl and alkenyl triflates is found to occur readily with silylboronic esters as a silicon source under copper catalysis. The silyl moieties are exclusively installed into the organic frameworks through the preferential generation of a silylcopper species, wherein base-mediated direct borylation is totally suppressed. The combined use of tri-*n*-butylphosphine and 4,4'-diphenyl-2,2'-bipyridine as a ligand combination turned out to be indispensable for achieving the high catalytic activity.

Silylboronic esters, versatile unsymmetrical bimetal reagents, play a pivotal role in modern synthetic organic chemistry, and have been demonstrated to be convertible into a variety of synthetically important organosilicon and -boron compounds.¹ The Si-B σ -bond is readily activated by transition metal catalysts; for instance, copper alkoxides undergo σ -bond metathesis to produce silvlcopper species (Cu-Si),² where the selective interaction between the Lewis acidic boryl group and the alkoxy moiety determines the chemoselectivity. The Cu-Si species thus generated serves as a silicon nucleophile for addition reactions across C-C multiple bonds³ as well as C=X bonds⁴ and is a coupling partner in ionic and radical reactions with alkyl (pseudo)halides.⁵ While the Cu-Si species have been well established to be coupled with sp³ carbon electrophiles,^{6,7} their coupling reaction with sp² counterparts, especially aryl/alkenyl halides, has continued to be a challenging subject. We inferred that the difficulties in the copper-catalyzed silvlation of aryl/ alkenyl halides with silylboronic esters should be mainly due to inevitable borylation that concomitantly takes place in the presence of a metal alkoxide, commonly used as a base in the

above Cu-catalyzed silylations, giving aryl/alkenyl boron sideproducts as reported by the Ito group.8 Because the basemediated borylation was reported to facilely proceed even at 30 °C under transition metal-free conditions through a halogen-metal exchange pathway, where a halogenate-type intermediate is generated as a key intermediate (Scheme 1),⁸ C(sp²)-Br/I that can easily be converted into the respective hypervalent forms are basically unsuitable electrophiles for the selective silvlation. Under these circumstances, aryl carboxylic acid derivatives and any aldehydes were reported to serve as $C(sp^2)$ electrophiles by use of Ni/Cu cooperative catalysts, undergoing decarbonylative silvlation with silvlboronic esters to give arylsilanes selectively (Scheme 2).9 Herein, we disclose for the first time that silvlboronic esters selectively act as silvl-installing reagents into C(sp²) frameworks under Cu-only catalysis by utilizing aryl and alkenyl triflates as electrophiles.

Trialkylsilylboronic esters employed in this study could readily be prepared according to our gram-scale synthesis, in which key trialkylsilyl lithium reagents were generated with the aid of less toxic tris(N,N-tetramethylene)phosphoric acid triamide (TPPA) (Scheme 3).¹⁰ With Et₃Si–B(pin) thus prepared, our effort was initially focused on the investigation of a proper leaving group on the C(sp²) electrophiles that can avoid the



Scheme 1 Base-mediated, metal catalyst-free direct borylation of aryl bromides.

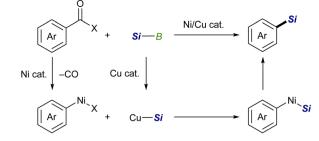
^a Graduate School of Advanced Science and Engineering, Hiroshima University,

Higashi-Hiroshima 739-8526, Japan. E-mail: yhiroto@hiroshima-u.ac.jp

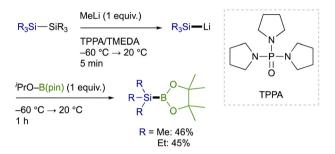
^b Department of Pharmacy, Faculty of Pharmaceutical Sciences, Hokkaido University of Science, Sapporo 006-8585, Japan

^c Institut für Chemie, Technische Universität Berlin, Strasse des 17. Juni 115, 10623 Berlin, Germany. E-mail: martin.oestreich@tu-berlin.de

[†] Electronic supplementary information (ESI) available: Experimental procedures and characterization data. See DOI: https://doi.org/10.1039/d4cc01005a



Scheme 2 Cooperative catalytic silvlation of aryl electrophiles.



Scheme 3 Synthesis of trialkylsilylboronic esters *via* TPPA-assisted generation of trialkylsilyl lithium reagents.

base-mediated borylation while exhibiting enough reactivity toward a Cu–Si species. As was expected, the reactions of *p*-tolyl bromide/iodide with Et₃Si–B(pin) in the presence of CuI–P(*n*-Bu)₃ as a catalyst afforded *p*-tolyl–B(pin) (2a) as the major product, showing that chemoselective installation of a silicon functionality is indeed difficult with $C(sp^2)$ –Br/I bonds even under copper catalysis (Table 1, entries 1 and 2). On the other hand, the borylation was completely suppressed with *N*-hydroxyphthalimide ester (COONPth) or such pseudohalides as mesylate (OMs) and chloromethane sulfonate (OMc: OSO₂-CH₂Cl), but the silylation did not take place either (entries 3–5).

LG	Et ₃ Si-B(pin) (2 equiv.) Cul (10 mol %) P(<i>n</i> -Bu) ₃ (20 mol %) <i>t</i> -BuOK (1.2 equiv.) THF, rt, 1 h	SiEt ₃ Me 1a	+ B(pin) Me 2a
Entry	LG	$1a^{a}$ (%)	$2\mathbf{a}^{a}$ (%)
1	Ι	13	28
2	Br	15	38
3	COONPth	0	0
4	OMs	0	0
5	OMc	0	0
6	OTs	18	0
7	OTf	34^b	0

^{*a*} GC yield. ^{*b*} Isolated yield. Conditions: substrate (0.3 mmol), $Et_3Si-B(pin)$ (0.6 mmol), CuI (0.03 mmol), $P(n-Bu)_3$ (0.06 mmol), *t*-BuOK (0.36 mmol), THF (1 mL), rt, 1 h.

Finally, the desired silylation was found to proceed exclusively by employing tosylate (OTs) or triflate (OTf) as leaving groups to provide **1a** in 18% and 34% yield, respectively (entries 6 and 7).

Using an OTf moiety as the better leaving group, we next carried out the silylation with various copper salts in the presence of *t*-BuOK (base) and P(*n*-Bu)₃ (ligand) and found that CuI was optimal (Table 2, entries 1–7). The use of *t*-BuOK turned out to be indispensable for the silylation, and thus reactions with other alkoxides of lower basicity were totally unsuccessful (entries 8–11). Among the ligands surveyed, the combined use of P(*n*-Bu)₃ (10 mol%) and 4,4'-diphenyl-2,2'-bipyridine (4,4'-Phbpy) (10 mol%) proved to be the most effective as was the case of our previously reported Cu-catalyzed silylation of C(sp³)–COONPth (entry 12).^{7b,11} No desired product was obtained in the absence of the ligands and/ or CuI, verifying the necessity of the copper catalysis together with the ligand system for the smooth silylation (entries 13 and 14).

A variety of aryl triflates bearing an electron-donating group could facilely undergo the silylation under the optimum conditions to furnish the respective aryl silanes (1a-1h) with exclusive chemoselectivity, and borylation-based side-products were not generated at all (Scheme 4). In addition, the reaction of naphthyl and biphenyl triflates also took place to afford the corresponding arylsilanes (1i-1k) in moderate to good yields. Although the silylation of functionalized aryl triflates with Cl, B(dan) (dan: naphthalene-1,8-diaminato), and B(pin) (pin: pinacolato) also proceeded under the present reaction conditions, the yield became somewhat lower (1l-1n). The reaction was applicable to a bis-triflate, whose C–OTf bonds could both be transformed into C–SiEt₃ bonds to give **10**. Furthermore,

Table 2 Optimization of the reaction conditions Et₃Si-B(pin) (2 equiv.) OTf [Cu] (10 mol %) SiEt₃ Ligand (20 mol %) Base (1.2 equiv.) THF. rt. 1 h Ńе Ме 1a Entry [Cu] Ligand Base GC yield (%) 1 CuI $P(n-Bu)_3$ t-BuOK 34^a CuCl $P(n-Bu)_3$ t-BuOK 29 2 3 CuBr·SMe₂ $P(n-Bu)_3$ t-BuOK 27 $P(n-Bu)_3$ 4 CuTc t-BuOK 9 5 CuSCN $P(n-Bu)_3$ t-BuOK 10Cu(MeCN)₄·PF₆ $P(n-Bu)_3$ t-BuOK 6 7 7 Cu(MeCN)₄·BF₄ $P(n-Bu)_3$ t-BuOK 26 8 CuI $P(n-Bu)_3$ MeONa 0 9 CuI $P(n-Bu)_3$ MeOK 0 10 CuI $P(n-Bu)_3$ t-BuOLi 0 Trace CuI $P(n-Bu)_3$ t-BuONa

 a Isolated yield. Conditions: *p*-tolyl–OTf (0.3 mmol), Et_3Si–B(pin) (0.6 mmol), copper salt (0.03 mmol), ligand (0.06 mmol), base (0.36 mmol), THF (1 mL), rt, 1 h.

 $P(n-Bu)_3/4,4'-Phbpy$

None

None

11 12

13

14

CuI

CuI

None

Table 1 Investigation of a leaving group

t-BuOK

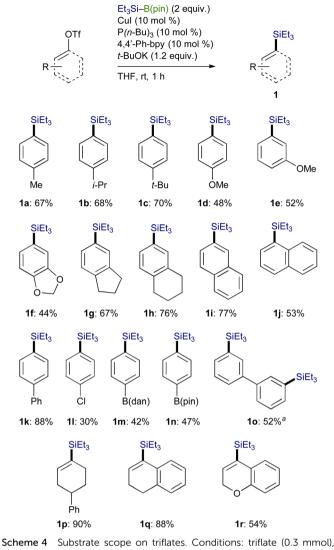
t-BuOK

t-BuOK

67^a

0

0

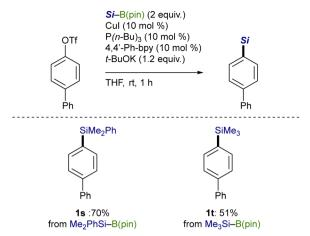


Scheme 4 Substrate scope on triflates. Conditions: triflate (0.3 mmol), $Et_3Si-B(pin)$ (0.6 mmol), Cul (0.03 mmol), $P(n-Bu)_3$ (0.03 mmol), 4,4'-Phbpy (0.03 mmol), t-BuOK (0.36 mmol), THF (1 mL), rt, 1 h. ^a Reaction was carried out with a ditriflate (0.15 mmol).

alkenyl triflates, readily prepared from the respective ketones, could also participate in the present reaction, providing good yields of various alkenylsilanes (**1p-1r**).

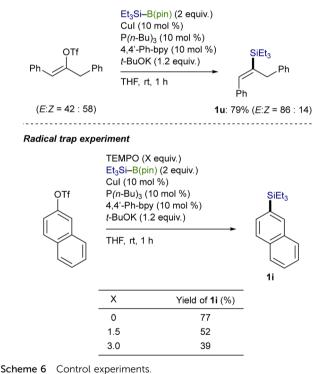
The catalytic silylation was also applicable to $Me_2PhSi-B(pin)$, giving an arylsilane (1s) in 70% yield (Scheme 5). It should be noted that $Me_3Si-B(pin)$, which can practically be prepared by our method (Scheme 3, *vide supra*), has proven to be convertible into the corresponding product (1t) in a straightforward manner, providing an alternative approach for the Me_3Si -installing process.¹²

As depicted in Scheme 6, control experiments were conducted to gain mechanistic insights into the $C(sp^2)$ –Si bondforming process. The stereochemical outcome with an acyclic alkenyl triflate (isomeric ratio = 58:42) indicates that a radical pathway would be operative in the present substitution: (*E*)-alkenylsilane (**1u**) became enriched through a stereoconvergent pathway, where an alkenyl radical intermediate rapidly



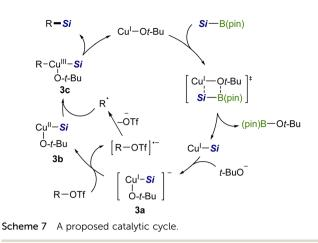
Scheme 5 Silylation with other silylboronic esters. Conditions: biphenyl–OTf (0.3 mmol), silylboronic ester (0.6 mmol), Cul (0.03 mmol), $P(n-Bu)_3$ (0.03 mmol), 4,4'-Phbpy (0.03 mmol), t-BuOK (0.36 mmol), THF (1 mL), rt, 1 h.





isomerized before the silylation.¹³ Besides, the addition of 2,2,6,6-tetramethylpiperidine-1-oxyl (TEMPO), a radical scavenger, to the reaction of 2-naphthyl triflate reduced the yields of **1i** as the amount of TEMPO increased, which also supports the possibility of the radical pathway.¹⁴

Based on the above results, the silvlation would be triggered by the generation of a Cu^I–Si species *via* σ -bond metathesis between a copper alkoxide [Cu^I–Ot-Bu] and a silvboronic ester (Scheme 7).^{7a} Then t-BuO⁻ coordinates to Cu^I–Si to provide an



electron-rich silylcuprate species $[t-BuO-Cu^{I}-Si]^{-}$ (**3a**), which may serve as a single-electron reductant for an aryl/alkenyl triflate. The resulting radical anion then releases TfO⁻ of good leaving ability to generate an isomerizable free radical (*cf.* Scheme 6), which readily recombines with $[t-BuO-Cu^{II}-Si]$ (**3b**), affording a Cu^{III} complex (**3c**).¹⁵ Finally, **3c** undergoes reductive elimination to provide a C(sp²)–Si product with the regeneration of the copper alkoxide.

In conclusion, we have demonstrated for the first time that $C(sp^2)$ electrophiles undergo selective silylation with silylboronic esters under copper-only catalysis by using a triflate moiety as an optimal leaving group, which leads to the exclusive formation of various aryl/alkenyl-silanes with complete suppression of undesired base-mediated borylation. Moreover, the mechanistic studies suggested that the present silylation may involve a radical pathway. A similar silylation of aryl and alkenyl carbamates under iron catalysis was reported by the Feng group;^{12e} however, the present silylation is a meaningful expansion of the reactivity as this proceeds under milder conditions and permits the use of easily accessible triflates as substrates. Further studies on the catalytic utilization of silylboronic esters as well as on details of the reaction mechanism are in progress.

S. K., M. O, and H. Y. designed the study. M. N. and T. Y. aided in interpreting the results. H. Y. supervised the project. S. K. collected all data and wrote the manuscript with support from M. O. and H. Y. All authors have approved the final version of the manuscript.

This work was supported by the Natural Science Center for Basic Research and Development, Hiroshima University (NBARD-00001). S. K. acknowledges the JSPS fellowship for young scientists, JSPS KAKENHI grant number JP20J14589 and JSPS Overseas Challenge Program for Young Researchers.

Conflicts of interest

There are no conflicts to declare.

Notes and references

1 For reviews on the chemistry of silylboranes, see: (a) J. Feng, W. Mao., L. Zhang and M. Oestreich, *Chem. Soc. Rev.*, 2021, **50**, 2010; (*b*) M. Oestreich, E. Hartmann and M. Mewald, *Chem. Rev.*, 2013, **113**, 402; (*c*) T. Ohmura and M. Suginome, *Bull. Chem. Soc. Jpn.*, 2009, **82**, 29.

- 2 For a review on the reactions of silylcopper species, see: W. Xue and M. Oestreich, *ACS Cent. Sci.*, 2020, **6**, 1070.
- 3 For the seminal works with alkynes, see: (a) T. Fujihara, Y. Tani, K. Semba, J. Terao and Y. Tsuji, *Angew. Chem., Int. Ed.*, 2012, **51**, 11487; (b) F. Meng, H. Jang and A. H. Hoveyda, *Chem. – Eur. J.*, 2013, **19**, 3204.
- 4 For the seminal works with carbonyl compounds, see: (*a*) C. Kleeberg, E. Feldmann, E. Hartmann, D. J. Vyas and M. Oestreich, *Chem. – Eur. J.*, 2011, **17**, 13538; (*b*) J. Plotzitzka and C. Kleeberg, *Inorg. Chem.*, 2017, **56**, 667.
- 5 For the seminal works with allylic electrophiles, see: (a) D. J. Vyas and M. Oestreich, Angew. Chem., Int. Ed., 2010, 49, 8513;
 (b) L. B. Delvos, D. J. Vyas and M. Oestreich, Angew. Chem., Int. Ed., 2013, 52, 465; (c) C. K. Hazra, E. Irran and M. Oestreich, Eur. J. Org. Chem., 2013, 4903; (d) M. Takeda, R. Shintani and T. Hayashi, J. Org. Chem., 2013, 78, 5007; for the seminal works with propargylic electrophiles, see: (e) D. J. Vyas, C. K. Hazra and M. Oestreich, Org. Lett., 2011, 13, 4462.
- 6 For ionic reactions with alkyl electrophiles, see: (a) J. Scharfbier and M. Oestreich, Synlett, 2016, 127; (b) J. Scharfbier, H. Hazrati and M. Oestreich, Org. Lett., 2017, 19, 656; (c) J. Scharfbier, B. M. Gross and M. Oestreich, Angew. Chem., Int. Ed., 2020, 59, 1577.
- 7 For radical reactions with alkyl electrophiles, see: (a) W. Xue, Z.-W. Qu, S. Grimme and M. Oestreich, J. Am. Chem. Soc., 2016, 138, 14222; (b) W. Xue and M. Oestreich, Angew. Chem., Int. Ed., 2017, 56, 1164; for a review, see: (c) S. Bähr, W. Xue and M. Oestreich, ACS Catal., 2019, 9, 16.
- 8 (a) E. Yamamoto, K. Izumi, Y. Horita and H. Ito, J. Am. Chem. Soc., 2012, 134, 19997; (b) E. Yamamoto, K. Izumi, Y. Horita, S. Ukigai and H. Ito, Top. Catal., 2014, 57, 940; (c) E. Yamamoto, S. Ukigai and H. Ito, Chem. Sci., 2015, 6, 2943; (d) R. Uematsu, E. Yamamoto, S. Maeda, H. Ito and T. Taketsugu, J. Am. Chem. Soc., 2015, 137, 409; (e) E. Yamamoto, K. Izumi, R. Shishido, T. Seki, N. Tokodai and H. Ito, Chem. Eur. J., 2016, 22, 17547; for a review, see: (f) E. Yamamoto, S. Maeda, T. Taketsugu and H. Ito, Synlett, 2017, 1258.
- 9 (a) L. Guo, A. Chatupheeraphat and M. Rueping, Angew. Chem., Int. Ed., 2016, 55, 11810; (b) X. Pu, J. Hu, Y. Zhao and Z. Shi, ACS Catal., 2016, 6, 6692; (c) S.-C. Lee, L. Guo, H. Yue, H.-H. Li and M. Rueping, Synlett, 2017, 2594; (d) X. Wang, Z. Wang and Y. Nishihara, Chem. Commun., 2019, 55, 10507; (e) W. Srimontree, L. Guo and M. Rueping, Chem. - Eur. J., 2020, 26, 423.
- 10 S. Kamio, T. Imagawa, M. Nakamoto, M. Oestreich and H. Yoshida, Synthesis, 2021, 4678.
- 11 For the effects of other ligands and full optimization of the reaction conditions, see ESI⁺ for details.
- 12 For the seminal works on catalytic Me₃Si-installation reactions, see: (a) H. Matsumoto, S. Nagashima, K. Yoshihiro and Y. Nagai, J. Organomet. Chem., 1975, 85, C1; (b) D. Azarian, S. S. Dua, C. Eaborn and D. R. M. Walton, J. Organomet. Chem., 1976, 117, C55; (c) H. Matsumoto, K. Yoshihiro, S. Nagashima, H. Watanabe and Y. Nagai, J. Organomet. Chem., 1977, 128, 409; (d) L. J. Gooßen and A. S. Ferwan, Synlett, 2000, 1801; for recent works on constructing C(sp²)-SiEt₃ bonds with Et₃Si-B(pin), see: (e) J. Zhang, Y. Zhang, S. Geng, S. Chen, Z. Liu, X. Zeng, Y. He and Z. Feng, Org. Lett., 2020, 22, 2669; (f) J. Jia, X. Zeng, Z. Liu, L. Zhao, C.-Y. He, X.-F. Li and Z. Feng, Org. Lett., 2020, 22, 2816.
- 13 Less steric repulsion between a Ph group of the *cis*-alkenyl radical and an incoming **3b** may determine the stereoselectivity.
- 14 The naphthyl moiety was not trapped by TEMPO while a Et₃Si-TEMPO adduct was generated as a side-product. In sharp contrast to the results obtained with TEMPO, the addition of 9,10dihydroanthracene, a known radical scavenger, hardly influenced the course of the silylation, implying that an ionic mechanism involving direct σ -bond metathesis between Cu-SiEt₃ and aryl/ alkenyl triflates might still be conceivable.
- 15 For our previous reports on similar copper-catalyzed bolylations of alkyl, alkenyl and aryl halides with diborons, see: (*a*) H. Yoshida, Y. Takemoto, S. Kamio, I. Osaka and K. Takaki, *Org. Chem. Front.*, 2017, **4**, 1215; (*b*) H. Yoshida, S. Kamio and I. Osaka, *Chem. Lett.*, 2018, **47**, 957.