ChemComm



COMMUNICATION

View Article Online
View Journal | View Issue

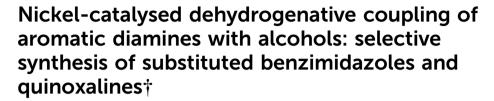


Cite this: *Chem. Commun.*, 2019, **55**, 5958

Received 25th March 2019, Accepted 18th April 2019

DOI: 10.1039/c9cc02319d

rsc.li/chemcomm



Atanu Bera, Motahar Sk, Khushboo Singh and Debasis Banerjee 10 *

directed for the acceptorless de-hydrogenation of alcohols with diamines for benzimidazole synthesis involving sustainable transformations, however, often limited with noble-metal catalysts and harsh reaction conditions. For instance, studies based on Ru-phosphine or Ru-NNN pincer complexes required 165–200 °C reaction temperature. ^{6a,b} Thereafter, an improved acceptorless de-hydrogenative coupling (ADC) for the benzimidazole synthesis using defined Ir-catalysts was established. ^{6c,d} Furthermore, Ru- and Ir-based heterogeneous catalysts have been developed for benzimidazole synthesis (Scheme 1a). ^{6e,f}

Notably, the replacement of noble-metal catalysts using base-metals (Fe, Co, Mn and Ni) with equal efficiency for such key organic transformations is a challenging task. Due to their high abundance, low toxicity and inexpensive nature, the base-metal catalysts attract significant attention in homogeneous catalysis (Scheme 1a). Recently, de-hydrogenative condensation of alcohols with 1,2-diaminobenzene to benzimidazoles was established using Cu, Co, and Mn-based homogeneous catalysts. Nevertheless, most of these metal-complexes utilized pincer ligands, such as, tridentate NNS-ligands, PNN-ligands, and NNN-core ligands as well as triazole-core phosphine ligands or expensive phosphine ligands to achieve higher product yields. However, the multi-step synthesis and expensive nature

Substituted benzimidazole and quinoxaline motifs are ubiquitous in bioactive natural products and are significantly utilized for anticancer, antiviral, antitumor, antibacterial and anti-HIV related drugs. 1 These N-heterocycles have found broad applications in material research and pharmaceuticals as well as in dye industries.² Traditionally, benzimidazoles are synthesized involving the condensation of 1,2-diaminobenzene with carboxylic acid derivatives under harsh reaction conditions.³ Furthermore, the coupling of 1,2-di-aminobenzene with concentrated formic acid is another extensively used procedure for benzimidazole synthesis.³ However, these processes often require strong acidic or basic conditions as well as over stoichiometric oxidants and are limited due to the formation of stoichiometric salt waste, low atom-efficiency and functional group compatibility.4 Therefore, the development of efficient and environmentally benign technologies which could minimize the waste generation and avoid multi-step protocols is still a demanding goal.4

The first nickel-catalysed dehydrogenative coupling of primary

alcohols and ethylene glycol with aromatic diamines for selective

synthesis of mono- and di-substituted benzimidazoles and quinox-

alines is reported. The earth-abundant, non-precious and simple

NiCl₂/L1 system enables the synthesis of N-heterocycles releasing

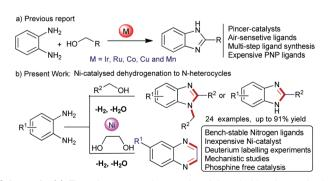
water and hydrogen gas as byproducts. Mechanistic studies involving deuterium labeling experiments and quantitative determina-

tion of hydrogen gas evaluation were performed.

In this context, transition metal-catalysed de-hydrogenative coupling of renewable alcohols with 1,2-diaminobenzene would be an alternative synthetic approach for benzimidazoles, since water and hydrogen gas are only valuable byproducts.⁵ Since the last two decades, considerable progress has been

Department of Chemistry, Laboratory of Catalysis and Organic Synthesis, Indian Institute of Technology Roorkee, Roorkee-247667, Uttarakhand, India. E-mail: dbane.fcy@iitr.ac.in

† Electronic supplementary information (ESI) available. See DOI: 10.1039/c9cc02319d



Scheme 1 (a) The pincer complex catalysed benzimidazole synthesis. (b) The nickel-catalysed dehydrogenative couplings for the synthesis of N-heteroaromatics.

Communication ChemComm

of the pincer ligands are often a major concern in comparison to the base-metal catalysts.⁸ Furthermore, handling and storing of these pincer-complexes requires special attention under standard laboratory conditions.

Importantly, to date, most of these homogeneous and heterogeneous based catalytic protocols are often limited with 2-substituted benzimidazoles. However, a general catalytic protocol for 2-substituted as well as 1,2-disubstituted benzimidazoles is highly desirable. More specifically, herein we demonstrated the first nickel-catalysed general protocol for selective synthesis of substituted benzimidazoles using renewable alcohols with 1,2-diaminobenzene. Activation and formation of a number of bonds selectively occurred in one-pot operation using an inexpensive nickel-catalyst releasing water and hydrogen gas as byproducts. Again, this Ni-catalysed route was employed for quinoxaline synthesis. Preliminary catalytic and mechanistic studies were also performed (Scheme 1b).

Recently, we started a program to establish Ni-catalysed (de)hydrogenative transformations using renewable alcohols or diols and a couple of novel protocols were demonstrated for the synthesis of indoles, substituted pyrroles, pyridines and quinolines. Herein, we explored a nickel-catalysed tandem one-pot construction of substituted benzimidazoles and quinoxalines. Remarkably, the coupling of 1,2-benzenediamines with alcohols comprises one-pot multiple step operations; de-hydrogenation of alcohol to aldehyde followed by the condensation of imine and thereafter intramolecular cyclisation and de-hydrogenation resulted in the formation of benzimidazoles (Scheme 3e).

Initially, we studied the model reaction using 1,2-benzenediamines 1a with benzyl alcohols 2a to establish an efficient catalytic system for benzimidazole synthesis. Primarily, four different nickel pre-catalysts were employed involving 1,10phenanthroline L1 as a ligand of our choice (Table 1, entries 1-4). Pleasingly, we observed 91% isolated yield of 1,2-disubstituted benzimidazole 3a with >49:1 selectivity involving a combination of 2.5 mol% NiCl₂, and 3 mol% 1,10-phenthroline L1 with 0.5 mmol of t-BuOK at 140 °C in toluene (Table 1, entry 1). Next, the influence of different nitrogen ligands L2-L5 further did not improve the product yield and the selectivity of 3a (Table 1, entries 5-8 and ESI,† Table S2). Furthermore, we examined the efficacy of different bases, such as t-BuONa, K₃PO₄, K₂CO₃ and Cs₂CO₃ and observed moderate product conversion to 3a (Table 1, entry 9 and ESI,† Table S3). Using different polar as well as non-polar solvents, such as n-butanol, N,N-dimethyl formamide (DMF), N,N-dimethyl acetamide (DMA), and p-xylene, proved inefficient (ESI,† Table S4). Whereas, in the case of 1,4-dioxane we observed moderate product conversion (ESI,† Table S4). As expected, product conversion is suppressed significantly when the reaction is performed at a lower reaction temperature (ESI,† Table S6). Control experiments in the absence of catalyst, ligand and base prove their significant role in achieving higher product yield and selectivity (Table 1, entries 10 and 11 and ESI,† Tables S1-S6).

Next, a series of 1-benzyl-2-aryl-1H-benzo[d]imidazole derivatives were synthesized using 1,2-benzenediamines with substituted benzyl alcohols involving the standard catalytic

 Table 1
 Optimisation of the reaction conditions^{a,b}

Entry	Catalyst (mol%)	Ligand (mol%)	Base	Conv. (%)	
				3a	4a
1	NiCl ₂ (2.5)	L1 (3)	t-BuOK	98(91)	2
2	$NiBr_2(2.5)$	L1 (3)	t-BuOK	65 ´	5
3	$Ni(acac)_2$ (2.5)	L1 (3)	t-BuOK	56	11
4	$NiCl_2(DME)$ (2.5)	L1 (3)	t-BuOK	54	6
5	NiCl ₂ (2.5)	L2 (3)	t-BuOK	57	20
6	$NiCl_2$ (2.5)	L3 (3)	t-BuOK	76	12
7	$NiCl_2$ (2.5)	L4 (3)	t-BuOK	55	6
8	$NiCl_2(2.5)$	L5 (3)	t-BuOK	33	5
9	$NiCl_2$ (2.5)	L1 (3)	t-BuONa	75	9
10^c	_ ` ´	_ ` ´	t-BuOK	21	0
11 ^c	$NiCl_2$ (2.5)	_	t-BuOK	35	0

Reaction conditions: ^a 1a (0.5 mmol), benzyl alcohol 2a (1.0 mmol), Ni-cat (0.0125 mmol), L (0.015 mmol), t-BuOK (0.5 mmol), toluene (2.0 mL) in a Schlenk tube under nitrogen atmosphere at 140 °C in an oil bath for 24 h reaction time. ^b Conversion was determined by GC-MS (isolated yield in parentheses, average yield of two runs). ^c t-BuOK (0.5 mmol) was used. L1 = 1,10-phenanthroline. L2 = 2,9-dimethyl-1,10-phenanthroline. L3 = bipyridine. L4 = 4,4'-dimethylbipyridine. L5 = 2,2'-biquinoline.

conditions of Table 1 (Table 2). For instance, benzyl alcohol substituted with an alkyl or methoxy group resulted in up to 72% isolated yield of **3b–3d** (Table 2). Importantly, 2-pyridinemethanol **2f** efficiently transformed to 1,2-disubstituted benzimidazole **3j** in 78% yield. However, the application of other heterocyclic alcohols, such as 2-thiophene-methanol **2g** and 2-furfuralmethanol **2h** gave a moderate yield of **3k–3l** (Table 2). Moreover, 4-methyl-1,2-phenylenediamine **1b** and 4-chloro-1,2-phenylenediamine **1c** efficiently participated with substituted benzyl alcohols and furnished the desired benzimidazoles derivatives **3e–3i** in 56–71% yield, respectively (Table 2). Notably, in the case of 4-methyl-1,2-phenylenediamine **1b** an isomeric mixture of products were obtained.

Furthermore, we explored the synthesis of 2-substituted benzimidazoles using the optimized conditions of Table 1. To our delight, a series of benzyl as well as alkyl alcohols were utilized to give the desired products in moderate to acceptable yields (Table 3). Notably, the reaction of 1a with benzyl alcohols decorated with bromide or trifluoromethyl groups gave a moderate yield of 4b-4c. However, when benzyl alcohol 2a and 2-naphthylmethanol 2k were employed, the desired 2-aryl substituted benzimidazoles 4a and 4d were obtained in 52-56% yield, respectively (Table 3). Next, we studied the reactivity of more challenging acyclic and cyclic alkyl alcohols. We were pleased to observe that long chain C₆-C₁₀ alkyl alcohols can be incorporated into the benzimidazole core with good to moderate isolated yield (Table 3, 4e-4h). Notably, the renewable terpenoid alcohol, citronellol 20 and 1-cyclohexylmethanol 2p resulted in the 2-alkylbenzimidazoles 4i-4j in acceptable yield (Table 3). This remarkable chemo-selective transformation of citronellol highlights the potential of the present protocol. Nevertheless, in all

ChemComm Communication

Table 2 Ni-catalysed selective synthesis of 1,2-disubstituted benzimidazoles^a

Ni-catalysed selective synthesis of 2-substituted benzimidazoles^a

Reaction conditions: a see ESI. 2 (1.0 mmol) was used.

these cases, the unreacted alcohols were recovered and often a small amount of di-substituted benzimidazoles was observed as side products. At this point, it is to be noted that, variations of alcohol equivalency control the product selectivity to mono- or di-substituted benzimidazoles. More specifically, under the optimised conditions of Table 1, use of two equivalents of alcohols gave di-substituted benzimidazoles, whereas, one equivalent of alcohol is required for 2-substituted benzimidazoles.

Finally, we explored the de-hydrogenative coupling of 1,2-di-aminobenzenes with ethylene glycol for the synthesis of quinoxaline derivatives. Though long chain vicinal diols are an

Scheme 2 Synthesis of quinoxalines: see ESI.†

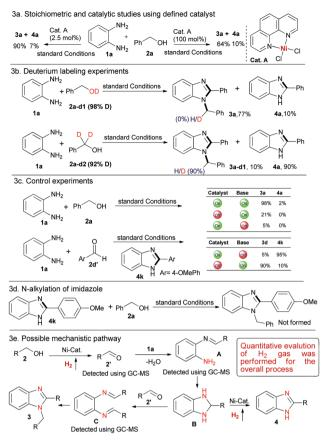
effective partner for quinoxaline synthesis, application of ethylene glycol is still a challenging task and rarely explored. 11 Gratifyingly, using our nickel-catalyzed protocol, ethylene glycol efficiently coupled with 1a as well as 4-methoxy-1,2-diaminobenzene 1d and resulted in up to 40% yield of 5a-5b (Scheme 2). Furthermore, screening of reaction conditions, such as the variation of pre-catalysts and bases, and the effect of solvents including variable reaction temperatures did not improve the product yield further (ESI,† Tables S7-S10).

The catalytic protocol is tolerant to aryl, alkyl, methoxy, halide (Cl and Br), and trifluoromethyl as well as pyridine, thiophene and furfural moieties. Importantly, the chemoselective transformations in the presence of reducible alkene highlight the synthetic potential of the established protocol. Notably, applications of benzyl alcohols bearing functional groups, such as nitro, cyano, hydroxyl, esters, imine, amine, aldehyde, alkyne, and alkene moieties, were not successful and we observed only poor or no product conversion to the desired benzimidazoles (ESI,† Table S11).

Next, to gain more insight for such dehydrogenative couplings we explored the initial mechanistic studies for the process. To understand the involvement of the putative key Ni-intermediate species, Cat. A was independently prepared, 10 and used for the model reaction of Table 1 in catalytic (2.5 mol%) and stoichiometric (100 mol%) amount. As expected, 3a was obtained in 64-90% yield along with a small amount of 4a (Scheme 3a).

Furthermore, deuterium labeling experiments using 1a with 2a-d1 (98% D), resulted in 3a in 77% yield and we did not observe any deuterium incorporation at the imidazole core (Scheme 3b). However, dehydrogenative couplings of 1a with 2a-d2 (92% D) exhibited 90% deuterium incorporation in 3a-d1 along with 4a in 90% product yield (Scheme 3b and ESI,† Scheme S1). These deuterium labeling experiments evidence the participation of the benzylic C-H bond of alcohols for benzimidazole synthesis. Moreover, control experiments in the absence of base and catalyst highlight their potential role for the dehydrogenative condensation to benzimidazole synthesis (Scheme 3c). In addition, we also performed catalytic condensation of 1a with 4-methoxybenzaldehyde 2d' under standard conditions. These experiments resulted in the formation of 3d and 4k at variable amounts, which strongly supports that the first step is the metal-catalyzed dehydrogenation of alcohol to aldehyde and thereby, base-mediated condensation/cyclisation facilitate the product formation. Notably, it also provides evidence for the potential role of the metal catalyst for bond activation, condensation followed by the construction of the new bonds for benzimidazole synthesis (Scheme 3c).

Communication ChemComm



Scheme 3 Preliminary mechanistic studies and control experiments. 1a (0.10 mmol) and 2a-d1/2a-d2 (0.20 mmol) were used (see ESI†).

On the basis of the initial mechanistic studies and control experiments, we hereby postulated a probable catalytic pathway for the Ni-catalysed dehydrogenative condensation of aromatic diamines with alcohols (Scheme 3e).8a Initially, the Ni-catalysed dehydrogenation of primary alcohol gave aldehyde 2' followed by condensation with 1a to imine intermediate A, which subsequently undergoes cyclisation and dehydrogenation to give product 4 via intermediate B. It is noteworthy to mention that, in the GC-MS analysis of the crude reaction mixture we detected intermediate 2' as well as intermediate A. Another possibility is that, intermediate B could couple with 2' to intermediate C, which subsequently undergoes intra-molecular cyclisation and rearranges to 1,2-disubstituted benzimidazoles (Scheme 3e). Nevertheless, to exclude the possibility of N-alkylation of 2-arylimidazoles, 4k was allowed to react with benzyl alcohol under standard conditions and we did not observe any desired product (Scheme 3d). Moreover, during the optimization studies we detected intermediate C in the GC-MS analysis, which supports our hypotheses for 1,2-disubstituted benzimidazole synthesis. Notably, the overall process released only water and dihydrogen as side products, rendering it sustainable. Thereafter, we measured the quantitative evaluation of hydrogen gas for the process and confirmed it through gas chromatography (ESI,† Schemes S4 and S5).

In conclusion, herein we demonstrated the first Ni-catalysed selective dehydrogenative condensation of aromatic diamines with a series of primary alcohols to substituted benzimidazoles. A simple and inexpensive Ni-catalyst and 1,10-phenanthroline ligand enables a variety of functionalised benzimidazoles and quinoxalines in up to 91% yield. The catalytic system is tolerant to alkyl, alkoxy, halides, and trifluoromethyl as well as heterocyclic rings including unsaturated alcohols. Initial mechanistic investigations involving the defined Ni-catalyst and deuterium labeling experiments as well as quantitative determination of hydrogen gas were performed to establish the dehydrogenation process.

The authors thank SERB, India (ECR/2015/000600) and IIT Roorkee (SMILE-32). M. S. thanks DST/2018/IF180079 for financial support. A. B. and K. S. thank IIT-R for a fellowship.

Conflicts of interest

There are no conflicts to declare.

Notes and references

- 1 D. A. Horton, G. T. Bourne and M. L. Smythe, Chem. Rev., 2003, 103, 893.
- (a) H. M. Smith, High Performance Pigments, Wiley-VCH Verlag GmbH & Co. KGaA, Weinheim, Germany, 2002, p. 135; (b) G. G. Scherer, Fuel Cells II, Springer-Verlag, Berlin, 2008, p. 65.
- (a) E. C. Wagner and W. H. Millett, Org. Synth., 1939, 19, 12; (b) J. B. Wright, Chem. Rev., 1951, 48, 397; (c) P. N. Preston, Chem. Rev., 1974, 74, 279.
- 4 (a) B. M. Trost, Science, 1991, 254, 147; (b) K. Barta and P. C. Ford, Acc. Chem. Res., 2014, 47, 1503.
- (a) G. E. Dobereiner and R. H. Crabtree, Chem. Rev., 2010, 110, 681; (b) A. J. A. Watson and J. M. J. Williams, Science, 2010, 329, 635; (c) J. Moran and M. J. Krische, Pure Appl. Chem., 2012, 84, 1729.
- 6 (a) T. Kondo, S. Yang, K. Huh, M. Kobayashi, S. Kotachi and Y. Watanabe, Chem. Lett., 1991, 1275; (b) L. Li, Q. Luo, H. Cui, R. Li, J. Zhang and T. Peng, ChemCatChem, 2018, 10, 1607; (c) T. Hille, T. Irrgang and R. Kempe, Chem. - Eur. J., 2014, 20, 5569; (d) A. K. Sharma, H. Joshi, R. Bhaskar and A. K. Singh, Dalton Trans., 2017, 46, 2228; (e) K. Tateyama, K. Wada, H. Miura, S. Hosokawa, R. Abe and M. Inoue, Catal. Sci. Technol., 2016, **6**, 1677; (f) K. J. Won, H. Jinling, Y. Kazuya and M. Noritaka, *Chem.* Lett., 2009, 920; (g) Z. Xu, X. Yu, X. Sang and D. Wang, Green Chem., 2018, 20, 2571; (h) K. Tateyama, K. Wada, H. Miura, S. Hosokawa, R. Abe and M. Inoue, Catal. Sci. Technol., 2016, 6, 1677.
- 7 R. M. Bullock, Catalysis Without Precious Metals, Wiley-VCH, Weinheim, 2010.
- 8 (a) Z. Xu, D.-S. Wang, X. Yu, Y. Yang and D. Wang, Adv. Synth. Catal., 2017, 359, 3332; (b) P. Daw, Y. Ben-David and D. Milstein, ACS Catal., 2017, 7, 7456; (c) K. Das, A. Mondal and D. Srimani, J. Org. Chem., 2018, 83, 9553; (d) A. J. Blacker, M. M. Farah, M. I. Hall, S. P. Marsden, O. Saidi and J. M. J. Williams, Org. Lett., 2009, 11, 2039.
- 9 For selected reviews, see: (a) S. Z. Tasker, E. A. Standley and T. F. Jamison, *Nature*, 2014, 509, 299; (b) A. Valentine and P. Ananikov, ACS Catal., 2015, 5, 1964.
- 10 (a) M. Vellakkaran, K. Singh and D. Banerjee, ACS Catal., 2017, 7, 8152; (b) K. Singh, M. Vellakkaran and D. Banerjee, Green Chem., 2018, 20, 2250; (c) J. Das, K. Singh, M. Vellakkaran and D. Banerjee, Org. Lett., 2018, 20, 5587-5591; (d) K. Singh, L. M. Kabadwal, S. Bera, A. Alanthadka and D. Banerjee, J. Org. Chem., 2018, 83, 15406.
- 11 For quinoxaline synthesis, see: (a) F. Xie, M. Zhang, H. Jiang, M. Chen, W. Lv, A. Zheng and X. Jian, Green Chem., 2015, 17, 279; (b) P. Daw, A. Kumar, N. A. Espinosa-Jalapa, Y. Diskin-Posner, Y. Ben-David and D. Milstein, ACS Catal., 2018, 8, 7734; (c) M. Mastalir, M. Glatz, E. Pittenauer, G. Allmaier and K. Kirchner, Org. Lett., 2019, 21, 1116.