Volume 14 Number 44 28 November 2023 Pages 12389-12800

Chemical Science

rsc.li/chemical-science



ISSN 2041-6539



EDGE ARTICLE

Felipe García, Pablo García-Álvarez *et al.* Fast and scalable solvent-free access to Lappert's heavier tetrylenes $E\{N(SiMe_3)_2\}_2$ (E = Ge, Sn, Pb) and $ECI\{N(SiMe_3)_2\}$ (E = Ge, Sn)

Chemical Science

EDGE ARTICLE

Check for updates

Cite this: Chem. Sci., 2023, 14, 12477

All publication charges for this article have been paid for by the Royal Society of Chemistry

Fast and scalable solvent-free access to Lappert's heavier tetrylenes $E\{N(SiMe_3)_2\}_2$ (E = Ge, Sn, Pb) and $ECl\{N(SiMe_3)_2\}$ (E = Ge, Sn)[†]

Javier A. Cabeza, ^(b) ^a Javier F. Reynes, ^a Felipe García, ^(b) ^{*ab} Pablo García-Álvarez ^(b) ^{*a} and Rubén García-Soriano ^(b) ^a

Iconic Lappert's heavier tetrylenes $E\{N(SiMe_3)_2\}_2$ (E = Ge (1), Sn (2), Pb (3)) have been efficiently prepared from $GeCl_2 \cdot (1,4-dioxane)$, $SnCl_2$ or $PbCl_2$ and $Li\{N(SiMe_3)_2\}$ *via* a completely solvent-free one-pot mechanochemical route followed by sublimation. This fast, high-yielding and scalable approach (2 has been prepared in a 100 mmol scale), which involves a small environmental footprint, represents a remarkable improvement over any synthetic route reported over the last five decades, being a so far rare example of the use of mechanochemistry in the realm of main group chemistry. This solventless route has been successfully extended to the preparation of other heavier tetrylenes, such as ECl $\{N(SiMe_3)_2\}$ (E = Ge (4), Sn (5)).

Received 29th May 2023 Accepted 24th September 2023

DOI: 10.1039/d3sc02709k

rsc.li/chemical-science

Introduction

Over the last two decades the main group arena has experienced a renaissance, from fundamental structural studies, through bonding and reactivity, to applications in catalysis and materials,^{1,2} and the development of new synthetic approaches has proven fundamental to the advancement of chemistry and its neighbouring fields.³

In this context, mechanochemistry represents an effective alternative to classical solution-based methods since it allows for chemical transformations to proceed with minimal (or no) solvent involvement, which has a profound impact, not only reducing solvent waste, but also eliminating time- and energy-consuming solvent purification and removal steps. Hence, mechanosynthesis has been growing as powerful alternative to solution-based thermochemistry for the last two decades⁴ in a wide range of fields.^{5–12} However, it remains underrepresented across the main group element arena.^{8,13}

On the other hand, heavier carbene analogues, also known as heavier tetrylenes (HTs), are currently receiving increasing attention, not only for their rich and unique fundamental chemistry (small molecule activation, insertion into σ -bonds, catalysis, *etc.*)^{14,15} but also for their rising use as ligands in coordination chemistry and homogeneous catalysis.^{16,17} In fact, HT species can be very strong electron-donating ligands,¹⁸ stronger than NHCs, being also able to cooperate with the metal in substrate activation processes.¹⁹

With these two precedents in mind, we decided to revisit the currently used synthetic routes to $E\{N(SiMe_3)_2\}_2$ (E = Ge (1), Sn (2), Pb (3)), reported by both Lappert and Zuckerman (only 2) in 1974.²⁰ These are some of the first HTs ever reported different from the long-known heavier group 14 (Ge, Sn and Pb) dihalides. Notably, compounds 1–3 have an extensive chemistry (*e.g.*, materials chemistry,^{21a-c} metal-free catalysis,^{21d,e} CH activation,^{21f,g} coordination chemistry^{16n-p,22}) as well as being popular precursors to other HTs.^{15b,m,n,16p,23} As proof of their synthetical value, compounds 1–3 are commercially available from various chemical suppliers (CAS numbers 55290-25-0, 59863-13-7 and 55147-59-6).

In addition to the original reports (in the 70's), several routes have been described for the synthesis of **1–3** (see Table S1 in the ESI[†]).^{20,24} In all cases, the solution-based transmetalation process comprises the reaction of Li{N(SiMe₃)₂} (prepared *in situ* from *n*BuLi and HN(SiMe₃)₂ or commercially obtained) with the corresponding tetrel dichloride (*i.e.*, ECl₂, E = Ge, Sn and Pb), followed by one or more purification steps (*i.e.*, solvent evaporation, addition of a different solvent, filtration, solvent evaporation ^{20b,24d} and distillation/sublimation;^{20b} filtration, solvent evaporation and distillation/sublimation;^{24a,c,e} or solvent evaporation and distillation/sublimation;^{24a,c,e} or solvent evaporation and distillation/sublimation;^{24b,f}) to remove the LiCl produced and other impurities. In addition, these syntheses require environmentally hazardous solvents (*e.g.*, diethyl ether, tetrahydrofuran, hexane, toluene or benzene) that need to be previously dried and deoxygenated (see Fig. 1).



View Article Online

^aDepartamento de Química Orgánica e Inorgánica-IUQOEM, Centro de Innovación en Química Avanzada (ORFEO-CINQA) Universidad de Oviedo, 33071 Oviedo, Spain. E-mail: garciafelipe@uniovi.es; pga@uniovi.es

^bSchool of Chemistry, Monash University, Clayton, Victoria 3800, Australia. E-mail: Felipe.Garcia@monash.edu

[†] Electronic supplementary information (ESI) available: Materials and methods, detailed synthetic procedures, full characterization including ¹H and ¹³C NMR spectra of all compounds. See DOI: https://doi.org/10.1039/d3sc02709k

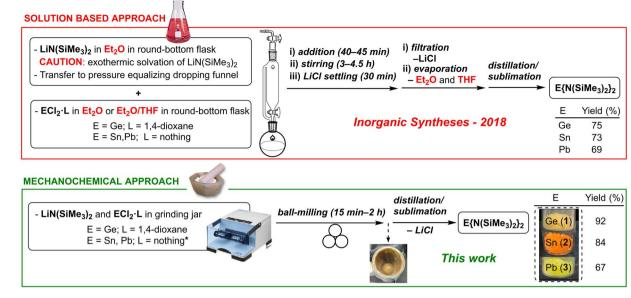


Fig. 1 Conventional solution-based (ref. 24c) vs. mechanochemical syntheses (this work) for compounds 1-3.

Herein, five decades after their first report, we demonstrate that Lappert's homoleptic heavier tetrylenes $E\{N(SiMe_3)_2\}_2$ (E = Ge (1), Sn (2), Pb (3)) as well as the heteroleptic derivatives ECl $\{N(SiMe_3)_2\}$ (E = Ge (4), Sn (5)) can be efficiently prepared in the absence of any solvent using a novel mechanochemical approach (see Fig. 1).

Results and discussion

Synthesis of $E{N(SiMe_3)_2}_2$ (E = Ge (1), Sn (2) and Pb (3))

Firstly, a 2:1 mixture of solid $Li\{N(SiMe_3)_2\}$ and $GeCl_2 \cdot (1,4-dioxane)$ was ball-milled at 30 Hz at room temperature. After 15 min, an aliquot of the crude reaction mixture was analysed by *ex situ* ¹H NMR in C₆D₆, showing almost quantitative formation of compound **1** (Fig. S1;† sharp singlet at 0.33 ppm (ref. 25)). In contrast, under analogous conditions, the reaction of $Li\{N(SiMe_3)_2\}$ with SnCl₂ afforded a 22 : 78 mixture of **2** and Li $\{N(SiMe_3)_2\}$ (determined by the integral ratio of the singlets at 0.30 (ref. 25) and 0.13 (ref. 26) ppm in the ¹H NMR spectrum of the crude mixture, Fig. S4†) after 15 min. Given the incomplete conversion, longer reaction times were attempted. However, only a slight increase in the amount of **2** was observed after 16 h (reaching a 24 : 76 ratio between **2** and $Li\{N(SiMe_3)_2\}$; Fig. S6†).

The absence of a 1,4-dioxane solvate molecule in SnCl₂ was claimed as responsible for the slow progress observed for the formation of stannylene 2 compared to that of germylene 1, in which one equivalent of 1,4-dioxane is present in the reaction medium. In order to assess if the presence of 1,4-dioxane improved the reaction outcome, the synthesis of 2 was attempted using a minute amount of 1,4-dioxane ($\eta = 4 \times 10^{-4}$).²⁷ Still, this approach did not produce any improvement after 15 min of ball-milling (Fig. S7†). However, it significantly accelerated the reaction conversion after 5 h, leading to an 86 : 14 mole ratio between 2 and Li{N(SiMe₃)₂} (Fig. S8†), *cf.* 24 : 76 mole ratio for neat grinding after 16 h.

Considering the importance of solvent molecules and solvated species in the main-group arena,^{28,29} together with the concept of "solvate-assisted grinding", recently proposed by Hanusa *et al.*,³⁰ we mimicked the solvation conditions existing throughout the formation of **1** by using η -solvate (η ^{solv}), which we outlined as the formal number of solvate molecules per metal centre. Hence, the synthesis of **2** was carried out by adding one equivalent of 1,4-dioxane to the mixture of reagents (η ^{solv} = 1).

To our delight, this approach allowed the formation of 2 almost quantitatively after 15 min of ball milling at 30 Hz (an aliquot of the crude was analysed by ¹H NMR, showing a sharp singlet at 0.30 ppm; Fig. S9[†]). The external addition of an amount of liquid additive for 2 equals the formal intrinsic solvation value, determined by using the $GeCl_2 \cdot (1, 4\text{-}dioxane)$ starting material, which allowed to mimic the faster reaction kinetics observed for the synthesis of **1**. Notably, while η^{solv} value remains constant on descending the group, η decreases due to the increased atomic weight of the tetrel element (0.21 and 019, for **1** and **2**, respectively). In this manner, η^{solv} allows to readily quantify the amount of solvent additives involved when solvated and unsolvated species are directly compared. However, whether 1,4-dioxane increases reaction kinetics via changes in the rheology of the reaction mixture and/or the formation of more reactive solvate species requires further investigation.

To complete the triad, plumbylene **3** was obtained under the same experimental conditions used for **2**. Thus, a 2:1:1 mixture of solid Li{N(SiMe₃)₂}, PbCl₂ and 1,4-dioxane (*i.e.*, 500 μ L, $\eta^{solv} = 1$, which corresponds to $\eta = 0.16$) was ball-milled at 30 Hz at room temperature. After 15 min, an aliquot of the crude reaction outcome was analysed by ¹H NMR in C₆D₆, showing the formation of **3** (singlet at 0.25 ppm (ref. 25)) and an unknown species (singlet at 0.28 ppm), exhibiting signals of similar intensity (Fig. S13†). Longer reaction times (45 min) greatly

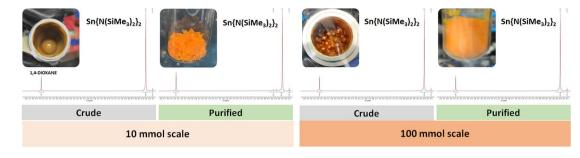


Fig. 2 Side-by-side comparison of the 10 and 100 mmol scale reactions (left and right, respectively) for the synthesis of $Sn{N(SiMe_3)_2}$ (2). The inserts display the crude product obtained in 10 mL and the 250 mL stainless steel jars, and the resulting isolated product stored in a 20 mL vial and a 100 mL Schlenk tube for the small and large scales, respectively. See ESI† for expanded NMRs.

increased the amount of **3** (Fig. S14[†]), with no further evolution after 2 h of ball-milling (Fig. S15[†]).

Having developed a new optimised mechanochemical method for the formation of **1**, **2** and **3** as major products, these species were isolated by distillation/sublimation of the crude reaction outcomes in yields of 92%, 84% and 67%, respectively, and characterised employing multinuclear NMR (Fig. 2, S2, S3, S10–S12, S16–S18†).²⁵

Comparative assessment of the environmental footprint

Sustainability and environmental footprint has become increasingly important in synthetic chemistry.³¹⁻³³ However, detailed comparisons between mechanochemical and conventional solution-based methodologies remain rare, especially for the chemistry of main group elements.^{34,35} Therefore, we compared our approach to compounds **1–3** with a contrasted solution-based synthetic route published recently (2018) in *Inorganic Syntheses*.^{24e} Qualitatively, a step-by-step comparison of the different steps required to prepare **1–3** indicates the advantages of the mechanochemical solventless route (fewer steps, less complexity, fewer hazards, shorter times, less waste management and less energy consumption to achieve comparable or better product yields).

In a quantitative manner, a green chemistry metrics $(GCM)^{36}$ approach was used for comparison. The environmental factor (*E*-factor),³⁷ atom economy (AE), process mass intensity (PMI), and reaction mass efficiency (RME) for both synthetic routes

Table 1	Comparison	of green	metrics	between	mechanochemical				
and a model conventional solution-based route for 1–3									

Compound	E-factor	PMI	RME (%)	AE (%)	Yield (%)
Mechanocher	mical route (t	his work)			
1	0.57	1.57	63.9	69.4	92
2	$0.70/0.45^{a}$	1.70	70.4	83.8	84
3	1.06/0.79 ^a	2.06	57.7	86.2	67
Solution-base	d route ^{24c}				
1	2.53	18.07	52.1	69.4	75
2	1.48	12.42	61.2	83.8	73
3	1.56	12.62	59.4	86.2	69

^a Treating 1,4-dioxane as a "solvent".

This article is licensed under a Creative Commons Attribution-NonCommercial 3.0 Unported Licence pen Access Article. Published on 28 septembre 2023. Downloaded on 2024-08-18 01:05:19.

were calculated (see Table 1; and ESI†). Under mechanochemical conditions, lower *E*-factors were observed (0.57, 0.70 and 1.06 *vs.* 2.53, 1.48 and 1.56) even though the energy consumption of the solvent purification and deoxygenation steps of the solution route was not taken into account. In the case of 2 and 3, if the liquid additive used is considered as a solvent, the *E*-factor is further reduced (from 0.70 and 1.06 to 0.45 and 0.79, respectively). The PMI for the mechanochemical synthesis showed much lower values (1.57, 1.70 and 2.06) than their solution-based counterparts (18.07, 12.42 and 12.62). However, since both approaches use the same reagents, RME and AE values are comparable (depending on the yield of isolated products) and equal, respectively, for both processes.

Upscaled synthesis of Sn{N(SiMe₃)₂}₂ (2)

Currently, one of the major challenges for the broader adoption of mechanochemical methodologies is its ability to be implemented at large preparative scales.³⁸ This is especially needed in the main group field, where examples of compounds, complexes and materials at large scales are scarce.³⁵

Based on this, we set off to upscale the route to compound 2, which is the most used precursor of the series to prepare other HTs (stannylenes in this case),^{15b,m,n,16p,23} using a scale-up batch approach employing a planetary ball mill. A 250 mL jar was used to produce 2 in a 100 mmol scale by milling SnCl₂ (18.96 g, 100 mmol) with Li{N(SiMe₃)₂} (33.46 g, 200 mmol) in the presence of 1,4-dioxane (10 mL, $\eta = 0.19$ and $\eta^{solv} = 1$, respectively) for 30 min. To our delight, the reaction was successfully scaled 10-fold, maintaining an almost quantitative conversion as illustrated by the ¹H NMR of the crude products (see Fig. 2). The larger scale preparation allowed the isolation of 2 by distillation (see Fig. S20–S22†) in a remarkable 88% yield (38.6 g), *cf.* 73% yield for the 100 mmol scale solution-based synthetic route published in *Inorganic Syntheses*,^{24c} demonstrating the suitability of the solventless designed methodology for multigram preparations.

Mechanochemical derivatisation of Lappert's heavier tetrylenes: synthesis of $ECl{N(SiMe_3)_2}$ (E = Ge (4) and Sn (5))

The successful solventless synthesis of 1–3 prompted us to extent our mechanochemical approach to the preparation of other heavier tetrylenes, in particular, the heteroleptic derivatives $ECl\{N(SiMe_3)_2\}$ (E = Ge (4), Sn (5) and Pb (6)).

Chemical Science

Chloroamido-stannylene 5 was first isolated by both Lappert and Zuckerman in 1974 (ref. 20*a* and *c*) as a white solid in *ca*. 50% yield (latter improved to 87% in 1991).³⁹ Compound 5 is conventionally obtained following a solution-based⁴⁰ redistribution reaction between SnCl₂ and 2 (ref. 20*a* and 39) or a 1 : 1 transmetalation reaction of SnCl₂ and Li{N(SiMe₃)₂}.^{20a,c}

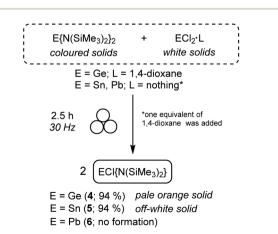
Chlorogermylene 4 has never been isolated, although it has been proposed as a reaction intermediate during the thermal decomposition of germacyclopentenes as a route to germaisonitriles.⁴¹

Lastly, in contrast to the lighter Ge and Sn counterparts, which identities have been fully confirmed³⁹ and proposed using photoelectron spectroscopy,⁴¹ respectively, chloroplumbylene **6** is unknown, to the best of our knowledge.

We chose the synthesis of **4–6** (Scheme 1) by the redistribution approach because no reaction subproducts were expected as well as it will demonstrate the viability of the mechanoderivatisation of compounds **1–3**, which will prove the broad applicability of mechanochemistry towards the synthesis and derivatisation of tetrylene species.

Therefore, a 1:1 mixture of solid 1, 2 or 3 and the corresponding tetrel dihalide $ECl_2 \cdot L$ (E = Ge, Sn, Pb; L = 1,4-dioxane for E = Ge; nothing for E = Sn, Pb), in the presence of one equivalent of 1,4-dioxane for E = Sn, Pb ($\eta^{solv} = 1$), was ballmilled at 30 Hz at room temperature. After 2.5 h, aliquots of the crude reaction mixtures were analysed by *ex situ* ¹H NMR in C_6D_6 . For E = Ge and Sn, these spectra displayed sharp singlets at different chemical shifts from those of 1 and 2, which had entirely disappeared, indicating the formation of 4 (Fig. S23[†]) and 5 (Fig. S26[†]), respectively, as the major reaction products. Both compounds were isolated in 94% yield after evacuating the small amount of 1,4-dioxane present in the reaction medium (see Fig. S24 and S25 for 4 and S27-S29[†] for 5). The NMR data of 5 is consistent with that reported in the literature,^{39,42} being the ¹¹⁹Sn chemical shift at 124 ppm (Fig. S29[†]) particularly informative (note that the ¹¹⁹Sn NMR spectrum of 2 shows a singlet at 769 ppm; Fig. S12[†]).

In contrast, for the heavier tetrel counterpart (E = Pb), no reaction took place after 2.5 h, with homoleptic 3 being the only



Scheme 1 Mechanochemical reactions of homoleptic $E\{N(SiMe_3)_2\}_2$ (E = Ge (1), Sn (2) and Pb (3)) with the corresponding tetrel dihalide to produce heteroleptic $ECl\{N(SiMe_3)_2\}_2$ (E = Ge (4) and Sn (5)).

species observed by NMR analysis (Fig. S30-top[†]). An alternative direct mechanochemical synthesis of heteroleptic **6** was attempted by the 1:1 reaction of PbCl₂ and Li{N(SiMe₃)₂}. Unfortunately, the 1:1 reaction only led to the formation of **3** (Fig. S30-bottom[†]) and unreacted PbCl₂. The presence of unreacted PbCl₂ was evidenced by the existence of a large amount of unsoluble white solid in C₆D₆.

The efficient transformation of the homoleptic diamido-HTs 1 and 2 to the heteroleptic chloroamido-HTs 4 and 5, respectively, encouraged us to seek for further mechanoderivatisations that could show the full potential of mechanochemical approaches in main group chemistry. In this context, since chloroamidostannylene 5 has been utilised in several reports as a precursor to prepare other HTs42,43 employing conventional solution-based protocols; as a proof of concept, we out to mechanochemically synthesise chlorset oguanidinatostannylene SnCl[^{*i*}PrNC{N(SiMe₃)₂}N^{*i*}Pr] (7), previously carried out in diethylether by Růžička et al.,43j by reacting 5 with the carbodiimide ⁱPrNCNⁱPr. To our delight, 20 min of ballmilling at 30 Hz of a 1:1:1 mixture of 5, ⁱPrNCNⁱPr and 1,4dioxane led to the nearly quantitative formation of 7 (Fig. S31⁺), which was isolated in 72% yield (see Fig. S32-S34[†]).⁴⁴

Conclusions

In summary, a novel mechanochemical approach has been used to prepare heavier tetrylenes, allowing the efficient isolation of Lappert's diamidogermylene 1, -stannylene 2 and -plumbylene 3 and their subsequent transformation to the chloroamidogermylene (4) and -stannylene (5) derivatives. Additionally, further mechano-derivatisations are possible (synthesis of 7). These reactions can be readily upscaled, as demonstrated by the preparation of a 100 mmol batch of Sn {N(SiMe₃)₂}₂ (2) in 88% yield.

The solvent-free routes reported in this study surpass all of the solution-based methods reported for their synthesis in the past five decades, as they deliver a rapid, high-yielding, and environmentally benign processes that represent a milestone in the development of mechanochemical methods in the main group arena. The efficient syntheses of **1**–**5** and **7** anticipate that mechanochemistry holds great potential for a more sustainable synthesis of other homoleptic (*i.e.*, amino-/alkyl-/aryl-/phophino-) and heteroleptic HTs, a field that currently remains unexplored.

We hope our manuscript encourages more main group and synthetic chemists to incorporate mechanochemical methodologies in their synthetic toolbox throughout their studies.

Data availability

The associated ESI file[†] contains the data supporting this article (synthetic procedures, characterization data, NMR spectra, green metrics calculations).

Author contributions

R. G.-S. and J. F. R. performed the experimental and characterization activities and wrote the draft of the ESI.[†] The work was Edge Article

conceived by F. G. and P. G.-Á. and supervised by F. G., P. G.-Á. and J. A. C. The manuscript text and the final version of the ESI file[†] were written and revised by F. G., P. G.-Á. and J. A. C.

Conflicts of interest

There are no conflicts to declare.

Acknowledgements

This work has been supported by research grants obtained from Agencia Estatal de Investigación (PID2019-104652GB-I00, PID2021-127407NB-I00, and RED2022-134074-T) and Fundación para el Fomento en Asturias de la Investigación Científica Aplicada y la Tecnología (FICYT) through the Margarita Salas Senior Program (AYUD/2021/59709). F. G. would like to thank Monash University for an affiliate position. The authors also acknowledge the technical support provided by Servicios Científico-Técnicos de la Universidad de Oviedo.

Notes and references

- 1 S. Aldrich and C. Jones, *Chem. Soc. Rev.*, 2016, 45, 763–764 and articles cited therein.
- 2 P. P. Power, Nature, 2010, 463, 171-177.
- 3 T. Chivers and J. Konu, *Comments Inorg. Chem.*, 2009, **30**, 131–176.
- 4 (a) J.-L. Do and T. Friščić, ACS Cent. Sci., 2017, 3, 13–19; (b)
 S. L. James, C. J. Adams, C. Bolm, D. Braga, P. Collier,
 T. Friščić, F. Grepioni, K. D. Harris, G. Hyett and W. Jones, *Chem. Soc. Rev.*, 2012, 41, 413–447; (c) T. Friščić, C. Mottillo
 and H. M. Titi, Angew. Chem., Int. Ed., 2020, 59, 1030–1041.
- 5 (a) F. Cuccu, L. De Luca, F. Delogu, E. Colacino, N. Solin,
 R. Mocci and A. Porcheddu, *ChemSusChem*, 2022, 15,
 e202200362; (b) D. Virieux, F. Delogu, A. Porcheddu,
 F. García and E. Colacino, *J. Org. Chem.*, 2021, 86, 1388513894; (c) J. G. Hernández and C. Bolm, *J. Org. Chem.*,
 2017, 82, 4007-4019; (d) V. Declerck, P. Nun, J. Martinez
 and F. Lamaty, *Angew. Chem., Int. Ed.*, 2009, 48, 9318-9321.
- 6 (a) D. Tan, L. Loots and T. Friščić, Chem. Commun., 2016, 52, 7760–7781; (b) P. Ying, J. Yu and W. Su, Adv. Synth. Catal., 2021, 363, 1246–1271; (c) L. Konnert, B. Reneaud, R. Marcia de Figueiredo, J.-M. Campagne, F. Lamaty, J. Martinez and E. Colacino, J. Org. Chem., 2014, 79, 10132–10142; (d) O. Galant, G. Cerfeda, A. S. McCalmont, S. L. James, A. Porcheddu, F. Delogu, D. E. Crawford, E. Colacino and S. Spatari, ACS Sustainable Chem. Eng., 2022, 10, 1430–1439.
- 7 (a) N. R. Rightmire and T. P. Hanusa, *Dalton Trans.*, 2016, 45, 2352–2362; (b) F. Leon and F. Garcia, *Comprehensive Coordination Chemistry III*, 2021, vol. 9, pp. 620–679.
- 8 (a) A. A. Gečiauskaitė and F. García, *Beilstein J. Org. Chem.*, 2017, 13, 2068–2077; (b) D. Tan and F. García, *Chem. Soc. Rev.*, 2019, 48, 2274–2292.
- 9 (a) D. Chen, J. Zhao, P. Zhang and S. Dai, *Polyhedron*, 2019,
 162, 59-64; (b) T. Stolar and K. Užarević, *CrystEngComm*,
 2020, 22, 4511-4525; (c) T. Friščić, *J. Mater. Chem.*, 2010,

20, 7599–7605; (*d*) P. A. Julien, C. Mottillo and T. Friščić, *Green Chem.*, 2017, **19**, 2729–2747.

- 10 V. K. Portnoi, V. A. Leonov, S. E. Filippova, A. I. Logacheva, A. G. Beresnev and I. M. Razumovskii, *Inorg. Mater.*, 2016, 52, 895–901.
- 11 (a) B. Szczesniak, S. Borysiuk, J. Choma and M. Jaroniec, Mater. Horiz., 2020, 7, 1457–1473; (b) T. F. Grigorieva, A. P. Barinova and N. Z. Lyakhov, J. Nanopart. Res., 2003, 5, 439–453.
- 12 (a) D. Braga, L. Maini and F. Grepioni, *Chem. Soc. Rev.*, 2013,
 42, 7638–7648; (b) Z. X. Ng, D. Tan, T. Wei Liang, F. Leon,
 X.-Y. Shi, Y. Sim, Y. Li, R. Ganguly, Z. Yanli, M. Sharmarke and F. García, *Angew. Chem., Int. Ed.*, 2021, 60, 17481–17490; (c) M. M. Haskins and M. J. Zaworotko, *Cryst. Growth Des.*, 2021, 21, 4141–4150.
- 13 (a) D. Jedrzkiewicz, J. Mai, J. Langer, Z. Mathe, N. Patel, S. DeBeer and S. Harder, Angew. Chem., Int. Ed., 2022, 61, e202200511; (b) J. Wang, R. Ganguly, L. Yongxin, J. Díaz, H. S. Soo and F. García, Dalton Trans., 2016, 45, 7941-7946; (c) N. R. Rightmire, T. P. Hanusa and A. L. Rheingold, Organometallics, 2014, 33, 5952-5955; (d) R. F. Koby, T. P. Hanusa and N. D. Schley, J. Am. Chem. Soc., 2018, 140, 15934-15942; (e) R. F. Koby, A. M. Doerr, N. R. Rightmire, N. D. Schley, B. K. Long and T. P. Hanusa, Angew. Chem., Int. Ed., 2020, 59, 9542-9548; (f) I. R. Speight, S. C. Chmely, T. P. Hanusa and A. L. Rheingold, Chem. Commun., 2019, 55, 2202-2205; (g) I. R. Speight and T. P. Hanusa, *Molecules*, 2020, 25, 570; (h) Y. Sim, D. Tan, R. Ganguly, Y. Li and F. García, Chem. Commun., 2018, 54, 6800-6803; (i) Y. Sim, Y.-X. Shi, R. Ganguly, Y. Li and F. García, Chem.-Eur. J., 2017, 47, 11279-11285; (j) P. Gao, J. Jiang, S. Maeda, K. Kubota and H. Ito, Angew. Chem., Int. Ed., 2022, 61, e202207118; (k) R. Takahashi, A. Hu, P. Gao, Y. Gao, Y. Pang, T. Seo, J. Jiang, S. Maeda, H. Takaya, K. Kubota and H. Ito, Nat. Commun., 2021, 12, 6691; (l) Y.-X. Shi, K. Xu, J. Clegg, R. Ganguly, H. Hirao, T. Friscic and F. García, Angew. Chem., Int. Ed., 2016, 55, 12736-12740; (m) R. F. Koby, M. Doerr, N. R. Rightmire, N. D. Schley, A. W. W. Brennessel, B. K. Long and T. P. Hanusa, Chem.-Eur. J., 2021, 27, 8195-8202; (n) R. F. Koby, N. D. Schley and T. P. Hanusa, Angew. Chem., Int. Ed., 2021, 60, 21174-21178.
- 14 Selected recent reviews on general chemistry of HTs (they might include coordination chemistry): (a) S. Yao, A. Saddington, Y. Xiong and M. Driess, Acc. Chem. Res., 2023, 56, 475-488; (b) Y. Zhang, L. Wu and H. Wang, Coord. Chem. Rev., 2023, 477, 214942-214961; (c) L. Wang, Y. Li, Z. Li and M. Kira, Coord. Chem. Rev., 2022, 457, 214413-214431; (d) S. Yao, Y. Xiong, A. Saddington and M. Driess, Chem. Commun., 2021, 57, 10139-10153; (e) S. Fujimori and S. Inoue, Eur. J. Inorg. Chem., 2020, 33, 3131-3142; (f) S. Khan and H. W. Roesky, Chem.-Eur. J., 2019, 25, 1636-1648; (g) S. S. Sen and H. W. Roesky, Chem. Commun., 2018, 54, 5046-5057; (h) N. Muthukumaran, K. Velappan, K. Gour and G. Prabusankar, Coord. Chem. Rev., 2018, 377, 1-43; (i) T. J. Hadlington, M. Driess and

C. Jones, *Chem. Soc. Rev.*, 2018, **47**, 4176–4197; (*j*) R. Tacke and T. Ribbeck, *Dalton Trans.*, 2017, **46**, 13628–13659.

- 15 Selected reviews on general chemistry of HTs (they might include coordination chemistry): (a) E. Rivard, Chem. Soc. Rev., 2016, 45, 989-1003; (b) C. Marschner, Eur. J. Inorg. Chem., 2015, 23, 3805-3820; (c) G. Prabusankar, A. Sathyanarayana, P. Suresh, C. N. Babu, K. Srinivas and B. P. R. Metla, Coord. Chem. Rev., 2014, 269, 96-133; (d) K. Izod, Coord. Chem. Rev., 2013, 257, 924-945; (e) Y. Xiong, S. Yao and M. Driess, Angew. Chem., Int. Ed., 2013, 52, 4302-4311; (f) R. S. Ghadwal, R. Azhakar and H. W. Roesky, Acc. Chem. Res., 2013, 46, 444-456; (g) S. K. Mandal and H. W. Roesky, Acc. Chem. Res., 2012, 45, 298-307; (h) M. Asay, C. Jones and M. Driess, Chem. Rev., 2011, 111, 354-396; (i) S. Yao, Y. Xiong and M. Driess, Organometallics, 2011, 30, 1748-1767; (j) S. K. Mandal and H. W. Roesky, Chem. Commun., 2010, 46, 6016-6041; (k) M. Kira, Chem. Commun., 2010, 46, 2893-2903; (l) V. Y. Lee and A. Sekiguchi, in Organometallic Compounds of Low Coordinate Si, Ge, Sn and Pb: From Phantom Species to Stable Compounds, Wiley-VCH, Chichester, UK, 2010; (m) Y. Mizuhata, T. Sasamori and N. Tokitoh, Chem. Rev., 2009, 109, 3479-3511; (n) A. V. Zabula and F. E. Hahn, Eur. J. Inorg. Chem., 2008, 33, 5165-5179.
- 16 For reviews more focused on the coordination chemistry of HTs, see: (a) J. A. Cabeza and P. García-Álvarez, Chem.-Eur. J., 2023, 29, e202203096; (b) V. L. Lee, Eur. J. Inorg. Chem., 2022, e202200175; (c) R. J. Somerville and J. Campos, Eur. J. Inorg. Chem., 2021, 3488-3498; (d) M. Gosh and S. Khan, Dalton Trans., 2021, 50, 10674-10688; (e) J. A. Cabeza, P. García-Alvarez and C. J. Laglera-Gándara, Eur. J. Inorg. Chem., 2020, 784-795; (f) M. Saito, Acc. Chem. Res., 2018, 51, 160–169; (g) M. C. Lipke, A. L. Liberman-Martin and T. D. Tilley, Angew. Chem., Int. Ed., 2017, 56, 2260-2294; (h) J. Y. Corey, Chem. Rev., 2016, 116, 11291-11435; (i) L. Alvarez-Rodriguez, J. A. Cabeza, P. Garcia-Alvarez and D. Polo, Coord. Chem. Rev., 2015, 300, 1-28; (j) J. Baumgartner and C. Marschner, Rev. Inorg. Chem., 2014, 34, 119-152; (k) B. Blom, M. Stoelzel and M. Driess, Chem.-Eur. J., 2013, 19, 40-62; (l) R. Waterman, P. G. Hayes and T. D. Tilley, Acc. Chem. Res., 2007, 40, 712-719; (m) M. Okazaki, H. Tobita and H. Ogino, Dalton Trans., 2003, 493-506; (n) M. F. Lappert and R. S. Rowe, Coord. Chem. Rev., 1990, 100, 267-292; (o) W. Petz, Chem. Rev., 1986, 86, 1019-1047; (p) M. F. Lappert and P. P. Power, J. Chem. Soc., Dalton Trans., 1985, 51-57.
- 17 For a review more focused on catalysis with HT-metal complexes, see: Y.-P. Zhou and M. Driess, *Angew. Chem., Int. Ed.*, 2019, **58**, 3715–3728.
- 18 See, for example: (a) Z. Benedek and T. Szilvási, Organometallics, 2017, 36, 1591–1600; (b) Z. Benedek and T. Szilvási, RSC Adv., 2015, 5, 5077–5086.
- See, for example: (a) Ref. 16c; (b) Y.-P. Zhou,
 S. Raoufmoghaddam, T. Szilvási and M. Driess, Angew. Chem., Int. Ed., 2016, 55, 12868–12872; (c) D. Gallego,
 A. Bruck, E. Irran, F. Meier, M. Kaupp, M. Driess and
 J. F. Hartwig, J. Am. Chem. Soc., 2013, 135, 1561–15626; (d)

B. Blom, S. Enthaler, S. Inoue, E. Irran and M. Driess, J. Am. Chem. Soc., 2013, 135, 6703-6713; (e) M. E. Fasulo,
M. C. Lipke and T. D. Tilley, Chem. Sci., 2013, 4, 3882-3887; (f) E. Calimano and T. D. Tilley, Organometallics, 2010, 29, 1680-1692; (g) E. Calimano and T. D. Tilley, J. Am. Chem. Soc., 2009, 131, 11161-11173; (h) K. E. Litz,
J. E. Bender IV, J. W. Kampf and M. M. B. Holl, Angew. Chem., Int. Ed. Engl., 1997, 36, 496-498.

- 20 (a) D. H. Harris and M. F. Lappert, J. Chem. Soc., Chem. Commun., 1974, 895–896; (b) M. J. S. Gynane, D. H. Harris, M. F. Lappert, P. P. Power, P. Rivière and M. Rivière-Baudet, J. Chem. Soc., Dalton Trans., 1977, 2004–2009; (c) C. D. Schaeffer and J. J. Zuckerman, J. Am. Chem. Soc., 1974, 96, 7160–7162.
- 21 See, for example: (a) M. S. Seifner, F. Biegger, A. Lugstein, J. Bernardi and S. Barth, Chem. Mater., 2015, 27, 6125–6130; (b) M. R. Buck, A. J. Biacchi, E. J. Popczun and R. E. Schaak, Chem. Mater., 2013, 25, 2163–2171; (c) B. Hernandez-Sanchez, T. J. Boyle, H. D. Pratt, M. A. Rodriguez, L. N. Brewer and D. R. Dunphy, Chem. Mater., 2008, 20, 6643–6656; (d) S. Kobayashi, S. Iwate and S. Shoda, Acta Polym., 1995, 46, 471–475; (e) T. Xing, T. J. Prior and C. Redshaw, Dalton Trans., 2021, 50, 15140–15152; (f) K. A. Miller, J. M. Bartolin, R. M. O'Neill, R. D. Sweeder, T. M. Owens, J. W. Kampf, M. M. Banaszak Holl and N. J. Wells, J. Am. Chem. Soc., 2003, 125, 8986–8987; (g) J. M. Bartolin, A. Kavara, J. W. Kampf and M. M. Banaszak Holl, Organometallics, 2006, 25, 4738–4740.
- 22 See, for example: (a) N. Hidalgo, S. Bajo, J. J. Moreno, C. Navarro-Gilabert, B. Q. Mercado and J. Campos, *Dalton Trans.*, 2019, 48, 9127–9138; (b) J. A. Cabeza, J. M. Fernández-Colinas, P. García-Álvarez and D. Polo, *Inorg. Chem.*, 2012, 51, 3896–3903; (c) J. A. Cabeza, P. García-Álvarez and D. Polo, *Inorg. Chem.*, 2012, 51, 2569–2576; (d) Z. T. Cygan, J. W. Kampf and M. M. Banaszak Holl, *Inorg. Chem.*, 2003, 42, 7219–7226; (e) K. E. Litz, J. W. Kampf and M. M. Banaszak Holl, *J. Am. Chem. Soc.*, 1998, 120, 7484–7492; (f) K. E. Litz, J. E. Bender IV, J. W. Kampf and M. M. Banaszak Holl, *Angew. Chem., Int. Ed.*, 1997, 36, 496–498; (g) S. M. Hawkins, P. B. Hitchcock, M. F. Lappert and A. K. Rai, *J. Chem. Soc. Chem. Commun.*, 1986, 1689–1690.
- 23 See, for example: (a) P. Sikora, R. Naumann, C. Förster and K. Heinze, Chem. Sci., 2023, 14, 2489–2500; (b) Y. K. Loh, L. Ying, M. Á. Fuentes, D. C. H. Do and S. Aldridge, Angew. Chem., Int. Ed., 2019, 58, 4847–4851; (c) J. M. Stauber, P. Müller, Y. Dai, G. Wu, D. G. Nocera and C. C. Cummins, Chem. Sci., 2016, 7, 6928–6933; (d) I. Orbjartel, N. A. Pott, M. John and D. Stalke, Organometallics, 2010, 29, 5670– 5675; (e) A. Murso, M. Straka, M. Kaupp, R. Bertermann and D. Stalke, Organometallics, 2005, 24, 3576–3578; (f) A. V. Zabula, T. Pape, A. Hepp, F. M. Schappacher, U. C. Rodewald, R. Pöttgen and F. E. Hahn, J. Am. Chem. Soc., 2008, 130, 5648–5649; (g) T. Gans-Eichler, D. Gudat and M. Nieger, Angew. Chem., Int. Ed., 2002, 41, 1888–1891.
- 24 See, for example: (a) C. D. Schaeffer Jr, L. K. Myers, S. M. Coley, J. C. Otter and C. H. Yoder, *J. Chem. Educ.*,

1990, **67**, 347–349; (b) T. Heidemann and S. Mathur, *Eur. J. Inorg. Chem.*, 2014, 506–510; (c) A. J. Veinot, D. L. Stack, J. A. C. Clyburne and J. D. Masuda, *Inorg. Synth.*, 2018, **37**, 26–31; (d) M. Fischer, M. M. D. Roy, L. L. Wales, M. A. Ellwanger, A. Heilmann and S. Aldridge, *J. Am. Chem. Soc.*, 2022, **144**, 8908–8913; (e) G. Bačić, D. Zanders, B. Mallick, A. Devi and S. T. Barry, *Inorg. Chem.*, 2018, **57**, 8218–8226; (f) A. Herve, A. L. Rodriguez and E. Fouqet, *J. Org. Chem.*, 2005, **70**, 1953–1956.

- 25 The NMR data reported for compounds **1–3** in the *Inorganic Syntheses* method (ref. 24*c*) has been used as reference.
- 26 A ¹H-NMR spectrum of a pure sample of $Li\{N(SiMe_3)\}$ in C_6D_6 is shown in Fig. S5,† showing a singlet at 0.13 ppm.
- 27 It is well known that the use of liquid additives accelerates the solid-state grinding process, mechanochemical technique known as liquid-assisted grinding (LAG). The LAG parameter (η), defined as the ratio of liquid (in μ L) to the combined weights of solid reactants (in mg), permits a systematic comparison of the various grinding techniques (e.g., $\eta = 0$, neat grinding; <1, LAG; ~2–12, paste/slurry; >12, solution)(a) G. A. Bowmaker, *Chem. Commun.*, 2013, **49**, 334–348; (b) T. Friščić and W. Jones, *Cryst. Growth Des.*, 2009, **9**, 1621–1637; (c) T. Friščić, S. L. Childs, S. A. A. Rizvi and W. Jones, *CrystEngComm*, 2009, **11**, 418–426.
- 28 For reviews on main group chemistry see: (a) R. Melen, Science, 2019, 363, 479–484; (b) D. Bourissou, Chem. Rev., 2019, 119, 8229–8230; (c) L. Zhao, S. Pan, N. Holzmann, P. Schwerdtfeger and G. Frenking, Chem. Rev., 2019, 119, 8781–8845.
- 29 A. G. Massey, Main Group Chemistry, Wiley, 2nd edn, 2000.
- 30 H. P. DeGroot and T. P. Hanusa, *Organometallics*, 2021, 40, 3516–3525.
- 31 P. T. Anastas and J. C. Warner, *Green Chemistry: Theory and Practice*, Oxford University Press, New York, 1998, p. 30.
- 32 "United Nations Sustainable Development Goals," can be found under https://sdgs.un.org/goals.
- 33 "Chemistry & Sustainable Development Goals," can be found under https://www.acs.org/content/acs/en/sustainability/ chemistry-sustainable-development-goals.html.
- 34 N. Fantozzi, J.-N. Volle, A. Porcheddu, D. Virieux, F. García and E. Colacino, *Chem. Soc. Rev.*, 2023, DOI: 10.1039/ D2CS00997H, advance article.
- 35 (a) V. K. Singh, A. Chamberlain-Clay, H. C. Ong, F. León,
 G. Hum, M. Y. Par, P. Daley-Dee and F. García, ACS Sustainable Chem. Eng., 2021, 9, 1152–1160; (b) F. Leon,
 C. Li, J. F. Reynes, V. K Singh, X. Lian, H. C. Ong, G. Hum,
 H. Sun and F. García, Faraday Discuss., 2023, 241, 63–78.

- 36 A. Lapkin and D. J. C. Constable, *Green Chemistry Metrics: Measuring and Monitoring Sustainable Processes*, 2008, Print ISBN: 9781405159685, Online ISBN: 9781444305432.
- 37 E. Sheldon, Green Chem., 2007, 9, 1273-1283.
- 38 (a) E. Colacino, V. Isoni, D. Crawford and F. García, *Trends Chem.*, 2021, 3, 335–339; (b) J. F. Reynes, V. Isoni and F. García, *Angew. Chem., Int. Ed.*, 2023, e202300819, DOI: 10.1002/anie.202300819.
- 39 R. W. Chorley, P. B. Hitchock, B. S. Jolly, M. F. Lappert and G. A. Lawless, J. Chem. Soc., Chem. Commun., 1991, 1302– 1303.
- 40 No detailed experimental procedure is given for the synthesis of SnCl{N(SiMe₃)₂} (5) in ref. 20*a* and *c*. A solution-based approach is assumed considering further information provided shortly after (see: P. J. Davidson, D. H. Harris and M. F. Lappert, *J. Chem. Soc., Dalton Trans.*, 1976, 2268–2274) regarding reactivity studies of 5 prepared *in situ*.
- 41 S. Foucat, T. Pigot, G. Pfister-Guillouzo, H. Lavayssière and S. Mazières, *Organometallics*, 1999, **18**, 5322–5329.
- 42 See, for example: (a) H. Braunschweig, R. W. Chorley, P. B. Hitchock, M. F. Lappert and L. J.-M. Pierssens, Angew. Chem., Int. Ed., 1994, 33, 1156–1158; (b) P. B. Hitchock, M. F. Lappert, G. A. Lawless, G. M. de Lima and L. J.-M. Pierssens, J. Organomet. Chem., 2000, 601, 142–146.
- 43 See, for example: (a) H. Braunschweig, R. W. Chorley, P. B. Hitchock and M. F. Lappert, J. Chem. Soc., Chem. Commun., 1992, 1311-1312; (b) H. Braunschweig, B. Gehrhus, P. B. Hitchock and M. F. Lappert, Z. Anorg. Allg. Chem., 1995, 621, 1922-1928; (c) H. Braunschweig, C. Drost, P. B. Hitchock, M. F. Lappert and L. J.-M. Pierssens, Angew. Chem., Int. Ed., 1997, 36, 261-263; (d) C. Drost, P. B. Hitchock, M. F. Lappert and L. J.-M. Pierssens, Chem. Commun., 1997, 1141-1142; (e) Z.-X. Wang and Y.-X. Li, Organometallics, 2002, 21, 4641-4647; (f) Z.-X. Wang, D.-Q. Wang and J.-M. Dou, J. Organomet. Chem., 2003, 665, 205-213; (g) H. Cox, P. B. Hitchock, M. F. Lappert and L. J.-M. Pierssens, Angew. Chem., Int. Ed., 2004, 43, 4500-4504; (h) C. F. Caro, M. P. Coles, P. B. Hitchock, M. F. Lappert and L. J.-M. Pierssens, Dalton Trans., 2011, 40, 9821-9983; (i) H. Vaňkátová, L. Broeckaert, F. De Proft, R. Olejník, J. Turek, Z. Padělková and A. Růžička, Inorg. Chem., 2011, 50, 9454-9464; (j) T. Chlupatý, Z. Padělková, F. De Proft, R. Willem and A. Růžička, Organometallics, 2012, 31, 2203-2211; (k) W.-C. Chang, A. Raj, H. Hiramatsu, H.-J. Li, M. S. Ziegler, Y. Lin, S. Huanga and H.-J. Liu, Chem. Commun., 2020, 56, 6786-6789.
- 44 The NMR data reported for compound 7 in ref. 43*j* has been used as reference.