## ChemComm

## COMMUNICATION

Check for updates

Cite this: Chem. Commun., 2019, 55, 5938

Received 20th March 2019, Accepted 24th April 2019

DOI: 10.1039/c9cc02210d

rsc.li/chemcomm

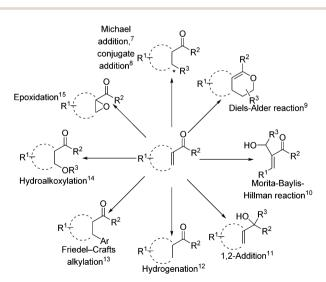
Pd-catalyzed synthesis of  $\alpha$ , $\beta$ -unsaturated ketones by carbonylation of vinyl triflates and nonaflates $\dagger$ 

Shaoke Zhang, 🔟 Helfried Neumann 🔟 and Matthias Beller 🕩 \*

A general and highly chemoselective Pd-catalyzed protocol for the synthesis of  $\alpha$ , $\beta$ -unsaturated ketones by carbonylation of vinyl triflates and nonaflates is presented. Applying the specific monophosphine ligand cataCXium<sup>®</sup> A, the synthesis of various vinyl ketones as well as carbonylated natural product derivatives proceeds in good yields.

 $\alpha,\beta$ -Unsaturated ketones represent a class of highly valuable intermediates in organic synthesis, which continue to attract the interest of academic and industrial researchers for various applications.<sup>1</sup> As illustrated in Scheme 1, a wide range of diverse compounds including pharmaceuticals,<sup>2</sup> polymers,<sup>3</sup> flavors,<sup>4</sup> and biologically<sup>5</sup> or optically<sup>6</sup> important molecules can be conveniently synthesized from such starting materials.

Traditionally,  $\alpha$ , $\beta$ -unsaturated ketones are synthesized *via* multistep reactions, *e.g.* sulfide or sulfoxide dehydrogenation,<sup>16</sup>



Scheme 1 Selected transformation of  $\alpha$ ,  $\beta$ -unsaturated ketones.

Leibniz-Institut für Katalyse an der Universität Rostock e.V, Albert-Einstein-Strasse 29a, 18059 Rostock, Germany. E-mail: matthias.beller@catalysis.de † Electronic supplementary information (ESI) available. See DOI: 10.1039/c9cc02210d enamine transformations,<sup>17</sup> Aldol<sup>18</sup> or Knoevenagel condensation,<sup>19</sup> as well as the so-called Saegusa oxidation.<sup>20</sup> More recently, protocols based on the dehydrogenation of ketones,<sup>21</sup> alcohols<sup>22</sup> and alkenes,<sup>23</sup> or the carbonylation of alkynes<sup>24</sup> and vinyl iodides,<sup>25</sup> *etc.*<sup>26</sup> became popular, too. Despite all these achievements, the search for alternative procedures for this class of building blocks remains a challenging but rewarding task.

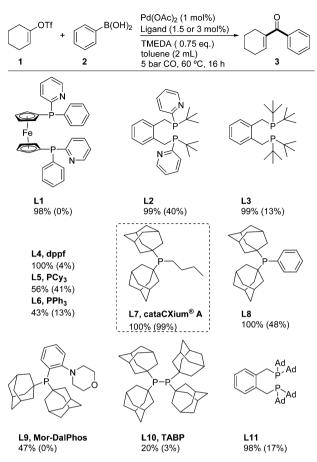
CHEMISTRY

**View Article Online** 

Based on our long standing interest in reductive carbonylations and alkoxycarbonylations,<sup>27</sup> we envisioned the synthesis of  $\alpha$ , $\beta$ -unsaturated ketones *via* carbonylative coupling reactions of phenylboronic acids and CO with vinyl triflates or nonaflates easily derived from ketones. Herein, we report a general and selective palladium catalyst system which allows for such transformations.

In our initial experiments, we investigated the carbonylation of cyclohexenyl triflate (1) in the presence of phenylboronic acid using previously optimized carbonylative coupling reaction conditions (1 mol% Pd(OAc)2, 1.5 mol% ligand, 0.75 eq. TMEDA in 2 mL toluene with 5 bar CO).28 As shown in Scheme 2, standard mono- and bidentate phosphines, focusing especially on bulky ligands, were tested for this benchmark reaction. Ligands L1 and L2 with integrated basic sites (pyridine), which recently have been proven to be highly efficient in various carbonylation reactions,<sup>29</sup> as well as commercially available ligands L3-L6 were not suitable for this transformation giving in general low or no yield of the desired product 3. Here, in most cases decomposition of the substrate was observed. In contrast, when applying cataCXium<sup>®</sup> A (BuPAd<sub>2</sub>, L7), the reaction proceeded extremely well to give the desired product in quantitative yield (99%). Based on this result of cataCXium® A, we also tested other sterically hindered adamantyl-substituted ligands (L8-L11), however, 3 was obtained in only 48% or lower yield.<sup>30</sup>

Next, critical reaction parameters including [Pd] and ligand concentration, temperature, and solvent were investigated. As shown in Table 1, control experiments without  $Pd(OAc)_2$  and/or ligand revealed no formation of the desired product (Table 1, entries 2–4). Notably, the catalyst loading can be decreased to only 0.1 mol% resulting in a slight decrease of the yield from 99% to 82% (Table 1, entries 5–7), which indicated the efficiency



Scheme 2 Pd-catalyzed synthesis of 1-cyclohexenyl phenyl ketone in the presence of different ligands. Reaction conditions: 0.5 mmol 1, 1.2 eq. of 2, 1.5 mol% for diphosphines, 3 mol% for monophophines, in argon. Yields and conversions were determined by GC with *n*-hexadecane as standard, the values given within parentheses refer to the yields of 3 while the other values refer to the conversions of 1.

 $\label{eq:table_$ 

| $1 \qquad 2 \qquad \begin{array}{c} Pd(OAc)_2 \\ \hline cataCXium^{@} A \\ TMEDA (0.75 eq.) \\ Solvent (2 mL) \\ 3 \end{array} \qquad \begin{array}{c} 0 \\ \hline 0 \\ TMEDA (0.75 eq.) \\ Solvent (2 mL) \\ 3 \end{array}$ |                                |  |         |                        |                    |
|--|--------------------------------|--|---------|------------------------|--------------------|
| Entry  | Pd(OAc) <sub>2</sub> /<br>mol% | <b>cataCXium<sup>®</sup></b><br>A/mol% | Solvent | $T/^{\circ}\mathbf{C}$ | Conv.<br>(yield)/% |
| 1  | 1                              | 3                                      | Toluene | 60                     | 100 (99)           |
| 2  | 1                              | 0                                      | Toluene | 60                     | 20 (0)             |
| 3  | 0                              | 3                                      | Toluene | 60                     | 0 (0)              |
| 4  | 0                              | 0                                      | Toluene | 60                     | 11 (O)             |
| 5  | 0.5                            | 1.5                                    | Toluene | 60                     | 100 (99)           |
| 6  | 0.1                            | 0.3                                    | Toluene | 60                     | 98 (82)            |
| 7  | 0.05                           | 0.15                                   | Toluene | 60                     | 72 (40)            |
| 8  | 0.1                            | 0.3                                    | THF     | 60                     | 96 (56)            |
| 9  | 0.5                            | 1.5                                    | Toluene | 40                     | 75 (46)            |
| 10   | 0.5                            | 1.5                                    | Toluene | 25                     | 29 (12)́           |
| Peaction conditions: 0.5 mmol 1 arcon atmosphere. Vields and con-  |                                |  |         |                        |                    |

Reaction conditions: 0.5 mmol 1, argon atmosphere. Yields and conversions were determined by GC with *n*-hexadecane as standard.

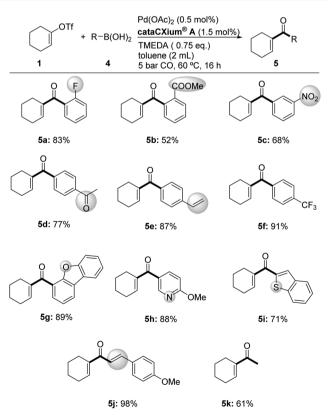
of this catalytic system. Best results for the benchmark reaction at low catalyst loading were obtained at 60  $^\circ C$  and experiments

at R.T. or 40  $^{\circ}$ C showed a significant decrease of the yield of 3 to 12 and 46%, respectively (Table 1, entries 9 and 10).

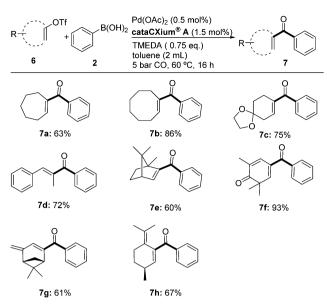
With the optimized reaction conditions in hand, carbonylations of **1** with CO and structurally diverse boronic acids were performed (Scheme 3). Besides phenylboronic acid, eleven other substrates were converted to the corresponding products **5a–5f** in moderate to excellent yields (52–91%). Here, various arylboronic acids substituted by –F, –COOMe, –NO<sub>2</sub>, –COMe, –CH==CH<sub>2</sub>, and –CF<sub>3</sub> in either *ortho-*, *meta-*, or *para*-position gave the desired ketones. In addition, heterocyclic substrates including furan, pyridine, and thiophene derivatives are converted smoothly to the corresponding vinyl heteroaryl ketones in 71–89% yields (**5g–5i**). Notably, vinyl boronic acid was tested too, yielding 98% of the desired divinyl ketone **5j**, which provides possibilities for interesting cyclization reactions.<sup>31</sup>

Apart from aromatic and vinyl boronic acids, also methyl boronic acid can be employed in this transformation to access methyl vinyl ketones, *e.g.* **5k**, which constitute key synthetic intermediates.<sup>32</sup>

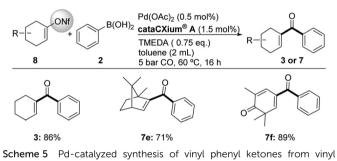
Next, we studied the carbonylation of structurally diverse triflates with CO and phenylboronic acid. As shown in Scheme 4, vinyl triflates with seven- and eight-membered rings were carbonylated successfully under optimized conditions to give 7a and 7b. Similarly, 7c was isolated in 75%. Obviously, this procedure is not limited to cyclic substrates. As an example, the linear vinyl ketone 7d was obtained in 72% yield. Furthermore, functionalization of naturally occurring terpenes can be easily achieved. Hence, derivatives of camphor, ketoisophorone, verbenone, and pulegone



Scheme 3 Pd-catalyzed synthesis of 1-cyclohexenyl aryl ketones. Reaction conditions: 0.5 mmol **1**, 1.2 eq. of **4**, in argon. Isolated yields.



Scheme 4 Pd-catalyzed synthesis of vinyl phenyl ketones. Reaction conditions: 0.5 mmol **6**, 1.2 eq. of **2**, in argon. Isolated yields.

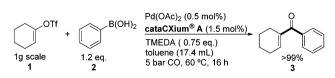


nonaflates. Reaction conditions: 0.5 mmol **8**, 1.2 eq. of **2**, in argon. GC yields with *n*-hexadecane as internal standard.

are smoothly converted to the corresponding vinyl ketones under standard conditions in good isolated yields (7e-7h).

From a synthetic point of view, the use of more stable triflate analogues is interesting due to the easier handling and the avoidance of unwanted side reactions. In this respect, the use of vinyl nonafluorobutanesulfonates (vinyl nonaflates) for the carbonylative synthesis of  $\alpha$ , $\beta$ -unsaturated ketones is appealing. As exemplified in Scheme 5, several nonaflates underwent smooth transformations in up to 89% yield of the desired products 3, 7e and 7f.

Furthermore, our catalytic system was tested on 1 g scale. As showed in Scheme 6, cyclohexenyl triflate 1 was successfully converted to the corresponding carbonylated product 3 in >99% yield.



**Scheme 6** Gram scale synthesis of 1-cyclohexenyl phenyl ketone. Yield was determined by GC with *n*-hexadecane as standard.

In conclusion, we present a convenient and general procedure for the synthesis of  $\alpha$ , $\beta$ -unsaturated ketones under mild conditions. Using the palladium acetate in combination with the monophosphine ligand **cataCXium**<sup>®</sup> **A** a variety of such products including aliphatic, (hetero)aromatic and divinyl ketones can be efficiently accessed. For the first time, in this procedure we adapted vinyl triflates for the synthesis of  $\alpha$ , $\beta$ -unsaturated ketones with CO as carbonylation partner. The synthetic utility of the protocol is demonstrated in the carbonylation of vinyl triflates including derivatives of camphor, ketoisophorone, verbenone, and pulegone. Furthermore this catalyst system is applicable for the carbonylation of more stable nonaflates.

We are grateful for the financial support from the BMBF and the State of Mecklenburg-Western Pommerania. We thank the analytical department of Leibniz-Institute for Catalysis at the University of Rostock for their excellent service, and Mrs Sandra Leiminger for her kind help in the preparation of experimental materials.

## Conflicts of interest

There are no conflicts to declare.

## Notes and references

- For some reports in recent years on the chemistry of α,β-unsaturated ketones, see: (a) T. Fukuda, H. Hashimoto and H. Tobita, J. Am. Chem. Soc., 2014, 136, 80–83; (b) Y. Hayashi and N. Umekubo, Angew. Chem., Int. Ed., 2018, 57, 1958–1962; (c) A. Lator, S. Gaillard, A. Poater and J. L. Renaud, Chem. Eur. J., 2018, 24, 5770–5774; (d) R. Lonsdale and M. T. Reetz, J. Am. Chem. Soc., 2015, 137, 14733–14742; (e) V. Modrocká, E. Veverková, M. Mečiarová and R. Šebesta, J. Org. Chem., 2018, 83, 13111–13120; (f) B. W. Turnbull, J. Chae, S. Oliver and P. A. Evans, Chem. Sci., 2017, 8, 4001–4005; (g) J. Wen, H. Cheng, G. Raabe and C. Bolm, Org. Lett., 2017, 19, 6020–6023; (h) Y. Zhu, H. Qian, B. A. Drake and R. Jin, Angew. Chem., Int. Ed., 2010, 49, 1295–1298.
- 2 (a) J. W. Choi, B. K. Jang, N. C. Cho, J. H. Park, S. K. Yeon, E. J. Ju, Y. S. Lee, G. Han, A. N. Pae, D. J. Kim and K. D. Park, *Bioorg. Med. Chem.*, 2015, 23, 6486–6496; (b) R. S. Gouhar, E. F. Ewies, M. F. El-Shehry, M. N. F. Shaheen and E.-M. M. E. Ibrahim, *J. Heterocycl. Chem.*, 2018, 55, 2368–2380; (c) X. Ma, L. Liu, J. Wang, X. Xi, X. Xie and H. Wang, *J. Org. Chem.*, 2018, 83, 14518–14526.
- 3 O. Green, N. A. Smith, A. B. Ellis and J. N. Burstyn, J. Am. Chem. Soc., 2004, 126, 5952–5953.
- 4 A. Bianco, C. Cavarischia and M. Guiso, *Eur. J. Org. Chem.*, 2004, 2894–2898.
- 5 (a) W. Choi, I. Jung, S. Kwon, C. Ha and W. Cho, *Polym. Degrad. Stab.*, 1998, 61, 15–20; (b) J. Park, J. G. Park, W. M. Choi, C. S. Ha and W. J. Cho, *J. Appl. Polym. Sci.*, 1999, 74, 1432–1439; (c) C. Franceschini, C. Trapella, F. Sforza, R. Gavioli and M. Marastoni, *J. Enzym. Inhib. Med. Chem.*, 2013, 28, 560–564.
- 6 (a) R. Nazir, T. T. Meiling, P. J. Cywiński and D. T. Gryko, Asian J. Org. Chem., 2015, 4, 929–935; (b) S. Wu, N. Yang, Y. Liu, J. Cao, H. Hu, Y. Sun and J. Liu, J. Polym. Sci., Part A: Polym. Chem., 2011, 49, 293–299.
- 7 (a) J.-S. Li, H.-F. Cui, K.-F. Zhang, J. Nie and J.-A. Ma, Eur. J. Org. Chem., 2017, 2545–2552; (b) H. Pellissier, Adv. Synth. Catal., 2015, 357, 2745–2780.
- 8 M. S. Taylor, D. N. Zalatan, A. M. Lerchner and E. N. Jacobsen, *J. Am. Chem. Soc.*, 2005, **127**, 1313–1317.
- 9 (a) V. Eschenbrenner-Lux, K. Kumar and H. Waldmann, Angew. Chem., Int. Ed., 2014, 53, 11146–11157; (b) W. Lin, L. Yuan, Z. Cao, Y. Feng and L. Long, Chem. – Eur. J., 2009, 15, 5096–5103; (c) A. B. Northrup and D. W. MacMillan, J. Am. Chem. Soc., 2002, 124, 2458–2460.
- 10 Y. Wei and M. Shi, Chem. Rev., 2013, 113, 6659-6690.

- 11 S. Crotti, G. Belletti, N. Di Iorio, E. Marotta, A. Mazzanti, P. Righi and G. Bencivenni, *RSC Adv.*, 2018, **8**, 33451–33458.
- 12 N. J. Martin and B. List, J. Am. Chem. Soc., 2006, 128, 13368-13369.
- 13 T. Sakamoto, J. Itoh, K. Mori and T. Akiyama, Org. Biomol. Chem., 2010, 8, 5448–5454.
- 14 J.-J. Yun, M.-L. Zhi, W.-X. Shi, X.-Q. Chu, Z.-L. Shen and T.-P. Loh, *Adv. Synth. Catal.*, 2018, **360**, 2632–2637.
- 15 M. Bougauchi, S. Watanabe, T. Arai, H. Sasai and M. Shibasaki, J. Am. Chem. Soc., 1997, **119**, 2329–2330.
- 16 (a) B. M. Trost, Chem. Rev., 1978, 78, 363–382; (b) P. Tuchinda,
   V. Prapansiri, W. Naengchomnong and V. Reutrakul, Chem. Lett., 1984, 1427–1430.
- 17 P. Zhang and L.-C. Li, Synth. Commun., 1986, 16, 957-965.
- 18 (a) L. Kollár and P. Pongrácz, J. Organomet. Chem., 2018, 866, 184–188; (b) G. Wittig and H. D. Frommeld, Chem. Ber., 1964, 97, 3548–3559.
- (a) E. Balducci, E. Attolino and M. Taddei, *Eur. J. Org. Chem.*, 2011, 311–318;
   (b) L. A. Paquette, B. E. Kern and J. Méndez-Andino, *Tetrahedron Lett.*, 1999, 40, 4129–4132.
- 20 For the first Saegusa oxidation, see: (a) Y. Ito, T. Hirao and T. Saegusa, J. Org. Chem., 1978, 43, 1011–1013. For a recent review on Saegusa oxidation, see: (b) T. Hirao, J. Org. Chem., 2019, 84, 1687–1692.
- 21 (a) J. Choi, A. H. MacArthur, M. Brookhart and A. S. Goldman, *Chem. Rev.*, 2011, 111, 1761–1779; (b) T. Diao and S. S. Stahl, *J. Am. Chem. Soc.*, 2011, 133, 14566–14569; (c) J. Muzart and J. Pete, *J. Mol. Catal.*, 1982, 15, 373–376; (d) K. C. Nicolaou, T. Montagnon, P. Baran and Y.-L. Zhong, *J. Am. Chem. Soc.*, 2002, 124, 2245–2258; (e) M. Tokunaga, S. Harada, T. Iwasawa, Y. Obora and Y. Tsuji, *Tetrahedron Lett.*, 2007, 48, 6860–6862.
- 22 (a) G. E. Dobereiner and R. H. Crabtree, Chem. Rev., 2010, 110, 681–703; (b) K. C. Nicolaou, Y.-L. Zhong and P. Baran, J. Am. Chem. Soc., 2000, 122, 7596–7597; (c) M. Uyanik, M. Akakura and K. Ishihara, J. Am. Chem. Soc., 2009, 131, 251–262.
- 23 M. A. Bigi and M. C. White, J. Am. Chem. Soc., 2013, 135, 7831–7834.
  24 (a) R. J. Cox and A. S. Evitt, Org. Biomol. Chem., 2007, 5, 229–232;
  (b) K. Miura, K. Yamamoto, A. Yamanobe, K. Ito, H. Kinoshita, J. Ichikawa and A. Hosomi, Chem. Lett., 2010, 39, 766–767; (c) F. Zeng and H. Alper, Org. Lett., 2013, 15, 2034–2037; (d) P. DeShong, D. R. Sidler and G. A. Slough, Tetrahedron Lett., 1987, 28, 2233–2236.

- 25 (a) W. Goure, M. E. Wright, P. Davis, S. S. Labadie and J. Stille, J. Am. Chem. Soc., 1984, **106**, 6417–6422; (b) A. Petz, G. Péczely, Z. Pintér and L. Kollár, J. Mol. Catal. A: Chem., 2006, **255**, 97–102; (c) A. Petz, Z. Pintér and L. Kollár, J. Biochem. Biophys. Methods, 2004, **61**, 241–245.
- 26 For the other protocols for the synthesis of α,β-unsaturated ketones, see: α-methylenation, (a) Y.-M. Li, S.-J. Lou, Q.-H. Zhou, L.-W. Zhu, L.-F. Zhu and L. Li, *Eur. J. Org. Chem.*, 2015, 3044–3047; (b) N. L. Carreño, H. V. Fajardo, A. P. Maciel, A. Valentini, F. M. Pontes, L. F. Probst, E. R. Leite and E. Longo, *J. Mol. Catal. A: Chem.*, 2004, 207, 91–96; Carbonylative-Heck reactions, (c) X. F. Wu, H. Jiao, H. Neumann and M. Beller, *ChemCatChem*, 2011, 3, 726–733; Isomerization of secondary propargylic alcohols, (d) K. Tanaka, T. Shoji and M. Hirano, *Eur. J. Org. Chem.*, 2007, 2687–2699.
- (a) A. Brennführer, H. Neumann and M. Beller, Synlett, 2007, 2537–2540;
  (b) A. Brennführer, H. Neumann, S. Klaus, T. Riermeier, J. Almena and M. Beller, Tetrahedron, 2007, 63, 6252–6258;
  (c) S. Klaus, H. Neumann, A. Zapf, D. Strübing, S. Hübner, J. Almena, T. Riermeier, P. Groß, M. Sarich, W. R. Krahnert, K. Rossen and M. Beller, Angew. Chem., Int. Ed., 2006, 45, 154–158.
- 28 (a) K. M. Driller, S. Prateeptongkum, R. Jackstell and M. Beller, Angew. Chem., 2011, 123, 558–562; (b) H. Neumann, A. Sergeev and M. Beller, Angew. Chem., Int. Ed., 2008, 47, 4887–4891; (c) J. Schranck, X. F. Wu, H. Neumann and M. Beller, Chem. – Eur. J., 2012, 18, 4827–4831.
- 29 (a) J. Liu, K. Dong, R. Franke, H. Neumann, R. Jackstell and M. Beller, *J. Am. Chem. Soc.*, 2018, 140, 10282–10288; (b) L. Wang, H. Neumann and M. Beller, *Angew. Chem., Int. Ed.*, 2018, 57, 6910–6914; (c) S. Zhang, H. Neumann and M. Beller, *Org. Lett.*, 2019, DOI: 10.1021/acs.orglett.9b00765.
- 30 For the application of L10 in catalysis, see: (a) S. Zhang, H. Neumann and M. Beller, *Chem. – Eur. J.*, 2018, 24, 67–70; For reviews demonstrating the improved performance of bulky monodentate ligands in Pd-catalyzed coupling reactions, see: (b) R. B. Bedford, C. S. J. Cazin and D. Holder, *Coord. Chem. Rev.*, 2004, 248, 2283–2321; (c) F. Bellina, A. Carpita and R. Rossi, *Synthesis*, 2004, 2419–2440.
- 31 For an example of using divinyl ketones for cyclization reactions, see: A. J. Frontier and C. Collison, *Tetrahedron*, 2005, **61**, 7577–7606.
- 32 Methyl vinyl ketones have been a class of key synthetic intermediates for decades, for details, see: N. C. Ross and R. Levine, *J. Org. Chem.*, 1964, **29**, 2341–2346.