

### Chem Soc Rev

## Tuning the structure and function of metal-organic frameworks via linker design

Journal:	Chemical Society Reviews
Manuscript ID:	CS-REV-01-2014-000003.R1
Article Type:	Review Article
Date Submitted by the Author:	08-Feb-2014
Complete List of Authors:	Lu, Weigang; Texas A&M University, Chemistry Wei, Zhangwen; Texas A&M University, Chemistry Gu, Zhi-Yuan; Texas A&M University, Chemistry Liu, Tian-Fu; Texas A&M University, Chemistry Park, Jinhee; Korea Electrotechnology Research Institute, Park, Jihye; Texas A&M University, Chemistry Tian, Jian; Texas A&M University, Chemistry Zhang, Muwei; Texas A&M University, Chemistry ZHANG, QIANG; Texas A&M University, Chemistry Gentle, Thomas; Texas A&M University, Chemistry Bosch, Matheiu; Texas A&M University, Chemistry Zhou, Hong-Cai; Texas A&M University, Chemistry

SCHOLARONE™ Manuscripts Cite this: DOI: 10.1039/c0xx00000x

www.rsc.org/xxxxxx

### **ARTICLE TYPE**

# Tuning the structure and function of metal-organic frameworks *via* linker design

Weigang Lu, Zhangwen Wei, Tian-Yuan Gu, Tian-Fu Liu, Jinhee Park, Jihye Park, Jian Tian, Muwei Zhang, Qiang Zhang, Thomas Gentle III, Mathieu Bosch, and Hong-Cai Zhou,

s Received (in XXX, XXX) Xth XXXXXXXXX 20XX, Accepted Xth XXXXXXXX 20XX DOI: 10.1039/b000000x

Metal—Organic Frameworks (MOFs) are constructed from metal ions/clusters coordinated by organic linkers (or bridging-ligands). The hallmark of MOFs is their permanent porosity, which is frequently found in MOFs constructed from metal-clusters. These clusters are often formed *in situ*, whereas the linkers are generally pre-formed. The geometry and connectivity of a linker dictate the structure of the resulting MOF. Adjustments of linker geometry, length, ratio, and functional-group can tune the size, shape, and internal surface property of a MOF for a targeted application. In this critical review, we highlight advances in MOF synthesis focusing on linker design. Examples of building MOFs to reach unique properties, such as unprecedented surface area, pore aperture, molecular recognition, stability, and catalysis, through linker design are described. Further search for application-oriented MOFs through judicious selection of metal clusters and organic linkers is desirable. In this review, linkers are categorized as ditopic (Section 1), tritopic (Section 2), tetratopic (Section 3), hexatopic (Section 4), octatopic (Section 5), mixed (Section 6), desymmetrized (Section 7), metallo (Section 8), and N-heterocyclic linkers (Section 9).

#### 20 Introduction

Metal–Organic Frameworks (MOFs), also known as porous coordination polymers, are crystalline coordination networks linked between metal ions/clusters and organic linkers.<sup>1-3</sup> Although coordination polymers were reported in the literature sporadically before 1990, the systematic design and construction of coordination polymers by using organic molecular building blocks and metal ions appeared in the early half of 1990s.<sup>4</sup> Representative work includes porous coordination polymers with pyridyl ligands<sup>5</sup> and metal–organic frameworks with permanent porosity.<sup>6</sup> More than 20,000 MOF structures have been reported

and studied since then.<sup>7</sup>

MOFs are made by linking inorganic and organic building units through coordination bonds. The inorganic units can be metal ions or clusters; the latter is widely designated as Secondary Building Units (SBUs), 8 although linkers can also be viewed as SBUs geometrically as well. The organic units (linkers /bridging-ligands) are carboxylates, or other organic anions, such as phosphonate, sulfonate, and heterocyclic compounds. In 1999, two archetypical MOFs, MOF-5 (Zn<sub>4</sub>O(bdc)<sub>3</sub>, bdc = 40 terephthalate)<sup>9</sup> and HKUST-1 (Cu<sub>3</sub>(btc)<sub>2</sub>, btc = 1,3,5-benzenetricarboxylate)<sup>10</sup> were synthesized and characterized,



Weigang Lu obtained his Ph.D. in Organic Chemistry (2002) from Sun Yat-Sen University. After independent research at Sun Yat-Sen University (2002-2005) and a visiting scholar stint at the Hong Kong University of Science & Technology (2005-2008), he joined Prof. Hong-Cai Zhou's group at Texas A&M University. Now he is an assassistant research scientist.

His research interest focuses on rational design and synthesis porous polymers and their energy-related applications.



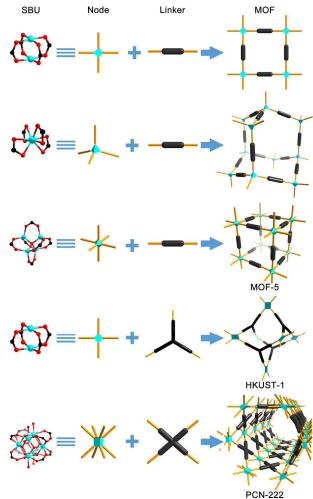
Hong-Cai "Joe" Zhou obtained his Ph.D. in 2000 from Texas A&M University under the supervision of F. A. Cotton. After a postdoctoral stint at Harvard University with R. H. Holm, he joined the faculty of Miami University, Oxford, in 2002. Since the fall of 2008, he has been a professor of chemistry at Texas A&M University. His research interest focuses on

gas storage and separations that are relevant to clean energy technologies.

symbolizing a benchmark in MOF chemistry with their high porosity indicated by crystal structures and confirmed by lowpressure gas sorption studies. In 2005, another representative MOF, chromium(III) terephthalate (MIL-101), with high 5 chemical stability was reported. The Brunauer-Emmer-Teller (BET) and Langmuir surface areas of MIL-101 are over 4,100 and 5,900 m<sup>2</sup>/g, respectively. 11 In the same year, MOF-74,  $(Zn_2(\mathbf{dhbdc}), \mathbf{dhbdc} = 2,5-dihydroxy-1,4-benzenedicarboxylate)$ was reported.<sup>12</sup> Since then, significant work has been performed 10 on this dhbdc linker (later on dobdc and dot were used as linker abbreviation) with different metals. Arguably the most famous member of the MOF-74 family is Mg-MOF-74, which was found to significantly outperform all other physisorptive materials in low pressure adsorption of CO2. 13 By expanding the original 15 phenylene unit of **dot** to 2, 3, 4, 5, 6, 7, 9, and 11 phenylene units, a series of Mg-MOF-74 isostructural analogues (termed IRMOF-74-I to IRMOF-74-XI) with pore apertures ranging from 14 to 98 Å were reported. The large pore apertures were demonstrated to accommodate green fluorescent protein without unfolding.<sup>14</sup> In 20 2012, NU-110E was reported with a progressively acetyleneexpanded hexatopic linker. It has the highest experimental BET surface area of any porous materials reported to date (7140 m<sup>2</sup>/g).<sup>15</sup> Overall, MOF research is still a burgeoning field as evidenced not only by the escalating number of research papers 25 published each year but also the ever-expanding scope of applications. 16, 17 With the help of computational simulation and validation, novel structures and practical applications are continuously increasing.

MOFs are attractive to scientists in academia and industry 30 alike because of their diverse and tunable porosities. Ideally, by judiciously selecting SBUs and linkers, MOFs can be tailor made as matrixes with controlled pore size, shape, and functionality for specific applications. To achieve framework design, a high degree of predictability must be integrated prior to synthesis. In 35 reality, however, it is hard to realize even a well-educated design, especially when extending it to more complicated cases (for example, polytopic linkers), not to mention that other factors (temperature, solvent, and substrate composition/concentration) would also affect the product crystallinity and morphology. The 40 term 'MOF' was originally used in a relatively narrow sense, with SBUs as polyatomic clusters built entirely with strong covalent bonds. 18 Once the synthesis of the SBU is established, it could be used to direct the assembly of ordered frameworks with rigid organic linkers; thus, it is highly possible to predict the 45 chemistry of the yielded crystalline materials. This approach, proposed by Yaghi and co-workers as "reticular synthesis", has triggered systematic investigation of diverse properties of MOFs with pore metrics varied and functionalized. 19 In other words, on the premise of forming SBUs with fixed linking geometries, the 50 MOF structures in the assembly procedures can be anticipated with predesigned linkers (primarily regarding those with rigid and robust geometries). The orientation of organic linkers will result in the construction of MOFs with predetermined structural topologies. Overall, it is the combination of both SBUs (as 55 connectors) and organic ligands (as linkers) that determines the final framework-topology. For example, a diamondoid net can be constructed from 4-connected tetrahedral clusters and ditopic linear linkers; and a cubic net can be formed from 6-connected

octahedral clusters and ditopic linear linkers. 9 (Scheme 1) SBU Linker MOF Node



Scheme 1 Graphic illustration of the construction of some representative coordination polymers/MOFs from SBUs and rigid linkers. MOF-59, HKUST-110, PCN-22220

This review highlights the synthesis of MOFs through linker 65 design with specific focus on tuning the topology and functionality for different applications. It is not intended to be an exhaustive literature survey of either the structural features or properties of MOFs due to the overwhelming amount of related literature. The use of phosphonate and sulfonate linkers for the 70 construction of MOFs is not included, for this the reader is directed to detailed recent reviews. 21, 22 Flexible linkers for MOF synthesis are covered by another review in the same issue. Our goal is to review recent development in the carboxylate and Nheterocyclic linkers, and to demonstrate the connectivity between 75 SBUs and organic linkers in the synthesis of MOFs.

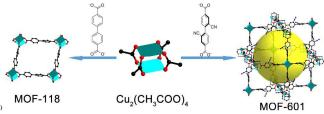
#### 1 Ditopic carboxylate linkers

Ditopic carboxylate linkers have been well studied since the beginning of the MOF field due partly to their readily accessibility and perhaps partly to their easily-perceivable 80 structures in combination with different SBUs.

### 1.1 Ditopic carboxylate linkers with 4-connected paddle-wheel clusters

The in situ aggregation of metal ions into M-O-C metal clusters/SBUs is dependent on the reaction conditions; the same 5 starting materials (metal salts and organic linkers) could lead to different crystal structures. For example, the reaction between zinc nitrate [Zn(NO<sub>3</sub>)<sub>2</sub>] and terephthalate (**bdc**) gives crystalline MOF-5 [Zn<sub>4</sub>O(**bdc**)<sub>3</sub>] under solvothermal conditions; however, slow vapour diffusion room temperature 10 triethylamine/toluene into a *N*,*N*′-dimethylformamide (DMF)/toluene solution containing a mixture of Zn(NO<sub>3</sub>)<sub>2</sub>/H<sub>2</sub>bdc yields colourless prism-shaped crystals Zn(bdc)(DMF)(H<sub>2</sub>O).<sup>23</sup> In this structure, the SBU is a square planar dizinc paddle-wheel unit instead of an octahedral Zn<sub>4</sub>O(CO<sub>2</sub>)<sub>6</sub> cluster in MOF-5. By 15 linking square planar building units and linear ditopic linkers, it is evident that the Zn(bdc)(DMF)(H<sub>2</sub>O) structure is a two dimensional (2D) sheet as opposed to the three dimensional (3D) network in MOF-5 structure.

Similar to zinc acetate, copper acetate can also adopt the 20 paddle-wheel structure with two solvent molecules completing the coordination sphere. The dinuclear paddle-wheel unit Cu<sub>2</sub>(CO<sub>2</sub>)<sub>4</sub> has been particularly reticulated with organic linkers into extended frameworks. We note that there is a great deal of flexibility a linker may provide. Take 4,4'-biphenyldicarboxylate 25 (bpdc) as example, although the two phenyl rings are tilted with respect to each other, the two carboxylate-group planes are close to coplanar, and the SBU squares linked by **bpdc** are coplanar. Continuation of this simple translation produces a 2D sheet with sql topology (MOF-118, Fig. 1).<sup>24</sup> In the case of 2,2'-dicyano-30 4,4'-biphenyldicarboxylate (cn**bpdc**), however, the two carboxylate-group planes are perpendicular to each other forced by the two cyano groups at 2 and 2' positions. As a result, a  $\sim 90^{\circ}$ twist leads to a 3D network with nbo topology (MOF-601, Fig. 1).24 Generally speaking, the twisted angle of linear 35 dicarboxylates plays a crucial role in determining both the dimensionality and topology of the final network structure. Substituents with varied bulkiness could be introduced to adjust the dihedral angle, while linker length might not necessarily a prerequisite for topological control.



**Fig. 1** Examples of the dimensionality and topology of MOF products dictated by the twisted angle of dicarboxlates. Close-to-coplanar dicarboxylates and square paddle-wheels leading to a 2D sheet structure (MOF-118<sup>24</sup>), while close-to-perpendicular dicarboxylates and square paddle-wheels leading to a 3D network (MOF-601<sup>24</sup>). The large yellow sphere represents the largest van der Waals sphere that would fit in the cavity without touching the framework. All hydrogen atoms have been omitted, and only one orientation of disordered atoms is shown for clarity. Color scheme: Cu (turquoise); O (red); C (black).

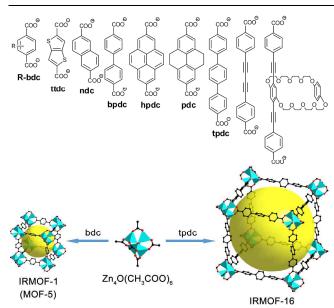
It should be pointed out that 90° dihedral angle doesn't guarantee that the two carboxylates perpendicular to each other. For example, 2,2'-dihydroxy-1,1'-binaphthalene-5,5'-

dicarboxylate (5,5'-**bda**) was used to synthesize a chiral MOF with Cu(NO<sub>3</sub>)<sub>2</sub> under solvothermal conditions. Although the two phenyl rings bearing carboxylates are almost perpendicular to each other, hydrogens at 4 and 4' positions force the two carboxylates to twist and adopt a nearly coplanar conformation. As a result, a 2D sheet [Cu<sub>2</sub>(5,5'-**bda**)<sub>2</sub>] containing dicopper paddle-wheel SBUs was formed.<sup>25</sup>

It could be concluded that a linear linker with two carboxylates predisposed at right angle would reticulate the squares as desired to produce a MOF with nbo-type structure. Since the angle between the two carboxylates within 1,4-benzenedicarboxylates is known to be directly related to the size and nature of 65 substituents on the ortho position, 2-bromo-1,4benzenedicarboxylate (o-Br-bdc) is expected to provide the ideal right angle for nbo type structure. Indeed, reaction of equimolar amounts of o-Br-bdc acid and Cu(NO<sub>3</sub>)<sub>2</sub> in DMF in a capped vial at room temperature afforded blue cubic crystals named MOF-70 101.26 The crystal structure confirmed that the linker caused the reticulation of the neighbouring square SBUs perpendicular to each other and ultimately into an extended network with nbo topology. We can only speculate that it might not form the nbo type structure at raised temperature because the right-angle 75 conformation wouldn't be overly predominating; thermodynamic factors have to be taken into consideration when predicting the possible structures of final product.<sup>26-28</sup>

### 1.2 Ditopic carboxylate linkers with 6-connected octahedral to clusters

Tetranuclear octahedral Zn<sub>4</sub>O(CO<sub>2</sub>)<sub>6</sub> SBU can be hydrothermally obtained and has been known in basic zinc acetate for some 40 years. By replacing the acetate with ditopic carboxylate bdc, the rigid and divergent character of the replacing linker allows the 85 articulation of the clusters into a 3D framework with an elegantly beautiful cubic structure. This new iconic MOF-5 had truly unprecedented surface area, porosity, and stability. Nitrogen gas sorption measurement at cryogenic temperature shows reversible isotherms with no hysteresis. The Langmuir surface area was 90 estimated at 2,900m<sup>2</sup>/g assuming a monolayer coverage of N<sub>2</sub>. Using the Dubinin-Raduskhvich equation, pore volumes of 0.61-0.54cm<sup>3</sup>/cm<sup>3</sup> was calculated; the value is higher than those of zeolites, which generally have pore volumes in the range from 0.18cm<sup>3</sup>/cm<sup>3</sup> to 0.47cm<sup>3</sup>/cm<sup>3</sup>.9 With the isolation and desolvation 95 performed in anhydrous solvents and inert atmosphere, the BET and Langmuir surface areas of this MOF can reach 3800 and 4400 m<sup>2</sup>/g, respectively.<sup>29</sup>

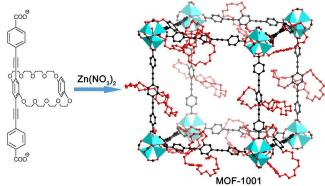


**Fig. 2** Some representative ditopic carboxylate linkers and illustration of forming extended IRMOF networks by replacing acetate with rigid dicarboxylates. Color scheme: Zn (turquoise polyhedra); O (red); C (black).<sup>30</sup>

As Prof. O'Keeffe once commented, MOF-5 changed the way we thought about such materials. 18 The same SBU could be connected by ditopic carboxylate linkers with different length to produce a variety of materials with the same network topology; a 10 strategy to reticulating metal clusters and organic linkers into extended networks.<sup>30</sup> An N,N'-diethylformamide (DEF) solution of Zn(NO<sub>3</sub>)<sub>2</sub> and H<sub>2</sub>bdc are heated (85° to 105°C) in a closed vessel to give crystalline MOF-5 (IRMOF-1) in 90% yield. Replacing bdc with other ditopic carboxylate linkers, such as 15 functionalized bdc, ndc, bpdc, hpdc, pdc, and tpdc, yield IRMOF-2 through -16 (Fig. 2), including the non-interpenetrating structures from bpdc, hpdc, pdc, and tpdc. As a result, a new class of porous materials isoreticular to MOF-5 were constructed from the octahedral Zn<sub>4</sub>O(CO<sub>2</sub>)<sub>6</sub> clusters and the rigid ditopic 20 linkers, demonstrating not only that 3D porous system can be functionalized with the organic groups such as -Br, -NH<sub>2</sub>, -OC<sub>3</sub>H<sub>7</sub>, OC<sub>5</sub>H<sub>11</sub>, -C<sub>2</sub>H<sub>4</sub>, and -C<sub>4</sub>H<sub>4</sub> but also that its pore size can be expanded with the long molecular struts such as biphenyl, tetrahydropyrene, pyrene, and terphenyl. The homogeneous 25 periodic pores can be incrementally varied from 3.8 to 28.8 angstroms. 31, 32 Interestingly, the slightly longer linker, diacetylene-1,4-bis-(4-benzoate), led to a interpenetrated IRMOF-62 probably due to the its slenderness.<sup>33</sup> The intrinsic value of this design approach lies in the ability to 30 control and direct the reticulation of building blocks into extended networks in which specific properties can be targeted. This is probably the first example to show that crystalline materials could be made by design, at least in a narrow sense. The successful utilization of SBUs in the formation of certain 35 predicted structures and its impact on identifying networks with optimal porosity are evident.

An interesting application of reticular chemistry has been demonstrated in molecular recognition. MOFs have been largely relying on nonspecific binding interactions to host small 40 molecular guests. Two-nanometer ditopic carboxylate linkers

with pre-incorporated 34- and 36-membered macrocyclic polyethers as recognition modules were used to assemble crystalline primitive cubic frameworks isoreticular to MOF-5 (Fig. 3). The pre-incorporated macrocyclic polyethers function 45 effectively in preventing interpenetration and engaging in specific binding. MOF-1001 is capable of docking paraquat dication (PQT<sup>2+</sup>) guests within the macrocycles in a stereoelectronically controlled fashion. This act of specific complexation yields quantitatively the corresponding MOF-1001 pseudorotaxanes, as 50 confirmed by x-ray diffraction and by solid- and solution-state nuclear magnetic resonance spectroscopic studies performed on MOF-1001, its pseudorotaxanes, and their molecular strut precursors. A control experiment involving the attempted inclusion of PQT<sup>2+</sup> inside a highly porous framework (MOF-<sub>55</sub> 177<sup>34</sup>) devoid of polyether struts showed negligible uptake of PQT<sup>2+</sup>, indicating the importance of the macrocyclic polyether in PQT<sup>2+</sup> docking.<sup>35</sup>



**Fig. 3** Synthesis of MOF-1001, a non-interpenetrating cubic structure isoreticular to MOF-5; crown ethers are placed throughout the whole framework.<sup>35</sup> Color scheme: Zn (turquoise polyhedra); O (red); C (black); macrocyclic polyethers (red).<sup>35</sup>

### 1.3 Ditopic carboxylate linkers with 6-connected trigonal-

Isoreticular MOF series (IRMOFs) have established that MOFs can be tailored for targeting specific applications through adjusting the length of linkers and variation of functional groups attached to it. One of the major deterrents for MOFs to being used in industrial or commercial applications is the instability of many carboxylate-based MOFs in the presence of liquid water or even high humidity. In particular, IRMOFs degrade in the presence of small amounts of water at room temperature. <sup>29, 36</sup> Studies on metal analogues have unravelled the ability of metals different than zinc to stand higher water concentrations at high temperatures. <sup>37</sup> To overcome the lability of the Zn-carboxylate bond, different metal ions have been explored in an effort to identify more stable MOF materials.

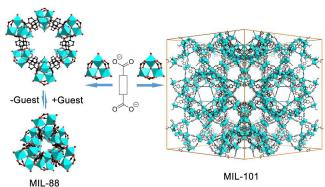


Fig. 4 Illustration of assembly of MIL-101<sup>11</sup> and MIL-88<sup>38, 39</sup> from ditopic carboxylate linkers and trigonal-prismatic clusters, metal ions can be Cr<sup>3+</sup> V<sup>3+</sup>, Fe<sup>3+</sup>, and Al<sup>3+</sup>. For MIL-88, swelling effect was illustrated; ditopic linkers could be bdc, ndc, bpdc with/without functionalities. Color scheme: Cr (turquoise polyhedra); O (red); C (black).

For a given linker, increasing the charge of the metal usually leads to an enhancement of the hydrothermal stability of the resulting MOF.40 Since the first report on chromium(III) 10 dicarboxlate MOF, 41, 42 a great deal of efforts have been expended on constructing MOFs with trivalent metal ions due partly to their much improved stability and partly to their interesting properties such as swelling and breathing effects. The hydrothermal reaction of **bdc** with chromium nitrate [Cr(NO<sub>3</sub>)<sub>3</sub>], fluorhydric acid, and 15 H<sub>2</sub>O at 220°C for 8 hours can produce a highly crystallized green powder of chromium terephthalate with formula  $Cr_3F(H_2O)_2O(\mathbf{bdc})_3\cdot nH_2O$  (where n is ~25), based on chemical analysis. It is made from the linkage of bdcs and inorganic trimers that consist of three chromium atoms in an octahedral 20 environment with four oxygen atoms of the bidendate dicarboxylates, one µ<sub>3</sub>O atom, and one oxygen atom from the terminal water or fluorine group. Octahedra are related through the  $\mu_3$ O atom to form the trimeric building unit. The four vertices of the building unit are occupied by the trimers, and the organic 25 linkers are located at the six edges of the building unit. Crystal structure of this mesoporous material, MIL-101 (MIL stands for Materials Institute Lavoisier), shows a hexagonal window of 16 Å opening and an inner free cage diameter of 34 Å (Fig. 4). The as-synthesized MIL-101 is an unusually porous material whose 30 unit cell has an unprecedented volume of about 702,000 Å<sup>3</sup>, meaning that it is about 90% empty space once the solvent molecules normally filling its pores are removed. It exhibits BET and Langmuir surface areas larger than 4,100 and 5,900 m<sup>2</sup>/g, respectively. 11 MIL-101 is acknowledged for being stable under 35 air atmosphere and is not altered when treated with various organic solvents at ambient temperature or in solvothermal conditions. These properties, together with high adsorption capacities, make MIL-101 an attractive candidate for the adsorption of gas or incorporation of large molecules.<sup>43</sup> Tinkering 40 reaction conditions can lead to a new MOF, MIL-88, with the same trimeric SBU but different connection mode; follow-up study on a series of functionalized dicarboxylate (bdc, ndc, and **bpdc**) MOFs with MIL-88 topology suggests that the swelling behaviour is largely related to the incorporated functionalities.<sup>38</sup>, 45 <sup>39</sup> Interestingly, if the hydrothermal reaction is held for 3 days instead of 8 hours, another new MOF, MIL-53, with infinite SBU will be obtained. 41, 42 This suggests that MIL-101 is a kinetic product, while MIL-53 is a thermodynamic product. Cr<sup>3+</sup>, as hard

Lewis acid, bonds strongly to carboxylate, therefore the ligand 50 dissociation process is slow and takes long time to reach thermodynamic equilibrium. Other trivalent cations, such as V<sup>3+</sup>, Fe<sup>3+</sup>, and Al<sup>3+</sup>, have also been extensively studied in combination with either elongated or functionalized ditopic carboxylate linkers.44-50

#### 1.4 Ditopic carboxylate linkers with 12-connected clusters

Zirconium is one of the common transition metal on earth, and is obtained mainly from the mineral zircon. Like other group four elements, zirconium is highly resistant to corrosion and has a ligands.51 affinity 60 high for hard oxygen donor Zr<sub>6</sub>O<sub>4</sub>(OH)<sub>4</sub>(CO<sub>2</sub>)<sub>12</sub>, as a new 12 connected inorganic brick, was first reported in 2008 and has been the highest coordination cluster reported for a MOF to date.<sup>52</sup>

Fig. 5 Some representative ditopic carboxylate linkers used in the synthesis of UiO-MOFs. Zr<sub>6</sub>O<sub>4</sub>(OH)<sub>4</sub>(CO<sub>2</sub>)<sub>12</sub> SBU cluster, UiO-66<sup>52</sup> octahedral cage. Color scheme: Zr (turquoise polyhedra); O (red); C (black).

UIO-66 Net

12-connect Node

UiO-66 (UiO = University of Oslo) was prepared under 70 standard solvothermal conditions using ZrCl<sub>4</sub> as a metal precursor, bdc as the organic linker, and DMF as the solvent. The connectivity of UiO-66 was determined by powder X-ray diffraction (PXRD) to be a cubic structure close packed with octahedral cage (Fig. 5). It was demonstrated that this unique 75 regular octahedral cage can be easily expanded with increasing length of the linkers. For example, UiO-67 is a Zr-MOF with bpdc as linker, UiO-68 tpdc as linker, both of them are isoreticular structures to UiO-66.52 Structural resistance toward solvents and mechanical pressure is critical for the application of 80 MOFs. The resistance of UiO-66 MOF toward solvents like water, DMF, benzene, and acetone were investigated by stirring the desolvated sample in the solvents for 24 h. The UiO-66 material has further been exposed to high pressure up to 10.000 kg/cm<sup>2</sup>. Evidently, the powder XRD pattern remains virtually unaltered by the applied treatment. The Langmuir surface area of UiO-66 is  $1187 \, \text{m}^2/\text{g}$ , extending the linkers to two and three benzene rings increase the surface areas of the materials to  $3000 \, \text{and} \, 4170 \, \text{m}^2/\text{g}$ , respectively. <sup>52</sup>

A thiol-functionalized MOF isostructural to UiO-66, Zr-**dmbd**, was designed and synthesized by reacting ZrCl<sub>4</sub> and dimercapto-1,4-benzenedicarboxylate (**dmbd**). Zr-**dmbd** crystals can lower the Hg<sup>2+</sup> concentration in water below 0.01 ppm and effectively take up Hg from the vapor phase. It also features a nearly white photoluminescence that is distinctly quenched after Hg uptake.<sup>53</sup>

Reactions of ZrCl<sub>4</sub> with azide-functionalized **tpdc** led to highly stable Zr-MOFs isostructural to UiO-68 with tunable loadings of azide groups inside the pores. The system offers an ideal platform for facile pore surface engineering through the introduction of various functional groups with controlled loadings via the click reaction. Remarkably, the resultant click products have been demonstrated to possess well-retained frameworks and accessible functionalized pores.<sup>54</sup>

Two porous and stable Zr-MOFs with elongated bpy- or ppy20 containing dicarboxylate linkers [dibenzoate-substituted 2,2'bipyridine (**bpy-dc**), dibenzoate-substituted 2-phenylpyridine
(**ppy-dc**)] provide large channels to accomondating Cp\*Ir
complexes (Cp\* is the pentamethylcyclopentadienyl ligand).
These two MOFs were demonstrated to be an interesting platform
25 to study water oxidation pathways owing to the elimination of
multimolecular degradation pathways. Oxidative modification of
the Cp\* rings of the immobilized Ir complexes was observed with
Ce<sup>4+</sup> as an oxidant.<sup>55</sup>

The use of even longer ditopic carboxylate linkers (three phenylenes plus two acetylenes) led to porous interpenetrated zirconium-organic frameworks (PIZOFs) constructed with SBU same as in previous UiO structures. This new family of Zr-MOFs also shows stability towards atmospheric moisture, high heat resistance, large voids, and a broad variability of substituents at the linkers, including functional groups ready for postsynthetic modification. 56

Functionalization of UiO-66 can be realized through a post-synthetic linker exchange.  $^{57.59}$  The ability of UiO analogues to exchange readily in aqueous environments indicates that the structure might not be as chemically inert as first suggested.  $^{52}$  Stability and degradation mechanisms of MOF materials containing  $\rm Zr_6O_4(OH)_4(CO_2)_{12}$  SBU has been studied and it shows the chemical and thermal stability of these Zr-MOFs can be significantly altered by the attached functional group as well as the length of the organic linker.  $^{60}$ 

It is worth noting that a bent dicarboxylate linker, dithieno[3,2-b;2',3'-d]-thiophene-2,6-dicarboxylate (**dttdc**), facilitated formation of an 8-connected cluster and led to a new framework with *reo* topology. Two moisture stable materials, <sup>50</sup> Zr<sub>6</sub>O<sub>6</sub>(OH)<sub>2</sub>(**dttdc**)<sub>4</sub> [DUT-51(Zr)] (DUT = Dresden University of Technology) and isotopic Hf<sub>6</sub>O<sub>6</sub>(OH)<sub>2</sub>(**dttdc**)<sub>4</sub> [DUT-51(Hf)], with extra-wide and accessible pores were obtained. No interpenetration was observed in these structures; therefore the extra-wide pores are evidently the consequence of reduced <sup>55</sup> linker/cluster ratio (6/1 in UiOs, 4/1 in DUT-51).

MOFs with 12-connected SBUs are still scarce. Besides UiOs, MIL-125 is another known highly porous MOF constructed from 12-connected metal-oxo-hydroxo clusters and carboxylate

linkers. A solution of DMF/methanol containing titanium 60 tetraisopropoxide and H<sub>2</sub>bdc was heated at 150 °C, a well crystallized white hybrid solid denoted MIL-125 or Ti<sub>8</sub>O<sub>8</sub>(OH)<sub>4</sub>-(bdc)<sub>6</sub> was isolated and determined with PXRD techniques.<sup>62</sup> Take a closer look at the structure, one Ti<sub>8</sub>O<sub>8</sub>(OH)<sub>4</sub>(CO<sub>2</sub>)<sub>12</sub> SBU is connected to 12 other neighbouring SBUs in a similar fashion 65 to UiOs with four linkers in the plane of the octameric wheel, four above and four below. However, Ti<sub>8</sub>O<sub>8</sub>(OH)<sub>4</sub>(CO<sub>2</sub>)<sub>12</sub> is not a regular octahedral building unit, the four linkers in the plane of the octameric wheel extend further than the four above and the four below. Therefore, MIL-125 is a quasi-cubic tetragonal 70 structure and crystallizes in *I4/mmm* space group, while UiOs are cubic structures and crystallize in a higher symmetry space group Fm-3m.<sup>52</sup> Structure aside, titanium is a very attractive candidate due to its low toxicity, redox activity, and photocatalytic properties. MIL-125 and its amine-functionalized analogue<sup>63</sup> 75 open new perspectives for the development of photocatalysis within MOF-based materials.

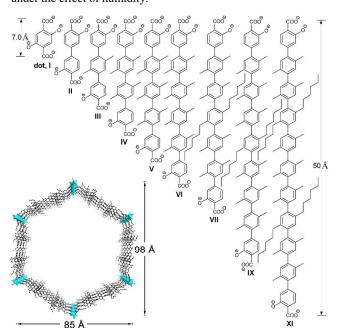
#### 1.5 Ditopic carboxylate linkers with infinite chain clusters

Tetraanionic 2,5-dioxido-1,4-benzene-dicarboxylate 80 (dobdc/dhbdc/dot) is known to be the organic strut for MOF-74, in which both the aryloxide and carboxylate moieties bonded to the metal sites. If aryloxide was blocked by alkyl chain and zinc salt was used, most likely isoreticular MOF-5 structure would be the product under solvothermal conditions (Fig. 6).<sup>31</sup> Clearly, the 85 adjacent aryloxide is essential for forming of MOF-74 structure. In Zn-MOF-74, 12 Helical Zn-O-C rods of composition [O<sub>2</sub>Zn<sub>2</sub>](CO<sub>2</sub>)<sub>2</sub> are constructed from 6-coordinated Zn<sup>2+</sup> centres, where each Zn has three carboxyl groups, and two hydroxyl groups are bound as doubly bridging. The infinite inorganic rod-90 type SBUs are linked by the benzene units of the dobdc to produce bnn parallel rod packing and one-dimensional channels of dimensions  $10.3 \times 5.5 \text{ Å}^2$ . Although **dobdc** is tetraanoinc, we consider it a ditopic linker because the aryloxide and adjacent carboxylate coordinating to the same SBU. Since the discovery of 95 Zn-MOF-74, significant work has been performed on this **dobdc** linker. Mg-MOF-74 (Mg/dobdc) was found to significantly outperform all other physisorptive materials in low pressure physisorption of CO<sub>2</sub>. <sup>13</sup> CO<sub>2</sub> sorption isotherms of Mg/dobdc measured at 296 K showed an uptake of 23.6 wt % at 0.1 atm and 100 35.2 wt % at 1 atm. The value for Mg/dobdc is double the value for any of the other materials in the M/dobdc series at 0.1 atm. Computational studies suggest each of CO<sub>2</sub> forms a 1:1 adsorption complex with the Mg2+ adsorption site of the MOF framework. The experimentally found values of standard 105 adsorption enthalpy for CO, N<sub>2</sub>, and CO<sub>2</sub> on Mg-MOF-74 are – 29, -21, and -47 kJ/mol, respectively. Differences among these values appear to be large enough to facilitate gas separation.<sup>64</sup>



**Fig. 6** Synthesis of Zn-MOF-74<sup>12</sup> (**dobdc** as linker) and isoreticular MOF-5<sup>31</sup> (aryloxide blocked **dobdc** as linker).

In H<sub>4</sub>dobpdc (4,4'-dioxido-3,3'-biphenyldicarboxylic acid), the phenolic hydroxyl group and carboxylic acid group switched 5 positions compared to H<sub>4</sub>**dobdc**, we speculate that H<sub>4</sub>**dobpdc** was selected for the MOF-74 expansion probably because it was relatively easy to synthesize compared to 3,3'-dioxido-4,4'biphenyldicarboxylic acid. Two new MOF materials,  $M_2(dobpdc)$  (M = Zn; Mg) adopting an expanded MOF-74 10 structure type, were synthesized via solvothermal and microwave methods. The expansion leads to 18.4-Å-wide channels lined with open metal coordination sites. Functionalization with mmen (N,N'-dimethylethylenediamine) afforded a remarkable  $CO_2$ adsorbent, mmen-Mg<sub>2</sub>(dobpdc). The large capacity, high 15 selectivity, and fast kinetics of this material for adsorbing CO<sub>2</sub> from dry gas mixtures with N2 and O2 make it an attractive adsorbent for applications in which zeolites and inorganic bases are currently used, including the removal of CO<sub>2</sub> from air. 65 However, whether the presence of water in gas mixtures will 20 significantly affect the stability, capacity, selectivity, or regeneration energy of mmen-Mg2(dobpdc) is presently unknown. Although computational simulation confirmed that MOF-74 structure has superior water-resistance compared to isoreticular Zn-MOFs (IRMOF-1 and IRMOF-10),<sup>66</sup> MOF-74's 25 continuous CO<sub>2</sub> capture performance is less than satisfactory under the effect of humidity.<sup>67</sup>



**Fig. 7** Chemical structures of organic linkers used in the synthesis of IRMOF-74s. <sup>14</sup> Perspective views of a single one-dimensional channel with 98Å pore aperture shown for IRMOF-74-XI. Color scheme: Mg (turquoise); O (red); C (black).

A stepwise expansion of original phenylene unit of **dot** (**dobdc**) to 2, 3, 4, 5, 6, 7, 9, and 11 phenylene units leads to a series of Mg-MOF-74 isoreticular structures (termed IRMOF-74-35 I to IRMOF-74-XI) with pore apertures ranging from 14 to 98 Å; 98 Å is the largest pore aperture reported in crystalline materials to date (**Fig. 7**). All members of this series have non-interpenetrating structures and exhibit robust architectures, as evidenced by their permanent porosity and high thermal stability

40 (up to 300°C). The large pore apertures were demonstrated to accommodate green fluorescent protein without unfolding. More importantly, it allows the surface modification without significant sacrifice in porosity, IRMOF-74-VII functionalized with oligoethylene glycol shows inclusion of myoglobin, whereas 45 IRMOF-74-VII with hydrophobic hexyl chains shows a negligible amount of inclusion. He is remarkable that the crystallinity of the IRMOF materials is fully maintained throughout the inclusion process; the diffraction lines in the PXRD patterns of the included samples are in good agreement 50 with those of the starting materials.

Besides forming UiOs, Solvothermal reactions of ZrCl<sub>4</sub> with Cl2abdc (3,3'-dichloro-4,4'bdc. ndc. bpdc. and azobenzenedicarboxylate) can produce a whole new series of porous zirconium dicarboxylate solids (MIL-140A to MIL-140D) 55 by carefully adjusting the reaction conditions. These MIL-140 solids are isoreticular structures, containing infinite Zr oxide chains as SBUs versus isolated Zr<sub>6</sub>O<sub>4</sub>(OH)<sub>4</sub> oxoclusters in the UiO structures.<sup>68</sup> Although a subtle difference in reaction condition could lead to different metal clusters, and therefore 60 different MOF structures, again once the metal cluster is controlled as in this case, we can design linkers with different lengths and functionalities to synthesize MOFs with targeted structures through reticular chemistry.



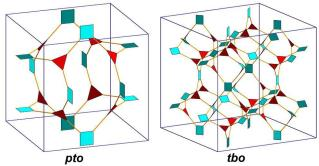
Fig. 8 Illustration of assembly of MIL-53/47 from ditopic carboxylate linkers and infinite chain clusters, metal ions can be Cr<sup>3+</sup>, Fe<sup>3+</sup>, Al<sup>3+</sup>, and V<sup>4+</sup>(MIL-47). Breathing effect was illustrated; ditopic carboxylate linkers could be **bdc**, **ndc**, **bpdc** with/without functionalities. Color scheme: Metal (turquoise); O (red); C (black).

The structure of MIL-53 materials 42, 69-71 are made up of chains of corner-sharing  $MO_4(OH)_2$  octahedra  $(M = Cr^{3+}, Al^{3+}, Fe^{3+},$ V<sup>3+</sup>) interconnected by dicarboxylate linkers, featuring three dimensional frameworks contain 1D diamond-shaped channels with nanometre dimensions. An unusual CO2 adsorption 75 behaviour of the MIL-53 framework has been observed and attributed to a "breathing" mechanism of the framework, whereby the structure interchanges between the narrow and the large pore forms (Fig. 8).72 The structural analysis showed that the breathing effect may be induced by the quadrupole moment of 80 CO<sub>2</sub>, and the breathing mechanism can only be induced by molecules with large dipole and quadrupole moments such as H<sub>2</sub>O and CO<sub>2</sub>. Non-polar molecules such as CH<sub>4</sub> have no such effect.<sup>73</sup> An amine-functionalized MIL-53 (Al) was found to increase its selectivity in CO2 separations by orders of magnitude 85 while maintaining a very high capacity for CO<sub>2</sub> capture. 74

#### 2. Tritopic carboxylate linkers

#### 2.1 Tritopic carboxylate linkers with 4-connected paddlewheel clusters

5 The linkage of planar tritopic linkers with square SBUs, such as dicopper paddle-wheel unit, most likely generates two classes of (3,4)-connected nets. They have Reticular Chemistry Structure Resource (RCSR) symbols of tho and pto (Fig. 9). One of the first of these MOFs was the iconic HKUST-1, 10 which is built of SBU 10 dicopper paddle-wheel as node and benzenetricarboxylate (btc) as linker. In the framework of HKUST-1, each btc linker connects to three dicopper paddlewheel SBUs to form a  $T_d$  octahedron (Scheme 1). Four linkers occupy alternating triangular faces and six SBUs locate at 15 vertices of the  $T_d$ -octahedron. Further connection with other units through corner sharing of the octahedron forms a cubic framework with tbo topology.



**Fig. 9** *pto* and *tbo* nets shown in augmented forms. 4-connected dicopper paddle-wheel (turquoise), tritopic carboxylate linker (red)

A number of isoreticular MOFs were synthesized by employing elongated tritopic linkers, such as meso-MOF-1 with 4,4',4"-s-triazine-1,3,5-triyltri-p-aminobenzoate (**tatab**) as linker, <sup>75</sup> PCN-**htb** (PCN = porous coordination polymer) with 25 4,4',4"-(1,3,4,6,7,9,9-heptaazaphenalene-2,5,8-triyl)tribenzoate (**htb**) as linker, PCN-6' with 4,4',4"-s-triazine-2,4,6-triyl-tribenzoate (**tatb**) as linker, <sup>76</sup> MOF-399 with 4,4',4"-(benzene-1,3,5-triyl-tris(benzene-4,1-diyl))tribenzoate (**bbc**) as linker. <sup>77</sup> Remarkably, the cell volumes of PCN-6' and MOF-399 are 5.5 and 17.4 times that of HKUST-1, respectively. MOF-399 has the highest void fraction (94%) and lowest density (0.126 g/cm<sup>3</sup>) of any MOF reported to date.

MOFs with the *pto* topology include MOF-14 (interwoven)<sup>78</sup> and MOF-143<sup>77</sup> with 4,4',4"-benzene-1,3,5-triyl-benzoate (**btb**) as <sup>35</sup> linker as well as MOF-388 with 4,4',4"-(triazine-2,4,6-triyl-tris(benzene-4,1-diyl))tribenzoate (**tapb**) as linker.<sup>77</sup> It is worth discussing briefly about what minor difference between similar tritopic linkers leads to distinct framework topologies (*pto* versus *tbo*) when they are joined with the same paddle-wheel SBU. Structural analysis shows that in the *pto* net the square SBUs are twisted from the plane of the linker by 55° while in the *tbo* net they are at 90° to the linker. In both nets each carboxylate-group plane is at 90° to the neighbouring square SBU. Thus, in the *tbo* structure the carboxylates are close to coplanar, while in the *pto* <sup>45</sup> structure they are twisted. Indeed, **btb** in MOF-143 is fairly twisted because of the steric hindrance between hydrogen atoms on the central and peripheral benzene rings. Therefore, the *pto* net

should be preferred for this linker. On the contrary, **tatb** in PCN-6' is relatively flat and does not show significant twist angles among three carboxylate planes due to the absence of steric hindrance between the central triazine ring and the peripheral benzene rings. Thus, the *tbo* topology is dominating in PCN-6'.

**Fig. 10** Some representative tritopic carboxylate linkers and illustration of forming extended *tbo*-topology networks with dicopper paddle-wheel SBUs. Color scheme: Copper (turquoise); O (red); C (black).

### 2.2 Tritopic carboxylate linkers with 6-connected octahedral clusters

6-connected octahedral Zn<sub>4</sub>O(CO<sub>2</sub>)<sub>6</sub> clusters in combination 60 with tritopic linkers can produce an isoreticular series of structures featuring with qom topology (Fig. 11). The first of this series is MOF-177 reported in 2004.<sup>34</sup> The underlying topology of MOF-177 is a (6,3)-connected qom net with the centre of the octahedral Zn<sub>4</sub>O(CO<sub>2</sub>)<sub>6</sub> cluster as the site of 6-connection and the 65 centre of the **btb** linker the site of 3-connection. The structure of this net plays an important part in determining pore size by preventing interpenetration. As a result, MOF-177 has extra-large pores capable of binding polycyclic organic guest such as fullerene and a number of dyes. By using extended linkers, two 70 MOFs isoreticular to MOF-177 were reported short after: MOF-4,4',4"(benzene-1,3,5-triyl-tris(ethyne-2,1diyl))tribenzoate (bte) as linker and MOF-200 with bbc as linker. 79 The cell volumes of MOF-180 and MOF-200 are 1.8 and 2.7 times that of MOF-177, respectively. Contrary to the MOF-5 75 type IRMOF series, the expanded structures of MOF-177 are non-interpenetrated due to the qom topology. Both MOF-180 and -200 have extremely high porosity (89% and 90%, respectively) and ultra-high BET surface areas.

Replacing the central benzene ring with a nitrogen atom gives the linker extra flexibility; assembly of the same octahedral  $Zn_4O(CO_2)_6$  cluster and **ntn** linker results in a new porous

material SNU-150 with PdF<sub>2</sub>-type net topology (*pyr*).<sup>80</sup>

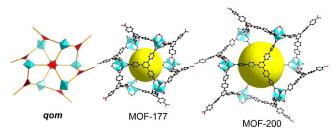


Fig. 11 A qom net shown in augmented form and crystal structures of representative MOFs in its net. Color scheme in qom: Zn<sub>4</sub>O(CO<sub>2</sub>)<sub>6</sub> 5 octahedral cluster (turquoise); tritopic linker (red); color scheme in MOF-177 and 200: zinc (turquoise); O (red); C (black).

#### 2.3 Tritopic carboxylate linkers with 6-connected trigonalprismatic clusters

MIL-100(Cr), 81 assembled from Cr<sub>3</sub>O(CO<sub>2</sub>)<sub>6</sub> cluster and 10 tritopic linker btc, was successfully determined by the combination of simulation and powder X-ray diffraction studies. In its structure, the oxido-centered chromium trimers are interconnected by the tritopic carboxylate linkers along the edges to form the so-called "supertetrahedra (ST)", which is built of 15 four chromium trimmers as the vertices and four organic linkers as the triangular faces. The ST is further connected with each other in a 3D fashion to yield the augmented zeolite Mobil Thirty-Nine (MTN) type of framework. The network of MIL-100 contains two types of mesoporous cages with accessible cage 20 diameters being 25 and 29 Å (Fig. 12). The smaller cages consist of pentagonal windows and the larger cages include both pentagonal and hexagonal windows (apertures of the pentagonal and the hexagonal windows are 4.8 and 8.6 Å). Shortly after the appearance of MIL-100 (Cr), its isostructural series MIL-100 (M) 25 (M =  $Fe^{3+}$ ,  $Al^{3+}$ , and  $V^{3+}$ ) was prepared by replacing the metals in the inorganic SBUs. 82-84 Such MOFs show superior hydrothermal wide stability and found applications have adsorption/separation (gas, vapor, and liquid), heterogeneous catalysis, and drug delivery. The extended networks of MIL-100 30 haven't been reported yet but would be anticipated with elongated tritopic linkers.

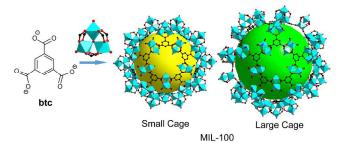


Fig. 12 Illustration of assembly of MIL-100 from btc linker and trigonalprismatic cluster, metal ions can be Cr3+, V3+, Fe3+, and Al3+. Color scheme: Chromium (turquoise); O (red); C (black).

#### 2.4 Tritopic carboxylate linkers with multiple SBUs

MOFs with two different SBUs are relatively rare and most of them involve tritopic linkers. The high-symmetry btc linker demonstrated to be quite versatile in the combination with 40 multiple SBUs in a single MOF. 85 Less symmetrical linkers, however, may drive new modes of network assembly to satisfy

the constraints imposed by unique linker geometries. UMCM-150 (UMCM = University of Michigan crystalline material)<sup>86</sup> is the forerunner of such a MOF family with two copper-containing 45 SBUs: a dicopper paddle-wheel and a Cu<sub>3</sub>(CO<sub>2</sub>)<sub>6</sub> SBU with six points of extension. The two SBUs linked by a  $C_{2\nu}$  symmetry linker, biphenyl-3,4',5-tricarboxylate (bhtc), in which three carboxylate groups are not symmetrically equivalent. Both of the carboxylates on the 3- and 5-positions (isophthalate moiety) of 50 the linker form dicopper paddle-wheel clusters and the carboxylate on the 4'-position (benzoate moiety) forms a Cu<sub>3</sub>(CO<sub>2</sub>)<sub>6</sub> cluster, a novel SBU in MOFs (Fig. 13). Thus, the underlying topology of UMCM-150 is an unusual (3,4,6)connected net. An isoreticular MOF, named NJU-Bai3,87 is 55 constructed with the same SBU linked by a longer linker, 5-(4carboxybenzoylamino)-isophthalate (caia). The insertion of the amide group in the linker not only extends the cell length but also disposes densely decorated amide groups on the pore surfaces of the MOF, which significantly enhance CO2 binding ability and 60 CO<sub>2</sub> selectivity over other gas molecules. Indeed, the CO<sub>2</sub> uptake of NJU-Bai3 can reach 6.21 mmol/g at 273 K and 1 bar, which is substantially higher than that of UMCM-150 (~4.68 mmol/g).

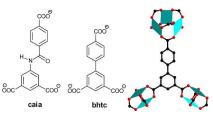


Fig. 13 tritopic carboxylate linkers caia and bhtc; illustratioin of bhtc linker in UMCM-150 adjoined with dicopper paddle-wheel and trinuclear copper clusters. Color scheme: Copper (turquoise); O (red); C (black).

#### 3 Tetratopic carboxylate linkers

Tetratopic carboxylate linkers appear to be very intriguing 70 building units in MOF constructions and have gained an increasing amount of attention in recent years, especially for those with tetrahedral geometry. First, tetrahedral linker has a full  $T_d$  symmetry, which is, by far, the highest symmetry in a linker that can be achieved through organic synthesis. High-symmetry 75 building units are always preferred in MOF constructions, as they facilitate the packing process of repetitive units during the assembly of crystalline materials.<sup>88, 89</sup> Second, Tetrahedral linker may adopt the symmetry of any  $T_d$  subgroups (Fig. 14) and generate diversity in MOF structures. Third, tetrahedral linker is 80 inherently three-dimensional, fully-extended strut. Once incorporated into a framework, wide channels and/or large pores will be provided to maximize the exposure of the framework struts and eliminate the "dead space". In other words, MOFs with exceptionally large porosities could be constructed with 85 tetrahedral building units and symmetrically compatible SBUs.

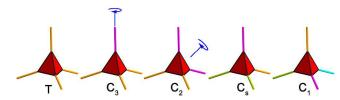
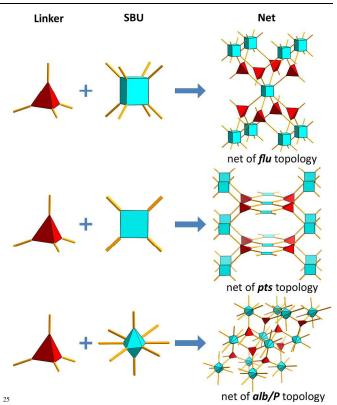


Fig. 14 Symmetry elements of a full  $T_d$  symmetry, different colours represent different coordination environments.

Overall, tetrahedral linkers are still relatively less explored in contrast with linear and tritopic ones possibly due to the 5 challenges in organic synthesis. **Scheme 2** shows some of the representative tetrahedral carboxylate linkers.

Scheme 2 Some representative tetrahedral carboxylate linkers.

It should be noted that for a given framework, its porosity. 10 stability and possibility of interpenetration are closely related to its net topology. 90-92 A limited number of net topologies are associated with MOFs assembled from tetrahedral linkers. Among them, the topology of fluorite (flu), platinum sulfide (pts) and alb/P are the most prominent examples of the topologies with 15 potential for high porosity. A graphic representation of these topologies is illustrated in Fig. 15. In particular, the flu topology represents a network that combines 4-connected tetrahedral linkers and 8-connected cubical SBUs in a 2:1 ratio. It is the default topology where these two nodes are connected by a 20 unique link. 93, 94 Similarly, the *pts* topology is the default topology that combines 4-connected tetrahedral linkers and 4connected square planar SBUs. The alb/P topology combines 4connected tetrahedral linkers and 8-connected hexagonal bipyramidal SBUs.



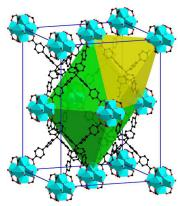
**Fig. 15** Graphic presentation of the topologies associated with MOFs assembled from tetrahedral linkers.

### 3.1 Tetrahedral carboxylate linkers with 8-connected cubical clusters

The *flu* topology is particularly fascinating for MOF construction due to its large potential cavity and non-interpenetrating nature. Unlike the *dia*, *pts* or *alb/P* nets, whose framework may eventually suffer from self-interpenetration when elongated linkers are used, frameworks with *flu* topology cannot be translated in any direction without overlapping with itself, as *flu* is not self-dual. In other words, a framework with *flu* topology is not likely to undergo self-interpenetration.

In order to construct a framework with fluorite topology, the key is to find an 8-connected metal-containing SBU that can be 40 topologically represented as a cubical node. 95 Combination of a rigid tetrahedral linker (4',4",4"",4""-methanetetrayltetrabiphenyl-4-carboxylate, **mtbc**) and the 8-connected Zr<sub>6</sub> cluster yielded a flu-topology MOF, PCN-521. Modulated synthesis strategy was adopted in the preparation of this MOF in order to improve its 45 purity and crystallinity. 97 Single crystals of PCN-521 can be obtained by solvothermal reaction of mtbc and ZrCl4 in DMF or DEF in the presence of a monocarboxylic acid (typically benzoic acid or trifluoroacetic acid) as a modulating reagent at 120°C for days. Single crystal X-ray diffraction reveals that it crystallizes in 50 I4/m group, which is consistent with its distorted-octahedron shape. As expected, this framework contains the tetrahedral linkers and the 8-connected  $[Zr_6(\mu_3-OH)_8(OH)_8)](CO_2)_8$  SBUs in a 2:1 ratio to form a framework with the desired topology. The octahedral cavity of the fluorite structure is significantly <sub>55</sub> augmented and it has the size of  $20.5 \times 20.5 \times 37.4 \text{ Å}$  (Fig. 16), the largest pore size of any MOF with tetrahedral linkers. The calculated solvent accessible volume of PCN-521 is 78.50%, and

its BET surface area is 3411 m<sup>2</sup>/g, the most porous MOF among all the MOFs assembled from tetrahedral linkers to date.<sup>95</sup>



**Fig. 16** The structure of PCN-521, a fluorite-topology MOF. Color scheme: Zr (turquoise polyhedra); O (red); C (black). The size of green cavity is  $20.5 \times 20.5 \times 37.4 \text{ Å}$ .

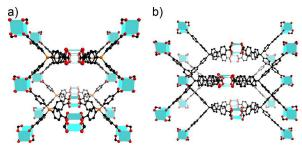
Hafnium is a metal that chemically resembles zirconium in many ways. Due to the lanthanide contraction, zirconium and hafnium have almost identical ionic radii. <sup>98</sup> It is expected that an isotopic MOF can be obtained by replacing the zirconium polyoxo clusters with hafnium polyoxo clusters. PCN-523 was obtained by a similar solvothermal reaction of **mtbc** and HfCl<sub>4</sub> in the presence of a modulating reagent. It possesses the 8-connected  $[Hf_6(\mu_3-OH)_8(OH)_8)](CO_2)_8$  clusters, and its octahedral cavity has a size of  $22.1 \times 22.1 \times 35.3$  Å.

### 3.2 Tetrahedral carboxylate linkers with 4-connected square planar clusters

Combination of dinuclear paddle-wheel SBU and rigid 20 tetrahedral linker usually results in a framework with pts topology. The non-interpenetrated pts net usually adopts a tetragonal space group  $P4_2/mmc$ . MOF-11 (Cu<sub>2</sub>(atc):6H<sub>2</sub>O, atc = 1,3,5,7-adamantane tetracarboxylate) was synthesized through hydrothermal reaction of Cu(NO<sub>3</sub>)<sub>2</sub> with atc under basic 25 condition at 190°C. It exhibits a permanent porosity with a Langmuir surface area of 560 m<sup>2</sup>/g and a pore volume of 0.20 cm<sup>3</sup>/g.<sup>99</sup> Elongation of tetrahedral linker results in a framework MOF-36<sup>100</sup> larger porosity.  $[Zn_2(\mathbf{mtba})(H_2O)_2\cdot(DMF)_6(H_2O)_5, \mathbf{mtba} = methanetetra(4-$ 30 benzoate)] consists of **mtba** linker and dizinc paddle-wheel. An isotopic structure with dicopper paddle-wheel SBU was also reported; this framework possesses open channels along all directions and its calculated solvent accessible volume is about 72%. Interestingly, the porosity of this framework is closely 35 related with its activation method. Its experimental BET surface area can be significantly improved from 526 m<sup>2</sup>/g (conventional activation) to 1560 m<sup>2</sup>/g (freeze-drying activation). Its H<sub>2</sub> uptake was also significant enhanced to 1.42 wt % from 0.78 wt%. 101

A silicon-centered tetrahedral linker **tcps** (4,4',4",4"-40 tetrakiscarboxyphenylsilane) has also been investigated. PCN-512<sup>102</sup>/IMP-9<sup>103</sup> were synthesized through solvothermal reaction of copper/zinc nitrate with **tcps** in *N,N'*-dimethylacetamide (DMA) in the presence of tetrafluoroboric acid (**Fig. 17a**). The calculated solvent accessible volume of PCN-512 is 72.70% and 45 its BET surface area is 601 m<sup>2</sup>/g. It appears that the treatment of

freeze-drying procedures on this framework did not significantly improve its porosity. 102



**Fig. 17** The crystal structure of a) PCN-512/IMP-9 with a *pts* topology; b) Cu<sub>2</sub>(**mtbc**)(H<sub>2</sub>O)<sub>2</sub> with a doubly-interpenetrated *pts* topology. Color Scheme: metal (turquoise); Si(orange); C (black); O, (red).

For pts topology, further elongation of the tetrahedral linker will eventually result in a self-interpenetrated framework. The combination of mtbc linker (in Scheme 2) and dicopper paddlegenerates a two-fold interpenetrated network  $Cu_2(\boldsymbol{mtbc})(H_2O)_2 \quad \ (\boldsymbol{Fig} \quad \ \boldsymbol{17b}).^{101}$ Due to its two-fold interpenetrating nature, the symmetry of its space group was lowered from P42/mmc to P-421c. Self-interpenetration has significantly reduced the size of cavities in this MOF. As a result, 60 this framework has a solvent accessible volume of 73% and BET surface area of 1020 m<sup>2</sup>/g upon freeze-drying activation. Network with pts-topology was also observed for metallo linkers with tetrahedral geometry 104, 105 and tetratopic linkers with twisted tetrahedral conformations. 106, 107

### 3.3 Tetrahedral carboxylate linkers with 8-connected hexagonal bipyramidal clusters

Combining 4-connected tetrahedral linker and 8-connected hexagonal bipyramidal SBU produces a net of *alb/P* topology. PCN-511<sup>102</sup>, Zn<sub>3</sub>(Htcps)<sub>2</sub>, was prepared through solvothermal reaction of Zn(NO<sub>3</sub>)<sub>2</sub> and tcps in DEF at 85°C. In the structure of PCN-511, each 8-connected zinc cluster is connected to eight tetrahedral linkers, generating a 4,8-connected framework with *alb/P* topology. It crystallizes in monoclinic space group *C2/c* and it has a solvent accessible volume of 45.60% as well as BET surface area of 703 m²/g. A same-connectivity MOF, IMP-11, <sup>103</sup> is an ionic framework with dimethylammonium cations trapped in its pores as counterions.

Framework with *alb/P* topology could also suffer from selfnovel 3D compound containing two-fold interpenetrated was obtained. This MOF crystallizes in a monoclinic space group P21 and it contains two distinctive interpenetrating motifs with different topological structures (Fig. 18). Motif 1 contains a strizinc SBU that could also be found in PCN-511/IMP-11, thus the same *alb/P* topology. Motif 2 contains a zinc cation connected by tetrahedral linkers to form 4,4-connected network with *lon* topology. This framework possesses a solvent accessible volume of 62.40%, and it has a BET surface area of 1284 m²/g after activated by freeze-drying procedure.

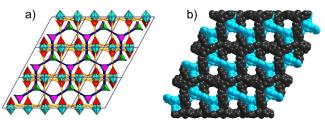


Fig. 18 a) Graphic presentation of the framework of  $[Zn_4(\textbf{mtbc})(H_2\textbf{mtbc})_2]\cdot (DEF)_{12}(H_2O)_{40}$  that contains two distinctive interpenetrating motifs. b) A space-filling model of this compound with the motif 1 shown in black and motif 2 shown in light blue.

A few other topologies are also related to MOFs assembled from tetrahedral linkers. For example, the diamond (dia) topology is a 4,4-connected network observed when the tetrahedral linkers are combined with SBUs that possess a tetrahedral geometry. 109 10 Like pts and alb/P, MOFs with dia topology could also suffer from self-interpenetration. 110

#### 3.4 Non-regular tetrahedral carboxylate linkers

Non-regular tetrahedral linkers with flexibility/rigidity intrigues 15 significant interest in MOFs because of their isomerism  $features \ .^{111}$ In 2005, a temperature-induced supramolecular stereoisomerism with semi-rigid tetracarboxylate linker N,N,N',N'-tetrakis(4-carboxyphenyl)-1,4-phenylenediamine (tcppda) was reported. Solvothermal reactions of Cu(NO<sub>3</sub>)<sub>2</sub> and 20 tccpda in dimethyl sulfoxide (DMSO) at 120 or 115 °C resulted in the formation of MOFs bearing pts or nbo topologies with **tcppda** linker adopting either  $D_2$  or  $C_{2h}$  symmetry, respectively (Fig. 19). Nitrogen sorption at 77K showed that the both pts and nbo-type MOFs possess type I isotherms with Langmuir surface 25 areas of 627 and 504 m<sup>2</sup>/g, respectively. The hydrogen storage capacities are 14 mg/g and 12 mg/g at 1 bar and 77 K, respectively. The difference in hydrogen storage capacities of the two isomers was attributed to the variation of porosity, consistent with structures and calculated potential solvent-accessible 30 volumes. 112 Further investigation led to five novel MOFs with this linker adopting different geometries, indicating that a semirigid linker has significant advantages over a rigid one in the construction of MOFs: such a linker can adopt different geometries, according to the reaction conditions, to meet the 35 coordination requirements of metal ions or metal-containing SBUs. This provides a new strategy in the synthesis of MOFs with various structural topologies. 113 Later, the same group discovered two isomeric phases of the *nbo*-type structure, namely PCN-16 ( $\alpha$  phase) and PCN-16' ( $\beta$  phase), which are symmetry-40 preserving isomers of each other. Both phases are generated from the assembly of dicopper paddle-wheel SBU and the tetracarboxylate linker, 5,5'-(1,2-ethynediyl)bis(1,3benzenedicarboxylate) (ebdc). The gas sorption studies revealed that the  $\alpha$  phase possesses a larger surface area, leading to higher 45 hydrogen and methane storage capacity compared to the  $\beta$ phase.114

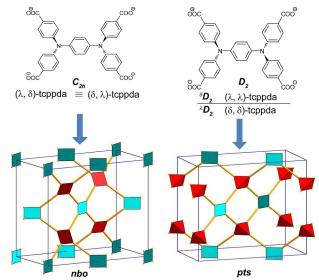


Fig. 19 The construction of MOFs with pts and nbo net topologies induced by the conformation of  $D_2$ -tcppda and  $C_{2h}$ -tcppda, respectively. Color Scheme: dicopper paddle-wheel (turquoise); linker (red).

The extendibility of carboxylate linkers provides a great deal of opportunity to build isoreticular MOFs with predefined topologies. The combination of dicopper paddle-wheel unit and 3,3',5,5'-biphenyltetracarboxylate (bptc) linker leads to MOF-55 505, 115 an *nbo*-topology MOF with the carboxylates nearly coplanar to the biphenyl. A series of isoreticular MOF materials were obtained by extending biphenyl to erphenyl and quaterphenyl, including NOTT-100, NOTT-101, and NOTT-102 (NOTT stands for University of Nottingham)<sup>116</sup> with formula 60  $[Cu_2(L)(H_2O)_2]$  (L = tetracarboxylate linkers). Single crystal Xray study of the NOTTs confirmed that the each dicopper paddlewheel SBU was bridged by four carboxylates to form an nbotopology network. The BET surface areas for desolvated NOTT-100 to NOTT-102 were measured to be 1670, 2247, and 2932 65 m<sup>2</sup>/g, respectively. The maximum H<sub>2</sub> uptakes for these three MOFs were estimated to be as high as 4.20 wt%, 6.70 wt% and 7.01 wt%, respectively. In 2009, a systematic expansion of this **nbo**-type NOTT series was reported by the same group, 117 activation by solvent exchange with acetone coupled with heating 70 cycles under vacuum afforded the desolvated porous materials NOTT-103 to 109. Vacant coordination sites at Cu2+ and large pore volume contribute to the high H<sub>2</sub>-adsorption capacity. Indeed, NOTT-103 at 77 K and 60 bar shows a very high total H<sub>2</sub>-adsorption capacity of 7.78 wt%. The pentaphenyl linker in 75 NOTT-104 led to a doubly interpenetrated network, which has the same network topology as the other systems discussed herein. However, the interpenetration led to reduced porosity, rendering NOTT-104 unsuitable for sorption applications. Pre-synthetic modification strategy was applied to introduce the functionalized 80 groups into the framework NOTT-102, giving NOTT-110 and NOTT-111 by linker curvature. 118

PCN-46<sup>119</sup> was synthesized based on an in situ formed polyyne-coupled diisophthalate linker by the copper(I)-catalyzed oxidative coupling of terminal acetylenes. The polyyne units in 85 the MOF exhibit high heat of hydrogen adsorption and high pore volume, which is consistent with experimental results and computational simulation. 120 A series of *nbo*-type porous materials isostructural to NOTT-101 with various dialkoxysubstituents was reported by the same group. The moisture stability is increased upon extending the hydrophobic pendant chains, resulting in a super hydrophobic material when –O<sup>n</sup>Hex is 5 the substituent on the central phenyl ring. 121

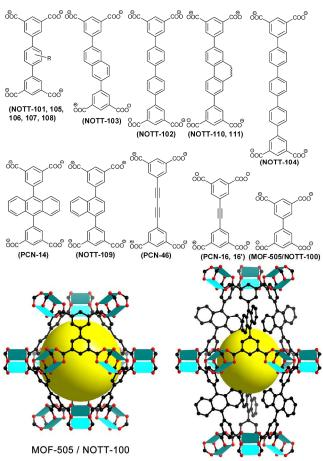


Fig. 20 Some representative tetratopic diisophthalate linkers. In parentheses are the names of MOFs synthesized accordingly; the formation of pore structures in MOF-505/NOTT-100 and PCN-14 with dicopper paddle-wheel highlighted. Color Scheme: Cu (turquoise); Si (orange); C (black); O (red).

5,5'-(9,10-anthracenediyl)diisophthalate (adip) was synthesized and crystallized with dicopper paddle-wheel cluster in *R-3m* space group to form a *nbo*-type MOF, namely PCN-15 14. <sup>122, 123</sup> In the linker, the four carboxylate groups and the two phenyl rings of the isophthalate motifs are almost in the same plane, whereas the dihedral angle between the anthracene and the phenyl rings is 70.4°. Langmuir surface area and pore volume for PCN-14 at 77 K were 2176 m²/g and 0.87 cm³/g. The built-in anthracene helps to segregate the big cavity into three nanoscopic cages. High-pressure methane adsorption studies showed that PCN-14 exhibited an absolute methane-adsorption capacity of 230 v/v, record high among those reported for methane-storage materials until 2013 when HKUST-1 was found to outperform <sup>25</sup> PCN-14. <sup>124</sup>

NOTT-202, a unique material with partial interpenetration, was assembled from mononuclear  $In(CO_2)_4$  SBU and tetracarboxylate linker biphenyl-3,3',5,5'-tetra-(phenyl-4-carboxylate). The framework structure consisted of two

30 crystallographically independent nets (A and B). The second partial structure net B showed occupancy of 0.75, thus formed defects throughout the structure. NOTT-300, a MOF constructed from **bptc** (as in MOF-505) and octahedral chain of [AlO₄(OH)₂] <sup>∞</sup>, was reported by the same group. This overall connectivity affords a porous 3D framework structure with 1D channels, and its unique structure was found to facilitate the carbon dioxide and sulfur dioxide capture. <sup>126</sup>

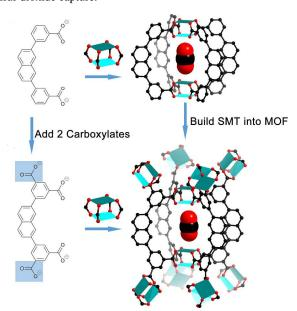


Fig. 21 Linker design for building a pre-designed single molecule trap (SMT) into extended porous solids.

Metal-Organic Polyhedra (MOPs) are discrete metal-organic molecular assemblies. They are useful as host molecules that can provide tailored internal metrics, functionality, and active metal sites. 127 A MOP can be formed by linking 0°-bridging-angle 45 linker 3,3'-(naphthalene-2,7-diyl)dibenzoate and dinuclear paddle wheel SBU (Fig. 21). This MOP was designated as single molecule trap (SMT) because the metal-metal distance (6.4 - 8.0)Å) is ideal for holding a CO<sub>2</sub> molecule. In order to get the assembled SMTs into highly porous solids, a linker with two 50 types of carboxylate groups was designed, one to support the SMT and the other for the formation of an extended framework. Accordingly, a tetracarboxylate linker 5,5'-(naphthalene-2,7diyl)diisophthalate was designed and synthesized by adding two additional carboxylate groups onto 3,3'-(naphthalene-2,7-55 diyl)dibenzoate. Thus, an extended framework PCN-88 with built-in SMTs can be assembled in a one-pot reaction. 128 The high henry's law selectivities of CO<sub>2</sub> over CH<sub>4</sub> and N<sub>2</sub> (7.3 and 67.9 at 273 K, respectively) suggest potential application of PCN-88 in capturing CO<sub>2</sub> from flue gas or upgrading natural gas.

Another MOP-based MOF structure from tetratopic linkers featuring 90° carbazole-3,6-dicarboxylate moieties was reported recently. In the structure, the octahedral cage contains six dicopper paddle-wheel SBUs as vertices and twelve carbazole moieties as edges, which is extended to three dimensional frameworks by connecting to twelve surrounding octahedral cages. It exhibits very high microporosity with BET surface area of 4488 m²/g. 129 At the same time, a highly porous MOF (DUT-49) was synthesized with an one phenylene extended linker 9,9'-

([1,1'-biphenyl]-4,4'-diyl)bis(9*H*-carbazole-3,6-dicarboxylate) (**bbcdc**) with BET surface area of 5476 m<sup>2</sup>/g and gravimetric excess methane uptake as high as 291 mg/g at 80 bar and 298  $K.^{130}$ 

#### 4 Hexatopic carboxylate linkers

#### 4.1 Hexatopic linkers with 1,3-benzenedicarboxylate units

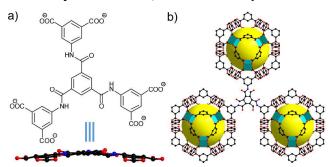


Fig. 22 a) Linker 5.5'.5"-[1,3,5-benzenetrivltris(carbonylimino)]tris-1,3benzenedicarboxylate and its conformation in rht-MOF; b) Crystal structure of rht-MOF composed of nano-sized cuboctahedra covalently linked by  $C_3$  symmetric organic moieties to construct a highly connected (3,24)-network.<sup>131</sup>

Linking 24 isophthalate moieties with 12 dinucear paddle-wheel 15 units forms a cuboctahedron, which can be linked together to form 3D MOFs via either coordination bonds or covalent bonds, 132-134 therefore, often referred to as supermolecular building block (SBB). 5,5',5"-[1,3,5benzenetriyltris(carbonylimino)]tris-1,3-benzenedicarboxylate, a 20 semi-rigid hexatopic linker with  $C_3$  symmetry, was used to construct a MOF with a (3,24)-network topology, where the nanometre-sized SBBs (cuboctahedra) have been incorporated into a cubic close packing (CCP) arrangement, leading to superoctahedral and supertetrahedral cavities. 131 It is critical that, 25 in order to form the aforementioned (3,24)-connected net, the six carboxylate groups in the  $C_3$ -symmetric linker must be coplanar. 135 This (3,24)-connected *rht* topology has been utilized progressively in the practice of isoreticular chemistry, where higher surface areas and larger free pore volumes have been 30 achieved through expansion of the organic linker.

A series of isoreticuar (3,24)-connected mesoporous MOFs (PCN-61, -66, -69, and -610) were assembled from dicopper paddle-wheel units and the corresponding hexatopic linkers. 135-137 These MOFs are stabilized by incorporating microwindows, 35 whose size is fixed by the formation of cuboctahedra and supported by the isophthalate moieties throughout the framework. The mesocavities, which are connected by the microwindows, however, are sustained by these nanoscopic linkers and attributed to the porosity improvement with the linker elongation. In 40 addition, the formation of isophthalate-sustained cuboctahedra in (3,24)-connected network prohibits framework interpenetration, leading to MOFs with close to record-high surface areas. Hydrogen, methane, and carbon dioxide adsorption studies of MOFs in this series also revealed close to record-high 45 gas-adsorption capacities. 136

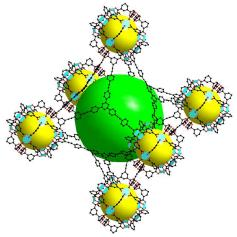


Fig. 23 Crystal structure of NU-110E with *rht* topology. 15

By appling supercritical carbon dioxide activation, <sup>138</sup> NU-100 (NU = Northwestern University), synthesized from further 50 elongated linker 5,5',5"-(((benzene-1,3,5-triyl-tris(ethyne-2,1diyl))tris(benzene-4,1-diyl))tris(ethyne-2,1-diyl))triisophthalate (ttei), can retain structure integrity after removing guest solvent molecules. 139 It exhibits ultrahigh surface area and gas storage capacities, and these values are in good agreement with the 55 simulated data. With the help of computational modelling, the surface area limit was pushed even further by using more acetylenes in the organic linkers; solvothermal reaction of 1,3,5tris[((1,3-carboxylic acid-5-(4-(ethynyl)phenyl))ethynyl)phenyl]benzene and Cu(NO<sub>3</sub>)<sub>2</sub> in DMF/EtOH/HCl at 75 °C afforded NU-60 110E, featuring the same (3,24)-connected *rht* topology. It displays the highest experimental BET surface areas of any porous materials reported to date (7140 m<sup>2</sup>/g), the authors also demonstrated computationally that by shifting from phenyl groups to "space efficient" acetylene moieties as linker expansion 65 units, the hypothetical maximum surface area for a MOF material is substantially greater than previously envisioned [~14600 m<sup>2</sup>/g (or greater) versus  $\sim 10500 \text{ m}^2/\text{g}$ ]. This may save experimentalists enormous amounts of time and effort as well as enable the efficient discovery and assessment of promising MOFs 70 in the future. 120

Hexatopic linkers featuring isophthalate moieties have been widely studied in pursuing MOFs with high surface area and gas storage capacity, such as NOTTs, <sup>140-144</sup> *rht*-MOFs, <sup>145-147</sup> PMOFs, <sup>148, 149</sup> and others. <sup>150-155</sup> It is interesting to point out that 75 one of hexatopic linkers wasn't observed to take on (3,24)connected rht net; UTSA-20, assembled from 3,3',3",5,5',5"benzene-1,3,5-triyl-hexabenzoate (bhb) and dicopper paddlewheel SBU, represents a unique case in hexatopic linkers with  $C_3$ symmetry. The three isophthalate groups of each linker are non-80 coplanar because of the four phenyl rings within **bhb** are tilted with respect to each other owing to the steric hindrance between the central and peripheral phenyl rings. Thus the resulting structure adopts a (3,3,4)-c trinodal zyg topology. 153 UTSA-20 and other structures 156 based on bhb linker demonstrate that 85 coplanar of the six carboxylate groups is crucial to form (3,24)connected *rht* net. The open copper sites and optimal pore spaces within UTSA-20 enable the pore spaces to be fully utilized for methane storage, rendering UTSA-20 to be the material with absolute volumetric methane storage surpassing the Department of Energy methane storage target of 180 cm<sup>3</sup>/cm<sup>3</sup> at room temperature and 35 bar.<sup>153</sup> The conformation of hexacarboxylate linker determines the resulting structures; if three methyl groups were put on the central phenyl ring of **bhb** linker, the created steric hindrance would drive the isophthalate units to be nearly perpendicular to the central phenyl ring. With this linker (**tmbhb**), two new (3,24)-connected *rht* networks (SDU-1<sup>154</sup> and NPC-5<sup>155</sup>) were obtained; both of them have 3-connected and 4-connected dinuclear paddle-wheel SBUs. Therefore, SBBs sustaining the frameworks are obviously different from aforementioned examples.

**Scheme 3** Some representative hexatopic carboxylate linkers with isophthalate moieties.

#### 4.2 Hexatopic linkers with 4,4'-azanediyldibenzoate units

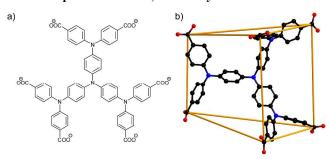
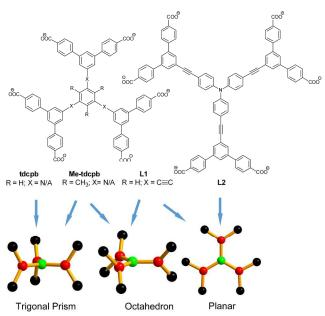


Fig. 24 a) Linker tta; b) tta trigonal prismatic conformation in crystal structure of MODF-1.

Aside from backbone elongation, the distance between carboxylates on the same moieties can also be expanded. As in the case of linker **tta** (H<sub>6</sub>**tta** = 4,4',4"-tris(*N*,*N*-bis(4-carboxylphenyl)-amino)triphenylamine), it has nine phenyl rings surrounding three nitrogen atoms, adopting trigonal prismatic conformation in the crystal structure. 6-connected *nia* net was found in MODF-1 (MODF = metal-organic dendrimer framework), it shows type-I sorption behaviour, the isotherms are reversible and show no hysteresis upon desorption. MODF-1 is 30 the first example of dendritic carboxylate linker used in the

construction of MOFs and the only example of hexatopic linker with 4.4'-azanediyldibenzoate subunits.<sup>157</sup>

### 4.3 Hexatopic linkers with 1,1':3',1"-terphenyl-4,4"-



**Fig. 25** Some representive hexatopic linkers with 1,1':3',1"-terphenyl-4,4"-dicarboxylate moieties and their reported conformations in literature.

The distance between carboxylates on the same moieties can be further expanded to 120°-bended three phenylene units. If no obvious steric hindrance embedded, these linkers could still take on planar conformation and form (3,24)-connected *rht* networks sustained by larger cuboctahedra, as in the case of **L1** [H<sub>6</sub>**L1** = 1,3,5-tris[(1,3-di(4'-carboxylic acid-phenyl)-phenyl)-5-45 ethynyl]benzene]<sup>158</sup> and **L2** [H<sub>6</sub>**L2** = tris-(4-(5'-ethynyl-1,1':3',1"-

terphenyl-4,4"-dicarboxylic acid)-phenyl)-amine]. It is interesting to point out that **L1** takes octahedron conformation when assembled with octahedral Zn<sub>4</sub>O(CO<sub>2</sub>)<sub>6</sub> clusters likely due to the added flexibility. In the case of Linkers **tdcpb** and **Me**<sup>50</sup> **tdcpb**, conformations in the crystal structures are restricted into non-planars (trigonal prism and octahedron) due to the repulsion between either hydrogens or hydrogens and methyl groups on adjacent phenyl rings, therefore, various networks with topologies other than (3,24)-connected *rht* net were formed. <sup>159-162</sup>

#### 55 5 Octatopic carboxylate linkers

MOFs with octatopic carboxylate linkers are still rare possibly due to the synthetic challenges in linkers themselves. It's been well known that the frameworks based on linkers with long arms tend to form interpenetrated structures. However, examination of previously reported MOFs constructed from octacarboxylate linkers suggests polytopic linkers may effectively prevent the interpenetration possibly due to the high connectivity.

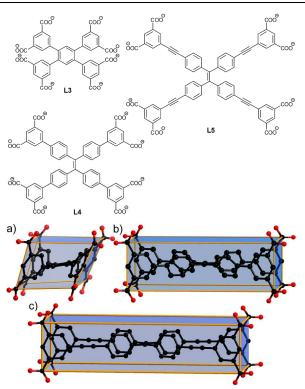
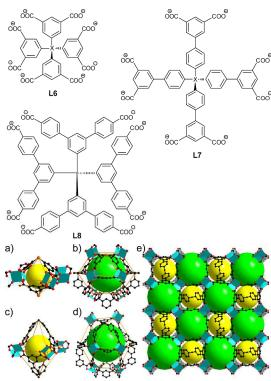


Fig. 26 Some representative octatopic carboxylate linkers and their geometries in crystal structures. a) L3; b) L4; c) L5.

UTSA-33a<sup>163</sup>, a microporous MOF, was synthesized by using 5 the octatopic linker L3 and the zinc metal source. Each metal cluster and organic linker can be regarded as 4 and 8-connected nodes respectively, which are linked together to form a noninterpenetrated 4,8-connected network with *flu* topology. The moderate pore size renders the structure with high selection of 10 acetylene, ethylene and ethane over methane. Using the same linker, another microporous MOF (USTA-34b<sup>164</sup>) with high separation capacity was obtained from assembling with dicopper paddle-wheel. The resulting framework displays **vbh** topology wherein the linker can be considered as six connected node with 15 two carboxylate groups protonated. Further investigation on the structures of these two MOFs indicates that the steric effect forces the peripheral phenyl rings to deviate from the plane of central phenyl ring with dihedral angle of about 50°. As a result L3 adopts triclinic prism geometry in these frameworks as shown 20 in Fig. 26a.

Assembly of linker **L4** with dizinc paddle-wheel leads to microporous MOF PCN-921 with *scu* topology. <sup>165</sup> Because of the steric effect, the ethylene group and neighbouring phenyl ring, as well as the vicinal phenyl ring, lie in different planes with the <sup>25</sup> dihedral angles ranging from 40° to 50°. As a result, the peripheral isophthalate moieties are perpendicular to the ethylene group and the linker adopts the standard rectangular prismatic geometry as shown in **Fig. 26b**. An ethynyl-extended linker **L5** was reported shortly after. <sup>166</sup> The ethynyl group exhibits ocylindrical symmetry and is known to promote barrierless torsional motion for vicinal phenyl rings. As a result, the phenyl rings in each arm are lying in the same plane and perpendicular to the central ethylene group (**Fig. 26c**). Thus this linker adopts the same geometry as **L4** and forms framework isoreticular to PCN-<sup>25</sup> 921. It is worth noting that the minimization of the torsional

barrier for phenyl ring leads to a fluorescent material within a near dark state. This study indicates that, in addition to structure design and control, consideration of the steric effect and torsional barrier during linker design can also be used to impart certain 40 physical properties to frameworks.



**Fig. 27** Some representative octatopic carboxylate linkers with tetrahedral geometry. Views of the structures: octahedral cage a) and cubotahedral cage b) assembled from linker **L6** and dicopper paddle-wheel; <sup>167</sup> octahedral cage c) and cubotahedral cage d) assembled from linker **L7** and dicopper paddle-wheel; <sup>168</sup> the packing of cages along the crystallographic *c*-axis in NOTT-140. <sup>168</sup>

Organic linkers with tetrahedral geometry are always on the top list for MOF construction due to the preinstalled 3D 50 geometry. Solvothermal reaction of octadentenate carboxylate linker 5,5',5",5"-silanetetrayltetraisophthallate **L6** and different metal salts afford three new microporous MOFs with interesting properties. 167 and An extended tetrahedral octacarboxylate linker L7 was solvothermally reacted with 55 Cu(NO<sub>3</sub>)<sub>2</sub> to produce a highly porous MOF, named NOTT-140.<sup>167</sup> The sp<sup>3</sup> hybridization of central atoms dictates these two linkers to adopt tetrahedral geometry with the angles between two arms ranging from 110° to 130°. The appropriate angle allows the central atoms to act as vertices in the cage building; the central  $_{60}$  silicon (or carbon for L7) atoms are placed at the top and bottom of octahedron while the four dicopper paddle-wheel units are arranged in the square plane in the middle of octahedron (Fig. 27a and 27c). The slightly distorted cuboctahedral cage is composed of eight dicopper paddle-wheels and four silicon atoms 65 (Fig. 27b and 27d). These two frameworks can be viewed as the alternative packing of octahedral and cuboctahedral cages in the ratio of 1:1 with scu topology by considering dicopper paddlewheel as 4-connected node and Linker as 8-connected node. Linker L8 can be seen as a tetrahedral carbon branching out with 70 four 3,5-bis[(4-carboxy)phenyl]phenyl groups. The angle

between two carboxylate groups from the same arm is about 120°. Based on this linker, two MOFs with sql and tph topologies were obtained when assembled with dicopper paddle-wheel and Zn<sub>3</sub>(μ<sub>3</sub>-OH) clusters, respectively. 169 Although displaying 5 geometry similar to L6 and L7, Linker L8 acts as 4 and 6connected nodes instead of 8-connected node in frameworks because of the incomplete deprotonation. Further investigation on the structure indicates that the very compactness of the four bulky 3,5-bis[(4-carboxy)phenyl]phenyl groups keeps the linker from 10 approaching to each other, and therefore some of the carboxylate groups were isolated as protonated even synthesized in high temperature (100 °C) and basic environment (addition of NH<sub>4</sub>OH). In this case, structure modification to release the steric hindrance will effectively avoid the incomplete coordination of 15 carboxylate groups. This approach was well realized in linkers L9, L10, and L11, wherein the central carbon atom is replaced by spacious aromatic rings and all the carboxylates participate in the framework construction.

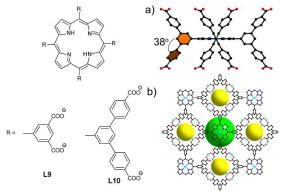
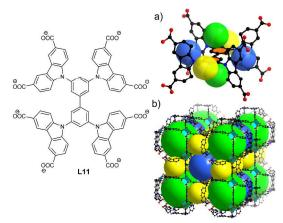


Fig. 28 Octatopic linkers L9 and L10. a) View of the geometry of the linker L10 in crystal structure; b) the 3D packing in UNLPF-1.<sup>170</sup>

With porphyrin plane as core branching out four V-shaped arms, **L9** and **L10** are versatile linkers for constructing MOFs. <sup>170</sup>-173 The reaction of L10 and dizinc paddle-wheel leads to the 25 isolation of UNLPF-1. 170 Because of the steric effect, in the crystal structure, the three phenyl rings of 3,5-bis[(4carboxy)phenyl]phenyl groups are not coplanar and the dihedral angle is about 38° (Fig. 28). In this case, the 3,5-bis[(4carboxy)phenyl]phenyl groups are not perpendicular to the 30 porphyrin plane. It can be found that each L10 linker connects with two cages above and below the porphyrin plane. However, the four arms can only construct channel on the side face of porphyrin plane because the existence of dihedral angle make the two carboxylates pointing to opposite directions and keep from 35 forming closed curve required by cage formation. As a result, UNLPF-1 is a highly porous MOF constructed with truncated octahedra and square-shaped channels.



**Fig. 29** Octatopic linker **L11**. a)View of the geometry of the linker **L11** in crystal structure; b) the 3D packing of PCN-80. <sup>174</sup>

Compared with L10, linker L11 has a biphenyl core connected with four carbazole arms with two carboxylate groups located on the 3 and 6 positions. Reacting the linker with dicopper paddlewheel can produce a highly microporous MOF, namely PCN-45 80. 174 Investigation on the structure difference between PCN-80 and UNLPF-1 provides more clues for how the steric effect influences the final structure. It can be found that in PCN-80 the carbazole arms are perpendicular to the central biphenyl ring, while, the angle between carboxylate group and porphyrin plane 50 is about 130°. With four carbazole arms being paralleled with each other, the linker connects with cages not only above and below the biphenyl plane, but also on the four sides of biphenyl plane as shown in Fig. 29. Therefore, PCN-80 is a cage-based MOF constructed with three kinds of cages in different sizes. 55 Both UNLPF-1 and PCN-80 display the scu topology considering linker as 8-connected node and dicopper paddle-wheel as 4connected node. Here we should mention that the examples given here provide a good opportunity for understanding of the deconstruction procedure in topological analysis.85 For MOFs 60 with complicate linkers, the process of deconstruction is less obvious and different procedures have been carried out by different research groups. If two MOFs were deconstructed as same topology but in fact fundamentally different, some information must be lost during the deconstruction. For linkers 65 like L11, considering each branch point explicitly as a vertex can include valuable information. Based on this point of view, the authors suggest that the PCN-80 be deconstructed as 3,3,4-c 3nodal lwg net considering L11 as 3,3-connected node, and UNLPF-1 be deconstructed as 3,4,4-c 3-nodal fjh net considering 70 L11 as 3,4-connected node. The importance of this principal topological knowledge was nicely illustrated in these examples, and more importantly, we can evaluate potential structure on the basis of this concept for linker design.

**Scheme 4** Representative octatopic carboxylate linkers with chirality.

A series of isorecticular frameworks were synthesized by chiral 1,1'-binaphthyl-derived octacarboxylate linkers L12 and 5 L13 bearing different R groups (Scheme 4). MOF assembled from L12 and dicopper paddle-wheel crystallizes in the asymmetric space group of P4 with scu topology. The porosity trend is consistent with the decreasing bulkiness of benzyloxyl, ethoxyl and hydroxyl groups at the binaphthyl rings of the 10 linkers, which indicates the MOF porosity could be controlled by introduction of different side chains during linker design. Elongating L12 to L13, the obtained structures remain in the same space group as well as topology. Again this is an example of construction of isoreticular frameworks by introduction of 15 ethynyl groups in linker to minimize torsional motion of vicinal phenyl rings. 175, 176

#### 6 Mixed linkers

#### 6.1 Ditopic-ditopic linear linkers

20 Multivariate MOFs (MTV-MOFs) are assembled from linkers with different functional groups whose orientation, number, relative position, and ratio along the backbone (metal-oxide and phenylene units) controlled by virtue of the unchanged length of the linker and its unaltered connectivity. 177 In MTV-MOF-5, 25 although the backbone (zinc oxide and phenylene units) of the frameworks was regularly ordered, the distribution of functional groups was randomly disordered in three different ways based on interactions between linkers (Fig. 30). First, linkers with no preferences (or attractions) are randomly dispersed throughout 30 crystal structure. Second, linkers with preferential interactions with each other lead to cluster formation. Finally, linkers with preferential interactions with different linkers form alternating arrangement. Different interactions between linkers can lead to different apportionment scenarios, which were demonstrated by 35 using solid-state nuclear magnetic resonance measurements combined with Monte Carlo and molecular dynamics simulations. 178 Interestingly, MTV-MOFs showed enhanced selectivity for CO<sub>2</sub> capture and H<sub>2</sub> uptake compared to mixtures of single-linker derived materials.

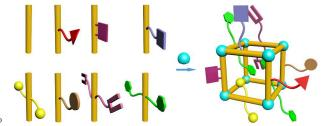
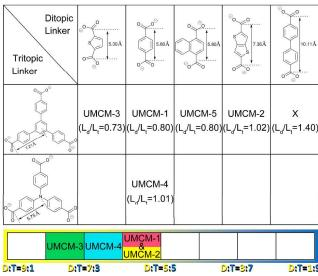


Fig. 30 Illustration of MTV-MOF-5 structure with eight different functionalities.17

Random mixed-linker coordination copolymers could achieve enhanced properties compared to either homopolymer. The 45 suppressing effect on interpenetration was demonstrated in biphenyl-based IRMOF series by using mixed-linker strategy.<sup>179</sup> The presence of 9,10-bis(triisopropylsilyloxy)phenanthrene-2,7dicarboxylate (tpdc) in the reaction of 3,3',5,5'-tetramethyl-4,4'biphenyldicarboxylate (Me<sub>4</sub>bpdc) with Zn(NO<sub>3</sub>)<sub>2</sub> in DEF 50 solution leads to a non-interpenetrated mixed-linker MOF, in which the less bulky Me<sub>4</sub>bpdc linker increased the proportion of accessible adsorption sites, resulting in a higher surface area (up to~3000 m<sup>2</sup>/g) than the non-interpenetrated  $Zn_4O(tpdc)_3$  and interpenetrated Zn<sub>4</sub>O(Me<sub>4</sub>bpdc)<sub>3</sub> frameworks. Later, the same 55 group demonstrated a new mixed-linker strategy by using two linkers with different lengths. In UMCM-8  $(Zn_4O(\boldsymbol{bdc})_{1.5}(\boldsymbol{ndc})_{1.5})$  and UMCM-9  $Zn_4O(\boldsymbol{ndc})_{1.5}(\boldsymbol{bpdc})_{1.5})$ , the two linkers are commerically available. By enforcing different spacings between network nodes, the interpenetration of the 60 frameworks was suppressed, resulting in exceptional surface areas which cannot be obtained in single-linker derived MOFs. 180

#### 6.2 Tritopic carboxylate-ditopic carboxylate linkers

Two linkers that are coordinatively identical but distinct in shapes could form new MOF structures. bdc is the organic linker yields 65 MOF-5; while btb affords MOF-177 under essentially same synthetic conditions. Combining these two linkers in the presence of zinc nitrate leads to a completely new MOF, UMCM-1, with both linkers involved in assembly. 181 Systematic study (ditopic linker plus tritopic linker plus ZnO<sub>4</sub>(CO<sub>2</sub>)<sub>6</sub> octahedral cluster) 70 demonstrated that both geometric factor (length ratio between two linkers) and statistical factor (mole fraction of two linkers) played critical and interactive roles in determining yielded MOF structures. 182 Slight changes in these two factors could result in significantly different MOF structures (UMCM-1, 2, 3, and 4) or 75 failure of coassembly (Fig. 31). By using mixed-linker strategy, several MOFs with ultrahigh porosity were reported in 2010.<sup>79</sup> Among them, MOF-210, coassembled from ditopic linker bpdc and tritopic linker **bte** as well as ZnO<sub>4</sub>(CO<sub>2</sub>)<sub>6</sub> octahedral cluster, reached then-record-high surface area (BET over 6000 m<sup>2</sup>/g). 80 Another example of this mixed-linker strategy is DUT-6, a noninterpenetrated mesoporous MOF obtained from the reaction of **btb**, **ndc**, and  $Zn(NO_3)_2$  in a ratio of 3:2:14. 183



**Fig. 31** The combinations and ratios of tritopic and ditopic linkers used for the preparation of UMCM-1, 2, 3, and 4.

#### **6.3** Carboxylate-pyridine linkers

5 Pillared-layer MOFs are one of the well-studied mixed-linker structures (Fig. 32). Their flexibility, interpenetration, and framework elasticity make them unique from other MOF structures. The pyridyl derivatives were usually used as pillar linkers to link 2D sheets into pillared-layer structures. 184, 185 In 10 this system, the 2D sheets functioned as scaffolds for dipyridyl linkers, allowing diverse functionalities to be incorporated into MOFs. Simple modification of the dipyridyl linker can change the channel size and functionality as well as adjust the degree of flexibility and hydrophobicity of framework while maintaining its 15 pillared-layer structure. For example, rotatable pillar bearing ethylene glycol side chain acts as a molecular gate with locking/unlocking interactions in response of guest inclusion. 186 In addition, the slight difference in the pillar linkers (-N=N- verse -CH=CH-) could lead to distinct selectivity of H<sub>2</sub>O and methanol 20 over others owing to guest-responsive expanding and shrinking aperture of the channels. 187 The -SO<sub>3</sub><sup>2-</sup> group on the surface induces a polarized environment and strong acid-base interaction with acidic guests like CO<sub>2</sub>. <sup>188</sup> The same group also demonstrated that the crystal size of a two-fold-interpenetration pillared-layer 25 framework regulates the structural flexibility. 189 Crystal downsizing to the mesoscale induced metastable open dried phase by restraining the structural mobility and stabilizing the unusual open dried phase.

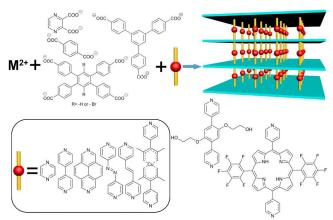


Fig. 32 Synthetic scheme for MOFs with polycarboxylate and dipyridyl linkers.

Control over catenation in a pillared paddlewheel metalorganic framework was achieved *via* solvent-assisted linker exchange of a previously reported non-interpenetrated material. Furthermore, non-interpenetrated ZnPO-MOF constructed by using a bulky porphyrin linker showed a high degree of porosity, accessible by substances for catalytic reactions. Porphyrin moiety in the framework as an analogue of a homogeneous catalyst played well-defined, single site catalysts allowing shape-, size-, chemo-, or enantio-selective catalytic reactions. Redox active linkers within a pillared-layer MOF allowed doping the framework with alkali metal ions through the framework reduction process, leading to remarkable enhanced H<sub>2</sub> sorption. <sup>194, 195</sup>

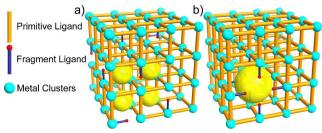
Four porous isostructural mixed-metal-organic frameworks (M'MOFs) have been synthesized and structurally characterized. The pores within these M' MOFs are systematically tuned by the interplay of both the metallolinkers and organic linkers. 196 The chiral spaces in M'MOFs were used for both chiral and achiral 50 separation of small molecules. A chiral porous zeolite-like MOF was constructed with mixed linkers of dipyridylfunctionalized chiral Ti(salan) and bpdc. 197 The framework shows an efficient recyclable heterogeneous catalytic enantioselective sulfoxidation (up to 82% ee). A confinement of 55 substances in cavity results in remarked enhancement of enantioselectivity over the homogeneous catalyst. An exceptionally porous MOF material (bio-MOF-100) was built of a Zn-adeninate octahedral building unit (ZABU) as a vertex interconnected with linear biphenyldicarboxylate **bpdc**. 198 It 60 exhibits a high surface area (4,300 m<sup>2</sup>/g), one of the lowest crystal densities (0.302 g/cm<sup>3</sup>) and one of the largest pore volume reported to date in MOFs (4.3 cm<sup>3</sup>/g), another MOF is NU-110E with pore volume of 4.4 cm<sup>3</sup>/g.<sup>15</sup>

Aside from acting as pillar linkers, dipyridyl derivatives have also been reported participating in the framework construction. Reaction of **btb**, 4,4'-bipy and Zn(ClO<sub>4</sub>)<sub>2</sub> in DMF affords single crystals of FJI-1 with extended *Pt*<sub>3</sub>*O*<sub>4</sub> topology, in which each **btb** links to three Zn(II) paddle-wheel SBUs and each SBU links to four **btb** linkers. The axial sites of each paddle-wheel are occupied by two nitrogen atoms from two different 4,4'-bipy linkers. FJI-1 is highly porous and the N<sub>2</sub> sorption measurement reveals that its Langmuir surface area is 4624 m²/g. Highpressure hydrogen sorption studies show excess and total H<sub>2</sub>

uptake as high as 6.52 wt% at 36 bar, 77 K and 9.08 wt% at 62 bar, 77 K, respectively.  $^{199}$ 

#### 6.4 Linkers coordinatively identical but distinct in shapes

5 If the driving force for crystal growth with the majority linker is sufficient, the minority linker coordinatively identical but distinct in shape will be randomly copolymerized into the final MOF products. The new material with MOF-5 structure derived from majority of ditopic carboxylate linker **bdc** and minority of tritopic 10 carboxylate btb linker shows a significant number of dangling carboxylates in the cavities as defect sites. These uncoordinated carboxylates have high affinity toward Pd<sup>2+</sup>. Catalytic activity for C-H phenylation of naphthalene has been studied in the Pd2+ functionalized MOF as a heterogeneous catalyst. 200 Another 15 MOF-5 type material containing structural heterogeneity without losing the overall crystalline order by using a mixture of two ditopic carboxylate linkers, bdc and 4-(dodecyloxy)benzoate (dba).<sup>201</sup> In the new crystal, the micropores, mesopores, and macropores were juxtaposed and/or completely enclosed by a 20 thick microporous crystalline MOF-5, depending on the ratios of bdc to dba.



**Fig. 33** Schematic illustration of a metal-ligand-fragment coassembly strategy: introduction of functionalized micropores a) and mesopores b).

A metal-ligand-fragment coassembly strategy to introduce not only functional groups but also functionalized cavities into microporous MOFs was reported in 2012 (**Fig. 33**). <sup>202</sup> To demonstrate this strategy, a *nbo*-type topological MOF (NOTT-101)<sup>116</sup> with terphenyltetracarboxylate (**tptc**) and dicopper paddle-wheel SBU was chosen as a model structure, the primitive linker (**tptc**) and its linker fragment (R-isoph) were coassembled to generate a series of the isostructural MOFs with pendant functional groups (R). Therefore, the interior of the MOFs can be tuned by a wide variety of functional groups on the ligand fragments randomly incorporated into the MOFs. Most importantly, most of the ligand fragments in this report are readily available or can be easily prepared; it provides a platform to functionalized MOF materials while minimizing the time and resources required in the linker preparation.

#### 40 7 Desymmetrized Linkers

Linkers with higher symmetry naturally facilitate crystallization in high-symmetry space groups. The resulting MOF structures are both aesthetically pleasing and easy to be perceived. More importantly, extension of high-symmetry linkers has been successfully implemented to achieve record-high porosity. On the other hand, linkers with reduced symmetry offer a largely unexploited direction to the MOF synthesis by increasing the

topological complexity and driving new mode of framework assembly. 86, 203 The desymmetrized linkers can be obtained by asymmetrically adding/removing chemical entities into/from high symmetric linkers, 86, 203-206 or rearranging the carboxylates. 207

Scheme 5 Linker design through ring and carboxylate addition. In parentheses are the names of MOFs synthesized accordingly. 86, 203

Assembled from tritopic carboxylate linkers with three carboxylates distributed in an unsymmetrical fashion, a series of MOF materials named UMCM-150 to 154 were reported, 86, 203 demonstrating reduced-symmetry linkers for the synthesis of non-interpenetrated MOFs with new network topologies (**Scheme 5**). Even the linkers have same number of carboxylates and  $C_{2\nu}$  symmetry, UMCM-151 doesn't have the same net as UMCM-150. UMCM-151 possesses two kinds of paddle-wheel SBUs to link the carboxylates in different chemical environments. UMCM-152 and UMCM-153 are polymorphic frameworks both containing dicopper paddle-wheel SBU and the same linker. The SBU of UMCM-152 links the p-benzoate moieties in *cis* position while that of UMCM-153 links them in *trans* position. The SBU of UMCM-154 is an uncommon three-bladed zinc paddle-wheel with two carboxylates coordinate at axial positions. 203

**Scheme 6** Ligand-truncation strategy. In parenthesis is the name of MOF synthesized accordingly<sup>204</sup>

Recently, a ligand-truncation strategy, in which a high-symmetry triisophthalate linker was truncated into a diisophthalte <sup>75</sup> linker was reported (**Scheme 6**). The assembly of truncated linker with dicopper paddle-wheel resulted in a framework with a unique 4-c 4-nodal net. A series of isostructural MOFs have been synthesized by using linkers with different functional groups on the middle phenyl ring. All the MOFs showed excellent CO<sub>2</sub> adsorption capacity as well as high H<sub>2</sub> uptake. In this case, it

seems like the adsorption performance is more related to the MOF structure itself instead of the functional group.<sup>204</sup>

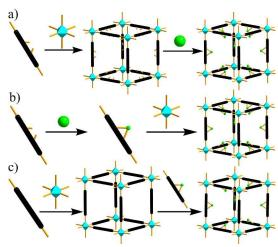
Scheme 7 Ligand-truncation strategy. Illustration of linker design and *in*situ transformation.<sup>205</sup>

More recently, a new MOF constructed from 5,5'-(9-oxo-9,10-dihydroacridine-2,7-diyl)-diisophthalate (**oaddi**), which can be viewed as truncated from the hexatopic linker 4',4",4"-nitrilotribiphenyl-3,5-dicarboxylate (**nbpd**) (**Scheme 7**). <sup>205</sup> It is interesting to point out that **oaddi** generated *in situ* from 5,5'-(acridine-2,7-diyl)diisophthalate (**addi**). Although somewhat distorted, all the three polyhedral building units were surprisingly observed in the new MOF as in the original *rht* MOF (NOTT-115) built from **nbpd**. Further removal of two carboxylate of the tetratopic linker **addi** resulted an  $C_{2\nu}$  ditopic linker 3,3'-(acridine-2,7-diyl)dibenzoate (**addb**), which was *in situ* oxidized to **oaddb** (3,3'-(9-oxo-9,10-dihydroacridine-2,7-diyl)dibenzoate) in the solvothermal condition and formed a lantern shape MOP containing dicopper paddle-wheel SBU. <sup>205</sup>

Pyridyl dicarboxylate linkers could also be categorized as desymmetrized Linkers. Two dicopper-paddle-wheel MOFs with novel topologies have been constructed based 5-(pyridin-4-yl)isophthalate and 5-(pyridin-3-yl)isophthalate, respectively. The results suggests that a combination of dicarboxylate and pyridyl groups in a T-shaped linker may yield nanotubular MOFs with borderline transition-metal ions. 208

#### 8. Metallo-linkers

Introduction of secondary metal centres into MOF voids have attracted extensive attention due to the potential applications of these added metal centres as catalytic active sites to promote a wide range of organic reactions. Several strategies have been developed in this area: a) construct MOFs with linkers designed to have secondary functional groups and sequentially introduce metal centres *via* post-synthetic modifications, 11 b) prepare MOFs from pre-formed metal complexes, 12-214 c) introduce metal complexes through post-synthetic linker exchange. 157-59, 215 (Fig. 34) In this section, metallo-linkers are categorized based upon different electron donor groups attached on the organic linkers, herein the donor groups refer to secondary functional groups other than the primary binding sites (e.g. carboxylates or azolates).



**Fig. 34** Graphic representation of strategies to introduce secondary metal centres into MOFs through: a) post-synthetic modification; b) pre-formed metal complexes; c) linker exchange.

#### 8.1 Metallo-linkers with oxygen and sulfur donors

A catalytically active homochiral MOF by utilizing orthogonal functionality within the backbone of BINOL-derived linker was a successfully demonstration of post-synthetic modification 50 strategy: an axially chiral linker (R)-6.6'-dichloro-2.2'-dihydroxy-1,1'-binaphthyl-4,4'-bipyridine, in which the functionality bipyridyl was used to construct homochiral porous network through the linkage of 1D zigzag [Cd(μ-Cl)<sub>2</sub>]<sub>n</sub> SBU, while the orthogonal chiral 2,2'-dihydroxyl secondary 55 functionality was used to incorporate Ti(O'Pr)4 to form a chiral catalytic centre. The resulting MOF complex is capable of catalyzing the diethylzinc addition to aldehydes with high enantiomeric excess up to 93% and size selectivity for aldehydes (Fig. 35).<sup>216</sup> The authors claimed that only one third of the 60 dihydroxyl groups have been metalated (purple spheres in Fig. 35a), the other two thirds are shaded and protected by strong hydrogen-bonding and  $\pi \cdots \pi$  stacking interactions (red spheres in Fig. 35a). Indeed, follow-up study suggested that the catalytic were dependent on the accessibility 65 enantioselectivity were highly dependent on the MOF topology.<sup>217, 218</sup>

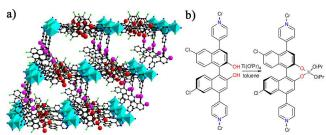


Fig. 35 a) Crystal structure of the 3D framework constructed from the BINOL functionalized linker with large channels (red and purple spheres all represent hydroxyl groups inside the channels). b) Schematic representation of the metalation on the hydroxyl groups by Ti(O'Pr)<sub>4</sub>.

Later, The same group reported a series of isoreticular noninterpenetrated chiral MOFs assembled from corresponding BINOL-based tetratopic carboxylate linkers (**Fig. 36**) and 75 dicopper paddle-wheel SBUs.<sup>219</sup> These 4,4-connected *pts*topology MOFs contain pore sizes ranging from 0.8 nm to 2.1 nm along the *c*-axis. A series of Lewis-acid catalysts were generated upon post-synthetic modification with Ti(O<sup>i</sup>Pr)<sub>4</sub>, and the enantioselectivity of these catalysts were found to be largely correlated to the sizes of these open channels.

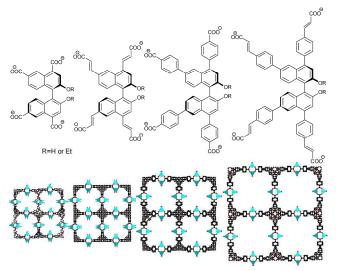


Fig. 36 BINOL-containing tetracarboxylate linkers; packing diagrams of MOFs constructed from these linkers as viewed along the c axis. <sup>219</sup>

Direct synthesis of MOFs from thiolated linkers usually forms metalation of these thiol groups during the construction of the frameworks. 220 The first iron-sulfur-cluster-containing MOF 10 UiO-66-[FeFe](dcbdt)(CO)<sub>6</sub> (dcbdt = 1,4-dicarboxylbenzene-2,3-ditiolate) was synthesized upon post-synthetic linker exchange. 221 The successful replacement of the bdc linkers with the iron-sulfur-cluster-containing linkers was confirmed by a variety of spectroscopic evidences, and the exchange degree was 15 estimated to be ~14%. When incorporated with photosensitizer ([Ru(bpy)<sub>3</sub>]<sup>2+</sup>) and sacrificial electron donor (ascorbate), UiO-66-[FeFe](dcbdt)(CO)<sub>6</sub> was found to be an active proton reduction catalyst under irradiation. Surprisingly, the UiO-66-[FeFe](dcbdt)(CO)<sub>6</sub> shows superior catalytic performance 20 compared to its parent complex ([FeFe](bdt)(CO)<sub>6</sub>). It is suggested and evidenced that the increased catalytic activity was mainly due to the enhanced stability of these iron-sulfur clusters by its heterogeneous nature and the protection from the UiO-66 framework.

#### 8.2 Metallo-linkers with nitrogen and phosphine donors

Direct solvothermal reaction of linkers with the 2,2'-bipyridyl (bpy) components usually result in metal-chelated bipyridyl sites. A series of MOFs have been constructed from ditopic linkers containing metallo-bpy complexes, and their luminescent properties, <sup>222, 223</sup> photocatalysis for water oxidation, <sup>55, 214</sup> as well as hydrogen evolution <sup>224</sup> have been studied.

Direct solvothermal assembly of **bpydc** (2,2'-bipyridine-5,5'-dicarboxylate) to afford MOFs with uncoordinated bipyridyl sites was reported in 2010.<sup>211</sup> The hard-soft acid-base theory of coordination chemistry was wisely applied here. Al<sup>3+</sup>, which shall be classified as a hard and oxophilic metal, prefers to interact with the hard carboxylate donor during the solvothermal reaction and build the MOF backbone with no metal coordination on the soft bpy sites. PXRD patterns of the obtained MOF-253 indicate that it is isoreticular to MIL-53 and isostructural to

Al(OH)(bpdc) (DUT-5).<sup>225</sup>

PdCl<sub>2</sub>

NCMe

Fig. 37 Graphic representation of the crystal structure of MOF-253 and the incorporation of PdCl<sub>2</sub> moiety upon post-synthetic modification (The structure of MOF-253·PdCl<sub>2</sub> was simulated based upon DUT-5).

By soaking MOF-253 in acetonitrile solutions of PdCl<sub>2</sub> or Cu(BF<sub>4</sub>)<sub>2</sub>, three metalated MOFs, MOF-253·0.08PdCl<sub>2</sub>, MOF-253·0.83PdCl<sub>2</sub>, and MOF-253·0.97Cu(BF<sub>4</sub>)<sub>2</sub>, were obtained and confirmed by elemental analyses. The adsorption selectivity of CO<sub>2</sub> over N<sub>2</sub> was significantly enhanced for Cu(BF<sub>4</sub>)<sub>2</sub>-metalated material, selectivity factor (the mass of CO<sub>2</sub> taken up at 0.15 bar divided by the mass of N<sub>2</sub> taken up at 0.75 bar at 298 K) was calculated to be 12 for MOF-253·0.97Cu(BF<sub>4</sub>)<sub>2</sub>, which is four times larger than that of MOF-253.<sup>211</sup>

Assembled from 1,10-phenanthroline-based liner, MOF-1040 highlights the incorporation of 30-member pseudorotaxanate rings. Some of the copper(I) centres were found to be readily oxidized or removed upon post-synthetic modification without disrupting the crystallinity of the frameworks. The fact that at least some of the copper ions can be oxidized to their dicationic states indicates the presence of electronic switches which are presumably accompanied by geometrical changes involving shrinking and flattening in the coordination sphere of the copper ions in question.

In 1994, A porphyrin MOF with large channels by the linkage of 4,4',4",4"'-tetracynotetraphenylmethane *via* copper(I) centers provides an example of deliberate construction of a diamondrelated network.<sup>227</sup> . Reported here, however, is the synthesis of 70 An extended family of MOFs that directly incorporate a variety of metalloporphyrins (specifically Al3+, Zn2+, Pd2+, Mn3+, and Fe<sup>3+</sup> complexes) feature large channels and readily accessible active sites. As an illustrative example, one of the manganesecontaining MOFs is shown to be catalytically competent for the 75 oxidation of alkenes and alkanes. 228 The ability to synthesize MOFs from a variety of metalloporphyrin struts opens up possibilities for the design of a wide range of porphyrinic MOF materials suitable for catalysis, chemical separations, energy  $transfer. {}^{223,\ 229,\ 230}\ 5,10,15,20-tetrak is (4-carboxyphenyl) porphyrin$ 80 (tcpp) perhaps is the most used metalloporphyrin linker used in MOF synthesis. 20, 231-233 Proper rotation between porphyrin plane and phenyl rings together with symmetry diversity of Zr clusters resulted in 12, 8, 6-connection modes of Zr clusters. Due to the stability of Zr cluster and multifuctionality of porphyrin, these 85 stable Zr-MOFs were applied as biomimetic catalyst, <sup>20, 232</sup> CO<sub>2</sub> fixator, 233 and pH sensor. 231

By using phosphine-containing carboxylate linkers [i.e. **ptbc** (4,4',4"-phosphanetriyltribenzoate)], a series of unique MOF materials (PCMs, PCM = Phosphine Coordination Material) were reported.<sup>234, 235</sup> The uncoordinated phosphine sites were later

doped with Au(I), and adsorption selectivity for 1-hexane over n-hexane was observed. More recently, the same group reported a new PCM with tetracarboxylate-organophosphine-based linker **pbptbc** (4,4',4",4"'-(1,2-phenylenebis(phosphanetriyl))-5 tetrabenzoate). CODMCl<sub>2</sub> (COD = 1,5-cyclooctadiene, M = Pd/Pt) was used to form a planar P<sub>2</sub>MCl<sub>2</sub> species in order to lock the flexible **pbptbc** into a rigid building block (**Fig. 38**). The **pbptbc** linker can be viewed as a tetratopic planar node which contains a diphosphine functional group in the center. The MOF material (M-PCM-18) was obtained by mixing corresponding P<sub>2</sub>MCl<sub>2</sub> linker with zinc salt in a ethanol/DMF solvent mixture at low temperature (45°C).

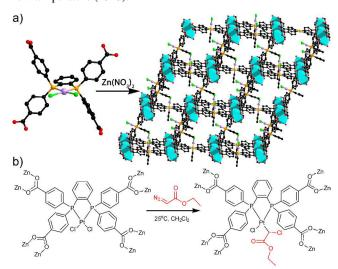


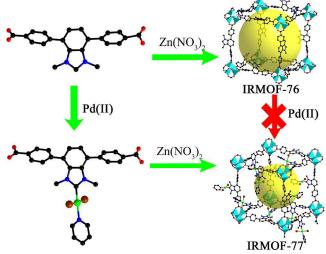
Fig. 38 a) Graphic representation of synthesis of P<sub>2</sub>MCl<sub>2</sub>-based MOF (Pt-PCM-18). Color scheme: Zn (turquoise polyhedra); Pt (purple); P (orange); Cl (green); O (red); C (black). b) Illustration of Pt-PCM-18 activation with diazoacetate under mild condition.

M-PCM-18 (M = Pd/Pt) is a 3D network with a puckered square grid topology. It has been proved by the solid state NMR <sup>20</sup> studies that the Pt-Cl bond inside the material can be activated in a high yield upon treatment with ethyl 2-diazoacetate in methylene chloride solution for three days (**Fig. 38**). Therefore, as stated by the authors, this material could potentially be used as a catalyst for hydroformylation reactions. <sup>213</sup>

#### 8.3 Metallo-linkers with Carbon donors

It seems unusual and difficult to use carbon atoms as secondary electron donor groups, there are actually several reports on NHC-based (N-Heterocyclic carbene) and arene-based organic linkers to bind secondary metals before or after forming MOFs. 212, 236-239

In one scenario, a ditopic bended NHC-carboxylate linker was used to react with both Cu<sub>2</sub>O and Ce<sup>3+</sup>. An intriguing 3D structure was obtained underlying the coordination of two Ce<sup>3+</sup> centers bridged and chelated by eight carboxylate groups. More importantly, coppper(I)-Cl groups have been observed at every other NHC sites. The authors explained the formation of such a material based upon the hard-soft acid-base theory, where the harder Ce<sup>3+</sup> binds to the hard carboxylate site, and the softer copper(I) bind to the NHC site. The fact that only half of the NHC sites were metalated in this system results in a neutral MOF material with increased stability compared to the fully metalated species, the later would be positive charged.<sup>235</sup>



**Fig. 39** Graphic representation of the synthesis of IRMOF-76 and IRMOF-77. Color scheme: Zn (turquoise polyhedra); Pd (green); I (brown); Cl (green); N (blue); O (red); C (black).

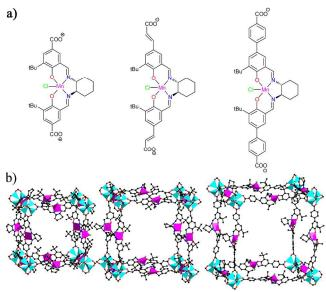
Two NHC-containing IRMOFs with a ditopic linker (4,7-bis(4-carboxylphenyl)-1,3-dimethyl-benzimidazium-tetrafluoroborate) were reported. This NHC-carboxylate linker 50 was first directly reacted with Zn<sup>2+</sup> to afford a MOF material (IRMOF-76), which is isoreticular to MOF-5; however, introduction of Pd<sup>2+</sup> species through post-synthetic modification was not successful in this case. On the other hand, the Pd-preinstalled linker, NHC-Pd(II)-carboxylate, was successfully 35 applied to construct MOF material (IRMOF-77), which is also isoreticular to MOF-5 (**Fig. 39**). 212

Post-synthetic modification on IRMOF-1 where the phenyl rings were metalated by Cr(CO)<sub>6</sub> formed a piano stool Cr(0) arene complex.<sup>238</sup> A similar work was reported to modify UiO-66 with Cr(CO)<sub>6</sub>.<sup>239</sup> The successful metalation was supported by FTIR, UV-vis, XANES (X-ray absorption near-edge structure) and EXAFS (extended X-ray absorption fine structure).

#### 8.4 Metallo-linkers with mixed donor groups

The ppy-based (ppy = phenylpyridine) linker shall be considered as a linker with mixed donor groups since the metal (iridium) binds to both the nitrogen and carbon atoms. 55, 214

Another very well studied mixed donor linker is Schiff Base compounds, in which the functional sites consist of both nitrogen and oxygen donor groups.240 The activity and stability of 70 (salen)Mn(III) as epoxidation catalysts was found to be largely increased upon supramolecular complexation.<sup>241</sup> Later, the same group prepared mixed-linker MOFs where dizinc paddle-wheel SBUs were connected by the linear bpdc/btbc linkers to form 2D sheets, and those sheets were further connected by pillar linker 75 salen-py-Mn complex [(R,R)-(2)-1,2-cyclohexanediamino-N,N'bis(3-tert-butyl-5-(4-pyridyl)salicylic-dene)-Mn(III)Cl]. 242, The immobilized salen complexes showed great advantages in catalysing olefin epoxidation, including increased stability, easier separation, and substrate size selectivity. Another interesting 80 example of 3D networks with Schiff Base type metalloligands as linkers was reported featuring an infinite SBU.244 A series of metallo-complexes were used to react with Zn2+ to afford the salen-based MOFs, in which the Zn2+ ions possess two different (tetrahedral and octahedral) coordination environments, the four coordinated Zn<sup>2+</sup> interacting with two hydroxide anions and two carboxylate oxygen atoms, whereas the 8-coordinated Zn<sup>2+</sup> interacting two hydroxide anions and four carboxylate oxygen atoms. The edge shared tetrahedra further share corners with the 5 neighbouring octahedra to form infinite SBUs, which is rare in literatures.<sup>245</sup>



**Fig. 40** a) Salen-Mn-based linkers; b) Stick/Polyhedra models showing different sized cages constructed from the linkers (interpenetrations were omitted for clarity). <sup>246</sup> Color scheme: Zn (turquoise polyhedra); Mn (pink polyhdera); Cl (green); O (red); N (blue); C (black).

By reacting different metallo-linkers with zinc salts, a series of Mn-salen complexes-based MOF materials isoreticular to MOF-5 (Fig. 40) were obtained.<sup>246</sup> It was demonstrated that the 15 dimensions of channels can be tuned by controlling the interpenetration achieved by applying different templating solvents. Study on alkene epoxidation reactions with these MOF complexes as enantioselective catalysts shows that: 1) These isoreticular chiral MOFs were proved to be highly active 20 enantioselective alkene epoxidation catalysts. 2) The rates of epoxidation reactions were found to be strongly correlated with the MOF open channel sizes, which have further demonstrated that the reaction rates are depended on the diffusion of reactant and product molecules. 3) The catalytic activity of the MOFs 25 with large open channels (where presumably the reaction rates are not limited by the diffusion) is limited by the reactivity of the catalytic molecular species.

#### 9 N-heterocyclic linkers

<sup>30</sup> It is well known that the strength of nitrogen–transition metal bonds is greater than that of oxygen–transition metal bonds in solution. <sup>247</sup> Organic linkers containing nitrogen donor(s), such as pyridine, azole derivatives have been extensively studied aiming to achieve stable MOFs via nitrogen–metal coordination.

#### 35 9.1 Ditopic N-heterocyclic linkers

**Scheme 8** Some representative ditopic N-heterocyclic linkers.

Recently in MOF field, dipyridyl linkers have been largely used as pillar to knit 2D layers into 3D frameworks. For example, 40 A 3D pillared-layer coordination polymer with a specifically designed dipyridyl pillar linker (2,5-bis(2-hydroxyethoxy)-1,4bis(4-pyridyl)benzene) exhibits a locking/unlocking system which accounts for gate-opening type sorption profiles. 186 Bipyridyl linkers with different length, such as 4,4'dipyridylacetylene (dpa) and pyrazine, have been utilized as to demonstrate a crystal engineering/reticular chemistry approach to pore size control, the resulting cubic-topology porous materials show exceptional selectivity, recyclability and moisture stability in the context of several industrially relevant CO2 separation 50 applications. 248 Ditopic azoles can also be utilized as pillars for constructing MOFs in the same fashion. For example Hanson and co-workers successfully utilized a series of imidazolate derivatives 1,4-bis(imidazolyl)benzene, (e.g., bis(imidazol-1-ylmethyl)naphthalene) were used as pillars to 55 connect sheets composed of Co(II) and phophites to 3D frameworks, which were thermally stable to 425 °C.249

Pyridyl linkers show quite straightforward characteristics with respect to the coordination numbers and directions. The chemistry of coordination polymers of pyridyl linkers has recently been reviewed.<sup>250, 251</sup> Compared to carboxylate linkers with bridging coordination modes, however, their relatively weak donor-ability has been addressed as a disadvantage when it comes to the construction of MOFs. As such, azole-based linkers caught MOF researchers' eye because of their strong binding ability to metals. Azoles are a class of five-membered aromatic N-heterocycles that includes imidazole (Him), pyrazole (Hpz), 1,2,4-triazole (Htz), 1,2,3-triazole (Hta), and tetrazole (Httz). Deprotonation of azoles to yield corresponding azolates is mostly achieved by amines, which can be obtained from decomposition of amide solvents used in solvothermal reactions.<sup>252</sup>

As one of the well-known classes of MOFs, metal–imidazolate frameworks, which are commonly termed as zeolitic imidazolate frameworks (ZIFs) have been extensively studied in the last decade. The bridging angle between imidazolate and two bound metals (M-Im-M) is similar to that of Si-O-Si found in zeolites (145°), a large number of ZIFs have been synthesized with tetrahedral metal ions (e.g., Fe<sup>2+</sup>, Co<sup>2+</sup>, Cu<sup>2+</sup>, Zn<sup>2+</sup>) leading topologically isomorphic structures to zeolites.<sup>252</sup>

A library of ZIFs was reported in 2006. Among them, ZIF-8 (Zn(MeIm)<sub>2</sub>) and ZIF-11 (Zn(bIm)<sub>2</sub>), where MeIm and PhIm stand for 2-methylimidazolate and benzimidazolate respectively, have shown permanent porosity and exceptional thermal stability

up to 500 °C. On top of that, ZIF-8 shows remarkable chemical stability in refluxing organic solvents and aqueous alkaline solutions.<sup>253</sup> Compare to carboxylates, azolates have been less chosen for the linkers until recently, possibly because the 5 bridging length of azolates seems short. As ZIFs were highlighted, however, many metal imidazolate frameworks have been reported with new topologies that have been undiscovered in zeolites.

ZIF-95 (Zn(**cbIm**)<sub>2</sub>; **cbIm** = 5-chlorobenzimidazolate) and <sup>10</sup> ZIF-100 (Zn<sub>20</sub>(**cbIm**)<sub>39</sub>(OH)) not only have structural novelty and permanent porosity (Langmuir surface areas: 1240 m<sup>2</sup>/g and 780 m<sup>2</sup>/g, respectively) but also show selective  $CO_2$  adsorption/desorption properties, and their thermal stability is up to 500 °C.<sup>254</sup> Although understanding of crystallization is not <sup>15</sup> fully investigated yet, structural diversity resulted from linker functionalization opens a new direction to synthesize rationally tailored imidazolate–based porous materials for desired applications.

The chemical stability of ZIFs in both aqueous and organic reactions at crystal level while maintaining the original topology of the ZIF structures. Accordingly, ZIF-90, which have aldehyde moiety at 2-position, was successfully transformed into ZIF-91 and 92 by reduction of aldehyde with NaBH<sub>4</sub> and reaction with 25 ethanolamine in refluxing methanol, respectively. (**Fig. 41**) Which demonstrated that using crystal as molecules to conduct organic reaction is possible due to their chemical stability. <sup>255</sup>

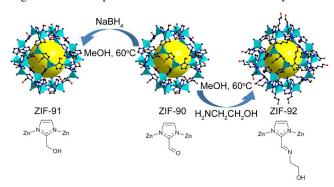


Fig. 41 Illustration of ZIF-90 transformed to ZIF-91 by reduction with NaBH4 and to ZIF-92 by reaction with ethanolamine. Color scheme: Zn (turquoise polyhedra); O (red); N (blue); C (black).

The chemical and thermal stability of ZIFs also make them interesting candidates for many other applications, such as CO<sub>2</sub> capture. The judiciously designed imidazolate linkers can be used to adjust resulting pore size while maintaining the underlying topology, making ZIFs highly attractive for many studies, including selective separation from industrially relevant gas mixtures. The stability of ZIFs also make them interesting as mixtures. The property of ZIFs also make them interesting as mixtures. The property of ZIFs also make them interesting as mixtures. The property of ZIFs also make them interesting as mixtures. The property of ZIFs also make them interesting as mixtures. The property of ZIFs also make them interesting as mixtures. The property of ZIFs also make them interesting as mixtures. The property of ZIFs also make them interesting as mixtures. The property of ZIFs also make them interesting as a supplication of ZIFs are property of ZIFs also make them interesting as mixtures. The property of ZIFs also make them interesting as a supplication of ZIFs are property of ZIFs also make them interesting as mixtures. The property of ZIFs are property of ZIFs a

A 3D coordination polymer with interesting selectivity for some aromatic molecules was reported. This framework, [Ag<sub>2</sub>(Me<sub>4</sub>bpz)] (H<sub>2</sub>Me<sub>4</sub>bpz = 3,3',5,5'-tetramethyl-4,4'-bipyrazole), showed not only reversible sorption properties but also guest responsive flexibility towards benzene and toluene in a single-crystal to single-crystal manner. It is worth noting that the framework flexibility may not only come from the low-connectivity topology, but also arise from rotatability of  $Me_4bpz$  around of the central C–C single bond (dihedral angle  $\varphi \approx 50 \sim$ 

 $90^{\circ}$ ).  $^{260}$  In a continued study with the same linker, framework flexibilities were demonstrated by adsorption measurements and  $^{50}$  single-crystal diffraction analyses. The guest-accessible Ag(I)/Cu(I) unsaturated metal centers have been demonstrated to facilitate the accommodation of unsaturated hydrocarbons such as benzene, toluene, mesitylene, and acetylene via weak metal··· $\pi$  interactions.  $^{261}$ 

As bridging ligands, carboxylates are of immense interest in the construction of MOFs, to find a suitable substitute for linear dicarboxylates, ditetrazolate<sup>262</sup>, dipyrazolate<sup>263, 264</sup>, and di(1H-1.2.3-triazolate)<sup>265</sup> were selected because their acid forms have pKa values close to those of carboxylic acids. Likely due to the 60 bridging coordination, MOFs constructed with these linkers show high thermal and chemical stability. The high basicity of pyrazolate relative to tetrazolate imparts increased strength to the metal-nitrogen bonds, which in turn confers higher thermal and chemical stability to the framework. Pyrazolate-bridged MOFs 65 are shown to exhibit a high chemical stability even in boiling water, organic solvents, and acidic media.<sup>263</sup> Such materials are of immense importance for their ability to tolerate adventitious water that may be present in the storage tank or the hydrogen fuel. The coordination behaviours of homofunctional linkers 70 (dicarboxylates) and heterofunctional linkers (one carboxylate and one tetrazolate) with rare-earth metals have been studied. Interestingly, both carboxylate and tetrazolate moieties lead to in situ generation of hexanuclear molecular building blocks, and the construction of a series of robust 12-connected fcu-MOFs 75 suggests that carboxylate and tetrazolate may have comparable coordination strength toward lanthanides.266

#### 9.2 Polytopic N-heterocyclic linkers

Scheme 9 Some representative polytopic N-heterocyclic linkers.

Similarity between carboxylate and pyrazolate in terms of coordination has led to numerous pyrazolate-based MOFs as well. Although small bridging angle and short link might have made the utilization of pyrazolate-based linkers somewhat so limited, this could be resolved by adopting polytopicity while maintaining strong coordination ability.

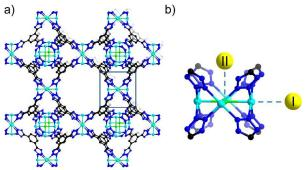
Four pyrazolate-bridged MOFs M<sub>3</sub>(**btp**)<sub>2</sub>·Xsolvent (M = Ni, Cu, Zn, and Co; H<sub>3</sub>**btp** = 1,3,5-tris(1*H*-pyrazol-4-yl)benzene) were reported.<sup>267</sup> Upon activation, microporosities were realized with BET surface areas of 1650, 1860, 930, and 1027 m<sup>2</sup>/g, respectively. Among these, Zn<sub>3</sub>(**btp**)<sub>2</sub> shows high thermal stability up to *ca.* 500 °C, and Ni<sub>3</sub>(**btp**)<sub>2</sub> shows chemical stability

in boiling aqueous solutions at different pH values (ranges of 2–14) for two weeks. This chemical stability in such extreme conditions allows it to be interesting candicate in many applications.

s Likely due to the easy mode of synthesis (i.e., [2+3] cycloaddition between azides and organonitriles), tetrazolate-based frameworks have been extensively studied. 268 Compared to other azolates, low basicity (pKa = 4.9 in ditmethylsulfoxide) and weak coordination to metals result in relatively low thermal/chemical stability of MOFs constructed with tetrazoles. Nevertheless, it is worth to discover new metal-tetrazolate frameworks and study the differences and/or similarities with their structural analogues of linkers.

Tritopic tetrazolate linker btt (btt 1,3,5-15 benzenetristetrazolate) has been well studied in combination with several metals.<sup>269-271</sup> Among the coordination modes of which tetrazolate could apply, this series of MOFs showed coordination via the two middle nitrogens, which is similar to that of pyrazolates. Mn-btt, a 3,8-connected microporous anionic porous 20 material, showed permanent porosity and excellent H<sub>2</sub> uptake of 6.9 wt % at 77 K and 90 bar. The high uptake was attributed to the rigid framework and unsaturated metal centers, which is believed to have better affinity towards H<sub>2</sub>. As a matter of fact, neutron diffraction study did show direct H2 binding to 25 unsaturated manganese centers. 87

With the combination of DFT calculation and experimental data, further study on effect of metal and anion substation on M-btt system suggests the impact of constitution within the isostructural MOFs does play a decisive role in controlling the H<sub>2</sub> affinity. For instance, two predominant binding sites were examined by loading-dependent powder neutron diffraction data (Fig. 42); site I showed the highest affinity towards H<sub>2</sub>, whereas bowl-shaped cavity on chloride anion of metal cluster was another populated site. Other than those experimentally prepared M-btt platforms, DFT calculations also provided potential synthetic target: Zn-btt, which was calculated to have enhanced heat of adsorption for H<sub>2</sub>. <sup>272</sup>



**Fig. 42** a) A portion of the structure of the M-btt (M = Mn, Fe, Cu) structure type. Color scheme: M (turquoise); O (red); N (blue); Cl (green); C (black). b) An expanded view of the region enclosed by the outline in the left figure showing the two predominant D<sub>2</sub> binding sites as observed in powder neutron diffraction experiments.<sup>272</sup>

The reaction between tetrahedral linker **ttpm** (H<sub>4</sub>**ttpm** = tetrakis(4-tetrazolylphenyl)methane) and CuCl<sub>2</sub> resulted in a 4,8-connected *flu*-topology MOF material based on chloride-centered tetranuclear SBU. This anionic MOF could undergo transformation from anionic to neutral MOF upon activation *via* 

solvent exchange, giving rise to Cu<sub>4</sub>(**ttpm**)<sub>2</sub>.0.7CuCl<sub>2</sub> with a high 50 BET surface area of 2506 m<sup>2</sup>/g and substantial hydrogen uptake (2.8 wt% at 77 K and 1.2 bar). The elimination of Cl<sup>-</sup> from square-planar [Cu<sub>4</sub>Cl]<sup>7+</sup> was confirmed by shortened Cu-N bonds and trans Cu···Cu distances, and this likely provides strong binding sites for guest molecules.<sup>273</sup>

#### 55 Conclusions

During the early age of MOF research, discovery of new MOF structures has largely been serendipitous. As an important tool for understanding phenomena at molecular level, computational simulation is getting more involved in guiding MOF synthesis through linker design. Turther breakthrough in MOF research could very much rely on active collaboration between synthetic chemists and computational chemists. For example, computational modelling results clearly show that the strategy of using more acetylenes in the organic linkers has the potential of creating ordered structures with surface areas substantially higher than any previously envisioned for MOF materials. Following this strategy, NU-110E<sup>15</sup> was synthesized and found to be closely matching the simulated structure with record-high surface area.

Reticular chemistry has led substantial development in MOF area with numerous structures identified; now it has to come down to real applications. To integrate application-oriented linker design into MOF synthesis could sustain its continuous prosperity. In addition to exploring new MOF structures and their applications, one can always review the thousands of published MOF structures; most of them hasn't been studied or thoroughly studied in the application aspect. It does not necessarily have to be gas-related applications 277-280 where MOFs first began with; a wide range of potential applications deserve intensive probing such as host-guest chemistry, 35 catalysis, 209, 210, 281 biomedical imaging, 282 drug delivery, 283 sensing, 284, 285 proton conductivity, 286 hydrocarbon separation, 287, 288 membrane fabrication.

A major obstacle from raw to ready lies in the execution and optimisation of the process. The ever increasing knowledge of underlying metal coordination environments, orientation of organic linkers, and possible combinations (topologies) between these two elements help us understand and direct the synthetic efforts specifically. Besides conventional hydrothermal and solvothermal synthesis, a variety of new preparative approaches could be used to help fulfil our design, such as microwave-assisted synthesis, electrochemical synthesis, mechanochemical synthesis, and sonochemical synthesis.

MOF field has been a hot research spot and actively explored for the last two decades. Their unconventional porosity and tunable chemical environment continuously fascinate researchers around the world. Although MOF synthesis through linker design sometime is still elusive from an experimental point of view, an increasing number of MOFs with predesigned channels or cavities have been achieved. We believe successful implementation in this direction lies in extensive collaboration of scientists with different scientific backgrounds.

#### Acknowledgements

This work was supported by the U.S. Department of Energy and

the Welch Foundation.

#### Notes and references

- Department of Chemistry, Texas A&M University, College Station, TX 77842-3012, U.S.A. E-mail: zhou@chem.tamu.edu; Fax: +1 979 845
   5 1595; Tel: +1 979 845 4034
- <sup>b</sup> Korea Electrotechnology Research Institute 12, Bulmosan-ro 10 beongil, Seongsan-gu, Changwon-si, Gyeongsangnam-do, 642-120, Republic of Korea.
- 10
  - 1. J. R. Long and O. M. Yaghi, Chem. Soc. Rev., 2009, 38, 1213-1214.
  - H.-C. Zhou, J. R. Long and O. M. Yaghi, Chem. Rev., 2012, 112, 673-674
- N. R. C. S. R. Batten, X.-M. Chen, J. Garcia-Martinez, S. Kitagawa,
   L. Öhrström, M. O'Keeffe, M. P. Suh and J. Reedijk, *Pure Appl. Chem.*, 2013, 85, 1715-1924.
- B. F. Hoskins and R. Robson, J. Am. Chem. Soc., 1990, 112, 1546-1554.
- S. Kitagawa, M. Munakata and T. Tanimura, *Inorg. Chem.*, 1992, 31, 1714-1717.
- 6. O. M. Yaghi, G. Li and H. Li, Nature, 1995, 378, 703-706.
- H. Furukawa, K. E. Cordova, M. O'Keeffe and O. M. Yaghi, Science, 2013 341
- 8. M. Eddaoudi, D. B. Moler, H. Li, B. Chen, T. M. Reineke, M. O'Keeffe and O. M. Yaghi, *Acc. Chem. Res.*, 2001, **34**, 319-330.
- H. Li, M. Eddaoudi, M. O'Keeffe and O. M. Yaghi, *Nature*, 1999, 402, 276-279.
- S. S.-Y. Chui, S. M.-F. Lo, J. P. H. Charmant, A. G. Orpen and I. D. Williams, *Science*, 1999, 283, 1148-1150.
- 30 11. G. Férey, C. Mellot-Draznieks, C. Serre, F. Millange, J. Dutour, S. Surblé and I. Margiolaki, *Science*, 2005, 309, 2040-2042.
  - N. L. Rosi, J. Kim, M. Eddaoudi, B. Chen, M. O'Keeffe and O. M. Yaghi, J. Am. Chem. Soc., 2005, 127, 1504-1518.
  - S. R. Caskey, A. G. Wong-Foy and A. J. Matzger, J. Am. Chem. Soc., 2008, 130, 10870-10871.
  - H. Deng, S. Grunder, K. E. Cordova, C. Valente, H. Furukawa, M. Hmadeh, F. Gándara, A. C. Whalley, Z. Liu, S. Asahina, H. Kazumori, M. O'Keeffe, O. Terasaki, J. F. Stoddart and O. M. Yaghi, Science, 2012, 336, 1018-1023.
- 40 15. O. K. Farha, I. Eryazici, N. C. Jeong, B. G. Hauser, C. E. Wilmer, A. A. Sarjeant, R. Q. Snurr, S. T. Nguyen, A. Ö. Yazaydın and J. T. Hupp, J. Am. Chem. Soc., 2012, 134, 15016-15021.
- H.-C. L. Zhou, J. R.; Yaghi, O. M. (Eds.). (2012). Metal-Organic Frameworks Editorial [Special Issue]. Chemical Reviews 2012, 112
- 17. J. R. L. a. O. M. Yaghi, Chem. Soc. Rev., 2009, 38.
- 18. M. O'Keeffe, Chem. Soc. Rev., 2009, 38, 1215-1217.
- O. M. Yaghi, M. O'Keeffe, N. W. Ockwig, H. K. Chae, M. Eddaoudi and J. Kim, *Nature*, 2003, 423, 705-714.
- 50 20. D. Feng, Z.-Y. Gu, J.-R. Li, H.-L. Jiang, Z. Wei and H.-C. Zhou, Angew. Chem. Int. Ed., 2012, 51, 10307-10310.
  - G. K. H. Shimizu, R. Vaidhyanathan and J. M. Taylor, *Chem. Soc. Rev.*, 2009, 38, 1430-1449.
- K. J. Gagnon, H. P. Perry and A. Clearfield, *Chem. Rev.*, 2011, 112, 1034-1054.
- H. Li, M. Eddaoudi, T. L. Groy and O. M. Yaghi, J. Am. Chem. Soc., 1998, 120, 8571-8572.
- H. Furukawa, J. Kim, N. W. Ockwig, M. O'Keeffe and O. M. Yaghi, J. Am. Chem. Soc., 2008, 130, 11650-11661.
- 60 25. K. Tanaka, S. Oda and M. Shiro, Chem. Commun., 2008, 820-822.
  - M. Eddaoudi, J. Kim, M. O'Keeffe and O. M. Yaghi, J. Am. Chem. Soc., 2001, 124, 376-377.
  - M. Eddaoudi, J. Kim, D. Vodak, A. Sudik, J. Wachter, M. O'Keeffe and O. M. Yaghi, *Proc. Natl. Acad. Sci. U. S. A.*, 2002, 99, 4900-4904.
  - 28. M. O'Keeffe, M. Eddaoudi, H. Li, T. Reineke and O. M. Yaghi, *J. Solid State Chem.*, 2000, **152**, 3-20.

- S. S. Kaye, A. Dailly, O. M. Yaghi and J. R. Long, J. Am. Chem. Soc., 2007, 129, 14176-14177.
- 70 30. N. W. Ockwig, O. Delgado-Friedrichs, M. O'Keeffe and O. M. Yaghi, Acc. Chem. Res., 2005, 38, 176-182.
- M. Eddaoudi, J. Kim, N. Rosi, D. Vodak, J. Wachter, M. O'Keeffe and O. M. Yaghi, Science, 2002, 295, 469-472.
- A. G. Wong-Foy, A. J. Matzger and O. M. Yaghi, J. Am. Chem. Soc.,
   2006, 128, 3494-3495.
- D. Britt, D. Tranchemontagne and O. M. Yaghi, *Proc. Natl. Acad. Sci. U. S. A.*, 2008, **105**, 11623-11627.
- H. K. Chae, D. Y. Siberio-Perez, J. Kim, Y. Go, M. Eddaoudi, A. J. Matzger, M. O'Keeffe and O. M. Yaghi, *Nature*, 2004, 427, 523-527.
- 80 35. Q. Li, W. Zhang, O. Š. Miljanić, C.-H. Sue, Y.-L. Zhao, L. Liu, C. B. Knobler, J. F. Stoddart and O. M. Yaghi, *Science*, 2009, 325, 855-850
- L. Bellarosa, J. M. Castillo, T. Vlugt, S. Calero and N. López, *Chem. Eur. J.*, 2012, 18, 12260-12266.
- 85 37. L. Bellarosa, S. Calero and N. Lopez, Phys. Chem. Chem. Phys., 2012, 14, 7240-7245.
  - S. Surble, C. Serre, C. Mellot-Draznieks, F. Millange and G. Ferey, Chem. Commun., 2006, 284-286.
- P. Horcajada, F. Salles, S. Wuttke, T. Devic, D. Heurtaux, G. Maurin,
   A. Vimont, M. Daturi, O. David, E. Magnier, N. Stock, Y. Filinchuk,
   D. Popov, C. Riekel, G. Férey and C. Serre, J. Am. Chem. Soc., 2011,
   133, 17839-17847.
- J. J. Low, A. I. Benin, P. Jakubczak, J. F. Abrahamian, S. A. Faheem and R. R. Willis, J. Am. Chem. Soc., 2009, 131, 15834-15842.
- 95 41. F. Millange, C. Serre and G. Ferey, Chem. Commun., 2002, 822-823.
- 42. C. Serre, F. Millange, C. Thouvenot, M. Noguès, G. Marsolier, D. Louër and G. Férey, *J. Am. Chem. Soc.*, 2002, **124**, 13519-13526.
- 43. G. Ferey, Chem. Soc. Rev., 2008, 37, 191-214.
- 44. F. Carson, J. Su, A. E. Platero-Prats, W. Wan, Y. Yun, L. Samain and X. Zou, *Cryst. Growth Des.*, 2013, **13**, 5036-5044.
- S. Bauer, C. Serre, T. Devic, P. Horcajada, J. r. m. Marrot, G. r. Férey and N. Stock, *Inorg. Chem.*, 2008, 47, 7568-7576.
- P. Serra-Crespo, E. V. Ramos-Fernandez, J. Gascon and F. Kapteijn, Chem. Mater., 2011, 23, 2565-2572.
- 105 47. K. M. L. Taylor-Pashow, J. D. Rocca, Z. Xie, S. Tran and W. Lin, J. Am. Chem. Soc., 2009, 131, 14261-14263.
  - M. Lammert, S. Bernt, F. Vermoortele, D. E. De Vos and N. Stock, Inorg. Chem., 2013, 52, 8521-8528.
- A. Sonnauer, F. Hoffmann, M. Fröba, L. Kienle, V. Duppel, M. Thommes, C. Serre, G. Férey and N. Stock, *Angewandte Chemie*, 2009, 121, 3849-3852.
- S. Biswas, S. Couck, M. Grzywa, J. F. M. Denayer, D. Volkmer and P. Van Der Voort, *Eur. J. Inorg. Chem.*, 2012, 2012, 2481-2486.
- 51. W. B. Blumenthal, *Published by D. Van Nostrand Company*, *Princeton*, *NJ*, 1958, 1958.
- J. H. Cavka, S. Jakobsen, U. Olsbye, N. Guillou, C. Lamberti, S. Bordiga and K. P. Lillerud, J. Am. Chem. Soc., 2008, 130, 13850-13851.
- 53. K.-K. Yee, N. Reimer, J. Liu, S.-Y. Cheng, S.-M. Yiu, J. Weber, N. Stock and Z. Xu, *J. Am. Chem. Soc.*, 2013, **135**, 7795-7798.
  - H.-L. Jiang, D. Feng, T.-F. Liu, J.-R. Li and H.-C. Zhou, J. Am. Chem. Soc., 2012, 134, 14690-14693.
  - C. Wang, J.-L. Wang and W. Lin, J. Am. Chem. Soc., 2012, 134, 19895-19908.
- 125 56. A. Schaate, P. Roy, T. Preuße, S. J. Lohmeier, A. Godt and P. Behrens, *Chem. Eur. J.*, 2011, 17, 9320-9325.
  - M. Kim, J. F. Cahill, Y. Su, K. A. Prather and S. M. Cohen, *Chem. Sci.*, 2012, 3, 126-130.
  - 58. M. Kim and S. M. Cohen, CrystEngComm, 2012, 14, 4096-4104.
- <sup>59</sup> M. Kim, J. F. Cahill, H. Fei, K. A. Prather and S. M. Cohen, *J. Am. Chem. Soc.*, 2012, **134**, 18082-18088.
- J. B. DeCoste, G. W. Peterson, H. Jasuja, T. G. Glover, Y.-g. Huang and K. S. Walton, *Journal of Materials Chemistry A*, 2013, 1, 5642-5650.
- 135 61. V. Bon, V. Senkovskyy, I. Senkovska and S. Kaskel, *Chem. Commun.*, 2012, 48, 8407-8409.

- 62. M. Dan-Hardi, C. Serre, T. o. Frot, L. Rozes, G. Maurin, C. m. Sanchez and G. r. Férey, J. Am. Chem. Soc., 2009, 131, 10857-10859.
- 63. Y. Fu, D. Sun, Y. Chen, R. Huang, Z. Ding, X. Fu and Z. Li, Angew. Chem. Int. Ed., 2012, 51, 3364-3367.
- 64. L. Valenzano, B. Civalleri, S. Chavan, G. T. Palomino, C. O. Areán and S. Bordiga, J. Phys. Chem. C, 2010, 114, 11185-11191.
- 65. T. M. McDonald, W. R. Lee, J. A. Mason, B. M. Wiers, C. S. Hong and J. R. Long, J. Am. Chem. Soc., 2012, 134, 7056-7065.
- 10 66. S. S. Han, S.-H. Choi and A. C. T. van Duin, Chem. Commun., 2010, 46, 5713-5715.
  - 67. A. C. Kizzie, A. G. Wong-Foy and A. J. Matzger, Langmuir, 2011, **27**, 6368-6373.
- 68. V. Guillerm, F. Ragon, M. Dan-Hardi, T. Devic, M. Vishnuvarthan, B. Campo, A. Vimont, G. Clet, Q. Yang, G. Maurin, G. Férey, A. Vittadini, S. Gross and C. Serre, Angew. Chem. Int. Ed., 2012, 51,
- 69. T. Loiseau, C. Serre, C. Huguenard, G. Fink, F. Taulelle, M. Henry, T. Bataille and G. Férey, Chem. Eur. J., 2004, 10, 1373-1382.
- 20 70. K. Barthelet, J. Marrot, D. Riou and G. Férey, Angew. Chem. Int. Ed., 2002. 41. 281-284.
  - 71. P. Horcajada, C. Serre, G. Maurin, N. A. Ramsahye, F. Balas, M. a. Vallet-Regí, M. Sebban, F. Taulelle and G. r. Férey, J. Am. Chem. Soc., 2008, 130, 6774-6780.
- 25 72. N. A. Ramsahye, G. Maurin, S. Bourrelly, P. L. Llewellyn, T. Loiseau, C. Serre and G. Ferey, Chem. Commun., 2007, 3261-3263.
  - 73. S. Bourrelly, C. Serre, A. Vimont, N. A. Ramsahye, G. Maurin, M. Daturi, Y. Filinchuk, G. Férey and P. L. Llewellyn, in Stud. Surf. Sci. Catal., eds. Z. G. J. C. Ruren Xu and Y. Wenfu, Elsevier, 2007, vol. Volume 170, pp. 1008-1014.
  - 74. S. Couck, J. F. M. Denayer, G. V. Baron, T. Rémy, J. Gascon and F. Kapteijn, J. Am. Chem. Soc., 2009, 131, 6326-6327.
  - 75. X.-S. Wang, S. Ma, D. Sun, S. Parkin and H.-C. Zhou, J. Am. Chem. Soc., 2006, 128, 16474-16475.
- 35 76. S. Ma, D. Sun, M. Ambrogio, J. A. Fillinger, S. Parkin and H.-C. Zhou, J. Am. Chem. Soc., 2007, 129, 1858-1859.
  - 77. H. Furukawa, Y. B. Go, N. Ko, Y. K. Park, F. J. Uribe-Romo, J. Kim, M. O'Keeffe and O. M. Yaghi, Inorg. Chem., 2011, 50, 9147-9152.
  - 78. B. Chen, M. Eddaoudi, S. T. Hyde, M. O'Keeffe and O. M. Yaghi, Science, 2001, 291, 1021-1023.
- 79. H. Furukawa, N. Ko, Y. B. Go, N. Aratani, S. B. Choi, E. Choi, A. Ö. Yazaydin, R. Q. Snurr, M. O'Keeffe, J. Kim and O. M. Yaghi, Science, 2010, 329, 424-428.
- 80. M.-H. Choi, H. J. Park, D. H. Hong and M. P. Suh, Chem. Eur. J., 115 2013, **19**, 17432-17438.
- 81. G. Férey, C. Serre, C. Mellot-Draznieks, F. Millange, S. Surblé, J. Dutour and I. Margiolaki, Angew. Chem. Int. Ed., 2004, 43, 6296-
- 82. P. Horcajada, S. Surble, C. Serre, D.-Y. Hong, Y.-K. Seo, J.-S. Chang, J.-M. Greneche, I. Margiolaki and G. Ferey, Chem. Commun., 2007, 2820-2822.
- 83. C. Volkringer, D. Popov, T. Loiseau, G. r. Férey, M. Burghammer, C. Riekel, M. Haouas and F. Taulelle, Chem. Mater., 2009, 21, 5695-
- 55 84. A. Lieb, H. Leclerc, T. Devic, C. Serre, I. Margiolaki, F. Mahjoubi, J. S. Lee, A. Vimont, M. Daturi and J.-S. Chang, Microporous Mesoporous Mater., 2012, 157, 18-23.
  - 85. M. Li, D. Li, M. O'Keeffe and O. M. Yaghi, Chem. Rev., 2013.
- 86. A. G. Wong-Foy, O. Lebel and A. J. Matzger, J. Am. Chem. Soc., 2007, **129**, 15740-15741.
- 87. J. Duan, Z. Yang, J. Bai, B. Zheng, Y. Li and S. Li, Chem. Commun., 2012, 48, 3058-3060.
- 88. D. Zhao, D. J. Timmons, D. Yuan and H.-C. Zhou, Acc. Chem. Res., 2010, 44, 123-133.
- 65 89. F. A. Almeida Paz, J. Klinowski, S. M. F. Vilela, J. P. C. Tome, J. A. S. Cavaleiro and J. Rocha, Chem. Soc. Rev., 2012, 41, 1088-1110.
  - 90. M. O'Keeffe and O. M. Yaghi, Chem. Rev., 2011, 112, 675-702.
  - 91. L. Carlucci, G. Ciani and D. M. Proserpio, Coord. Chem. Rev., 2003, 246, 247-289.
- 70 92. V. A. Blatov, L. Carlucci, G. Ciani and D. M. Proserpio, CrystEngComm, 2004, 6, 378-395.

- 93. O. Delgado-Friedrichs, M. O'Keeffe and O. M. Yaghi, Phys. Chem. Chem. Phys., 2007, 9, 1035-1043.
- 94. O. Delgado-Friedrichs, M. O'Keeffe and O. M. Yaghi, Acta Crystallogr. A, 2006, 62, 350-355.
- 95. M. Zhang, Y.-P. Chen, M. Bosch, T. Gentle, K. Wang, D. Feng, Z. U. Wang and H.-C. Zhou, Angew. Chem. Int. Ed., 2014, 53, 815-818.
- 96. O. Delgado Friedrichs, M. O'Keeffe and O. M. Yaghi, Solid State Sci., 2003, 5, 73-78.
- 80 97. A. Schaate, P. Roy, A. Godt, J. Lippke, F. Waltz, M. Wiebcke and P. Behrens, Chem. Eur. J., 2011, 17, 6643-6651.
  - 98. P. Pyykko, Chem. Rev., 1988, 88, 563-594.
- 99. B. Chen, M. Eddaoudi, T. M. Reineke, J. W. Kampf, M. O'Keeffe and O. M. Yaghi, J. Am. Chem. Soc., 2000, 122, 11559-11560.
- 85 100.J. Kim, B. Chen, T. M. Reineke, H. Li, M. Eddaoudi, D. B. Moler, M. O'Keeffe and O. M. Yaghi, J. Am. Chem. Soc., 2001, 123, 8239-8247.
- 101.L. Ma, A. Jin, Z. Xie and W. Lin, Angew. Chem. Int. Ed., 2009, 48, 9905-9908.
- 90 102.M. Zhang, Y.-P. Chen and H.-C. Zhou, CrystEngComm, 2013.
- 103.R. P. Davies, R. Less, P. D. Lickiss, K. Robertson and A. J. P. White, Cryst. Growth Des., 2010, 10, 4571-4581.
- 104.M. J. Murphy, D. M. D'Alessandro and C. J. Kepert, Dalton Trans., 2013, **42**, 13308-13310.
- 95 105.A.-H. Yuan, R.-Q. Lu, H. Zhou, Y.-Y. Chen and Y.-Z. Li, CrystEngComm, 2010, 12, 1382-1384.
  - 106.M. Xue, G. Zhu, Y. Li, X. Zhao, Z. Jin, E. Kang and S. Qiu, Cryst. Growth Des., 2008, 8, 2478-2483.
- 107.Q.-F. Zhang, J.-H. Luo and A.-H. Yuan, Z. Anorg. Allg. Chem., 2013, **639**, 1804-1807.
- 108.L. Wen, P. Cheng and W. Lin, *Chem. Sci.*, 2012, **3**, 2288-2292.
- 109.L. Wen, P. Cheng and W. Lin, Chem. Commun., 2012, 48, 2846-
- 110.J. M. Taylor, A. H. Mahmoudkhani and G. K. H. Shimizu, Angew. Chem. Int. Ed., 2007, 46, 795-798.
- 111.T. A. Makal, A. A. Yakovenko and H.-C. Zhou, J. Phys. Chem. Lett., 2011, 2, 1682-1689.
- 112.D. Sun, Y. Ke, T. M. Mattox, B. A. Ooro and H.-C. Zhou, Chem. Commun., 2005, 5447-5449.
- 110 113.D. Sun, D. J. Collins, Y. Ke, J.-L. Zuo and H.-C. Zhou, Chem. Eur. J., 2006, 12, 3768-3776.
  - 114.D. Sun, S. Ma, J. M. Simmons, J.-R. Li, D. Yuan and H.-C. Zhou, Chem. Commun., 2010, 46, 1329-1331.
- 115.B. Chen, N. W. Ockwig, A. R. Millward, D. S. Contreras and O. M. Yaghi, Angewandte Chemie, 2005, 117, 4823-4827.
- 116.X. Lin, J. Jia, X. Zhao, K. M. Thomas, A. J. Blake, G. S. Walker, N. R. Champness, P. Hubberstey and M. Schröder, Angew. Chem. Int. Ed., 2006, 45, 7358-7364.
- 117.X. Lin, I. Telepeni, A. J. Blake, A. Dailly, C. M. Brown, J. M. Simmons, M. Zoppi, G. S. Walker, K. M. Thomas, T. J. Mays, P. Hubberstey, N. R. Champness and M. Schröder, J. Am. Chem. Soc., 2009, 131, 2159-2171.
- 118.S. Yang, X. Lin, A. Dailly, A. J. Blake, P. Hubberstey, N. R. Champness and M. Schröder, Chem. Eur. J., 2009, 15, 4829-4835.
- 125 119.D. Zhao, D. Yuan, A. Yakovenko and H.-C. Zhou, Chem. Commun., 2010, **46**, 4196-4198.
  - 120.O. K. Farha, C. E. Wilmer, I. Eryazici, B. G. Hauser, P. A. Parilla, K. O'Neill, A. A. Sarjeant, S. T. Nguyen, R. Q. Snurr and J. T. Hupp, J. Am. Chem. Soc., 2012, 134, 9860-9863.
- 130 121.T. A. Makal, X. Wang and H.-C. Zhou, Cryst. Growth Des., 2013.
  - 122.S. Ma, D. Sun, J. M. Simmons, C. D. Collier, D. Yuan and H.-C. Zhou, J. Am. Chem. Soc., 2007, 130, 1012-1016.
  - 123.S. Ma, J. M. Simmons, D. Sun, D. Yuan and H.-C. Zhou, Inorg. Chem., 2009, 48, 5263-5268.
- 135 124.Y. Peng, V. Krungleviciute, I. Eryazici, J. T. Hupp, O. K. Farha and T. Yildirim, J. Am. Chem. Soc., 2013, 135, 11887-11894.
  - 125.S. Yang, X. Lin, W. Lewis, M. Suyetin, E. Bichoutskaia, J. E. Parker, C. C. Tang, D. R. Allan, P. J. Rizkallah, P. Hubberstey, N. R. Champness, K. Mark Thomas, A. J. Blake and M. Schröder, Nat. Mater., 2012, 11, 710-716.

- 126.S. Yang, J. Sun, A. J. Ramirez-Cuesta, S. K. Callear, I. F. DavidWilliam, D. P. Anderson, R. Newby, A. J. Blake, J. E. Parker, C. C. Tang and M. Schröder, *Nat. Chem.*, 2012, 4, 887-894.
- 127.D. J. Tranchemontagne, Z. Ni, M. O'Keeffe and O. M. Yaghi, *Angew. Chem. Int. Ed.*, 2008, **47**, 5136-5147.
- 128.J.-R. Li, J. Yu, W. Lu, L.-B. Sun, J. Sculley, P. B. Balbuena and H.-C. Zhou, *Nat Commun*, 2013, **4**, 1538.
- 129.W. Lu, D. Yuan, T. A. Makal, Z. Wei, J.-R. Li and H.-C. Zhou, *Dalton Trans.*, 2013, **42**, 1708-1714.
- 10 130.U. Stoeck, S. Krause, V. Bon, I. Senkovska and S. Kaskel, *Chem. Commun.*, 2012, 48, 10841-10843.
  - 131.Y. Zou, M. Park, S. Hong and M. S. Lah, *Chem. Commun.*, 2008, 2340-2342.
- 132.G. J. McManus, Z. Wang and M. J. Zaworotko, *Cryst. Growth Des.*, 2003, **4**, 11-13.
- 133.Perry, V. C. Kravtsov, G. J. McManus and M. J. Zaworotko, *J. Am. Chem. Soc.*, 2007, **129**, 10076-10077.
- 134.A. J. Cairns, J. A. Perman, L. Wojtas, V. C. Kravtsov, M. H. Alkordi, M. Eddaoudi and M. J. Zaworotko, *J. Am. Chem. Soc.*, 2008, 130, 1560-1561.
- 135.D. Zhao, D. Yuan, D. Sun and H.-C. Zhou, J. Am. Chem. Soc., 2009, 131, 9186-9188.
- 136.D. Yuan, D. Zhao, D. Sun and H.-C. Zhou, Angew. Chem. Int. Ed., 2010, 49, 5357-5361.
- 25 137.D. Yuan, D. Zhao and H.-C. Zhou, *Inorg. Chem.*, 2011, 50, 10528-10530.
  - 138.A. P. Nelson, O. K. Farha, K. L. Mulfort and J. T. Hupp, J. Am. Chem. Soc., 2008, 131, 458-460.
- 139.O. K. Farha, A. Özgür Yazaydın, I. Eryazici, C. D. Malliakas, B. G. Hauser, M. G. Kanatzidis, S. T. Nguyen, R. Q. Snurr and J. T. Hupp, *Nat. Chem.*, 2010, **2**, 944-948.
- 140.Y. Yan, X. Lin, S. Yang, A. J. Blake, A. Dailly, N. R. Champness, P. Hubberstey and M. Schroder, *Chem. Commun.*, 2009, 1025-1027.
- 141.Y. Yan, I. Telepeni, S. Yang, X. Lin, W. Kockelmann, A. Dailly, A. J. Blake, W. Lewis, G. S. Walker, D. R. Allan, S. A. Barnett, N. R. Champness and M. Schröder, J. Am. Chem. Soc., 2010, 132, 4092-4094.
- 142.Y. Yan, A. J. Blake, W. Lewis, S. A. Barnett, A. Dailly, N. R. Champness and M. Schröder, *Chem. Eur. J.*, 2011, 17, 11162-11170.
- 40 143.Y. Yan, S. Yang, A. J. Blake, W. Lewis, E. Poirier, S. A. Barnett, N. R. Champness and M. Schroder, *Chem. Commun.*, 2011, 47, 9995-9997.
  - 144.Y. Yan, M. Suyetin, E. Bichoutskaia, A. J. Blake, D. R. Allan, S. A. Barnett and M. Schroder, *Chem. Sci.*, 2013, 4, 1731-1736.
- 45 145.F. Nouar, J. F. Eubank, T. Bousquet, L. Wojtas, M. J. Zaworotko and M. Eddaoudi, J. Am. Chem. Soc., 2008, 130, 1833-1835.
- 146.J. F. Eubank, F. Nouar, R. Luebke, A. J. Cairns, L. Wojtas, M. Alkordi, T. Bousquet, M. R. Hight, J. Eckert, J. P. Embs, P. A. Georgiev and M. Eddaoudi, *Angew. Chem. Int. Ed.*, 2012, 51, 10099-10103.
- 147.R. Luebke, J. F. Eubank, A. J. Cairns, Y. Belmabkhout, L. Wojtas and M. Eddaoudi, *Chem. Commun.*, 2012, **48**, 1455-1457.
- 148.S. Hong, M. Oh, M. Park, J. W. Yoon, J.-S. Chang and M. S. Lah, *Chem. Commun.*, 2009, 5397-5399.
- 55 149.X. Song, S. Jeong, D. Kim and M. S. Lah, *CrystEngComm*, 2012, 14, 5753-5756.
  - 150.B. Li, Z. Zhang, Y. Li, K. Yao, Y. Zhu, Z. Deng, F. Yang, X. Zhou, G. Li, H. Wu, N. Nijem, Y. J. Chabal, Z. Lai, Y. Han, Z. Shi, S. Feng and J. Li, *Angew. Chem. Int. Ed.*, 2012, **51**, 1412-1415.
- 60 151.B. Zheng, J. Bai, J. Duan, L. Wojtas and M. J. Zaworotko, J. Am. Chem. Soc., 2010, 133, 748-751.
  - 152.C. E. Wilmer, O. K. Farha, T. Yildirim, I. Eryazici, V. Krungleviciute, A. A. Sarjeant, R. Q. Snurr and J. T. Hupp, *Energy Environ. Sci.*, 2013, 6, 1158-1163.
- 65 153.Z. Guo, H. Wu, G. Srinivas, Y. Zhou, S. Xiang, Z. Chen, Y. Yang, W. Zhou, M. O'Keeffe and B. Chen, *Angew. Chem. Int. Ed.*, 2011, 50, 3178-3181.
  - 154.X. Zhao, X. Wang, S. Wang, J. Dou, P. Cui, Z. Chen, D. Sun, X. Wang and D. Sun, *Cryst. Growth Des.*, 2012, **12**, 2736-2739.
- 70 155.L. Li, S. Tang, X. Lv, M. Jiang, C. Wang and X. Zhao, New J. Chem., 2013, 37, 3662-3670.

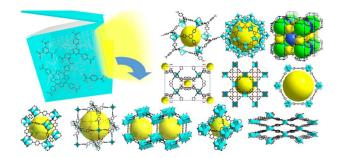
- 156.Z. Chen, S. Xiang, T. Liao, Y. Yang, Y.-S. Chen, Y. Zhou, D. Zhao and B. Chen, *Cryst. Growth Des.*, 2010, 10, 2775-2779.
- 157.H. K. Chae, M. Eddaoudi, J. Kim, S. I. Hauck, J. F. Hartwig, M. O'Keeffe and O. M. Yaghi, *J. Am. Chem. Soc.*, 2001, **123**, 11482-11483.
- 158.I. Eryazici, O. K. Farha, B. G. Hauser, A. Ö. Yazaydın, A. A. Sarjeant, S. T. Nguyen and J. T. Hupp, Cryst. Growth Des., 2012, 12, 1075-1080.
- 80 159.Y. He, H. Furukawa, C. Wu, M. O'Keeffe, R. Krishna and B. Chen, Chem. Commun., 2013, 49, 6773-6775.
  - 160.J. Jia, F. Sun, Q. Fang, X. Liang, K. Cai, Z. Bian, H. Zhao, L. Gao and G. Zhu, Chem. Commun., 2011, 47, 9167-9169.
  - 161.J. Jia, F. Sun, T. Borjigin, H. Ren, T. Zhang, Z. Bian, L. Gao and G. Zhu, Chem. Commun., 2012, 48, 6010-6012.
  - 162.J. Jia, F. Sun, H. Ma, L. Wang, K. Cai, Z. Bian, L. Gao and G. Zhu, Journal of Materials Chemistry A, 2013, 1, 10112-10115.
  - 163.Y. He, Z. Zhang, S. Xiang, F. R. Fronczek, R. Krishna and B. Chen, Chem. Eur. J., 2012, 18, 613-619.
- 90 164.Y. He, Z. Zhang, S. Xiang, H. Wu, F. R. Fronczek, W. Zhou, R. Krishna, M. O'Keeffe and B. Chen, *Chem. Eur. J.*, 2012, **18**, 1901-1904.
  - 165.Z. Wei, W. Lu, H.-L. Jiang and H.-C. Zhou, *Inorg. Chem.*, 2013, 52, 1164-1166.
- 95 166.N. B. Shustova, A. F. Cozzolino and M. Dincă, J. Am. Chem. Soc., 2012, 134, 19596-19599.
  - 167.Y.-S. Xue, F.-Y. Jin, L. Zhou, M.-P. Liu, Y. Xu, H.-B. Du, M. Fang and X.-Z. You, *Cryst. Growth Des.*, 2012, **12**, 6158-6164.
- 168.C. Tan, S. Yang, N. R. Champness, X. Lin, A. J. Blake, W. Lewis and M. Schroder, *Chem. Commun.*, 2011, **47**, 4487-4489.
- 169.D. Liu, H. Wu, S. Wang, Z. Xie, J. Li and W. Lin, Chem. Sci., 2012, 3, 3032-3037.
- 170.J. A. Johnson, Q. Lin, L.-C. Wu, N. Obaidi, Z. L. Olson, T. C. Reeson, Y.-S. Chen and J. Zhang, *Chem. Commun.*, 2013, 49, 2828-2830.
- 171.X.-S. Wang, M. Chrzanowski, C. Kim, W.-Y. Gao, L. Wojtas, Y.-S. Chen, X. Peter Zhang and S. Ma, *Chem. Commun.*, 2012, 48, 7173-7175.
- 172.X.-L. Yang, M.-H. Xie, C. Zou, Y. He, B. Chen, M. O'Keeffe and C.-D. Wu, *J. Am. Chem. Soc.*, 2012, **134**, 10638-10645.
- 173.X.-S. Wang, M. Chrzanowski, W.-Y. Gao, L. Wojtas, Y.-S. Chen, M. J. Zaworotko and S. Ma, *Chem. Sci.*, 2012, **3**, 2823-2827.
- 174.W. Lu, D. Yuan, T. A. Makal, J.-R. Li and H.-C. Zhou, *Angew. Chem. Int. Ed.*, 2012, **51**, 1580-1584.
- 115 175.L. Ma, D. J. Mihalcik and W. Lin, J. Am. Chem. Soc., 2009, 131, 4610-4612.
  - 176.D. J. Mihalcik, T. Zhang, L. Ma and W. Lin, *Inorg. Chem.*, 2012, 51, 2503-2508.
- 177.H. Deng, C. J. Doonan, H. Furukawa, R. B. Ferreira, J. Towne, C. B. Knobler, B. Wang and O. M. Yaghi, *Science*, 2010, **327**, 846-850.
- 178.X. Kong, H. Deng, F. Yan, J. Kim, J. A. Swisher, B. Smit, O. M. Yaghi and J. A. Reimer, *Science*, 2013, 341, 882-885.
- 179.T.-H. Park, K. Koh, A. G. Wong-Foy and A. J. Matzger, *Cryst. Growth Des.*, 2011, **11**, 2059-2063.
- 125 180.K. Koh, J. D. Van Oosterhout, S. Roy, A. G. Wong-Foy and A. J. Matzger, *Chem. Sci.*, 2012, 3, 2429-2432.
  - 181.K. Koh, A. G. Wong-Foy and A. J. Matzger, Angew. Chem. Int. Ed., 2008, 47, 677-680.
- 182.K. Koh, A. G. Wong-Foy and A. J. Matzger, *J. Am. Chem. Soc.*, 2010, **132**, 15005-15010.
- 183.N. Klein, I. Senkovska, K. Gedrich, U. Stoeck, A. Henschel, U. Mueller and S. Kaskel, Angew. Chem. Int. Ed., 2009, 48, 9954-9957.
- 184.R. Kitaura, S. Kitagawa, Y. Kubota, T. C. Kobayashi, K. Kindo, Y. Mita, A. Matsuo, M. Kobayashi, H.-C. Chang, T. C. Ozawa, M. Suzuki, M. Sakata and M. Takata, Science, 2002, 298, 2358-2361.
- 185.R. Kitaura, K. Fujimoto, S.-i. Noro, M. Kondo and S. Kitagawa, Angewandte Chemie, 2002, 114, 141-143.
- 186.J. Seo, R. Matsuda, H. Sakamoto, C. Bonneau and S. Kitagawa, *J. Am. Chem. Soc.*, 2009, **131**, 12792-12800.
- 140 187.T. K. Maji, K. Uemura, H.-C. Chang, R. Matsuda and S. Kitagawa, Angew. Chem. Int. Ed., 2004, 43, 3269-3272.

- 188.S. Horike, S. Bureekaew and S. Kitagawa, Chem. Commun., 2008, 471-473
- 189.Y. Sakata, S. Furukawa, M. Kondo, K. Hirai, N. Horike, Y. Takashima, H. Uehara, N. Louvain, M. Meilikhov, T. Tsuruoka, S. Isoda, W. Kosaka, O. Sakata and S. Kitagawa, *Science*, 2013, 339, 193-196.
- 190.O. K. Farha, C. D. Malliakas, M. G. Kanatzidis and J. T. Hupp, J. Am. Chem. Soc., 2009, 132, 950-952.
- 191.W. Bury, D. Fairen-Jimenez, M. B. Lalonde, R. Q. Snurr, O. K. Farha and J. T. Hupp, *Chem. Mater.*, 2013, **25**, 739-744.
- 192.O. Karagiaridi, W. Bury, E. Tylianakis, A. A. Sarjeant, J. T. Hupp and O. K. Farha, *Chem. Mater.*, 2013, 25, 3499-3503.
- 193.A. M. Shultz, O. K. Farha, J. T. Hupp and S. T. Nguyen, J. Am. Chem. Soc., 2009, 131, 4204-4205.
- 15 194.K. L. Mulfort and J. T. Hupp, J. Am. Chem. Soc., 2007, 129, 9604-9605.
  - 195.K. L. Mulfort, O. K. Farha, C. L. Stern, A. A. Sarjeant and J. T. Hupp, J. Am. Chem. Soc., 2009, 131, 3866-3868.
- 196.M. C. Das, Q. Guo, Y. He, J. Kim, C.-G. Zhao, K. Hong, S. Xiang, Z. Zhang, K. M. Thomas, R. Krishna and B. Chen, *J. Am. Chem. Soc.*, 2012, **134**, 8703-8710.
- 197.W. Xuan, C. Ye, M. Zhang, Z. Chen and Y. Cui, *Chem. Sci.*, 2013, 4, 3154-3159.
- 198.J. An, O. K. Farha, J. T. Hupp, E. Pohl, J. I. Yeh and N. L. Rosi, *Nat Commun*, 2012, **3**, 604.
- 199.D. Han, F.-L. Jiang, M.-Y. Wu, L. Chen, Q.-H. Chen and M.-C. Hong, Chem. Commun., 2011, 47, 9861-9863.
- 200.T.-H. Park, A. J. Hickman, K. Koh, S. Martin, A. G. Wong-Foy, M. S. Sanford and A. J. Matzger, *J. Am. Chem. Soc.*, 2011, **133**, 20138-20141.
- 201.K. M. Choi, H. J. Jeon, J. K. Kang and O. M. Yaghi, J. Am. Chem. Soc., 2011, 133, 11920-11923.
- 202.J. Park, Z. U. Wang, L.-B. Sun, Y.-P. Chen and H.-C. Zhou, J. Am. Chem. Soc., 2012, 134, 20110-20116.
- 35 203.J. K. Schnobrich, O. Lebel, K. A. Cychosz, A. Dailly, A. G. Wong-Foy and A. J. Matzger, J. Am. Chem. Soc., 2010, 132, 13941-13948.
- 204.Y. Liu, J.-R. Li, W. M. Verdegaal, T.-F. Liu and H.-C. Zhou, *Chem. Eur. J.*, 2013, **19**, 5637-5643.
- 205.Y. Xie, H. Yang, Z. U. Wang, Y. Liu, H.-C. Zhou and J.-R. Li, *Chem. Commun.*, 2014, **50**, 563-565.
- 206.Z. Guo, G. Li, L. Zhou, S. Su, Y. Lei, S. Dang and H. Zhang, *Inorg. Chem.*, 2009, 48, 8069-8071.
- 207.L. Feng, Z. Chen, T. Liao, P. Li, Y. Jia, X. Liu, Y. Yang and Y. Zhou, Cryst. Growth Des., 2009, 9, 1505-1510.
- 45 208.S. Xiang, J. Huang, L. Li, J. Zhang, L. Jiang, X. Kuang and C.-Y. Su, Inorg. Chem., 2011, 50, 1743-1748.
- 209.J. Lee, O. K. Farha, J. Roberts, K. A. Scheidt, S. T. Nguyen and J. T. Hupp, *Chem. Soc. Rev.*, 2009, 38, 1450-1459.
- 210.L. Ma, C. Abney and W. Lin, Chem. Soc. Rev., 2009, 38, 1248-1256.
- 50 211.E. D. Bloch, D. Britt, C. Lee, C. J. Doonan, F. J. Uribe-Romo, H. Furukawa, J. R. Long and O. M. Yaghi, *J. Am. Chem. Soc.*, 2010, 132, 14382-14384.
  - 212.K. Oisaki, Q. Li, H. Furukawa, A. U. Czaja and O. M. Yaghi, J. Am. Chem. Soc., 2010, 132, 9262-9264.
- 55 213.A. M. Bohnsack, I. A. Ibarra, V. I. Bakhmutov, V. M. Lynch and S. M. Humphrey, J. Am. Chem. Soc., 2013, 135, 16038-16041.
  - 214.C. Wang, Z. Xie, K. E. deKrafft and W. Lin, J. Am. Chem. Soc., 2011, 133, 13445-13454.
- 215.S. Pullen, H. Fei, A. Orthaber, S. M. Cohen and S. Ott, *J. Am. Chem. Soc.*, 2013, **135**, 16997-17003.
- 216.C.-D. Wu, A. Hu, L. Zhang and W. Lin, J. Am. Chem. Soc., 2005, 127, 8940-8941.
- 217.C.-D. Wu and W. Lin, Angew. Chem. Int. Ed., 2007, 46, 1075-1078.
- 218.L. Ma, C.-D. Wu, M. M. Wanderley and W. Lin, *Angew. Chem. Int. Ed.*, 2010, **49**, 8244-8248.
- 219.L. Ma, J. M. Falkowski, C. Abney and W. Lin, *Nat. Chem.*, 2010, 2, 838-846.
- 220.L. Sun, T. Miyakai, S. Seki and M. Dincă, J. Am. Chem. Soc., 2013, 135, 8185-8188.
- 70 221.F. G. Bordwell, Acc. Chem. Res., 1988, 21, 456-463.
- 222.C. Wang and W. Lin, J. Am. Chem. Soc., 2011, 133, 4232-4235.

- 223.C. A. Kent, D. Liu, T. J. Meyer and W. Lin, J. Am. Chem. Soc., 2012, 134, 3991-3994.
- 224.C. Wang, K. E. deKrafft and W. Lin, J. Am. Chem. Soc., 2012, 134, 75 7211-7214.
- 225.I. Senkovska, F. Hoffmann, M. Fröba, J. Getzschmann, W. Böhlmann and S. Kaskel, *Microporous Mesoporous Mater.*, 2009, 122, 93-98.
- 226.A. Coskun, M. Hmadeh, G. Barin, F. Gándara, Q. Li, E. Choi, N. L.
  Strutt, D. B. Cordes, A. M. Z. Slawin, J. F. Stoddart, J.-P. Sauvage and O. M. Yaghi, *Angew. Chem. Int. Ed.*, 2012, 51, 2160-2163.
  - 227.B. F. Abrahams, B. F. Hoskins, D. M. Michail and R. Robson, *Nature*, 1994, **369**, 727-729.
- 228.O. K. Farha, A. M. Shultz, A. A. Sarjeant, S. T. Nguyen and J. T. Hupp, *J. Am. Chem. Soc.*, 2011, **133**, 5652-5655.
- 229.E.-Y. Choi, P. M. Barron, R. W. Novotny, H.-T. Son, C. Hu and W. Choe, *Inorg. Chem.*, 2008, **48**, 426-428.
- 230.C. Y. Lee, O. K. Farha, B. J. Hong, A. A. Sarjeant, S. T. Nguyen and J. T. Hupp, *J. Am. Chem. Soc.*, 2011, **133**, 15858-15861.
- 90 231.H.-L. Jiang, D. Feng, K. Wang, Z.-Y. Gu, Z. Wei, Y.-P. Chen and H.-C. Zhou, J. Am. Chem. Soc., 2013, 135, 13934-13938.
  - 232.D. Feng, H.-L. Jiang, Y.-P. Chen, Z.-Y. Gu, Z. Wei and H.-C. Zhou, *Inorg. Chem.*, 2013, **52**, 12661-12667.
- 233.D. Feng, W.-C. Chung, Z. Wei, Z.-Y. Gu, H.-L. Jiang, Y.-P. Chen, D.
   J. Darensbourg and H.-C. Zhou, J. Am. Chem. Soc., 2013, 135, 17105-17110.
- 234.S. M. Humphrey, P. K. Allan, S. E. Oungoulian, M. S. Ironside and E. R. Wise, *Dalton Trans.*, 2009, 2298-2305.
- 235.A. J. Nunez, L. N. Shear, N. Dahal, I. A. Ibarra, J. Yoon, Y. K.
   Hwang, J.-S. Chang and S. M. Humphrey, *Chem. Commun.*, 2011, 47, 11855-11857.
- 236.J. Chun, I. G. Jung, H. J. Kim, M. Park, M. S. Lah and S. U. Son, *Inorg. Chem.*, 2009, 48, 6353-6355.
- 237.J. Chun, H. S. Lee, I. G. Jung, S. W. Lee, H. J. Kim and S. U. Son, *Organometallics.*, 2010, **29**, 1518-1521.
- 238.S. S. Kaye and J. R. Long, J. Am. Chem. Soc., 2007, 130, 806-807.
- 239.S. Chavan, J. G. Vitillo, M. J. Uddin, F. Bonino, C. Lamberti, E. Groppo, K.-P. Lillerud and S. Bordiga, *Chem. Mater.*, 2010, 22, 4602-4611.
- 110 240.B. Chen, X. Zhao, A. Putkham, K. Hong, E. B. Lobkovsky, E. J. Hurtado, A. J. Fletcher and K. M. Thomas, *J. Am. Chem. Soc.*, 2008, 130, 6411-6423.
  - 241.G. A. Morris, S. T. Nguyen and J. T. Hupp, *Journal of Molecular Catalysis A: Chemical*, 2001, **174**, 15-20.
- 115 242.S.-H. Cho, B. Ma, S. T. Nguyen, J. T. Hupp and T. E. Albrecht-Schmitt, *Chem. Commun.*, 2006, 2563-2565.
  - 243.A. M. Shultz, O. K. Farha, D. Adhikari, A. A. Sarjeant, J. T. Hupp and S. T. Nguyen, *Inorg. Chem.*, 2011, **50**, 3174-3176.
  - 244.R. Kitaura, G. Onoyama, H. Sakamoto, R. Matsuda, S.-i. Noro and S. Kitagawa, *Angew. Chem. Int. Ed.*, 2004, **43**, 2684-2687.
  - 245.N. L. Rosi, M. Eddaoudi, J. Kim, M. O'Keeffe and O. M. Yaghi, Angew. Chem. Int. Ed., 2002, 41, 284-287.
  - 246.F. Song, C. Wang, J. M. Falkowski, L. Ma and W. Lin, *J. Am. Chem. Soc.*, 2010, **132**, 15390-15398.
- 125 247.R. D. Hancock and A. E. Martell, Chem. Rev., 1989, 89, 1875-1914.
  - 248.P. Nugent, Y. Belmabkhout, S. D. Burd, A. J. Cairns, R. Luebke, K. Forrest, T. Pham, S. Ma, B. Space, L. Wojtas, M. Eddaoudi and M. J. Zaworotko, *Nature*, 2013, 495, 80-84.
- 249.J. Fan, G. T. Yee, G. Wang and B. E. Hanson, *Inorg. Chem.*, 2005, 45, 599-608.
- 250.S. A. Barnett and N. R. Champness, Coord. Chem. Rev., 2003, 246, 145-168.
- 251.H. W. Roesky and M. Andruh, Coord. Chem. Rev., 2003, 236, 91-119.
- 135 252.A. Phan, C. J. Doonan, F. J. Uribe-Romo, C. B. Knobler, M. O'Keeffe and O. M. Yaghi, Acc. Chem. Res., 2009, 43, 58-67.
  - 253.K. S. Park, Z. Ni, A. P. Côté, J. Y. Choi, R. Huang, F. J. Uribe-Romo, H. K. Chae, M. O'Keeffe and O. M. Yaghi, *Proc. Natl. Acad. Sci. U. S. A.*, 2006, **103**, 10186-10191.
- 140 254.B. Wang, A. P. Cote, H. Furukawa, M. O/Keeffe and O. M. Yaghi, Nature, 2008, 453, 207-211.

- 255.W. Morris, C. J. Doonan, H. Furukawa, R. Banerjee and O. M. Yaghi, J. Am. Chem. Soc., 2008, 130, 12626-12627.
- 256.R. Banerjee, A. Phan, B. Wang, C. Knobler, H. Furukawa, M. O'Keeffe and O. M. Yaghi, *Science*, 2008, **319**, 939-943.
- 5 257.W. Morris, N. He, K. G. Ray, P. Klonowski, H. Furukawa, I. N. Daniels, Y. A. Houndonougbo, M. Asta, O. M. Yaghi and B. B. Laird, *J. Phys. Chem. C*, 2012, **116**, 24084-24090.
- 258.R. Banerjee, H. Furukawa, D. Britt, C. Knobler, M. O'Keeffe and O. M. Yaghi, *J. Am. Chem. Soc.*, 2009, **131**, 3875-3877.
- 10 259.H. Hayashi, A. P. Cote, H. Furukawa, M. O/Keeffe and O. M. Yaghi, Nat. Mater., 2007, 6, 501-506.
  - 260.J.-P. Zhang, S. Horike and S. Kitagawa, Angew. Chem. Int. Ed., 2007, 46, 889-892.
- 261.J.-P. Zhang and S. Kitagawa, J. Am. Chem. Soc., 2008, 130, 907-917.
- 15 262.M. Dincă, A. F. Yu and J. R. Long, J. Am. Chem. Soc., 2006, 128, 8904-8913.
  - 263.H. J. Choi, M. Dinca, A. Dailly and J. R. Long, *Energy Environ. Sci.*, 2010, 3, 117-123.
- 264.N. Masciocchi, S. Galli, V. Colombo, A. Maspero, G. Palmisano, B. Seyyedi, C. Lamberti and S. Bordiga, J. Am. Chem. Soc., 2010, 132, 7902-7904.
- 265.A. Demessence and J. R. Long, Chem. Eur. J., 2010, 16, 5902-5908.
- 266.D.-X. Xue, A. J. Cairns, Y. Belmabkhout, L. Wojtas, Y. Liu, M. H. Alkordi and M. Eddaoudi, J. Am. Chem. Soc., 2013, 135, 7660-7667.
- 25 267.V. Colombo, S. Galli, H. J. Choi, G. D. Han, A. Maspero, G. Palmisano, N. Masciocchi and J. R. Long, *Chem. Sci.*, 2011, 2, 1311-1319.
  - 268.J.-P. Zhang, Y.-B. Zhang, J.-B. Lin and X.-M. Chen, *Chem. Rev.*, 2011, **112**, 1001-1033.
- 30 269.M. Dincă, A. Dailly, Y. Liu, C. M. Brown, D. A. Neumann and J. R. Long, J. Am. Chem. Soc., 2006, 128, 16876-16883.
  - 270.M. Dincă, W. S. Han, Y. Liu, A. Dailly, C. M. Brown and J. R. Long, Angew. Chem. Int. Ed., 2007, 46, 1419-1422.
- 271.K. Sumida, S. Horike, S. S. Kaye, Z. R. Herm, W. L. Queen, C. M.
   Brown, F. Grandjean, G. J. Long, A. Dailly and J. R. Long, *Chem. Sci.*, 2010, 1, 184-191.
- 272.K. Sumida, D. Stück, L. Mino, J.-D. Chai, E. D. Bloch, O. Zavorotynska, L. J. Murray, M. Dincă, S. Chavan, S. Bordiga, M. Head-Gordon and J. R. Long, J. Am. Chem. Soc., 2012, 135, 1083-1091.
- 273.M. Dincă, A. Dailly and J. R. Long, Chem. Eur. J., 2008, 14, 10280-10285.
- 274.R. B. Getman, Y.-S. Bae, C. E. Wilmer and R. Q. Snurr, *Chem. Rev.*, 2011, **112**, 703-723.
- 45 275.C. E. Wilmer, M. Leaf, C. Y. Lee, O. K. Farha, B. G. Hauser, J. T. Hupp and R. Q. Snurr, *Nat. Chem.*, 2012, 4, 83-89.
  - 276.R. L. Martin, L.-C. Lin, K. Jariwala, B. Smit and M. Haranczyk, J. Phys. Chem. C, 2013, 117, 12159-12167.
- 277.M. P. Suh, H. J. Park, T. K. Prasad and D.-W. Lim, *Chem. Rev.*, 2011, **112**, 782-835.
- 278.L. J. Murray, M. Dinca and J. R. Long, Chem. Soc. Rev., 2009, 38, 1294-1314.
- 279.K. Sumida, D. L. Rogow, J. A. Mason, T. M. McDonald, E. D. Bloch, Z. R. Herm, T.-H. Bae and J. R. Long, *Chem. Rev.*, 2011, 112, 724-781.
- 280.T. A. Makal, J.-R. Li, W. Lu and H.-C. Zhou, Chem. Soc. Rev., 2012, 41, 7761-7779.
- 281.M. Yoon, R. Srirambalaji and K. Kim, Chem. Rev., 2011, 112, 1196-1231.
- 60 282.J. Della Rocca, D. Liu and W. Lin, Acc. Chem. Res., 2011, 44, 957-
  - 283.P. Horcajada, R. Gref, T. Baati, P. K. Allan, G. Maurin, P. Couvreur, G. Férey, R. E. Morris and C. Serre, Chem. Rev., 2011, 112, 1232-1268
- 65 284.L. E. Kreno, K. Leong, O. K. Farha, M. Allendorf, R. P. Van Duyne and J. T. Hupp, *Chem. Rev.*, 2011, **112**, 1105-1125.
  - 285.M. D. Allendorf, C. A. Bauer, R. K. Bhakta and R. J. T. Houk, *Chem. Soc. Rev.*, 2009, 38, 1330-1352.
- 286.M. Yoon, K. Suh, S. Natarajan and K. Kim, *Angew. Chem. Int. Ed.*, 2013, **52**, 2688-2700.

- 287.Y. He, R. Krishna and B. Chen, *Energy Environ. Sci.*, 2012, **5**, 9107-
- 288.H. Wu, Q. Gong, D. H. Olson and J. Li, *Chem. Rev.*, 2012, **112**, 836-868.
- 75 289.A. Bétard and R. A. Fischer, Chem. Rev., 2011, 112, 1055-1083.
  - 290.D. Zacher, O. Shekhah, C. Woll and R. A. Fischer, *Chem. Soc. Rev.*, 2009, 38, 1418-1429.
  - 291.N. Stock and S. Biswas, Chem. Rev., 2011, 112, 933-969.



Advances in metal—organic frameworks are highlighted with an emphasis on tuning the structure and function *via* linker design