







Metal-free C(aryl)-P bond cleavage: Experimental and computational studies of the Michael addition/aryl migration of triarylphosphines to alkenyl esters

Journal	: Organic Chemistry Frontiers
Manuscript II	QO-RES-01-2022-000028.R1
Article Type	: Research Article
Date Submitted by th Author	
Complete List of Authors	: Sako, Makoto; Osaka University Kanomata, Kyohei; Kyushu University, Department of Agro- Environmental Sciences; Osaka University Salem, Mohamed; Osaka University, SANKEN; Suez Canal University Faculty of Pharmacy Furukawa, Tomohiro; Osaka University, SANKEN Sasai, Hiroaki; Osaka University, SANKEN Takizawa, Shinobu; Osaka University, SANKEN



8 9 10

11

12 13

14

15

16

17 18

19

20

21

22 23

24

25

26

27

28

29

30

31

32

33

34

35

36

37

38

39

40

41

42

43

44

45

46

47

48

49

50

51

52

53

54

55

56

57

60

ARTICLE

Received 00th January 20xx. Accepted 00th January 20xx

DOI: 10.1039/x0xx00000x

Metal-free C(aryl)–P bond cleavage: Experimental and computational studies of the Michael addition/aryl migration of triarylphosphines to alkenyl esters

Makoto Sako,^{a+} Kyohei Kanomata,^b Mohamed S. H. Salem,^{a,c} Tomohiro Furukawa,^a Hiroaki Sasai,^a and Shinobu Takizawa*,a

The nucleophilic addition and aryl migration of triarylphosphines to alkynyl esters in the presence of water results in the formation of 3-(diarylphosphoryl)-3-aryl propanoic acid derivatives through a metal-free C(aryl)-P bond cleavage process. Experimental and computational investigations of the mechanism indicate that the rapid formation of hydroxy- λ^5 phosphane as a key intermediate plays a crucial role in smooth C(aryl)-P bond cleavage.

Introduction

Bond cleavage reactions have attracted much attention from chemists interested in modern organic synthesis because of their potential applications in chemoselective molecular transformations.^{1,†} Among the reported examples of carboncarbon $(C-C)^{2-4}$ and carbon-heteroatom $(C-X)^{1,5-7}$ bond cleavage reactions, carbon-phosphorus (C-P) bond cleavage reactions^{8–15,‡} are one of the most important transformations because organophosphorus compounds are widely utilized as pharmaceuticals,¹⁶ phosphine ligands,^{17,18} organocatalysts,¹⁹ and functional materials.²⁰ Therefore, C-P bond cleavage reactions have been developed using various approaches such as radicals produced using photolysis⁸ or peroxides,⁹ reduction using transition metal catalysts¹⁰ and alkali metals,¹¹ and *via* P(V) intermediates^{12–15} (Scheme 1A). However, these synthetic methodologies require relatively harsh conditions, leading to low functional group tolerance. In addition, they require the use of precious transition metals and the formation of highly polarized C-P bonds in activated species.

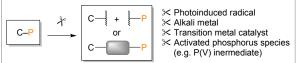
The Wittig reaction, which provides an alkene from a phosphorus ylide and an aldehyde or ketone, proceeds via a highly reactive intermediate such as a betaine or oxaphosphetane (Scheme 1B).²¹ The driving force for C–P bond cleavage in the Wittig reaction is the structural strain in the zwitterionic species. In this reaction, tertiary phosphines are often utilized as Lewis bases, causing nucleophilic addition to

- ^{a.} SANKEN, Osaka University, Mihogaoka, Ibaraki, Osaka 567-0047, Japan. E-mail: taki@sanken.osaka-u.ac.jp.
- ^{b.} Graduate School of Pharmaceutical Sciences, Osaka University, Yamadaoka, Suita, Osaka 565-0871, Japan.
- ^{c.} Pharmaceutical Organic Chemistry Department, Faculty of Pharmacy, Suez Canal University, Ismailia 41522, Egypt.
- + Current address: b. Graduate School of Pharmaceutical Sciences, Osaka University, Yamadaoka, Suita, Osaka 565-0871, Japan.
- 58 Electronic Supplementary Information (ESI) available: [details of any supplementary 59
 - information available should be included here]. See DOI: 10.1039/x0xx00000x

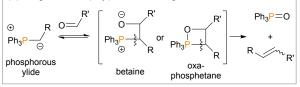
activated alkenes, allenes, and alkynes via Michael addition to generate phosphonium intermediate I (Scheme 1C).

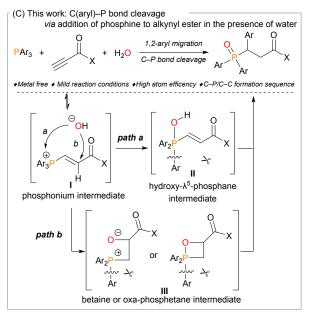
Scheme 1. Methods of C(aryl)-P bond cleavage.

(A) Methods for C-P bond cleavage









ARTICLE

1 2

3

4

5

6

7

8

9

10

11

12

13

14

15

16

17

18

19

20

21

22

23

24

25

26

27

28

29

30

31

32

33

34

35

36

37

38

39

40

41

42

43

44

45

46

47

48

49

50

51

52

53

54

55

56

57

58

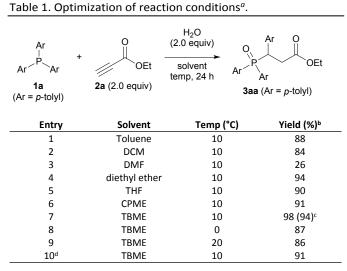
59 60 Here, an alkynyl ester is employed, and the resulting zwitterionic species can react with nucleophiles or electrophiles to afford structurally diverse products.¹⁹ As part of our effort to develop continuous Lewis-base-mediated reactions,^{22,23} we envisioned that by using water as both a nucleophile and an electrophile, phosphonium intermediate I and a hydroxide ion would be generated in situ (Scheme 1C). Owing to the high oxophilicity of the phosphonium and neighboring $\alpha,\beta\text{-unsaturated}$ carbonyl moiety (a Michael acceptor) in intermediate I, the hydroxide ion could attack the phosphonium, and, thus, C(aryl)-P bond cleavage would be enhanced and induce the 1,2-rearrangement of the aryl group to the Michael acceptor via a hydroxyl-5 λ -phosphane²⁴ intermediate II (Scheme 1C, path a), thus providing 3-(diarylphosphoryl)-3-aryl propanoic acid derivatives.²⁵⁻²⁷ As an alternative pathway, the high electron demand of the phosphonium moiety²⁸ could promote the umpolung-type Michael addition^{29–34} of the hydroxide ion, leading to C(aryl)–P bond cleavage via Wittig-type intermediate III (Scheme 1C, path b). In this context, we investigated the metal-free cleavage of C(aryl)-P bonds in the Michael addition/aryl migration of triarylphosphines to alkenyl ester derivatives in the presence of water. In addition, we carried out computational studies on the reaction mechanism, and this combined experimental and computational study provides insights into key questions about the rearrangement reaction mechanism and reveals the exact reaction pathways of intermediates II or III via cascade reactions.35,§

Results and discussion

Optimization of reaction conditions and substrate scope

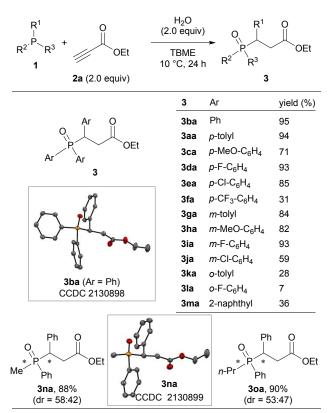
In our work directed toward the development of metal-free C(aryl)–P bond cleavage, the reaction of tri(*p*-tolyl)phosphine (**1a**) and ethyl propiolate (**2a**, 2.0 equiv), an electron-deficient alkyne, was initially attempted in the presence of H₂O (2.0 equiv) (Table 1). The reaction in toluene at 10 °C afforded the desired adduct **3aa** in 88% yield (entry 1). After screening the reaction solvents (CH₂Cl₂, *N*,*N*-dimethylformamide (DMF), Et₂O, tetrahydrofuran (THF), cyclopentyl methyl ether (CPME), and *tert*-butyl methyl ether (TBME)), **3aa** was isolated in 94% yield using TBME (entry 7). When the reaction was performed at 0 and 20 °C instead of 10 °C, **3aa** was obtained in 87% and 86% yields, respectively (entries 8 and 9). The use of lower quantities of **2a** (1.5 equiv) or H₂O (1.5 equiv) decreased the yield of **3aa** to 91% (entry 10).

Next, we investigated the scope of the phosphine reagents under the optimal conditions (Scheme 2). Reactions using triphenylphosphine (**1b**) afforded the desired product **3ba** in 95% yield. Triarylphosphines bearing methoxy, fluoro, and chloro groups at the *para*-positions also furnished the corresponding rearrangement products **3ca–ea** in good yields (71–95%), whereas tris(*p*-(trifluoromethyl)phenyl)phosphane (**1f**) with highly electron-withdrawing group was converted to **3fa** in only 31% yield, probably because of the lower nucleophilicity of **1f** to **2a**.^{36,37}



^aThe reaction of **1a** (0.1 mmol), **2a** (0.2 mmol, 2.0 equiv), and H₂O (0.2 mmol, 2.0 equiv) was conducted in 0.5 mL of solvent. ^bYields were determined by ¹H-NMR spectroscopy using 1,3,5-trimethoxybenzene as an internal standard. ^cIsolated yield. ^d**2a** (0.15 mmol, 1.5 equiv) or H₂O (0.15 mmol, 1.5 equiv) were used. DCM: dichloromethane. DMF: *N*,*N*-dimethylformamide. THF: tetrahydrofuran. CPME: cyclopentyl methyl ether. TBME: *tert*-butyl methyl ether

Scheme 2. Substrate scope for phosphines 1. In the ORTEP plot of compounds 3ba and 3na, the ellipsoids are plotted at 50% probability (H atoms have been omitted for clarity). dr = diastereomeric ratio.



When *meta*-substituted triarylphosphines **1g–j** were employed, the products **3ga–ja** were obtained in moderate-to-good yields (59–93%). The reactions using tri(*o*-tolyl)phosphine (**1k**), tris(o-

1

36

37

38

39

40

41

42

43

44

45

46

47

48

49

50

51

52

53

54

55 56

57

58 59

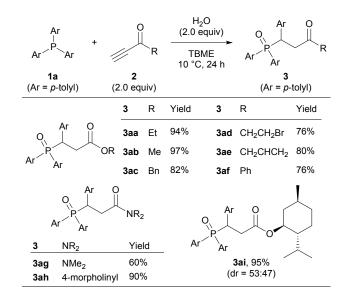
60

Journal Name

2 fluorophenyl)phosphine (1l), and tri(2-naphthyl)phosphine 3 (1m) afforded products 3ka, 3la, and 3ma, respectively, in only 4 28%, 7%, and 36% yields, respectively. These results suggest the 5 nucleophilic attack of water on the phosphonium moiety in 6 intermediate I or steric repulsion between the o-position and 7 the β -position during the migration process in intermediate II or 8 III. We also attempted to use alkyl-substituted phosphines 9 under the present reaction conditions. When 10 monoalkyldiphenylphosphines such as MePPh₂ (1n) and n-11 PrPPh₂ (10) were employed under the optimal conditions, the 12 aryl group was preferentially rearranged to afford the 13 corresponding products 3na and 3oa, which have two chiral 14 centers on the phosphorus and carbon atoms, in 88% and 90% 15 yields, respectively, as mixtures of diastereomers. These results 16 differ from those of the Wittig reaction product via cleavage of 17 the C(alkyl)-P bond. The structures of products 3ba and 3na 18 19 were identified by X-ray crystallographic analysis.

Next, we examined the use of various activated alkynes 20 (Scheme 3). Thus, reactions involving a series of propiolate 21 esters 2b-f having methyl, benzyl, bromoethyl-, allyl-, and 22 23 phenyl groups were conducted in the rearrangement reaction to form the corresponding products **3ab-af** in good yields (76-24 97%). Instead of propiolate esters, propiolamides can also be 25 utilized as activated alkynes. In particular, amides 2g and 2h 26 afforded the corresponding products 3ag and 3ah in 60% and 27 90% yields, respectively. Further, when chiral propiolate ester 28 2i bearing a menthyl group was used, the reaction proceeded 29 to give 3ai in 95% yield as a mixture of diastereomers (53:47 30 diastereomeric ratio (dr)). Finally, under these reaction 31 conditions, internal alkynes such as ethyl 3-phenylpropiolate 32 and dimethyl but-2-ynedioate were unsuitable for the creation 33 of a chiral quaternary carbon center under our optimized 34 reaction conditions. 35

Scheme 3. Substrate scope for alkynes 2. dr = diastereomeric ratio.



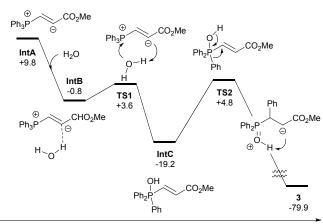
Computational studies of the reaction mechanism

To verify the reaction pathway in our Michael addition/aryl migration reaction, density functional theory (DFT) calculations

were performed using model structures, namely methyl propiolate and triphenylphosphine (Scheme 4). After conjugate addition of the phosphine to the propiolate ester to form **IntA**, complexation with a water molecule forms **IntB**. Subsequently, the protonation of the α -carbon *via* **TS1** is immediately followed by the addition of a hydroxy group to the phosphonium moiety to form **IntC**. Finally, 1,2-rearrangement of the phenyl group through C(aryl)-P bond cleavage *via* **TS2** and subsequent intramolecular proton migration from the phosphorous oxygen to the α -carbon would provide product **3**. Therefore, the present reaction took place through reaction *path a* shown in Scheme 1C.³⁸

Scheme 4. Calculated energy diagram. The Gibbs free energies (kcal/mol) of intermediates and transition states are shown relative to the sum of the free energies of the starting materials (1, 2, and H₂O). All calculations were performed at B3LYP/6-31G(d) level of theory in the gas phase.





Reaction coordinate

As control experiments, allenic ester 4 and vinyl ketone derivatives 5, which are also activated Michael acceptors, were employed instead of propiolate esters 2 (Scheme 5A). In both cases, the corresponding rearrangement products were not obtained, probably owing to the difficulty of rearrangement of the phenyl group in each intermediate. Thus, the intermediate derived from PPh₃ and allenic ester 4 suffers from the steric hindrance of the methyl group at the β -position of the carbonyl, and the intermediate derived from PPh3 and vinyl ketone derivatives 5 do not include a Michael acceptor moiety. The reaction of ethynylbenzene (6) as a non-activated alkene under the optimized conditions afford no desired product at all. When deuterium oxide or O-isotopic labelling water was used instead of water, the scrambling of hydrogen and deuterium at the α and β -positions and the scrambling ¹⁶O and ¹⁸O on the phosphine atom were observed (Scheme 5B). This result indicates that the exchange of hydrogen from the terminal alkyne with deuterium occurs rapidly during the reaction.

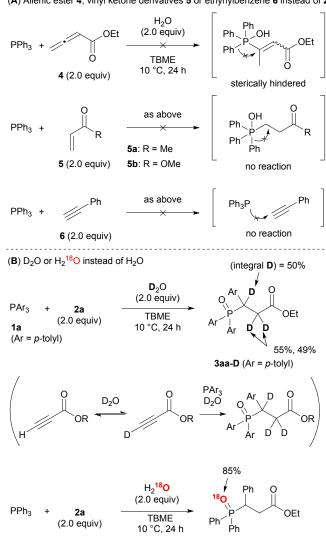
Journal Name

ARTICLE

1

Scheme 5. (A) Control and (B) D₂O or H₂¹⁸O experiments.

(A) Allenic ester 4, vinyl ketone derivatives 5 or ethynylbenzene 6 instead of 2



Conclusions

In conclusion, we investigated the scope and mechanism of the C(aryl)-P bond cleavage reaction of arylphosphines with activated alkynes in the presence of water. The C(aryl)-P bond cleavage proceeded under metal-free and mild reaction conditions with high functional group tolerance. The computational study supported the rapid formation of a hydroxy- λ^5 -phosphane intermediate, enabling 1,2-aryl migration through smooth C(aryl)-P bond cleavage. The investigation of these catalytic and enantioselective rearrangements is ongoing in our laboratory.

Author Contributions

M. S., S. T., and H. S. designed the study and managed manuscript preparation. M. S., M. S. H. S., and T. F. performed the experiments. K. K. investigated the reaction mechanism using DFT calculations and assisted with manuscript preparation.

Conflicts of interest

There are no conflicts to declare.

Acknowledgements

This study was funded by grants from JSPS KAKENHI Early-Career Scientists (No. JP20K15281), the Promotion of Joint International Research (Fostering Joint International Research(B) (No. JP18KK0154), The Ministry of Education, Culture, Sports, Science, and Technology (MEXT), and the Japan Society for the Promotion of Science (JSPS), JST CREST (No. JPMJCR20R1), Daiichi Sankyo Foundation of Life Science, Hoansha Foundation, the Iwatani Naoji Foundation, the NOVARTIS Foundation (Japan) for the Promotion of Science, and AIRC-Grant 2021. The DFT calculations were performed at the Research Center for Computational Science, Okazaki, Japan. We acknowledge the technical staff of the Comprehensive Analysis Center of SANKEN, Osaka University (Japan).

Notes and references

⁺For selected reviews, see references 1–7.

[‡]For selected reports, see references 8–15.

[§]Tebby and Richards found a similar C–P bond cleavage reaction, but the scope and mechanism of the reaction had remained unclear until now. For further information, see reference 32.

- P. Shieh, M. R. Hill, W. Zhang, S. L. Kristufek and J. A. Johnson, 1 Clip chemistry: Diverse (bio)(macro)molecular and material function through breaking covalent bonds, Chem. Rev., 2021, 121, 7059-7121.
- 2 P. Sivaguru, Z. Wang, G. Zanoni and X. Bi, Cleavage of carboncarbon bonds by radical reactions, Chem. Soc. Rev., 2019, 48, 2615-2656.
- 3 G. Fumagalli, S. Stanton and J. F. Bower, Recent methodologies that exploit C-C single-bond cleavage of strained ring systems by transition metal complexes, Chem. Rev., 2017, 117, 9404–9432.
- 4 L. Souillart and N. Cramer, Catalytic C–C bond activations via oxidative addition to transition metals, Chem. Rev., 2015, 115, 9410-9464.
- 5 K. Ouyang, W. Hao, W. X. Zhang and Z. Xi, Transition-metalcatalyzed cleavage of C-N single bonds, Chem. Rev., 2015, 115, 12045-12090.
- J. Cornella, C. Zarate and R. Martin, Metal-catalyzed activation 6 of ethers via C-O bond cleavage: a new strategy for molecular diversity, Chem. Soc. Rev., 2014, 43, 8081-8097.
- 7 T. Y. Luh, M. K. Leung and K. T. Wong, Transition metalcatalyzed activation of aliphatic C-X bonds in carbon-carbon bond formation, Chem. Rev., 2000, 100, 3187-3204.
- 8 K. Wei, K. Luo, F. Liu, L. Wu and L. Z. Wu, Visible-light-driven selective alkenyl C-P bond cleavage of allenylphosphine oxides, Org. Lett., 2019, 21, 1994-1998.
- 9 T. Liu, J. Zhu, X. Sun, L. Cheng and L. Wu, I₂/TBHP mediated divergent C(sp²)-P cleavage of allenylphosphine oxides: Substituent-controlled regioselectivity, Adv. Synth. Catal., 2019, **361**, 3532–3537.
- 10 J. Dogan, J. B. Schulte, G. F. Swiegers and S. B. Wild, Mechanism of phosphorus-carbon bond cleavage by lithium in tertiary phosphines. An optimized synthesis of 1,2bis(phenylphosphino)ethane, J. Org. Chem., 2000, 65, 951-957.
- 11 H. Fujimoto, M. Kusano, T. Kodama and M. Tobisu, Cyclization of bisphosphines to phosphacycles via the cleavage of two

59 60 1 2

3

4

5

6

7

8

9

10

11

12

13

14

15

16

17

18

19

20

21

22

23

24

25

26

27

28

29

30

31

32

33

34

35

36

37

38

39

40

41

42

43

44

45

46

47

48

49

50

51

52

53

54

55

56

57

58 59 60 Journal Name

carbon-phosphorus bonds by nickel catalysis, *Org. Lett.*, 2019, **21**, 4177–4181.

- 12 H. Fujimoto, M. Kusano, T. Kodama and M. Tobisu, Threecomponent coupling of acyl fluorides, silyl enol ethers, and alkynes by P(III)/P(V) catalysis, J. Am. Chem. Soc., 2021, 143, 18394–18399.
- X. Zhang, K. G. Nottingham, C. Patel, J. V. Alegre-Requena, J. N. Levy, R. S. Paton and A. McNally, Phosphorusmediated sp²-sp³ couplings for C–H fluoroalkylation of azines, *Nature*, 2021, **594**, 217–222.
- 14 H. Fujimoto, T. Kodama, M. Yamanaka and M. Tobisu, Phosphine-catalyzed intermolecular acylfluorination of alkynes via a P(V) intermediate, J. Am. Chem. Soc., 2020, 142, 17323–17328.
- 15 M. C. Hilton, X. Zhang, B. T. Boyle, J. V. Alegre-Requena, R. S. Paton and A. McNally, Heterobiaryl synthesis by contractive C–C coupling via P(V) intermediates, *Science*, 2018, **362**, 799– 804.
- 16 S. Demkowicz, J. Rachon, M. Daśko and W. Kozak, Selected organophosphorus compounds with biological activity. Applications in medicine, *RSC Adv.*, 2016, 6, 7101–7112.
- 17 D. W. Allen, Phosphine oxides and related chalcogenides, in *Organophosphorus Chemistry*, eds. D. W. Allen and B. J. Walker, Royal Society of Chemistry, 2007, vol. 24, pp. 1–48.
- 18 Y. M. Li, F. Y. Kwong, W. Y. Yu and A. S. C. Chan, Recent advances in developing new axially chiral phosphine ligands for asymmetric catalysis, *Coord. Chem. Rev.*, 2007, **251**, 2119– 2144.
 - 19 H. Guo, Y. C. Fan, Z. Sun, Y. Wu and O. Kwon, Phosphine organocatalysis, *Chem. Rev.*, 2018, **118**, 10049–10293.
 - 20 Y. Takeda and S. Minakata, Aromatic-fused diketophosphanylcore organic functional materials: phosphorus mimics of imides or beyond?, Org. Biomol. Chem., 2019, 17, 7807–7821.
- 21 P. A. Byrne and D. G. Gilheany, The modern interpretation of the Wittig reaction mechanism, *Chem. Soc. Rev.*, 2013, **42**, 6670– 6696.
- 22 M. Kondo, H. D. P. Wathsala, M. Sako, Y. Hanatani, K. Ishikawa, S. Hara, T. Takaai, T. Washio, S. Takizawa and H. Sasai, Exploration of flow reaction conditions using machine-learning for enantioselective organocatalyzed Rauhut–Currier and [3+2] annulation sequence, *Chem. Commun.*, 2020, **56**, 1259–1262.
- 23 S. Takizawa, Organocatalytic synthesis of highly functionalized heterocycles by enantioselective aza-Morita–Baylis–Hillmantype domino reactions, *Chem. Pharm. Bull.*, 2020, **68**, 299– 315.
- 24 J. M. Mörsdorf, H. Wadepohl and J. Ballmann, A tautomeric λ^3/λ^5 -phosphane pair and its ambiphilic reactivity, *Inorg. Chem.*, 2019, **58**, 3502–3508.
- 25 L. Hong, W. Sun, C. Liu, D. Zhao and R. Wang, Enantioselective construction of allylic phosphine oxides through substitution of Morita–Baylis–Hillman carbonates with phosphine oxides, *Chem. Commun.*, 2010, **46**, 2856–2858.
- 26 M. Hatano, T. Horibe and K. Ishihara, Chiral magnesium(II) binaphtholates as cooperative Brønsted/Lewis acid–base catalysts for the highly enantioselective addition of phosphorus nucleophiles to α , β -unsaturated esters and ketones, *Angew. Chem. Int. Ed.*, 2013, **52**, 4549–4553.
- 27 L. Hou, J. Kikuchi, H. Ye, M. Bao and M. Terada, Chiral phosphoric acid-catalyzed enantioselective phospha-Michaeltype addition reaction of diarylphosphine oxides with alkenyl benzimidazoles, J. Org. Chem., 2020, 85, 14802–14809.
- 28 H. J. Bestmann, C. Riemer and R. Dötzer, Phosphine alkylenes,
 50. On the structure of 2,2,2-triphenyl-1,2λ⁵ oxaphospholanes, *Chem. Ber.*, 1992, **125**, 225–229.
- 29 K. Kishi, S. Takizawa and H. Sasai, Phosphine-catalyzed dual umpolung domino Michael reaction: Facile synthesis of

hydroindole- and hydrobenzofuran-2-carboxylates, ACS Catal., 2018, **8**, 5228–5232.

- 30 M. Carboni, J. M. Gomis, O. Loreau and F. Taran, Synthesis of thiohydantoins by phosphine-catalyzed reaction of thioureas with arylpropiolates, *Synthesis*, 2008, 417–424.
- 31 P. D. Boatman, J. Urban, M. Nguyen, M. Qabar and M. Kahn, High-throughput synthesis and optimization of thrombin inhibitors via urazole α-addition and Michael addition, *Bioorganic Med. Chem. Lett.*, 2003, **13**, 1445–1449.
- 32 C. Lu and X. Lu, Tandem reactions to construct heterocycles via phosphine-catalyzed umpolung addition and intramolecular conjugate addition, Org. Lett., 2002, **4**, 4677– 4679.
- 33 B. M. Trost and G. R. Dake, Nucleophilic α-addition to alkynoates. A synthesis of dehydroamino acids, J. Am. Chem. Soc., 1997, 119, 7595–7596.
- 34 I. F. Wilson and J. C. Tebby, Reactions of phosphines with acetylenes. Part XVI. Formation of β-alkoxyphosphonium ylides and vinyl ethers *via* methanolysis of vinylphosphonium salts, *J. Chem. Soc. Perkin Trans.* 1, 1972, 2830–2834.
- 35 E. M. Richards and J. C. Tebby, Ring expansion of 9-substituted 9phosphafluorenes to 9,10-dihydro-9-phosphaphenanthrene 9oxides, *Chem. Commun.*, 1967, 957–958.
- 36 While in cationic intermediates, electron-rich aryl groups are prone to migrate, the migration of electron-deficient aryl groups is known to be favor in anionic intermediates, see: C. M. Holden, M. F. Greaney, Modern aspects of the smiles rearrangement, *Chem. Eur. J.*, 2017, **23**, 8992–9008.
- 37 Due to the unavailability of triarylphosphines having both electron-rich and electron-deficient aryl groups, DFT calculation of the rearrangement of $(p-\text{MeO-C}_6\text{H}_4)P(p-\text{Cl-C}_6\text{H}_4)_2$ has been performed. The DFT calculation suggests that the rearrangement of the *p*-Cl-C₆H₄ group could prefer to proceed because of its 2.9 kcal/mol advantage [B3LYP/6-31G(d) level of theory in the gas phase].
- 38 During our DFT study, any key intermediate through *path b* (the umpolung-type Michael addition of water to the phosphonium intermediate, Scheme 1c) could not be found.