







# An Indium-based microporous metal-organic framework with unique three-way rod-shaped secondary building units for efficient methane and hydrogen storage

| Journal:                         | Inorganic Chemistry Frontiers   |
|----------------------------------|---|
| Manuscript ID                    | QI-RES-09-2022-001956.R1  |
| Article Type:                    | Research Article  |
| Date Submitted by the<br>Author: | 19-Oct-2022   |
| Complete List of Authors:        | Cui, Hui; Argonne National Laboratory<br>Ye, Yingxiang; Fujian Normal University, College of Material Science and<br>Engineering<br>Lin, Rui-Biao; Sun Yat-Sen University, School of Chemistry; The<br>University of Texas at San Antonio, Department of Chemistry<br>Shi, Yanshu; UTSA, Chemistry<br>ALOthman, Zeid; King Saud University, Chemistry<br>Alduhaish, Osamah; King Saud University, Chemistry<br>Wang, Bin; University of North Texas<br>Zhang, Jian; Lawrence Berkeley National Laboratory,<br>Chen, Banglin; The University of Texas at San Antonio, Department of<br>Chemistry |
|                                  |   |



# COMMUNICATION

Received 00th January 20xx, Accepted 00th January 20xx

DOI: 10.1039/x0xx00000x

# An Indium-based microporous metal-organic framework with unique three-way rod-shaped secondary building units for efficient methane and hydrogen storage

Hui Cui,<sup>†ab</sup> Yingxiang Ye,<sup>†c</sup> Ruibiao Lin,<sup>d</sup> Yanshu Shi,<sup>a</sup> Zeid A. Alothman,<sup>e</sup> Osamah Alduhaish,<sup>e</sup> Bin Wang,<sup>\*c</sup> Jian Zhang,<sup>f</sup> and Banglin Chen<sup>\*a</sup>

A novel microporous indium-based MOF material with unique 3way rod-shaped secondary building units (SBUs), UTSA-22, was reported and exhibited high methane (CH<sub>4</sub>) and hydrogen (H<sub>2</sub>) storage. At 298 K and 65 bar, the total CH<sub>4</sub> volumetric uptake for UTSA-22 is 174 cm<sup>3</sup>(STP)/cm<sup>3</sup>. Moreover, UTSA-22 shows a high CH<sub>4</sub> working capacity of 146 cm<sup>3</sup>(STP)/cm<sup>3</sup> in the pressure range of 5-65 bar at 298 K. In addition, UTSA-22 shows a high H<sub>2</sub> gravimetric storage capacity (1.2 wt%) at 298 K and 100 bar.

As a primary greenhouse gas, carbon dioxide was released globally to reach a record high as fossil fuel demand is growing tremendously. Methane (CH<sub>4</sub>), a primary component in natural gas, is considered a potential alternative to liquid fossil fuels since it is clean, abundant, and renewable on earth.<sup>1</sup> However, the low energy densities have limited its practical applications. In this regard, to utilize methane as a transportation fuel, a suitable adsorbent with high CH<sub>4</sub> storage capacity at low pressures will be desired (When methane was used as a transportation fuel storing by an adsorbent).<sup>2</sup> Therefore, significant interest is attracted by adsorbed natural gas systems in overcoming these problems, Including filling the tank with porous material for storing high-density methane at moderate pressure. According to the guideline of the department of energy (DOE) in the U.S.,<sup>3</sup> the ambitious target of the volumetric and gravimetric storage capacities for CH<sub>4</sub> storage are up to 350 cm<sup>3</sup>(STP)/cm<sup>3</sup> and 0.5 g/g, respectively, at room temperature (R.T.) for the next generation of clean energy automobiles considering the ignored loss of the packing adsorbent. Thus, comprehensive research efforts are devoted to developing novel adsorbent materials with high CH<sub>4</sub> storage capacity to achieve the challenging storage goals.<sup>4, 5</sup>

Featuring high Brunauer-Emmett-Teller (BET) surface areas, tunable pore functions, metal-organic frameworks (MOFs) are emerging as a new generation of crystalline materials, which outperform the conventionally used activated carbon, zeolites, and silica gels in a multitude of different physio-chemical aspects.<sup>6-15</sup> A large number of MOFs has been demonstrated to be promising for CH<sub>4</sub> storage, considering both the volumetric and gravimetric CH<sub>4</sub> uptakes and storages.<sup>16-24</sup> It is worth noting that the CH4 volumetric working capacity (also known as deliverable capacity) is considered to be a much more important parameter to assess the performance of these absorptive materials for practical applications due to the limited gas tanks in the vehicles, which reflects the actual driving range by natural gas.<sup>25-27</sup> At present, to achieve high working capacity, maximizing the amount of methane stored at high pressure and minimizing the methane storage at low pressure (around 5 bar) is necessary.<sup>28-30</sup> Several strategies have been proven to improve CH<sub>4</sub> working capacity, such as optimizing the pore structure, tuning the framework's flexibility, and incorporating strong binding sites.<sup>31-35</sup> But it is still challenged to optimize the pore structure with appropriate CH<sub>4</sub> binding affinity for balancing the trade-off of methane adsorption between the low and high pressure, therefore to obtain superior volumetric working capacity.<sup>36-39</sup>

Herein, a three-dimensional microporous metal-organic framework [In<sub>5</sub>(TTETA)<sub>11/3</sub>(OH)<sub>4</sub>(H<sub>2</sub>O)·30H<sub>2</sub>O·19DMF] (**UTSA-22**, H<sub>3</sub>TTETA = 4,4',4''-((2,4,6-trimethylbenzene-1,3,5-triyl)tris(ethyne-2,1-diyl)) tribenzoic acid) with unique 3-way rod-shaped SBUs was synthesized under solvothermal conditions. It was found that the activated **UTSA-22** shows a

<sup>&</sup>lt;sup>a.</sup> Department of Chemistry, University of Texas at San Antonio, One UTSA Circle, San Antonio, Texas, 78249-0698 USA.

<sup>&</sup>lt;sup>b.</sup> Physics Division, Argonne National Laboratory, Lemont, IL 60439, USA.

<sup>&</sup>lt;sup>c</sup> Department of Chemistry, University of North Texas, Denton, TX 76201, USA

<sup>&</sup>lt;sup>d.</sup> MOE Key Laboratory of Bioinorganic and Synthetic Chemistry, School of Chemistry, Sun Yat-Sen University, Guangzhou, 510006 P. R. China.

e. Chemistry Department, College of Science, King Saud University, Riyadh 11451, Saudi Arabia.

<sup>&</sup>lt;sup>f.</sup> Molecular Foundry, Lawrence Berkeley National Laboratory, Berkeley, California 94720, United States.

<sup>&</sup>lt;sup>+</sup> These authors contributed equally to this work.

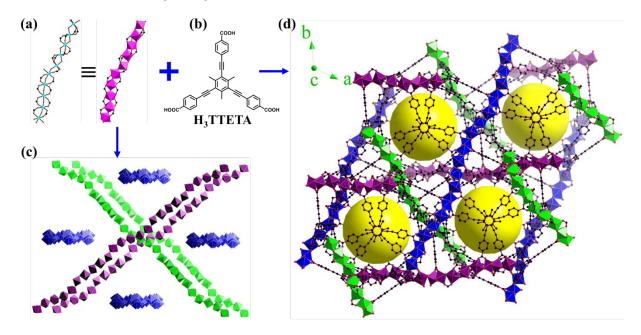
Electronic Supplementary Information (ESI) available: [details of any supplementary information available should be included here]. See DOI: 10.1039/x0xx00000x

# Page 2 of 6

### COMMUNICATION

Journal Name

high methane uptake of 174 cm<sup>3</sup>(STP)/cm<sup>3</sup> at 298 K and 65 bar, which is higher than those of DUT-4 (164 cm<sup>3</sup>(STP)/cm<sup>3</sup>),<sup>3</sup> Fe-NDC (160 cm<sup>3</sup>(STP)/cm<sup>3</sup>)<sup>40</sup> and VNU-22 (155 cm<sup>3</sup>(STP)/cm<sup>3</sup>).<sup>40</sup> Moreover, the value is comparable to some of the top performance materials considering the significant low surface area of **UTSA-22** (2173 m<sup>2</sup>/g<sup>1</sup>), such as MOF-205 (183 cm<sup>3</sup>(STP)/cm<sup>3</sup>),<sup>41</sup> FJI-H23 (179 cm<sup>3</sup>(STP)/cm<sup>3</sup>),<sup>42</sup> and BUT-22 (182 cm<sup>3</sup>(STP)/cm<sup>3</sup>).<sup>16</sup> Additionally, H<sub>2</sub> storage capacity of **UTSA-22** can reach 1.2 wt% (8.45 g/L) at 100 bar and 298 K.



**Figure 1.** (a) infinite 1D rod-shaped SBU, (b) Structural formula of the ligand, H<sub>3</sub>TTETA, (c) the packing of the SBUs, and (d) the three-dimensional framework structure of **UTSA-22** viewed along the crystallographic c-axle (color code: In, turquoise; C, black; O, red; octahedral geometry constituted by In and O; hydrogen atoms are not shown for clarity)

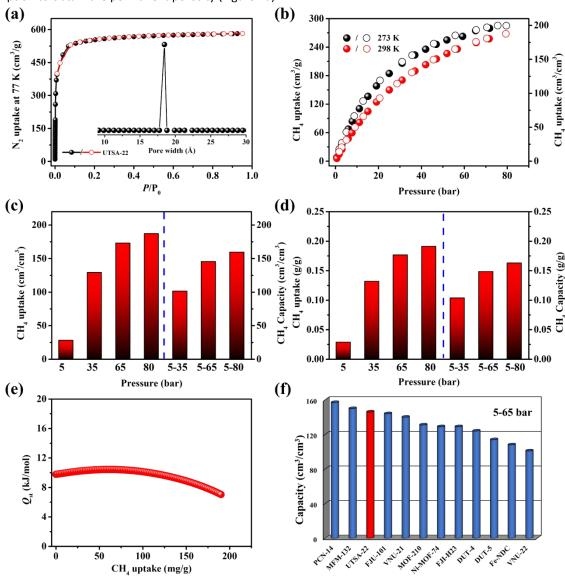
Solvothermal reactions of H<sub>3</sub>TTETA with In(NO<sub>3</sub>)<sub>3</sub>·6H<sub>2</sub>O and nitric acid yielded single crystals of UTSA-22. Single-crystal X-ray diffraction analysis displayed that UTSA-22 crystallizes in the trigonal system, space group R-3c. Three independent In<sup>3+</sup> atoms, 11/6 TTETA<sup>3-</sup> ligands, and one  $\mu_2$ -OH<sup>-</sup> group were observed in the asymmetric unit of UTSA-22. Both In<sup>3+</sup> atoms are coordinated with four carboxylate O atoms coming from four different TTETA<sup>3-</sup> ligands in the equatorial positions and two  $\mu_2$ -OH<sup>-</sup> groups in the apical positions. The lengths of In-O and In-OH are in the range of 2.050(4)-2.209(6) and 2.026(6)-2.094(6) Å, respectively (Table S2). For the TTETA<sup>3-</sup> ligand, two carboxyl groups coordinate with two adjacent In<sup>3+</sup> atoms in bimonodentate coordination, and the remaining carboxyl group coordinates with the In<sup>3+</sup> atom in a monodentate mode (Figure 1). The uncoordinated carboxylate O atom (O12) can form hydrogen bonding interactions with a  $\mu_2$ -OH<sup>-</sup> (O2, the distance is 2.6 Å, Figure S1). The connection of  $In^{3+}$  atoms with carboxylate and  $\mu_2$ -OH<sup>-</sup> groups in order of "In1-In2-In3-In2-In1" results in an infinite rod-shaped secondary building unit (SBUs). The SBUs are bridged by TTETA<sup>3-</sup> ligands making a threedimensional structure with one type of double-wall disordered octahedral cage (Figure S2). The diameter of the octahedral cage is about 18 Å. In addition, two types of pore walls with a thickness of 3.6 and 7.7 Å, respectively, are observed in UTSA-22 (Figure S3). Interestingly, the 1D chains in UTSA-22 are arranged in a three-way model, which differs from the commonly observed one-way or two-way models (Figure 1).43<sup>46</sup> Similar SBUs have been reported in a recently published work.<sup>47</sup> It should be pointed out that, while preparing this manuscript, the single crystal structure of **UTSA-22** was reported by Li and co-workers, and this MOF was used for the detection of selective antibiotics in water.<sup>48</sup> The total potential solvent accessible void volume of the framework is 65% of the whole structure as estimated by *PLATON*.<sup>49</sup>

The phase purity of **UTSA-22** was examined by powder X-ray diffraction (PXRD) measurement (Figure S5). The PXRD peaks of the as-synthesized sample match those simulated ones coming from the single-crystal data, proving the high phase purity of UTSA-22. The crystal structure remains intact after activation. In the thermogravimetric analysis (TGA) spectrum, two steps of weight loss were clearly observed: one is in the temperature range of 21-69 °C with a weight loss of 12%, and the other one is in the temperature range of 69-137 °C with a weight loss of 30% (Figure S6). Considering that in the synthesis of UTSA-22, only water, DMF, and HNO<sub>3</sub> (10  $\mu$ L, 16 M) are used, and the trace HNO<sub>3</sub> will decompose to NO<sub>2</sub> under high temperature. Thus, it is believed that the two steps of weight loss belong to that of water and DMF in the pores of UTSA-22, respectively. The calculated amount of water and DMF molecules in the pores of UTSA-22 are 30 and 19, respectively, which is reasonable considering the large cell parameters (a = b =51.504(3) Å, c = 50.096(4);  $\alpha = \beta = 90^{\circ}$ ,  $\gamma = 120^{\circ}$ ; v = 115083(17)Å<sup>3</sup>) of the host framework. The framework of **UTSA-22** is stable to up to ~400 °C, followed by its decomposition (Figure S6).

Besides, in the FT-IR spectra, a slight red shift of the

Journal Name

characteristic peaks belonging to the carbonyl group in **UTSA-22** was observed compared with those of the H<sub>3</sub>TTETA ligand, demonstrating the coordination between the carboxylate groups and metals (Figure S7). At 77 K, **UTSA-22** was examined by N<sub>2</sub> adsorption to obtain the permanent porosity (Figure 2a). Saturated N<sub>2</sub> uptake for **UTSA-22** is 581 cm<sup>3</sup>(STP)/g<sup>1</sup>, corresponding to 2173 m<sup>2</sup>/g as BET surface area (Figure S8-S9). Therefore, the experimental total pore volume of UTSA-22 is 0.90 cm<sup>3</sup>/g, which is close to the theoretical one of 0.93 cm<sup>3</sup>/g by *PLATON* calculation.



**Figure 2.** (a) N<sub>2</sub> adsorption/desorption isotherms of **UTSA-22** at 77K; (b) CH<sub>4</sub> isotherms at 273 and 298 K for UTSA-22 up to 80 bar . Solid symbols: adsorption; open symbols: desorption; (c) volumetric and (d) gravimetric CH<sub>4</sub> uptake (at 5, 35, 65, and 80 bar, respectively)/working capacities (in the pressure range of 35-5, 65-5, and 80-5 bar, respectively) of **UTSA-22** at 298 K; (e)  $Q_{st}$  of CH<sub>4</sub> for **UTSA-22** by using the virial method; and (f) Comparison of the volumetric CH<sub>4</sub> working capacities (5-65 bar) of **UTSA-22** with some benchmark MOF materials.

The CH<sub>4</sub> storage capacity of **UTSA-22** was explored in the beginning accordingly. At 273 and 298 K, CH<sub>4</sub> adsorption isotherms were measured from 0 to 80 bar, respectively. As shown in Figure 2b, at 35 bar and 298 K, the total gravimetric CH<sub>4</sub> uptake of **UTSA-22** is 183 cm<sup>3</sup>(STP)/g, exceeding the DOE's previous goal (180 cm<sup>3</sup>(STP)/g), without regard to the packing density loss. At 65 and 80 bar, the total gravimetric CH<sub>4</sub> uptake of **UTSA-22** is 249 and 268 cm<sup>3</sup>(STP)/g at 298 K, which corresponds to 0.179 and 0.192 g/g, respectively, which is much

higher than some benchmark MOFs such as Ni-MOF-74 (210 (223) cm<sup>3</sup>(STP)/g),<sup>50</sup> VNU-22 (132 (140) cm<sup>3</sup>(STP)/g),<sup>40</sup> and Cutbo-MOF-5 (208 (225) cm<sup>3</sup>(STP)/g)<sup>50</sup> under identical conditions (Table S3). In addition, at 80 bar and 298 K, the volumetric CH<sub>4</sub> uptake is 188 cm<sup>3</sup>(STP)/cm<sup>3</sup>, comparable to the ones of VNU-21 (194 cm<sup>3</sup>(STP)/cm<sup>3</sup>),<sup>40</sup> BUT-22 (202 cm<sup>3</sup>(STP)/cm<sup>3</sup>),<sup>16</sup> and MFM-132 (213 cm<sup>3</sup>(STP)/cm<sup>3</sup>).<sup>34</sup>

The working capacity is another important factor that needs to be considered while assessing porous materials for practical

#### COMMUNICATION

methane storage. The working capacity is the difference in total adsorption from 5 to 80 (or 65) bar. As shown in Table S3, at 298 K, the CH<sub>4</sub> volumetric working capacity (65-5 bar) for UTSA-22 is 146 cm<sup>3</sup>(STP)/cm<sup>3</sup>, which is comparable or higher than those widely explored MOFs like Ni-MOF-74 (129 cm<sup>3</sup>(STP)/cm<sup>3</sup>),<sup>50</sup> FJU-101 (144 cm<sup>3</sup>(STP)/cm<sup>3</sup>),<sup>17</sup> DUT-4 (124 cm<sup>3</sup>(STP)/cm<sup>3</sup>),<sup>3</sup> and VNU-22 (101 cm<sup>3</sup>(STP)/cm<sup>3</sup>).<sup>40</sup> When the temperature is down to 273 K, the CH<sub>4</sub> volumetric working capacity (65-5 bar) increases to 157 cm<sup>3</sup>(STP)/cm<sup>3</sup>, higher than some well-known microporous MOFs such as NiMOF-74 (106 cm<sup>3</sup>(STP)/cm<sup>3</sup>),<sup>51</sup> ZJU-70 (134 cm<sup>3</sup>(STP)/cm<sup>3</sup>),<sup>52</sup> MOF-505 (112 cm<sup>3</sup>(STP)/cm<sup>3</sup>),<sup>53</sup> and PCN-14 (153 cm<sup>3</sup>(STP)/cm<sup>3</sup>).<sup>51</sup> Additionally, the adsorption enthalpy (Q<sub>st</sub>) of UTSA-22 is 9.8 kJ/mol (figure 2e), which is lower than most reported MOFs (Table S3). Such low adsorption enthalpy involving the host-guest interactions is significantly important when the CH<sub>4</sub> gas is released from the gas tank.

The H<sub>2</sub> isotherms of **UTSA-22** were collected up to 100 bar at 273 and 298 K. As shown in Figure 3, the gravimetric H<sub>2</sub> of **UTSA-22** at 298 K and 100 bar is 1.2 wt%, which is higher than most reported MOFs such as Co<sub>2</sub>(BDC)<sub>2</sub>(dabco) (0.32 wt%),<sup>54</sup> Cu<sub>2</sub>(BDC)<sub>2</sub>(dabco) (0.42 wt%),<sup>54</sup> JUC-48 (1.1 wt%),<sup>55</sup> Mg<sub>2</sub>(dobdc) (0.8 wt%),<sup>56</sup> and Cu(peip) (0.46 wt%)<sup>57</sup> under identical conditions. Besides, **UTSA-22** shows a remarkable high H<sub>2</sub> volumetric uptake of 8.45 g/L at 298 K and 100 bar, which is higher than some famous MOFs such as NU-1501-AI (8.40 g/L),<sup>58</sup> and Mg<sub>2</sub>(dobdc) (7.50 g/L).<sup>56</sup> Q<sub>st</sub> of H<sub>2</sub> for **UTSA-22** is 12.3 kJ/mol at zero based on the isotherms obtained at 298 and 273 K (Figure S12).

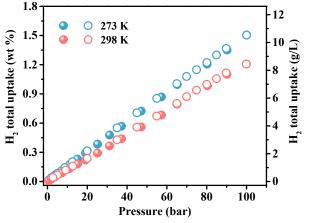


Figure 3. High-pressure hydrogen adsorption isotherm for UTSA-22 at 273 and 298 K.

### Conclusions

A novel microporous In-based MOF with unique three-way rod-shaped SBUs, named **UTSA-22**, has been designed and synthesized for efficient CH<sub>4</sub> and H<sub>2</sub> storage. Featuring cagetype structures, **UTSA-22** has a moderate BET surface area of 2173 m<sup>2</sup>/g<sup>1</sup> and is stable up to 400 °C. **UTSA-22** shows a high CH<sub>4</sub> gravimetric storage capacity of 268 cm<sup>3</sup>(STP)/g (0.192 g/g) at 80 bar and 298 K. The CH<sub>4</sub> volumetric delivery capacity (65-5 bar) for **UTSA-22** is 146 cm<sup>3</sup>(STP)/cm<sup>3</sup> at 298 K, comparable to or higher than some benchmark MOF materials. Furthermore, the H<sub>2</sub> gravimetric uptake is 1.2 wt% for **UTSA-22** at 273 K and

100 bar. Therefore **UTSA-22** can be potentially used in the  $CH_4$  and  $H_2$  storage applications.

### Conflicts of interest

There are no conflicts to declare.

## Acknowledgements

This work was supported by Welch Foundation (AX-1730). The authors extend their appreciation to the Deputyship for Research & Innovation, Ministry of Education, in Saudi Arabia for funding this research work through Project number (DRI-KSU-572). R.-B. L. wants to thank the support from NSFC (22101307). X-ray diffraction studies at the Molecular Foundry and Advanced Light Source was supported by the Office of Science, Office of Basic Energy Sciences, of the U.S. Department of Energy (DE-AC02-05CH11231). The authors would like to express their sincere appreciation to Dr. Kaijun Lu from the Marine Science Institute at the University of Texas at Austin for assistance with the thermogravimetric analysis.

#### References

5.

6.

7.

8.

9.

- J. Jiang, H. Furukawa, Y.-B. Zhang and O. M. Yaghi, High Methane Storage Working Capacity in Metal–Organic Frameworks with Acrylate Links, *J. Am. Chem. Soc.*, 2016, 138, 10244-10251.
- T. A. Makal, J.-R. Li, W. Lu and H.-C. Zhou, Methane storage in advanced porous materials, *Chem. Soc. Rev.*, 2012, 41, 7761-7779.
- Y. He, W. Zhou, G. Qian and B. Chen, Methane storage in metal–organic frameworks, *Chem. Soc. Rev.*, 2014, 43, 5657-5678.
- Z. Chen, M. R. Mian, S.-J. Lee, H. Chen, X. Zhang, K. O. Kirlikovali, S. Shulda, P. Melix, A. S. Rosen, P. A. Parilla, T. Gennett, R. Q. Snurr, T. Islamoglu, T. Yildirim and O. K. Farha, Fine-Tuning a Robust Metal–Organic Framework toward Enhanced Clean Energy Gas Storage, J. Am. Chem. Soc., 2021, 143, 18838-18843.
  - J. A. Mason, J. Oktawiec, M. K. Taylor, M. R. Hudson, J. Rodriguez, J. E. Bachman, M. I. Gonzalez, A. Cervellino, A. Guagliardi, C. M. Brown, P. L. Llewellyn, N. Masciocchi and J. R. Long, Methane storage in flexible metal–organic frameworks with intrinsic thermal management, *Nature*, 2015, **527**, 357-361.
  - H. Cui, Y. Ye, T. Liu, Z. A. Alothman, O. Alduhaish, R.-B. Lin and B. Chen, Isoreticular Microporous Metal–Organic Frameworks for Carbon Dioxide Capture, *Inorg. Chem.*, 2020, **59**, 17143-17148.

H. Cui, Y. Xie, Y. Ye, Y. Shi, B. Liang and B. Chen, An Ultramicroporous Metal-Organic Framework with Record High Selectivity for Inverse CO<sub>2</sub>/C<sub>2</sub>H<sub>2</sub> Separation, *Bull. Chem. Soc. Jpn.*, 2021, **94**, 2698-2701.

- H. Cui, Y. Ye, H. Arman, Z. Li, A. Alsalme, R.-B. Lin and B. Chen, Microporous Copper Isophthalate Framework of mot Topology for C<sub>2</sub>H<sub>2</sub>/CO<sub>2</sub> Separation, *Cryst. Growth Des.*, 2019, **19**, 5829-5835.
- X. Zhang, R.-B. Lin, J. Wang, B. Wang, B. Liang, T. Yildirim, J. Zhang, W. Zhou and B. Chen, Optimization of the Pore

Journal Name

#### Journal Name

Structures of MOFs for Record High Hydrogen Volumetric Working Capacity, *Adv. Mater.*, 2020, **32**, 1907995.

- R.-B. Lin, S. Xiang, B. Li, Y. Cui, G. Qian, W. Zhou and B. Chen, Our journey of developing multifunctional metalorganic frameworks, *Coord. Chem. Rev.*, 2019, **384**, 21-36.
- W. Gong, H. Cui, Y. Xie, Y. Li, X. Tang, Y. Liu, Y. Cui and B. Chen, Efficient C<sub>2</sub>H<sub>2</sub>/CO<sub>2</sub> Separation in Ultramicroporous Metal–Organic Frameworks with Record C<sub>2</sub>H<sub>2</sub> Storage Density, J. Am. Chem. Soc., 2021, **143**, 14869-14876.
- Y. Xie, Y. Shi, H. Cui, R.-B. Lin and B. Chen, Efficient Separation of Propylene from Propane in an Ultramicroporous Cyanide-Based Compound with Open Metal Sites, *Small Struct.*, 2022, **3**, 2100125.
- Y. Shi, Y. Xie, H. Cui, Z. A. Alothman, O. Alduhaish, R.-B. Lin and B. Chen, An ultramicroporous metal–organic framework with dual functionalities for high sieving separation of CO<sub>2</sub> from CH<sub>4</sub> and N<sub>2</sub>, *Chem. Eng. J.*, 2022, 446, 137101.
- 14. D. Zhao, X. Wang, L. Yue, Y. He and B. Chen, Porous metal–organic frameworks for hydrogen storage, *Chem. Commun.*, 2022, **58**, 11059-11078.
- 15. D. Zhao, K. Yu, X. Han, Y. He and B. Chen, Recent progress on porous MOFs for process-efficient hydrocarbon separation, luminescent sensing, and information encryption, *Chem. Commun.*, 2022, **58**, 747-770.
- B. Wang, X. Zhang, H. Huang, Z. Zhang, T. Yildirim, W. Zhou, S. Xiang and B. Chen, A microporous aluminum-based metal-organic framework for high methane, hydrogen, and carbon dioxide storage, *Nano Res.*, 2021, 14, 507-511.
- Y. Ye, R.-B. Lin, H. Cui, A. Alsalme, W. Zhou, T. Yildirim, Z. Zhang, S. Xiang and B. Chen, A microporous metal–organic framework with naphthalene diimide groups for high methane storage, *Dalton Trans.*, 2020, **49**, 3658-3661.
- H.-X. Li, Z.-H. Zhang, H. Fang, D.-X. Xue and J. Bai, Synthesis, structure and high methane storage of pure D6R Yb(Y) nonanuclear cluster-based zeolite-like metal– organic frameworks, *J. Mater. Chem. A*, 2022, **10**, 14795-14798.
- D. Alezi, Y. Belmabkhout, M. Suyetin, P. M. Bhatt, Ł. J. Weseliński, V. Solovyeva, K. Adil, I. Spanopoulos, P. N. Trikalitis, A.-H. Emwas and M. Eddaoudi, MOF Crystal Chemistry Paving the Way to Gas Storage Needs: Aluminum-Based soc-MOF for CH<sub>4</sub>, O<sub>2</sub>, and CO<sub>2</sub> Storage, J. Am. Chem. Soc., 2015, **137**, 13308-13318.
- 20. C. Song, Y. Ling, Y. Feng, W. Zhou, T. Yildirim and Y. He, A NbO-type metal–organic framework exhibiting high deliverable capacity for methane storage, *Chem. Commun.*, 2015, **51**, 8508-8511.
- Q.-Y. Yang, P. Lama, S. Sen, M. Lusi, K.-J. Chen, W.-Y. Gao, M. Shivanna, T. Pham, N. Hosono, S. Kusaka, J. J. Perry Iv, S. Ma, B. Space, L. J. Barbour, S. Kitagawa and M. J. Zaworotko, Reversible Switching between Highly Porous and Nonporous Phases of an Interpenetrated Diamondoid Coordination Network That Exhibits Gate-Opening at Methane Storage Pressures, *Angew. Chem. Int. Edit.*, 2018, **57**, 5684-5689.
- T. Kundu, B. B. Shah, L. Bolinois and D. Zhao, Functionalization-Induced Breathing Control in Metal– Organic Frameworks for Methane Storage with High Deliverable Capacity, *Chem. Mater.*, 2019, **31**, 2842-2847.

- Y. Yan, M. Juríček, F.-X. Coudert, N. A. Vermeulen, S. Grunder, A. Dailly, W. Lewis, A. J. Blake, J. F. Stoddart and M. Schröder, Non-Interpenetrated Metal–Organic Frameworks Based on Copper(II) Paddlewheel and Oligoparaxylene-Isophthalate Linkers: Synthesis, Structure, and Gas Adsorption, J. Am. Chem. Soc., 2016, 138, 3371-3381.
- C.-C. Liang, Z.-L. Shi, C.-T. He, J. Tan, H.-D. Zhou, H.-L. Zhou, Y. Lee and Y.-B. Zhang, Engineering of Pore Geometry for Ultrahigh Capacity Methane Storage in Mesoporous Metal–Organic Frameworks, J. Am. Chem. Soc., 2017, 139, 13300-13303.
- K. A. Forrest, G. Verma, Y. Ye, J. Ren, S. Ma, T. Pham and B. Space, Methane storage in flexible and dynamical metal–organic frameworks, *Chem. Phys. Rev.*, 2022, 3, 021308.
- Y. Fang, S. Banerjee, E. A. Joseph, G. S. Day, M. Bosch, J. Li, Q. Wang, H. Drake, O. K. Ozdemir, J. M. Ornstein, Y. Wang, T.-B. Lu and H.-C. Zhou, Incorporating Heavy Alkanes in Metal–Organic Frameworks for Optimizing Adsorbed Natural Gas Capacity, *Chem. Eur. J.*, 2018, 24, 16977-16982.
- W. Zhou, H. Wu, M. R. Hartman and T. Yildirim, Hydrogen and Methane Adsorption in Metal–Organic Frameworks: A High-Pressure Volumetric Study, *J. Phys. Chem. C*, 2007, 111, 16131-16137.
- H. Li, L. Li, R.-B. Lin, W. Zhou, Z. Zhang, S. Xiang and B. Chen, Porous metal-organic frameworks for gas storage and separation: Status and challenges, *EnergyChem*, 2019, 1, 100006.
- C.-X. Chen, Z.-W. Wei, J.-J. Jiang, S.-P. Zheng, H.-P. Wang, Q.-F. Qiu, C.-C. Cao, D. Fenske and C.-Y. Su, Dynamic Spacer Installation for Multirole Metal–Organic Frameworks: A New Direction toward Multifunctional MOFs Achieving Ultrahigh Methane Storage Working Capacity, J. Am. Chem. Soc., 2017, 139, 6034-6037.
- T. Kundu, M. Wahiduzzaman, B. B. Shah, G. Maurin and D. Zhao, Solvent-Induced Control over Breathing Behavior in Flexible Metal–Organic Frameworks for Natural-Gas Delivery, Angew. Chem. Int. Edit., 2019, 58, 8073-8077.
- H.-M. Wen, K. Shao, W. Zhou, B. Li and B. Chen, A novel expanded metal–organic framework for balancing volumetric and gravimetric methane storage working capacities, *Chem. Commun.*, 2020, 56, 13117-13120.
- M. Zhang, C. Chen, Z. Shi, K. Huang, W. Fu and W. Zhou, Inserting Amide into NOTT-101 to Sharply Enhance Volumetric and Gravimetric Methane Storage Working Capacity, *Inorg. Chem.*, 2019, **58**, 13782-13787.
- J.-M. Lin, C.-T. He, Y. Liu, P.-Q. Liao, D.-D. Zhou, J.-P. Zhang and X.-M. Chen, A Metal–Organic Framework with a Pore Size/Shape Suitable for Strong Binding and Close Packing of Methane, *Angew. Chem. Int. Edit.*, 2016, 55, 4674-4678.
- Y. Yan, D. I. Kolokolov, I. da Silva, A. G. Stepanov, A. J. Blake, A. Dailly, P. Manuel, C. C. Tang, S. Yang and M. Schröder, Porous Metal–Organic Polyhedral Frameworks with Optimal Molecular Dynamics and Pore Geometry for Methane Storage, J. Am. Chem. Soc., 2017, 139, 13349-13360.
- M. Zhang, W. Zhou, T. Pham, K. A. Forrest, W. Liu, Y. He, H. Wu, T. Yildirim, B. Chen, B. Space, Y. Pan, M. J. Zaworotko and J. Bai, Fine Tuning of MOF-505 Analogues

#### COMMUNICATION

To Reduce Low-Pressure Methane Uptake and Enhance Methane Working Capacity, *Angew. Chem. Int. Edit.*, 2017, **56**, 11426-11430.

- J. A. Mason, M. Veenstra and J. R. Long, Evaluating metal– organic frameworks for natural gas storage, *Chem. Sci.*, 2014, 5, 32-51.
- D. A. Gómez-Gualdrón, T. C. Wang, P. García-Holley, R. M. Sawelewa, E. Argueta, R. Q. Snurr, J. T. Hupp, T. Yildirim and O. K. Farha, Understanding Volumetric and Gravimetric Hydrogen Adsorption Trade-off in Metal– Organic Frameworks, ACS Appl. Mater. Interfaces, 2017, 9, 33419-33428.
- C. Song, H. Liu, J. Jiao, D. Bai, W. Zhou, T. Yildirim and Y. He, High methane storage and working capacities in a NbO-type metal–organic framework, *Dalton Trans.*, 2016, 45, 7559-7562.
- Y. He, F. Chen, B. Li, G. Qian, W. Zhou and B. Chen, Porous metal–organic frameworks for fuel storage, *Coord. Chem. Rev.*, 2018, **373**, 167-198.
- 40. T. N. Tu, H. T. D. Nguyen and N. T. Tran, Tailoring the pore size and shape of the one-dimensional channels in iron-based MOFs for enhancing the methane storage capacity, *Inorg. Chem. Front.*, 2019, **6**, 2441-2447.
- H. Furukawa, N. Ko, Y. B. Go, N. Aratani, S. B. Choi, E. Choi, A. Ö. Yazaydin, R. Q. Snurr, M. O'Keeffe, J. Kim and O. M. Yaghi, Ultrahigh Porosity in Metal-Organic Frameworks, *Science*, 2010, **329**, 424-428.
- P. Huang, C. Chen, Z. Hong, J. Pang, M. Wu, F. Jiang and M. Hong, Azobenzene Decorated NbO-Type Metal– Organic Framework for High-Capacity Storage of Energy Gases, *Inorg. Chem.*, 2019, **58**, 11983-11987.
- M. Krüger, A. K. Inge, H. Reinsch, Y.-H. Li, M. Wahiduzzaman, C.-H. Lin, S.-L. Wang, G. Maurin and N. Stock, Polymorphous Al-MOFs Based on V-Shaped Linker Molecules: Synthesis, Properties, and in Situ Investigation of Their Crystallization, *Inorg. Chem.*, 2017, 56, 5851-5862.
- 44. L. Li, S. Wang, T. Chen, Z. Sun, J. Luo and M. Hong, Solvent-Dependent Formation of Cd(II) Coordination Polymers Based on a C2-Symmetric Tricarboxylate Linker, *Cryst. Growth Des.*, 2012, **12**, 4109-4115.
- 45. A. Schoedel, M. Li, D. Li, M. O'Keeffe and O. M. Yaghi, Structures of Metal–Organic Frameworks with Rod Secondary Building Units, *Chem. Rev.*, 2016, **116**, 12466-12535.
- V. Colombo, S. Galli, H. J. Choi, G. D. Han, A. Maspero, G. Palmisano, N. Masciocchi and J. R. Long, High thermal and chemical stability in pyrazolate-bridged metal–organic frameworks with exposed metal sites, *Chem. Sci.*, 2011, 2, 1311-1319.
- Y.-F. Zhang, Z.-H. Zhang, L. Ritter, H. Fang, Q. Wang, B. Space, Y.-B. Zhang, D.-X. Xue and J. Bai, New Reticular Chemistry of the Rod Secondary Building Unit: Synthesis, Structure, and Natural Gas Storage of a Series of Three-Way Rod Amide-Functionalized Metal–Organic Frameworks, J. Am. Chem. Soc., 2021, 143, 12202-12211.
- Y.-L. Zhao, Q. Chen, J. Lv, M.-M. Xu, X. Zhang and J.-R. Li, Specific sensing of antibiotics with metal-organic frameworks based dual sensor system, *Nano Res.*, 2022, 15, 6430-6437.
- 49. A. Spek, Single-crystal structure validation with the program PLATON, *J. Appl. Crystallogr.*, 2003, **36**, 7-13.

- F. Gándara, H. Furukawa, S. Lee and O. M. Yaghi, High Methane Storage Capacity in Aluminum Metal–Organic Frameworks, J. Am. Chem. Soc., 2014, 136, 5271-5274.
- Y. Peng, V. Krungleviciute, I. Eryazici, J. T. Hupp, O. K.
  Farha and T. Yildirim, Methane Storage in Metal–Organic Frameworks: Current Records, Surprise Findings, and Challenges, J. Am. Chem. Soc., 2013, 135, 11887-11894.
- X. Duan, C. Wu, S. Xiang, W. Zhou, T. Yildirim, Y. Cui, Y. Yang, B. Chen and G. Qian, Novel Microporous Metal– Organic Framework Exhibiting High Acetylene and Methane Storage Capacities, *Inorg. Chem.*, 2015, 54, 4377-4381.
- 53. Y. He, W. Zhou, T. Yildirim and B. Chen, A series of metalorganic frameworks with high methane uptake and an empirical equation for predicting methane storage capacity, *Energy Environ. Sci.*, 2013, **6**, 2735-2744.
- T. Takei, J. Kawashima, T. Ii, A. Maeda, M. Hasegawa, T. Kitagawa, T. Ohmura, M. Ichikawa, M. Hosoe, I. Kanoya and W. Mori, Hydrogen Adsorption Properties of Lantern-Type Dinuclear M(BDC)(DABCO)1/2, *Bull. Chem. Soc. Jpn.*, 2008, **81**, 847-856.
- Q.-R. Fang, G.-S. Zhu, Z. Jin, Y.-Y. Ji, J.-W. Ye, M. Xue, H. Yang, Y. Wang and S.-L. Qiu, Mesoporous Metal–Organic Framework with Rare etb Topology for Hydrogen Storage and Dye Assembly, *Angew. Chem. Int. Edit.*, 2007, 46, 6638-6642.
- K. Sumida, C. M. Brown, Z. R. Herm, S. Chavan, S. Bordiga and J. R. Long, Hydrogen storage properties and neutron scattering studies of Mg2(dobdc)—a metal–organic framework with open Mg2+ adsorption sites, *Chem. Commun.*, 2011, 47, 1157-1159.
- X. Liu, M. Oh and M. S. Lah, Size- and Shape-Selective Isostructural Microporous Metal–Organic Frameworks with Different Effective Aperture Sizes, *Inorg. Chem.*, 2011, **50**, 5044-5053.
- Z. Chen, P. Li, R. Anderson, X. Wang, X. Zhang, L. Robison, L. R. Redfern, S. Moribe, T. Islamoglu, D. A. Gómez-Gualdrón, T. Yildirim, J. F. Stoddart and O. K. Farha, Balancing volumetric and gravimetric uptake in highly porous materials for clean energy, *Science*, 2020, **368**, 297-303.

Journal Name