ChemComm



Sodium silylsilanolate enables nickel-catalyzed silylation of aryl chlorides.

Journal:	ChemComm
Manuscript ID	CC-COM-05-2021-002683.R2
Article Type:	Communication



COMMUNICATION

Sodium silylsilanolate enables nickel-catalysed silylation of aryl chlorides.

Kenshiro Hitoshio,^a Hiroki Yamagishi,^a Jun Shimokawa*^a and Hideki Yorimitsu*^a

Received 00th January 20xx, Accepted 00th January 20xx

DOI: 10.1039/x0xx00000x

Structurally diverse aryl chlorides were silylated with sodium silylsilanolate reagents in the presence of a Ni(cod)₂ catalyst complexed with a phosphine ligand; PMe₂Ph for electron-rich substrates, and PCy₂Ph for electron-deficient ones. The mild reaction conditions allowed the silylation of various aryl chlorides including functionalised drug molecules.

Arylsilanes are fundamental synthetic units that are crucial to the expansion of the researches in medicinal chemistry¹ and materials science.² A number of coupling protocols have been developed for transition metal-catalysed silvlation of aryl halides as a powerful method for the synthesis of arylsilanes.³ In most cases, it is necessary to use relatively reactive aryl iodides and bromides, leaving aryl chlorides as challenging yet less explored substrates. Their low cost and wide availability surely render them even more attractive.⁴ Previous efforts to develop transition metal-catalysed silylation conditions for aryl chlorides generally resorted to reagents such as hydrosilanes, disilanes, and silylboranes (Fig. 1a). The reactions with hydrosilanes have generally shown very low conversion rates against aryl chlorides⁵ except for very recent results with catalytic Pd-Au alloy nano particles.⁶ While disilanes generally showed higher yields, the reduced reactivity called for the harsher conditions that restricted the variations of substrates.7 With silylboranes, silylation of aryl chlorides is limited to one example with a palladium catalyst⁸ whereas an iron-catalysed method lately emerged with a relatively broad substrate scope.9 These studies illustrate the difficulty of using an aryl chloride as a substrate for transition metal-catalysed silylation. Quite recently, we have proposed a sodium silyIsilanolate as a new silylating reagent that could be employed for palladiumcatalysed silvlation of various aryl (pseudo)halides (Fig. 1b).¹⁰

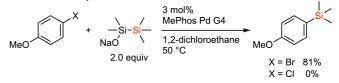
^{a.} Department of Chemistry

We reported that our established conditions are much milder than those of conventional ones and were thus applicable to the silylation of highly functionalized substrates. However, these conditions were not applicable to electron-rich aryl chlorides such as p-chloroanisole, which remained unreacted even under the optimised conditions. We envisioned that the use of sodium silylsilanolate in combination with a nickel catalyst could address these issues, by leveraging the higher propensity of nickel metal for the oxidative addition of various aryl electrophiles.¹¹ Also, nickel catalysts have been employed in silvlation reaction of various precursors such as benzoic acid derivatives via decarbonylation,¹² aryl ethers,¹³ aryl esters,¹⁴ triflates,¹⁵ and fluorides¹⁶ to name a few. Herein, we disclose the first nickel-catalysed silylation of aryl chlorides 1 (Fig. 1c). By implementing a crucial sodium silylsilanolate reagents 2, arylsilanes 3 were efficiently synthesized under mild conditions.



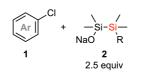


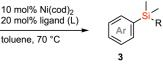
 b) Pd-Catalysed Silylation of Aryl Halides with Sodium Silylsilanolate –Previous Report–



c) Ni-Catalysed Silylation of Aryl Chlorides with Sodium Silylsilanolate

 This Work





electron-rich arene: L = PMe₂Ph electron-deficient arene: L = PCy₂Ph

Fig. 1 Overview of the Current Study.

Graduate School of Science, Kyoto University

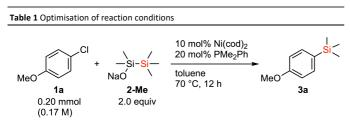
Sakyo-ku, Kyoto 606-8502, Japan

E-mail: shimokawa@kuchem.kyoto-u.ac.jp; yori@kuchem.kyoto-u.ac.jp

^{*} Electronic Supplementary Information (ESI) available: See DOI: 10.1039/x0xx00000x

COMMUNICATION

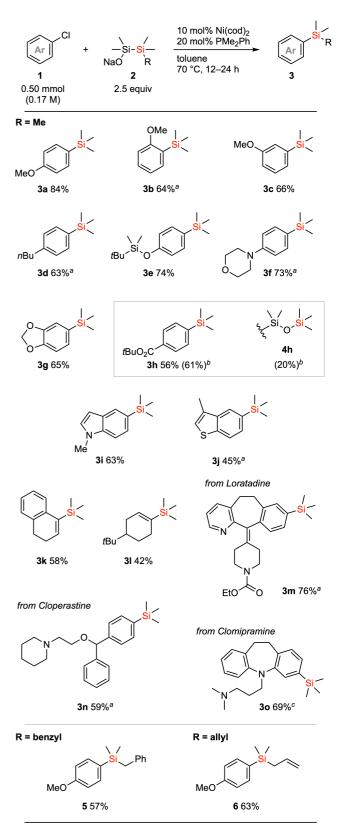
The reaction was initially examined with 2.0 equiv of sodium trimethylsilyldimethylsilanolate (2-Me) in the presence of 10 mol% Ni(cod)₂ and 20 mol% PMe₂Ph at 70 °C for 12 h, using pchloroanisole (1a) as a substrate. Aryltrimethylsilane 3a was obtained in 71% yield, in concomitant with 5% of remaining 1a (Table 1, entry 1). Lowering the amount of the catalyst to 5.0 mol% led to the slower reaction (entry 2). When PCy₃ was used as a ligand instead of PMe₂Ph, a lower yield (47%) was observed (entry 3). We confirmed that the use of the preformed complex $NiCl_2(PCy_3)_2$ gave the same yield as that of the *in situ*-formed complex (entry 4). The reaction with NiCl₂(PPh₃)₂ was slow and gave only 28% yield (entry 5). An NHC complex with IPr ligand did not improve the efficiency of the reaction (entry 6). In the case of bidentate ligands such as dcype and 2,2'-bipyridine, the reaction was markedly decelerated (entries 7, 8). Bulky monodentate phosphine ligands PtBu₃ (37%) and PCy₂Ph (47%) did not improve the yields (entries 9, 10). A slight decrease in yield (65%) was observed when PEt₂Ph was used (entry 11). The above results indicate the superiority of PMe₂Ph as the ligand for this reaction. An investigation on the solvents showed that THF and hexane gave 3a in moderate yields (entries 12, 13), whereas the reaction almost stopped in MeCN (entry 14). Finally, we attempted a full conversion of 1a. The longer reaction time (18 h) or slightly higher temperature (80 °C) was not sufficient for completing the reaction (entries 15, 16). When an increased amount of 2-Me (2.5 equiv) was used, 1a was fully consumed, and 3a was obtained in 82% NMR yield (entry 17). The optimised conditions "2.5 equiv 2, 10 mol% Ni(cod)₂, 20 mol% PMe₂Ph, 12 h, 70 °C in toluene" were employed as the standard conditions in this study.17



Entry	Deviation from the standard conditions	3a ª [%]	1a ª [%]
1	none	71	5
2	5.0 mol% Ni(cod) ₂ , 10 mol% PMe ₂ Ph	50	24
3	PCy ₃ instead of PMe ₂ Ph	47	10
4	10 mol% NiCl ₂ (PCy ₃) ₂	47	9
5	10 mol% NiCl ₂ (PPh ₃) ₂	28	49
6	10 mol% NiCl ₂ (PPh ₃)(IPr)	24	14
7	10 mol% NiCl ₂ (dcype)	14	55
8	10 mol% NiCl ₂ (bpy)	5	62
9	PtBu ₃ instead of PMe ₂ Ph	37	15
10	PCy ₂ Ph instead of PMe ₂ Ph	47	21
11	PEt ₂ Ph instead of PMe ₂ Ph	65	2
12	THF instead of toluene	52	10
13	hexane instead of toluene	56	10
14	MeCN instead of toluene	3	77
15	18 h	77	2
16	80 °C	71	6
17	2.5 equiv 2-Me	82	0

 $[^]o\mbox{Determined}$ by $^1\mbox{H}$ NMR analysis using 1,3,5-trimethoxybenzene as an internal standard.

Journal Name



Scheme 1 Scope of silylation with respect to aryl groups ^a3.5 equiv 2-Me, 20 mol% Ni(cod)₂, 40 mol% PMe₂Ph were used. ^bDetermined by ¹H NMR analysis using mesitylene as an internal standard. ^c4.0 equiv 2-Me, 20 mol% Ni(cod)₂, 40 mol% PMe₂Ph were used.

The conditions thus developed for silylation were applied to a series of substrates (Scheme 1). Arylsilanes bearing *o*-, *m*-, and

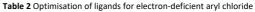
Journal Name

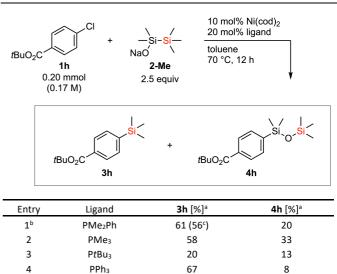
p-methoxy groups (**3a**–**c**) were obtained in good to moderate yields. Silylated products substituted with n-butyl group 3d, a siloxy group 3e, or a morpholino group 3f at the para-positions were obtained in good yields. Arylsilane with 1,3-benzodioxole skeleton 3g was obtained in 65% yield. The substrate with an electron-withdrawing t-butoxycarbonyl substituent gave 3h in 56% yield. Here, the siloxysilylated byproduct 4h formed during the transformation, which lowered the yield of 3h and encumbered the purification. N-methyl indole survived the conditions to give 3i in 63% yield. Benzothiophene was not an optimal substrate, and 3j was obtained in 45% yield. It is noteworthy that alkenyl chlorides could also be used for this reaction, which provided alkenyl silane 3k in 58% yield and 3l in 42% yield. Furthermore, the silylation of non-simple bioactive substances was investigated. Loratadine contains pyridyl and carbamate moieties and was employed as a substrate to provide the silylated product 3m in 76% yield. Cloperastine and clomipramine with tertiary amine moieties also gave silylated products 3n and 3o in acceptable yields. We also examined the introduction of other silyl groups. Similar conditions using a silylsilanolate 2-Benzyl or 2-Allyl allowed the synthesis of the corresponding arylsilane 5 or 6 bearing a benzyldimethylsilyl or allyldimethylsilyl groups.¹⁰

As shown in the bordered entry in Scheme 1, 3h was generated in concomitant with the siloxysilyl byproduct 4h. This example indicates the difficulty of applying the current conditions to the electron-deficient substrates. Based on this result, ligands were re-investigated for the electron-deficient substrates in order to reduce the formation of siloxysilylated byproducts in comparison to PMe₂Ph (Table 2, entry 1). 1h was employed as a representative substrate to screen ligands. Both small PMe₃ and very bulky PtBu₃ were ineffective, either giving rearranged **4h** or the reduced yield of **3h** (entries 2, 3). PPh₃ gave a better result with a higher yield of 3h (67%) and the reduced amount (8%) of 4h (entry 4). Finally, PCy₂Ph was found to suppress the formation of byproduct 4h to a trace amount, and the yield of **3h** was greatly improved to 83% (entry 5). Although the effect of the ligand is not clear at this stage, it is unlikely that the steric factor is the only reason that affects the ratio between **3h** and **4h**. We thus employed PCy₂Ph as a ligand for electron-deficient substrates and investigated the substrate scope under the modified conditions (Scheme 2). Arylsilanes substituted at the para-position with cyano (3p) and acetyl group (3q) were obtained in good yields. The reaction allowed two electron-withdrawing substitutions (cyano and CF_3) at the meta-positions (3r). Relatively electron-poor 2-naphthylsilane 3s could be synthesized in 80% yield. p-B(pin) substituent was also compatible although the product **3t** was obtained only in 37% yield, which would be due to a partial decomposition of the B(pin) group under the reaction conditions. In the case of a COX-1 inhibitor SC-560 bearing an electron-withdrawing pyrazole moiety, the desired silylated product **3u** was efficiently obtained in 73% yield.

In Fig. 2, a plausible reaction mechanism is proposed by analogy to the palladium-catalysed mechanism that we recently reported.¹⁰ As the nickel-catalysed reaction of aryl halides is known to proceed via a Ni(0)/Ni(II) cycle, we did not take

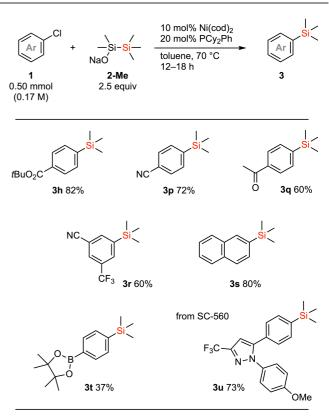






3	PtBu₃	20	13
4	PPh₃	67	8
5	PCy ₂ Ph	83	1

 $^{^{\}rm a}\text{Determined}$ by $^{\rm 1}\text{H}$ NMR analysis using mesitylene as an internal standard. $^{\rm b}0.50$ mmol scale. $^{\rm c}\text{Isolated}$ yield.



Scheme 2 Scope of silvlation with respect to more electron-deficient aryl groups

a Ni(I)/Ni(III) cycle for this reaction.¹⁸ Oxidative addition of ArCl

to Ni(0) would provide a Ni(II) species A, which then participates

in ligand exchange with sodium silyIsilanolate 2 to form a

silylsilanolate-coordinated divalent nickel species B. Similarly to

the mechanism for the palladium-catalysed reaction, the

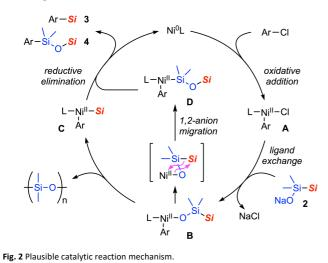
terminal silyl group would be rearranged to the Ni centre to give

the silvlnickel species C. The concomitant energetically-

Journal Name

favoured formation of a polysiloxane from the intermediate silanone species would compensate for the energy required for transferring silyl group to the nickel centre. Reductive elimination from **C** would lead to the formation of an arylsilane **3** with simultaneous regeneration of the Ni(0) species, thus completing the catalytic cycle. Byproduct **4** would form through the siloxysilylated nickel intermediate **D**, which would be generated via 1,2-anion migration that resembles [1,2]-Brook rearrangement.¹⁹

COMMUNICATION



In conclusion, sodium silyIsilanolate that we have developed was applied to the silvlation of aryl chlorides using a nickel catalyst. We have shown that a catalytic system using Ni(cod)₂ and PMe₂Ph is optimal for the silvlation of electron-rich aryl chlorides, which was not possible under the previously reported conditions based on palladium catalysts. The current method can also be applied to the aryl chloride moiety of highly functionalized drugs, demonstrating the high degree of functional group compatibility. In addition to the TMS groups, the silvl groups substituted with benzyl or allyl groups can be introduced by applying the corresponding silyIsilanolates. In the case of electron-deficient substrates, a siloxysilylated byproduct was observed in concomitant with a desired silylated product. We have found that the use of PCy₂Ph as a ligand suppresses this side reaction and enables the selective synthesis of the desired silylated product from electron-deficient substrates. The reaction of silylsilanolate species in combination with other transition metal species will be reported in due course.

This work was supported by JSPS KAKENHI Grant Numbers JP18J22838, JP19H00895, JS21H01934 and partly by JST CREST Grant Number JPMJCR19R4, Japan. H. Yamagishi acknowledges a JSPS Predoctoral Fellowship. J.S. thanks the support by The Sumitomo Foundation.

Conflicts of interest

There are no conflicts to declare.

Notes and references

- 1 (a) A. K. Franz and S. O. Wilson, *J. Med. Chem.*, 2013, 56, 388-405;
 (b) R. Tacke and S. Dörrich, *Top. Med. Chem.*, 2014, 29-59; (c) S. Fujii and Y. Hashimoto, *Future Med. Chem.*, 2017, 9, 485-505; (d) R. Ramesh and D. S. Reddy, *J. Med. Chem.*, 2018, 61, 3779-3798.
- 2 D. Sun, Z. Ren, M. R. Bryce and S. Yan, *J. Mater. Chem. C*, 2015, **3**, 9496-9508.
- 3 (a) Hiyama, T. In Organometallics in Synthesis Third Manual; Schlosser, M. Ed.; Wiley: Hoboken, 2013, 373. (b) Science of Synthesis, Vol. 4; Fleming, I. Ed.; Thieme: Stuttgart, 2002.
- 4 (a) A. F. Littke and G. C. Fu, *Angew. Chem. Int. Ed.*, 2002, **41**, 4176-4211; (b) R. B. Bedford, C. S. J. Cazin and D. Holder, *Coord. Chem. Rev.*, 2004, **248**, 2283-2321.
- 5 (a) M. Murata, M. Ishikura, M. Nagata, S. Watanabe and Y. Masuda, *Org. Lett.*, 2002, **4**, 1843-1845; (b) Y. Yamanoi, *J. Org. Chem.*, 2005, **70**, 9607-9609; (c) N. Iranpoor, H. Firouzabadi and R. Azadi, *J. Organomet. Chem.*, 2010, **695**, 887-890.
- 6 H. Miura, Y. Masaki, Y. Fukuta and T. Shishido, *Adv. Synth. Catal.*, 2020, **362**, 2642-2650.
- 7 (a) H. Matsumoto, K. Yoshihiro, S. Nagashima, H. Watanabe and Y. Nagai, *J. Organomet. Chem.*, 1977, **128**, 409-413; (b) T. Iwasawa, T. Komano, A. Tajima, M. Tokunaga, Y. Obora, T. Fujihara and Y. Tsuji, *Organometallics*, 2006, **25**, 4665-4669; (c) E. McNeill, T. E. Barder and S. L. Buchwald, *Org. Lett.*, 2007, **9**, 3785-3788; (d) Y. Yamamoto, H. Matsubara, K. Murakami, H. Yorimitsu and A. Osuka, *Chem. Asian J.*, 2015, **10**, 219-224; (e) K. Fukui, H. Saito, J. Shimokawa and H. Yorimitsu, *Synlett*, 2020, **31**, 1328-1332.
- 8 H. Guo, X. Chen, C. Zhao and W. He, *Chem. Commun.*, 2015, **51**, 17410-17412.
- 9 J. Jia, X. Zeng, Z. Liu, L. Zhao, C.-Y. He, X.-F. Li and Z. Feng, *Org. Lett.*, 2020, **22**, 2816-2821.
- 10 H. Yamagishi, H. Saito, J. Shimokawa and H. Yorimitsu, *ChemRxiv*, (doi: 10.26434/chemrxiv.14515725).
- 11 (a) B. M. Rosen, K. W. Quasdorf, D. A. Wilson, N. Zhang, A.-M. Resmerita, N. K. Garg and V. Percec, *Chem. Rev.*, 2011, **111**, 1346-1416; (b) S. Z. Tasker, E. A. Standley and T. F. Jamison, *Nature*, 2014, **509**, 299-309; (c) T. Mesganaw and N. K. Garg, *Org. Proc. Res. Rev.*, 2013, **17**, 29-39.
- 12 (a) L. Guo, A. Chatupheeraphat and M. Rueping, *Angew. Chem. Int. Ed.*, 2016, **55**, 11810-11813; (b) X. Wang, Z. Wang and Y. Nishihara, *Chem. Commun.*, 2019, **55**, 10507-10510; (c) X. Pu, J. Hu, Y. Zhao and Z. Shi, *ACS Catal.*, 2016, **6**, 6692-6698.
- 13 (a) C. Zarate, M. Nakajima and R. Martin, *J. Am. Chem. Soc.*, 2017, **139**, 1191-1197; (b) B. Wang, Q. Zhang, J. Jiang, H. Yu and Y. Fu, *Chem. Eur. J.*, 2017, **23**, 17249-17256; (c) Y.-Y. Kong and Z.-X. Wang, *Adv. Synth. Catal.*, 2019, **361**, 5440-5448; (d) P. Jain, S. Pal and V. Avasare, *Organometallics*, 2018, **37**, 1141-1149.
- 14 (a) C. Zarate and R. Martin, *J. Am. Chem. Soc.*, 2014, **136**, 2236-2239; (b) R. J. Somerville, L. V. A. Hale, E. Gómez-Bengoa, J. Burés and R. Martin, *J. Am. Chem. Soc.*, 2018, **140**, 8771-8780.
- 15 J. Duan, K. Wang, G.-L. Xu, S. Kang, L. Qi, X.-Y. Liu and X.-Z. Shu, *Angew. Chem. Int. Ed.*, 2020, **59**, 23083-23088.
- 16 B. Cui, S. Jia, E. Tokunaga and N. Shibata, *Nat. Commun.*, 2018, **9**, 4393.
- 17 The formation of the disiloxane derived from **2-Me** was not observed throughout the reactions in this study.
- 18 (a) S. Ge, R. A. Green and J. F. Hartwig, *J. Am. Chem. Soc.*, 2014,
 136, 1617-1627; (b) G. Yin, I. Kalvet, U. Englert and F.
 Schoenebeck, *J. Am. Chem. Soc.*, 2015, 137, 4164-4172.
- 19 C. Kleeberg, E. Feldmann, E. Hartmann, D. J. Vyas and M. Oestreich, *Chem. Eur. J.*, 2011, **17**, 13538-13543.

This journal is © The Royal Society of Chemistry 20xx