







## Polymers with advanced architectures as emulsifiers for multi-functional emulsions

Journal:	Materials Chemistry Frontiers
Manuscript ID	QM-REV-09-2020-000730.R1
Article Type:	Review Article
Date Submitted by the Author:	09-Nov-2020
Complete List of Authors:	Hu, Mingqiu; University of Massachusetts Amherst Department of Polymer Science and Engineering, Russell, Thomas; University of Massachusetts, Polymer Science and Engineering



# REVIEW

# Polymers with advanced architectures as emulsifiers for multifunctional emulsions

Mingqiu Hu<sup>a</sup> and Thomas P Russell\*ab

Received 00th January 20xx, Accepted 00th January 20xx

DOI: 10.1039/x0xx00000x

Emulsions have wide applications in the food, cosmetics, and pharmaceutical industries. Emulsions stabilized with polymers having different architectures, such as linear diblock and triblock copolymers, branched polymers, star polymers, graft polymers, and densely grafted bottlebrush polymers, have been used for encapsulation, delivery, and as templates for polymerization reactions. Stimuli-responsive polymers have been used for on-demand demulsification and emulsion engineering. In this review, we highlight the developments in the past decade that used polymers with advanced architectures as multi-functional emulsifiers.

#### 1. Introduction

Emulsions, where one or more liquid phases are dispersed in another continuous liquid phase, have wide applications in the food, cosmetics, and pharmaceutical industries.<sup>1-16</sup> Emulsions responsive to external stimuli, such as light,<sup>17</sup> temperature,<sup>18-21</sup> pH,<sup>22-32</sup> CO<sub>2</sub>,<sup>33-37</sup> redox reactions,<sup>38-40</sup> magnetic field,<sup>41,42</sup> ions,<sup>43</sup> or a combination of these stimulus,<sup>44-48</sup> have been designed for different applications, including the processing of crude oil, and the recycling and reusing of encapsulated catalysts.<sup>14,49-51</sup> Emulsions are also widely used as templates for polymerization<sup>52-54</sup> where either the dispersed phase or the continuous phase can be polymerized to give spherical latexes<sup>55-57</sup> or porous materials.<sup>58,59</sup>

Unlike solutions that are homogeneous and stable, emulsions are usually thermodynamically unstable. Coalescence, which refers to the merging of different droplets driven by the minimization of the interfacial area, is a primary route for emulsions to degrade. Ostwald ripening also contributes to the destabilization of emulsions.<sup>60-63</sup> Amphiphilic small molecules and linear diblock copolymers have been used as conventional emulsifiers to lower the interfacial energy and prevent coalescence so that the emulsions can be kinetically stabilized for sufficient time. Pickering emulsifiers, particles with intermediate hydrophobicity that can absorb at the interface to screen the interfacial area and protect the emulsions against coalescence, are also widely studied.14,51,64-68 Compared with small molecule emulsifiers, Pickering emulsifiers give better biocompatibility and recyclability. Janus Pickering emulsifiers, where two sides of the particles have opposite wettability, provide even higher emulsification efficiency due to the amphiphilicity and high binding energy of the particles to the interface.  $^{69}$ 

There are many factors to consider when designing an emulsifier for specific applications, such as droplet size, type of emulsion, the volume ratio between two phases, emulsion stability, and the ability for on-demand demulsification, recyclability, and reusability of both the emulsifiers and the species encapsulated in the emulsions. Polymers are prime candidates as emulsifiers due to their structural versatility. Droplet size can be controlled by emulsifier concentration since more emulsifiers can cover a larger interfacial area and give smaller droplets.<sup>70</sup> Polymer chains with lower compactness and higher conformational flexibility will also cover a larger interfacial area for the same concentration of emulsifiers to give smaller droplets.<sup>71</sup> There are several types of emulsions, such as simple emulsions like oil-in-water emulsions (o/w) and waterin-oil emulsions (w/o), multiple emulsions like oil-in-water-in-oil emulsions (o/w/o) and water-in-oil-in-water emulsions (w/o/w),72 bicontinuous emulsions,73,74 etc. It has been found that hydrophilic emulsifiers favor the formation of o/w emulsions and vice versa.65 The degree of hydrophilicity or hydrophobicity of emulsifiers can be quantitatively described by the "hydrophilic-lipophilic balance", usually ranging from 0 to 20 and increasing with the hydrophilicity of emulsifiers.<sup>75</sup> In some cases, phase inversion can simply be achieved by changing the volume ratio between the two phases.72 Creaming and sedimentation,<sup>76,77</sup> the migration of the droplets to the top or bottom of the emulsion due to density differences, can increase the local volume fraction of the dispersed phase. High internal phase emulsions (HIPEs), emulsions having a dispersed phase volume fraction higher than spatial occupancy of densely packed uniform spheres (74%), can be achieved with emulsifiers that are completely insoluble in the dispersed phase,78 or emulsifiers that possess significantly different compactness between the hydrophilic and hydrophobic blocks, for example, poly(poly(ethylene glycol) methyl ether acrylate)-blockpolystyrene.79

<sup>&</sup>lt;sup>a</sup> Department of Polymer Science and Engineering, University of Massachusetts Amherst, 120 Governors Drive, Amherst, MA, 01003 USA.

<sup>&</sup>lt;sup>b.</sup> Materials Sciences Division, Lawrence Berkeley National Lab, 1 Cyclotron Road, Berkeley, CA, 94720 USA.

## Review

Polymers can either be used as conventional emulsifiers with great conformational flexibility or Pickering emulsifiers with particulate self-assemblies. Compared with amphiphilic diblock copolymers, where the repeating units are connected linearly without any branches, polymers with advanced architectures have been achieved with the development of synthetic methodologies. They have opened possibilities to fine-tune properties of emulsions to meet the needs of various applications. Branched polymers, which have several branching units introduced to the linear polymer chains, showed higher emulsion stability than their linear analogs due to the steric hindrance and multipoint irreversible anchoring at the oil-water interface.<sup>80</sup> Star polymers have linear polymer chains connected to a central core.<sup>81-87</sup> Depending on the number of arms, star polymers can either behave like linear A-B-A type Gemini emulsifiers or particle-like Pickering emulsifiers.<sup>88</sup> Wettability towards the oil and aqueous phase can be tuned by the composition of miktoarm star polymers with mixed hydrophilic and hydrophobic arms.<sup>70</sup> Graft copolymers with a flexible backbone and amphiphilic side chains can be used as conventional emulsifiers due to the opposite wettability of different side chains.<sup>89</sup> Graft copolymers with a rigid backbone, like cellulose nanocrystals (CNCs), or with self-assembled coreshell micelles, can be used as Pickering emulsifiers.<sup>90</sup> When the grafting density is high, the steric hindrance of side chains forces the polymer backbone to extend and give a bottlebrush conformation.91-96 Bottlebrush copolymers have high emulsification efficiency and can even significantly enhance the interfacial dilatational modulus of the emulsion droplets.97 In this review, we summarized the developments in the past decade using polymers with different architectures as emulsifiers at the oil-water interface.

# **2.** Polymers with different architectures as emulsifiers

2.1 Polymersomes assembled with block copolymers

Polymersomes, also known as block copolymer vesicles, refer to hollow vesicular structures formed from bilayer membranes of amphiphilic block copolymers.98 The structural integrity of polymersomes with low permeability makes them good candidates to stabilize water-in-water and oil-in-oil emulsions. With the well-known biphasic systems of the aqueous solutions of polyethylene glycol (PEG) and dextran, Fletcher et al. stabilized water-in-water emulsions using a poly[poly(ethylene glycol) methyl ether methacrylate]-block-poly (n-butyl methacrylate)-block-poly[2-(dimethylamino) ethyl methacrylate] triblock copolymer, where the hydrophobic middle block facilitated the formation of polymersomes and coalescence of the aqueous dropItes.99 prevented Lecommandoux et al. successfully loaded different liposomes into the lumen of the same polymersome formed with poly(butadiene)-block-poly(ethylene oxide) (PB-*b*-PEO), mimicking the multicompartmentalization in a biological cell.<sup>100</sup> Lodge et al. developed oil-in-oil emulsions with CHCl<sub>3</sub> solutions of polystyrene (PS) and PB homopolymers. The oil-in-oil emulsions were stabilized with polymersomes co-assembled with PS-b-PEO and PB-b-PEO, where the CHCl<sub>3</sub>-insoluble PEO blocks formed a membrane at the interface and the PS and PB blocks faced the PS-rich and PB-rich oil phases accordingly.<sup>101</sup>

Compared with the above examples where the dispersed phase of the emulsion was encapsulated in the interior (lumen) of each polymersome, using polymersomes as Pickering emulsifiers to stabilize o/w and w/o emulsions post a greater challenge to the structural integrity of polymersomes (**Fig. 1a**).<sup>102</sup> The homogenization process used to produce emulsions is usually challenging for non-crosslinked polymersomes to survive, so the resultant emulsion is stabilized by individual amphiphilic block copolymers, instead of polymersomes. However, cross-linked polymersomes can preserve their structural integrity during homogenization and act as Pickering emulsifiers.<sup>102</sup> Pickering emulsions stabilized by polymersomes have tremendous versatility for encapsulation and biphasic catalysis, compared with emulsions formed from linear diblock copolymers since the low permeability of the bilayer membrane

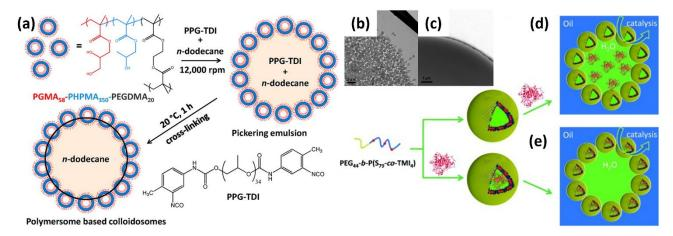



Figure 1. (a) Schematic representation of the preparation of cross-linked polymersomes and colloidosomes. (b) and (c) TEM images of cross-linked colloidosome surfaces prepared with (b) cross-linked polymersomes and (c) linear polymersomes. Adapted with permission from American Chemical Society (ref. 102), Copyright (2012). (d) and (e) Schematic representation of a Pickering emulsion with the enzyme encapsulated in the dispersed aqueous phase (d), or inside the polymersome lumen (e). Adapted with permission from John Wiley and Sons (ref. 103), Copyright (2012).

towards macromolecules enable encapsulation of different species in the dispersed phase and the interior (lumen) of each polymersome at the same time.<sup>103</sup>

Armes et al. first showed that polymersomes could stabilize ndodecane-in-water Pickering emulsions (Fig. 1a).<sup>102</sup> The polymersomes were prepared by the in situ self-assembly of poly(glycerol monomethacrylate)-block-poly(2-hydroxypropyl methacrylate) (PGMA-b-PHPMA) during aqueous dispersion polymerization, followed by the addition of ethylene glycol dimethacrylate (EGDMA) as a crosslinker to preserve the structural integrity of polymersomes. Transmission electron microscopy (TEM) images of the colloidosomes formed with the addition of an oil-soluble diisocyanate showed that the crosslinked polymersomes survived homogenization and gave stable o/w Pickering emulsions (Fig. 1b). In comparison, the uncrosslinked polymersomes failed (Fig. 1c). van Hest et al. developed water-in-toluene Pickering emulsions stabilized by poly(ethylene glycol)-block-poly(styrene-co-3crosslinked isopropenyl-α,α-dimethyl-benzyl isocyanate) (PEG-b-P(S-co-TMI)) polymersomes. The Pickering emulsion was used for enzyme-catalyzed esterification. The enzyme was either encapsulated in the dispersed aqueous phase when it was added to the aqueous solution prior to emulsification (Fig. 1d), or the interior (lumen) of each polymersome when it was added to the THF solution of block copolymers prior to formation of the polymersomes (Fig. 1e).<sup>103</sup> With substrates in the oil phase, enzymes encapsulated in the lumens had higher specific activity due to the concentrated distribution at the oil-water interface. The same group also developed pH-responsive water-in-ethyl acetate Pickering emulsions stabilized with cross-linked polystyrene-*block*-poly(acrylic acid) (PS-b-PAA) polymersomes.<sup>104</sup> The hydrophilicity of PAA blocks significantly increased upon increasing pH, enabling base-triggered demulsification when the polymersomes detached from the oilwater interface. With the strong affinity between PAA and nanoparticles, one side of the polymersomes exposing to the aqueous phase could be selectively modified with Au or Pt nanoparticles followed by demulsification to produce Janus

Compared with linear polymers, branched copolymers have repeating units covalently connected to another polymer chain. Weaver et al. developed a variety of branched copolymer surfactants (BCSs) that gave much higher emulsion stability in comparison to their linear analogs, due to their wider globular morphologies and multi-site anchoring at the oil-water interface, as shown in Fig. 2a.<sup>80,105,106</sup> The BCSs not only stabilized dodecane-in-water emulsions but also opened the possibility for emulsion engineering, where the inter-droplet interactions significantly enhanced the mechanical strength and trapped the emulsions in self-supporting geometries, such as molded shapes, spheroidal and fibrillar assemblies. Furthermore, pH-responsive inter-droplet interactions enabled a rapid switching between an engineered emulsion and a freeflow emulsion without significant coalescence, due to the high stability of the BCSs emulsions.

Two different approaches towards pH-responsive inter-droplet interactions, hydrogen-bonding (Fig. 2b) and electrostatic forces, have been exploited for emulsion engineering.<sup>80,107</sup> The BCSs with inter-droplet hydrogen-bonding consisted of hydrophobic dodecane chain ends and two hydrophilic repeating units, methacrylic acid (MAA) and poly(ethylene glycol) methacrylate (PEGMA). PEGMA always acted as a hydrogen bond acceptor, while MAA acted as a hydrogen bond donor only in acidic environment.<sup>106,107</sup> As a result, the emulsion droplets were dispersed at high pH (Fig. 2c) and assembled in an acidic environment. Spheroidal assemblies could be achieved by dripping the emulsion into acidic water (Fig. 2d), and fibrillar assemblies could be achieved by extruding the emulsion below the surface of acidic water (Fig. 2e). Instead of HCl, which has limited diffusivity when added to the emulsions, the slow hydrolysis of glucono- $\delta$ -lactone in aqueous solution could homogeneously reduce the pH, thus enabling the molding of much larger structures.<sup>108</sup> Furthermore, Fe<sub>3</sub>O<sub>4</sub> nanoparticles could be encapsulated in the oil phase to give magnetic molded shapes.<sup>109</sup> The BCSs with inter-droplet electrostatic forces also consisted of dodecane chain ends. Two different BCSs containing 2-(sulfobenzoic acid) ethyl methacrylate (SHEMA) or



polymersomes.

2.2 Branched copolymers

2-(dimethylamino) ethyl methacrylate (DMA) as repeating units were separately prepared then mixed. SHEMA was always negatively charged, while DMA was positively charged only in an acidic environment.<sup>107</sup>

#### Review

In addition to emulsion engineering, the BCSs were also used for emulsion-based encapsulation. For example, encapsulation could be achieved by mineralization of calcium phosphate at the surface of the emulsion droplets, where the carboxylic groups of MAA were used as nucleating sites, due to their ability to chelate Ca<sup>2+</sup>.<sup>110</sup> The encapsulation could also be achieved by cross-linking at the surface of the droplets by the selfcondensation of silanol groups incorporated in the BCSs.111 Besides emulsion-based encapsulation, Rannard et al. recently proved the BCSs with similar chemical structures as a new candidate for drug delivery. Protease inhibitor lopinavir had a high permeability when applied to an epithelium monolayer in nanoemulsions stabilized with the BCSs.112 Thiol-functional emulsions stabilized with the BCSs were mucoadhesive and showed mucus triggered release, opening possibilities for drug delivery.113

Besides synthetic BCSs, a lot of natural BCSs are used in the food industry as sustainable emulsifiers with bioactivity, biocompatibility, and biodegradability, for example, gum Arabic which is based on highly branched polysaccharide.<sup>114</sup> Corn fiber gum, majority of which is also highly branched polysaccharide, is believed to be a promising substitution for gum Arabic.<sup>115,116</sup> architecture afforded The branch these natural macromolecules with small radius of hydration thus low viscosity of their solutions.<sup>114</sup> Waxy rice starch, which mostly contains highly branched amylopectin, can also be used as emulsifiers after gelatinization.117,118

#### 2.3 Star polymers

Star polymers refer to the structures where multiple polymer chains are connected to one core. The core can be either a cross-linked hardcore like polydivinylbenzene (PDVB) or a welldefined multi-functional small molecule. The arms could be either uniform or a mixture of different polymers, known as miktoarm star copolymers. Multiple approaches have been used to tune the amphiphilicity of star copolymers, including the variation of the ratio between different arms<sup>70</sup> or the pH, thus the degree of protonation of the polyelectrolyte arms.<sup>119</sup> By tuning the amphiphilicity, different types of emulsions have been achieved, such as simple emulsions like o/w or w/o, or multiple emulsions like o/w/o or w/o/w.

By comparing the o/w emulsions with xylene or cyclohexane as the oil phase of poly(ethylene oxide) (PEO) linear and star polymers with crosslinked PDVB core, Tilton *et al.* showed that star polymers had a higher degree of absorption, yielded a lower interfacial tension and a higher dilatational elasticity due to their structural compactness.<sup>120</sup> Furthermore, star polymers could also induce spontaneous emulsification to give water-inxylene emulsions if the PEO star polymers were first dispersed in the xylene phase, due to the Marangoni flow created by nonuniformities in the local interfacial tension. An *et al.* synthesized core-crosslinked star polymers with three different hydrophilic arms, poly(N,N'-dimethyl acrylamide) (PDMA), poly(poly(ethylene glycol) methyl ether methacrylate) (PPEGMA), and poly(2-methoxyethyl acrylate-*co*-poly(ethylene glycol) methyl ether acrylate) (P(MEA-*co*-PEGA)), that could stabilize toluene-in-water or benzene-in-water emulsions.<sup>121</sup> Jin *et al.* synthesized 4-arm star polymers with a porphyrin core and hydrophilic arms.<sup>122</sup> The arms were composed of poly(methyloxazoline)-*block*-poly(ethyl oxazoline) (PMOX-*b*-PEOX) diblock copolymers with a strongly hydrophilic PMOX block and a weakly hydrophilic PEOX block. The color of the porphyrin enabled visualizing the assembly of the star copolymers at the chloroform-water interface. The emulsion was used as a template for sol-gel reactions of tetraethyl orthosilicate (TEOS) to prepare hollowed spheres.

The effect of arm length and arm numbers on the properties of emulsions, such as droplet size, interfacial tension, and internal phase fraction, have been systematically investigated. Matyjaszewski et al. developed core-crosslinked star polymers with uniform arms of PEO or mixed arms of PEO and poly(butyl acrylate) (PBA).<sup>70</sup> Hydrophilic PEO arms gave o/w emulsions with xylene as the oil phase while with PBA introducing hydrophobicity to the miktoarm copolymers, w/o emulsions were obtained, as shown in Fig. 3. Star polymers with uniform, loosely packed arms resulted in lower interfacial energy than densely packed arms, due to better exposure of the hydrophobic core to the oil phase. Li and Wang et al. star polymers hexa(eugenol) synthesized with cyclotriphosphazene (HECTP) core and precisely controlled the number of PEG arms.<sup>88</sup> In comparison to stars with two arms, which are more like Gemini surfactants, stars with 4 or 6 arms are more like Pickering surfactants and could stabilize xylenein-water HIPEs. It turned out the star polymers with less and shorter arms gave a lower surface tension and higher emulsification efficiency due to the lower compactness of the polymers and higher flexibility to reconfigure to expose the hydrophobic core to the oil phase. The impact of arm length and number on the emulsion type (simple emulsion or multiple emulsion) was investigated by Ma et al., where star polymers with the number of poly(lactic acid) (PLA) arms ranging from 2 to 64 were synthesized.<sup>123</sup> The arms were soluble in THF. The hydroxyl groups at the end of each arm and the unreacted sites

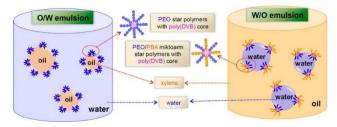


Figure 3. Schematic representation of star polymers with uniform PEO arms or mixed PEO/PBA arms as stabilizers for o/w or w/o emulsions. Reproduced with permission from American Chemical Society (ref. 70), Copyright (2012).

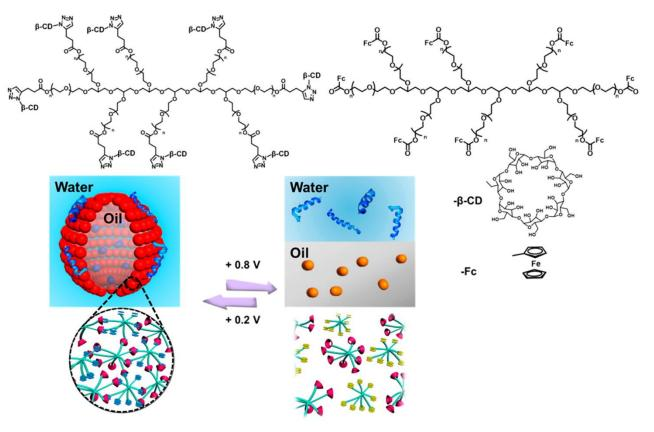
of the initiator core have high affinity with the glycerol phase, imparting the star polymers with interfacial activity. The star polymers with higher hydroxy densities favored complicated double or multiple emulsions with larger interfacial areas in comparison to simple THF-in-glycerol emulsions.

Functional arms were widely used to impart stimuliresponsiveness to star polymers. An *et al.* synthesized pHresponsive core-crosslinked star polymers containing poly(N,Ndimethyl aminoethyl methacrylate) (PDMAEMA) as the arms.<sup>119</sup>

At high pH, the arms were deprotonated and gave w/o emulsions due to the better solubility of the arms in the toluene phase. At lower pH, the arms were protonated, and the hydrophilicity increased, which gave intermediate o/w/o and w/o/w multiple emulsions and finally o/w HIPEs. P(MEA-co-PEGA), which is responsive to salt and temperature, was used as the arms for dual responsive star polymers.<sup>124</sup> Demulsification of the dodecane-in-water HIPEs could be achieved upon heating above the lower critical solution temperature (LCST) of the arms. The stability of the emulsion and demulsification efficiency could be tuned by the addition of kosmotropes and chaotropes. The kosmotropes reduced the cloud point and enhanced the demulsification efficiency while the chaotropes raised the cloud point and enhanced the thermal stability of the emulsions. Gao et al. synthesized dual responsive Y-shaped AB<sub>2</sub> miktoarm star copolymers with two hydrophilic PDMAEMA arms and one hydrophobic PS arm.<sup>72</sup> The star copolymers could stabilize both o/w and w/o emulsions with toluene as the oil phase depending on the volume ratio.

P4VP core.<sup>125</sup> The core cross-linked supramolecular polymer particles could stabilize o/w emulsion with styrene, benzene, or chloroform as the oil phase. The PNIPAM shells would collapse upon heating, thus triggering demulsification, imparting thermal responsiveness to the emulsions. The emulsions also had light- and competitive guest-responsiveness. The supramolecular linkages between the core and the shell could be cleaved by the UV-induced transition from *trans*-azobenzene to *cis*-azobenzene, the latter of which does not bind with  $\beta$ -CD. The linkages could also be cleaved with the addition of a guest with a higher binding affinity with  $\beta$ -CD so that the azo groups were expelled.

Compared with previously summarized research that used individual star polymers as emulsifiers, Yuan and Wang *et al.* used two different 8-arm PEG star polymers end-functionalized with CD or ferrocene (Fc) groups to form microgels via host-guest interactions, as shown in **Fig. 4**.<sup>39</sup> The microgels could stabilize o/w Pickering emulsions with hexane as the oil phase. The host-guest interaction could be cleaved with oxidation



Demulsification could be triggered with increasing pH, and phase inversion from o/w to o/w/o emulsion could be achieved upon heating under moderate stirring.

Supramolecular chemistries offered another approach to corecrosslinked structures. Gao *et al.* synthesized  $\beta$ -cyclodextrinterminated poly(N-isopropyl acrylamide) (PNIPAM- $\beta$ -CD) and azobenzene-capped poly(4-vinyl pyridine) (P4VP-azo) that formed supramolecular diblock copolymers through the inclusion interaction between the  $\beta$ -CD host and the azobenzene guest then self-assembled into core-shell polymer particles in the aqueous phase followed by cross-linking of the potential stimulus and reformed with a reduction potential stimulus. The Pickering emulsion was used for enzymecatalyzed reactions, where the stimulated demulsification enabled convenient product separation and enzyme recycling. In addition to acting as emulsifiers at the oil-water interface, star polymers could also serve as interfacial connectors for gels, for example, core-crosslinked miktoarm star copolymers containing PBA and poly ((oligo (ethylene glycol) methacrylate) (POEGMA) as the arms developed by Matyjaszewski *et al.*<sup>126</sup> Two layers of consecutively synthesized gels could be mechanically connected with the star polymers acting as an

#### This journal is © The Royal Society of Chemistry 20xx

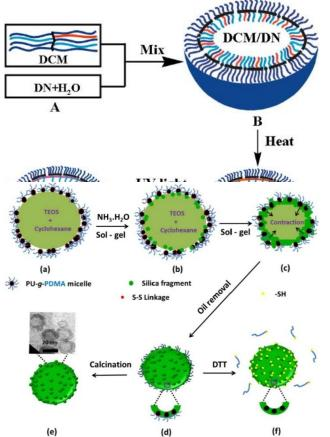
J. Name., 2013, 00, 1-3 | 5

interfacial compatibilizer and sufficient diffusivity of the monomer of the secondly synthesized layer.

#### 2.4 Graft polymers

**Review** 

Amphiphilic graft copolymers with flexible backbones could be used as conventional emulsifiers. For example, ternary graft copolymers have three different polymer chains grafted onto a polymer backbone. One of the grafts is hydrophilic, and another one is hydrophobic to ensure strong absorption at the oil-water interface. Crosslinking of the third graft could enhance the structural integrity for the encapsulation of nanoparticles and drugs. Hu et al. synthesized a series of ternary graft copolymers by click chemistries, which stabilized decahydronaphthalene-inwater (DN-in-water) emulsions. The ternary graft copolymers could be divided into two categories according to the solubility of the third graft. A third graft soluble in neither oil nor water could form a thin membrane and separate the two phases, which, after cross-linking, could further stabilize the emulsion, as shown in Fig. 5.89,127 A third graft soluble in the aqueous phase could give partially cross-linked coronas.128,129



In the first category, water-soluble poly(ethylene glycol) methyl ether (MPEG), oil-soluble PS, and a third poly(2-cinnamoyloxyethyl methacrylate) (PCEMA) polymer chain, which is soluble in neither oil nor water, were grafted onto the polymer backbone. The MPEG and PS chains extended into aqueous and oil phase accordingly, and PCEMA chains formed a thin membrane at the oil-water interface followed by photocrosslinking.<sup>89</sup> Fe<sub>3</sub>O<sub>4</sub> nanoparticles could be encapsulated in the

oil phase so that the capsules could be captured by external magnetic field then redispersed by shaking without significant deterioration.<sup>127</sup>

In the second category, water-soluble PAA was used instead of PCEMA and cross-linked with diamine.<sup>128</sup> Since both PAA and MPEG are water-soluble, nanocapsules with partially crosslinked coronas were obtained. The permeability of the nanocapsules could be tuned by changing the ratio between PAA and MPEG. Furthermore, PAA imparted the emulsion with pH responsiveness, where demulsification could be triggered by decreasing pH. The emulsion was used for in-cell releasing of doxorubicin, due to the comparatively low pH of cytosols.<sup>129</sup> In addition to conventional emulsifiers, graft copolymers can also self-assemble into micelles and act as Pickering emulsifiers. Gao et al. synthesized polyurethane-graft-poly(N,N-dimethyl acrylamide) (PU-g-PDMA) with hydrophobic PU backbone and hydrophilic PDMA side chains.<sup>90</sup> The graft copolymers could self-assemble in the aqueous phase to form core-shell micelles that could later stabilize toluene-in-water Pickering emulsions when the aqueous dispersion of the micelles was homogenized with toluene. The micelles were supposed to hold their structural integrity and act as Pickering emulsifiers since the cores of the micelles were insoluble in water and oil. The same group also connected the PMDA side chains to the PU backbone by cleavable S-S linkages, which imparted redoxresponsiveness.130 The cyclohexane-in-water Pickering emulsion stabilized by the micelles could be demulsified by reducing agents, for example, dithiothreitol. The Pickering emulsion stabilized with redox-responsive PU-g-PDMA was then used as a template for interfacial sol-gel reactions to prepare hollowed SiO<sub>2</sub> microspheres, as shown in Fig. 6.131 Mixtures of TEOS and cyclohexane were used as the oil phase, and the sol-gel reaction was triggered by pH adjustment. Since the hydrophobic PU cores preferentially segregated to the oilwater interface, they were entrapped in the formed SiO<sub>2</sub> layers. Cleavage of the S-S bonds left many thiol groups at the surface of the hollowed sphere, which could later be used for adsorbing toxic metal ions, for example, Pb<sup>2+</sup>.

Compared to synthetic graft copolymers, CNCs are rigid prolate spheroidal crystals and always behave as Pickering emulsifiers. CNSs also have several advantages, such as availability from natural sources, biodegradability, and environmental compatibility. CNCs prepared with sulfuric acid hydrolysis of cellulose are hydrophilic and are easily dispersible in the aqueous phase. The surfaces of CNCs are negatively charged due to the anionic sulfate half-ester groups.<sup>132</sup> The inherent negative charge precludes the adsorption of the CNCs to the oil/water interface.<sup>133</sup> The electrostatic interaction between surface charges could be screened by salt or reduced by functionalization.

There are generally two methods to modify CNCs with polymers, where the polymer chains are chemically connected or physically absorbed on the surface of CNCs. With the hydroxy groups on the surface, end-functionalized polymer chains could be grafted onto the CNCs, and polymer chains could be grafted from the CNCs by polymerization reactions, such as nitroxidemediated radical polymerization (NMP), reversible

addition–fragmentation chain-transfer polymerization (RAFT), and atom transfer radical polymerization (ATRP).<sup>134</sup> Physical absorption of polymers, for example, hydroxyethyl- or methylcellulose, could also be used to enhance emulsification efficiency.<sup>135,136</sup> CNCs modified with responsive polymers gave emulsions where on-demand demulsification could be achieved with temperature, pH, and CO<sub>2</sub>.<sup>137-139</sup> The emulsions stabilized by polymer-modified CNCs have broad applications, including emulsion polymerization<sup>140</sup> and the production of HIPEs gels.<sup>141</sup> We summarize the recently published works about polymergrafted CNCs as emulsifiers at the oil-water interface.

Emulsions stabilized with polymer-grafted CNCs were widely used for polymerization reactions, which could be performed in either the dispersed phase of the emulsion to give polymer latexes or the continuous phase to provide microporous hydrogels. In the former case, Wang and Chen et al. synthesized poly(vinyl tetrazole-random-butyl acrylate) grafted CNCs (P(VTr-BA)-g-CNC, where random copolymers have higher functional group densities in comparison to end-functionalized polymer chains.<sup>140</sup> The hydrophobicity of BA groups of the grafted side chains were essential to stabilize the Pickering emulsions. Methyl methacrylate-in-water (MMA-in-water) Pickering emulsions could be stabilized, followed by polymerization to give spherical PMMA particles. Styrene-in-water Pickering emulsions stabilized by polymer-grafted CNCs were reported by Ni et al.142 and Cunningham et al.143 for emulsion polymerization to prepare PS particles. In the latter case, Wang al. synthesized poly(2-(3-(6-Methyl-4-oxo-1,4et dihydropyrimidin-2-yl)ureido)ethyl methacrylate) methacrylate) grafted CNCs (CNC-g-PUPyMA), which were used stable dodecane-in-water HIPEs.141 HIPEs-templated to microporous hydrogels were prepared through polymerization in the continuous aqueous phase. The PUPyMA not only introduced hydrophobicity to the CNCs to ensure the absorption at the oil-water interface but also formed quadruple hydrogen bonding to further enhance the emulsion stability and assist the formation of microporous hydrogels.

In addition to emulsion polymerizations, grafted CNCs could also be used to generate stimuli-responsive Pickering emulsions. Thermal responsive polymers with LCST such as PNIPAM,<sup>137</sup> poly[2-isopropoxy-2-oxo-1,3,2-dioxaphospholane] (PIPP),<sup>144</sup> POEGMA,<sup>145</sup> pH-responsive polymers with reversible protonation and deprotonation processes like poly(methacrylic acid) (PMAA),<sup>145</sup> CO<sub>2</sub>-responsive polymers such as poly(N-3-(dimethylamino) propyl methacrylamide) (PDMAPMAm)<sup>139</sup> and poly(N,N-(diethylamino)ethyl methacrylate) (PDEAEMA),<sup>139</sup> and dual responsive polymers like PDMAEMA<sup>138</sup> were used for modifying CNCs.

Figure 6. Schematic representation of the preparation of hollow  $SiO_2$  microspheres with thiol-rich surfaces by Pickering emulsion directing sol-gel process. Reproduced with permission from Elsevier B.V. (ref. 131), Copyright (2020).

The styrene-in-water emulsions stabilized by CNC-g-P(DMAPMAm-co-S) or CNC-g-P(DEAEMA-co-S) were CO<sub>2</sub> responsive, where the pH was reversibly tuned by purging N<sub>2</sub> or CO<sub>2</sub>.<sup>139</sup> The macroalkoxyamines could be protonated upon purging CO<sub>2</sub> and deprotonated upon purging N<sub>2</sub> so that the

**Review** 

hydrophobicity of the polymer graft could be tuned for ondemand demulsification. PNIPAM is widely known for its LCST in the aqueous phase. Rojas et al. synthesized PNIPAM-g-CNC, where the PNIPAM brushes screened the electrostatic repulsions between CNCs.137 Despite the hydrophilicity of PNIPAM brushes, they can still be used to impart CNCs with interfacial activities, since the isopropyl groups have a higher affinity to the oil phase. The PNIPAM-g-CNC was used to stabilize heptane-in-water emulsion, which could be demulsified upon heating due to the aggregation of the grafted CNCs. Iwasaki et al. modified the CNCs with PIPP (CNC-q-PIPP).<sup>144</sup> Polyphosphoester, another candidate with good performance in biocompatibility and biodegradability, has also been used as an LCST trigger. The modified CNCs have higher interfacial activity due to the hydrophobicity imparted with the PIPP brushes. The CNC-g-PIPP was used to stabilize heptane-inwater Pickering emulsion, where the demulsification could be triggered when the emulsion was heated above LCST of PIPP. Tam et al. synthesized PDMAEMA grafted CNCs (PDMAEMA-g-CNC), where PDMAEMA imparted the CNCs with both thermal and pH responsiveness.<sup>138</sup> O/w Pickering emulsions with toluene or heptane as the oil phase could be stabilized with deprotonated PDMAEMA chains. Demulsification could be triggered when PDMAEMA chains were protonated at decreasing pH or underwent coil-globule transition above its LCST. Tam et al. also synthesized grafted CNCs with binary brushes of POEGMA and PMAA (CNC-POEGMA-PMAA), which could stabilize heptane-in-water Pickering emulsions at low temperature and high pH.145 The POEGMA brushes imparted thermal responsiveness to the emulsions, where the hydrogen bonds between the ether and water was disrupted at elevated temperature, thus the grafted CNCs will associate, triggering demulsification. The PMAA imparted pH responsiveness, where the carboxyl groups of MAA were protonated at decreased pH, formed hydrogen bonding with ethylene glycol and triggered the aggregation of grafted CNCs thus demulsification, as shown in Fig. 7.

Compared to chemically grafting polymer brushes on CNCs, physical absorption is less time-consuming and more environmentally friendly. Cranston et al. mixed CNCs with different water-soluble polymers, such as hydroxyethylcellulose (HEC) or methylcellulose (MC), so that the polymers could absorb onto the CNCs.<sup>135</sup> Synergistic stabilization was observed when the polymer-absorbed CNCs were used to stabilize dodecane-in-water Pickering emulsions, which means the emulsion droplets are smaller and the stability of the emulsion is higher with the polymer-absorbed CNCs than either of the components alone at the same concentration. Furthermore, MC could be used as a thickening agent to give gel-like structured emulsion upon heating above its cloud point. Cranston et al. also discovered that with the addition of tannic acid, the oil phase could be freeze-dried to give corn oil powder and redispersed into an emulsion by shaking, indicating that complexation between tannic acid and the polymer absorbed CNCs protected the oil droplets from coalescence even when the aqueous phase is dried.<sup>136</sup> This opened possibilities for food,

cosmetic, and pharmaceutical-related applications where

**Review** 

drying the o/w emulsions is required. Compared with covalent bonds, graft copolymers could be prepared through dynamic bonds which could easily be cleaved by external stimuli. Cheng and Gao *et al.* synthesized poly[(N,Ndimethyl acrylamide)-*statistical*-(3-acrylamidophenylboronic acid)] (PDMA-*stat*-PAPBA) copolymers and PS with *cis*-diol terminals (PS(OH)<sub>2</sub>) separately.<sup>146</sup> The hydrophilic PDMA-*stat*-



Figure 7. Schematic representation of the pH-responsive Pickering emulsions stabilized by CNC-POEGMA-PMAA. Reproduced with permission from American Chemical Society (ref. 145), Copyright (2016).

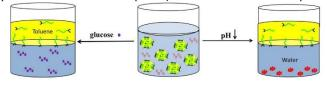
PAPBA and the hydrophobic  $PS(OH)_2$  could assemble at the toluene-water interface through B-O bonds and stabilize the o/w emulsions. The B-O bonds linking the backbone and the sidechains could be cleaved by external triggers, such as decreasing pH or the addition of glucose, as shown in **Fig. 8**.

Graft copolymers could be prepared by supramolecular chemistry, where different polymer chains were connected through noncovalent bonds, like host-guest interactions. Combining the host-guest inclusion interaction and dynamic C=N bonds, Cheng and Gao *et al.* developed an amphiphilic graft copolymer with two types of dynamic processes. Poly(methyl methacrylate)-*block*-poly(((4-adamantaneimino)methyl)phenyl methacrylate) (PMMA-*b*-PAMPMA) was used as a hydrophobic backbone, where the adamantane groups could be used for host-guest inclusion interaction with  $\beta$ -CD terminated hydrophilic PNIPAM (PNIPAM- $\beta$ -CD) to give supramolecular graft copolymers.<sup>147</sup> The xylene-in-water Pickering emulsion stabilized by the graft copolymer core-shell particles could be broken with the temperature increased above LCST of PNIAM or the addition of HCl to cleave the C=N linkage.

#### 2.5 Bottlebrush polymers

Graft copolymers are generally prepared with "grafting to" or "grafting from" methods where the steric hindrance limited the grafting density of side chains. Compared with graft copolymers, bottlebrush copolymers have a high grafting density. In most cases, at least one side chain is grafted to each repeating unit. "Grafting through" method is widely used to ensure the high grafting density. The steric hindrance introduced by densely packed brushes forces the polymer backbone to extend and reduce entanglement. Compared with linear diblock copolymers, amphiphilic bottlebrush copolymers have a stronger affinity at the oil-water interface.

Verduzco *et al.* synthesized thermal responsive bottlebrush copolymers with PNIPAM as the brushes.<sup>148</sup> Although both the bottlebrush polymers and linear PNIPAM homopolymers can lower the interfacial energy between chloroform and water by one order of magnitude, stable emulsions could only be obtained with the linear homopolymers, indicating the inability of the bottlebrush copolymer to stabilize highly curved interface. Compared with uniformly grafted bottlebrush polymers, amphiphilic heterografted bottlebrush copolymers gave higher emulsification efficiencies. Matyjaszewski *et al.* synthesized heterografted bottlebrush copolymers with hydrophilic PEO brushes and hydrophobic PBA brushes.<sup>71</sup> The bottlebrush copolymers gave stable w/o emulsions (xylene or cyclohexane as the oil phase) with enhanced adsorption



< PS(OH)<sub>2</sub> ~ PDMA-stat-PAPBA \*\* PDMA-stat-PAPBA/glucose complex # PDMA-stat-PAPBA aggregate

Figure 8. Schematic representation of the responsive o/w emulsion stabilized by amphiphilic PDMA-*stat*-PAPBA-*g*-PS supramolecular graft copolymers. Reproduced with permission from American Chemical Society (ref. 146), Copyright (2018).

compared to their linear diblock copolymer analogs, as shown in Fig. 9. It was shown that increasing number fraction or length of the hydrophilic grafts or decreasing the solubility of the hydrophilic grafts in the oil phase imparted a higher affinity of the bottlebrush copolymers to the aqueous phase and higher emulsification efficiency. Star-like polymers with shorter backbone could stabilize larger interfacial area compared with bottlebrush copolymers due to lower structural compactness. Tilton et al. used interfacial dilatational rheology to study the PEO/PBA heterografted bottlebrush copolymers at xylenewater interface and found that increased hydrophilicity with longer PEO arms leads to increased modulus, non-hysteretic stress-strain enhanced emulsification response, and efficiency.97

Double-brush copolymers refer to a particular category of bottlebrush copolymers, where two different brushes are connected to each repeating unit of the polymer backbone. Double brush copolymers are usually synthesized with the "grafting through" method, where diblock copolymers with a polymerizable group at the junction point of the two blocks acted as macromonomers. Compared with statistical bottlebrush copolymers with two brushes randomly connected

to the backbone, double-brush copolymers enabled precise control of the stoichiometric ratio between the two brushes and their uniform distribution along the backbone, which favored the formation of well-defined Janus conformations.

Cheng et al. synthesized double-brush copolymers from a macromonomer with PS and PLA as the two brushes and exonorbornene groups at the block junctions.<sup>149</sup> The Janus conformation of the double-brush copolymers was successfully visualized with TEM and atomic force microscopy (AFM). The same group also synthesized double-brush copolymers from diblock copolymer macromonomers containing hydrophilic PEO blocks, hydrophobic PLA blocks, and exo-norbornene junctions.<sup>150</sup> Compared with the diblock copolymer macromonomers, the double-brush copolymers protected the o/w emulsions (toluene as the major component of the oil phase and hexadecane as the hydrophobe) against coalescence due to their restricted diffusion in the continuous aqueous phase. Cheng et al. also synthesized double-brush copolymers containing PEO and PS as the two brushes and additional RAFT active sites at the end of PS chains.<sup>151</sup> The styrene-in-water emulsions stabilized by the double-brush copolymers could be

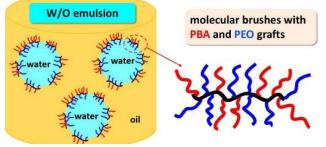
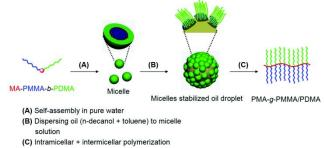


Figure 9. Schematic representation of w/o emulsion stabilized with heterografted bottlebrush copolymers. Reproduced with permission from American Chemical Society (ref. 71), Copyright (2017).

used for RAFT polymerization, where the double-brush copolymers served not only as surfactants but also as RAFT agents to polymerize styrene, yielding polymer latexes. With divinylbenzene present as a crosslinker, vesicular polymer nanoparticles were obtained from cross-linking polymerization. Grafting through polymerization usually suffers a low concentration of the polymerizable groups and a strong steric poorly controlled *M*<sub>w</sub>. When hindrance, thus the macromonomers form core-shell micelles, the polymerizable groups could be concentrated at the boundary of the core-shell micelles, promoting intra-micelle polymerization. Furthermore, when the core-shell micelles formed Janus conformations at the oil-water interface with the core and shell extending into oil and aqueous phases separately, the polymerizable groups become even more exposed, enabling inter-micelle polymerization to higher  $M_w$ . Gao et al. prepared poly(methyl methacrylate)*block*-poly(N,N-dimethyl acrylamide) (PMMA-*b*-PDMA) diblock macromonomers that had a methacryloyl group at the junction of the two blocks for grafting through polymerization.<sup>152</sup> The diblock macromonomer could first form micelles in the aqueous phase, then stabilize o/w Pickering emulsions (a mixture of ndecanol and toluene as the oil phase) with the hydrophobic cores and hydrophilic shells extending into oil and aqueous

phases and the methacryloyl groups residing at the boundary, as shown in Fig. 10. With the mobility of the core improved with a co-solvent, the polymerization at the oil-water interface gave high molecular weights since the Janus conformation of the micelles that formed at the interface helped to overcome the hindrance from the micelle shells and enabled inter-micelle propagation. In another case, for the micelle-assisted graftingthrough strategy developed by Gao et al., the polymerizable vinyl groups were placed at the end of the PDMA block of diblock copolymers.<sup>153</sup> PDMA-*b*-PNIPAM The diblock macromonomers first formed core-shell micelles at elevated temperature, followed by radical polymerization, which only proceeded within every single micelle, due to the hindrance produced by looped PDMA blocks. The prepared core-shell bottlebrush copolymers with diblock copolymers as the brushes stabilized thermal-responsive toluene-in-water emulsions, which could be demulsified upon heating above the LCST of the PNIPAM.

Instead of being used as polymer emulsifiers, bottlebrush polymers with interfacial activity can also be used as a template to prepare composite emulsifiers. Yang *et al.* synthesized



poly(ethylene oxide)-*block*-poly(2-methacryloyloxyethyl pentynoate-*graft*-poly(acrylic acid))-*block*-polystyrene (PEO-*b*-

Figure 10. Schematic representation of the synthetic route of PMA-g-PMMA/PDMA double-brush copolymers through o/w Pickering emulsions with inter-micelle propagation. Reproduced with permission from Royal Society of Chemistry (ref. 152), Copyright (2016).

P(MAPA-g-PAA)-b-PS), where the middle bottlebrush block was converted into composite nanorods, that stand vertically at the oil-water interface, due to the amphiphilicity imparted by the PEO and PS linear polymers on two ends.<sup>154</sup> Magnetic responsive emulsions were obtained with polymer/Ni composite Janus nanorods.

### 3. Conclusion and perspective

The developments in synthesis have enabled the preparation of polymers with advanced branched architectures. In comparison to their linear analogs, polymers with advanced architectures have several advantages, including higher emulsification efficiency, higher emulsion stability against coalescence, greater versatilities for on-demand demulsification, interdroplet interactions, encapsulation for catalytic and delivery related applications, acting as both emulsifiers and macroinitiators for polymerization reactions. and compatibilization for gels. This review summarizes some of the

#### **Review**

developments in the past decade using polymers with advanced architectures as conventional amphiphilic emulsifiers, A-B-A type Gemini emulsifiers, and Pickering emulsifiers, including polymersomes assembled with block copolymers, branched polymers with multiple branching points, star polymers with well-defined small molecule or cross-linked polymer cores and uniform or mixed arms, graft copolymers with binary or tertiary grafts of varying grafting density on both flexible polymer backbones and rigid CNCs, and bottlebrush copolymers with densely packed side chains. Dynamically cleavable covalent bonds, supramolecular interactions like host-guest interaction, together with other properties of polymers like LCST and pHdepending protonation of polyelectrolytes, were applied to design stimuli-responsive polymers, where on-demand demulsification could be achieved with temperature, pH, CO<sub>2</sub>, potential field, or the addition of certain chemicals. The versatility of polymers opens possibilities for multi-functional emulsifiers. Despite some studies about the effects of the composition of branched, star, and bottlebrush copolymers on the emulsification properties, 71,105,123 the relationship between the chemical composition of the polymers and the emulsification properties remains mostly unknown. The detailed conformations adopted by each polymer chain has a direct impact on the interfacial area covered by emulsifiers and the interfacial energy, thus the protection of dispersed droplets against coalescence. However, current studies relied more on macroscopic properties obtained from tensiometry, dynamic light scattering, and microscopy. Details about the kinetics of the absorption of polymers at the oil-water interface and the conformational evolution of the polymer chains during absorption have yet to be understood. Detailed studies of the relationship between the composition of polymer emulsifiers and the emulsification behavior and a deeper understanding of the molecular conformation at the oil-water interface will guide emulsifier design in the future.

The polymer emulsifiers with advanced architectures might even be able to lock in the non-equilibrium interfacial shape, thus break the boundary between the studies regarding emulsions and reconfigurable liquid-liquid interfaces for a broader range of applications, like 3D printing.<sup>155</sup> Polymers with particulate assemblies, like nanoparticles and nanorods, will also open the possibility for water-in-water emulsions.156-158 Completely unexplored is the possibility of patterning the surface of droplets using Janus-type star copolymers or bottlebrush copolymers. Non-favorable interactions between the oil-soluble portions and water-soluble portions of the Janustype stars will lead to a 2D phase separation that can be kinetically trapped, yielding surface morphologies ranging from bicontinuous spinodal morphologies to patchy surfaces obtained by coarsening processes and to Janus-type striped surfaces. In addition to their use as emulsifiers, star polymers, like polymer grafted nanoparticles,<sup>159</sup> also have potential to be used as compatibilizers for immiscible polymer blends. Bottlebrush block copolymers comprising two hydrophobichydrophilic bottlebrush-random-copolymer blocks, like (Arandom-B)-block-(A-random-C), where A is hydrophilic brush while B and C are immiscible hydrophobic brushes, can be used

#### **Materials Chemistry Frontiers**

as emulsifiers at the oil-water interface. Surface morphological characteristic mimicking linear diblock copolymers will be achieved, having all the classic morphologies but in 2D. The size of the heterogeneities at the interface will be dictated by the lengths of the blocks in the bottlebrush copolymer. In all cases, the interface can be responsive to applied external forces and external stimuli.

#### **Conflicts of interest**

There are no conflicts to declare.

#### Acknowledgements

This work was supported by the U.S. Department of Energy, Office of Science, Office of Basic Energy Sciences, Materials Sciences and Engineering Division under contract No. DE-AC02-05-CH11231 within the Adaptive Interfacial Assemblies Towards Structuring Liquids program (KCTR16) and the Army Research Office under contract W911NF-17-1-0003.

#### References

- 1 N. Garti and C. Bisperink, Double emulsions: progress and applications, *Curr. Opin. Colloid Interface Sci.*, 1998, **3**, 657-667.
- 2 C. Gallegos and J. M. Franco, Rheology of food, cosmetics and pharmaceuticals, *Curr. Opin. Colloid Interface Sci.*, 1999, **4**, 288-293.
- 3 D. J. McClements and E. A. Decker, Lipid oxidation in oil-inwater emulsions: Impact of molecular environment on chemical reactions in heterogeneous food systems, *J. Food Sci.*, 2000, **65**, 1270-1282.
- 4 D. Guzey and D. J. McClements, Formation, stability and properties of multilayer emulsions for application in the food industry, *Adv. Colloid Interface Sci.*, 2006, **128-130**, 227-248.
- 5 D. J. McClements, Critical review of techniques and methodologies for characterization of emulsion stability, *Crit. Rev. Food Sci. Nutr.*, 2007, **47**, 611-649.
- 6 E. Dickinson, Food emulsions and foams: Stabilization by particles, *Curr. Opin. Colloid Interface Sci.*, 2010, **15**, 40-49.
- 7 M. Golding and T. J. Wooster, The influence of emulsion structure and stability on lipid digestion, *Curr. Opin. Colloid Interface Sci.*, 2010, **15**, 90-101.
- D. J. McClements, Edible nanoemulsions: fabrication, properties, and functional performance, *Soft Matter*, 2011, 7, 2297-2316.
- 9 D. J. McClements and J. Rao, Food-grade nanoemulsions: formulation, fabrication, properties, performance, biological fate, and potential toxicity, *Crit. Rev. Food Sci. Nutr.*, 2011, 51, 285-330.
- 10 E. Dickinson, Use of nanoparticles and microparticles in the formation and stabilization of food emulsions, *Trends Food Sci. Technol.*, 2012, **24**, 4-12.
- 11 M. M. Fryd and T. G. Mason, Advanced nanoemulsions, *Annu. Rev. Phys. Chem.*, 2012, **63**, 493-518.
- 12 D. J. McClements, Advances in fabrication of emulsions with enhanced functionality using structural design principles, *Curr. Opin. Colloid Interface Sci.*, 2012, **17**, 235-245.
- 13 C. H. Choi, J. Kim, J. O. Nam, S. M. Kang, S. G. Jeong and C. S.

Lee, Microfluidic design of complex emulsions, *ChemPhysChem*, 2014, **15**, 21-29.

- 14 J. Tang, P. J. Quinlan and K. C. Tam, Stimuli-responsive Pickering emulsions: recent advances and potential applications, *Soft Matter*, 2015, **11**, 3512-3529.
- 15 A. Gupta, H. B. Eral, T. A. Hatton and P. S. Doyle, Nanoemulsions: formation, properties and applications, *Soft Matter*, 2016, **12**, 2826-2841.
- 16 C. L. G. Harman, M. A. Patel, S. Guldin and G. L. Davies, Recent developments in Pickering emulsions for biomedical applications, *Curr. Opin. Colloid Interface Sci.*, 2019, **39**, 173-189.
- 17 R. X. Bai, L. H. Xue, R. K. Dou, S. X. Meng, C. Y. Xie, Q. Zhang, T. Guo and T. Meng, Light-Triggered Release from Pickering Emulsions Stabilized by TiO2 Nanoparticles with Tailored Wettability, *Langmuir*, 2016, **32**, 9254-9264.
- C. Alava and B. R. Saunders, Effect of added surfactant on temperature-induced gelation of emulsions, *Langmuir*, 2004, 20, 3107-3113.
- 19 A. Y. Koh and B. R. Saunders, Small-angle neutron scattering study of temperature-induced emulsion gelation: the role of sticky microgel particles, *Langmuir*, 2005, **21**, 6734-6741.
- 20 K. Zhang, W. Wu, K. Guo, J. Chen and P. Zhang, Synthesis of temperature-responsive poly(N-isopropyl acrylamide)/poly(methyl methacrylate)/silica hybrid capsules from inverse pickering emulsion polymerization and their application in controlled drug release, *Langmuir*, 2010, 26, 7971-7980.
- 21 A. Y. C. Koh, C. Prestidge, I. Ametov and B. R. Saunders, Temperature-induced gelation of emulsions stabilised by responsive copolymers: A rheological study, *Phys. Chem. Chem. Phys.*, 2002, **4**, 96-102.
- 22 Z. J. Wei, Y. Yang, R. Yang and C. Y. Wang, Alkaline lignin extracted from furfural residues for pH-responsive Pickering emulsions and their recyclable polymerization, *Green Chem.*, 2012, **14**, 3230-3236.
- 23 Z. J. Wei, C. Y. Wang, S. W. Zou, H. Liu and Z. Tong, Chitosan nanoparticles as particular emulsifier for preparation of novel pH-responsive Pickering emulsions and PLGA microcapsules, *Polymer*, 2012, **53**, 1229-1235.
- 24 S. Shahalom, T. Tong, S. Emmett and B. R. Saunders, Poly(DEAEMa-co-PEGMa): a new pH-responsive comb copolymer stabilizer for emulsions and dispersions, *Langmuir*, 2006, **22**, 8311-8317.
- 25 B. T. Nguyen, W. Wang, B. R. Saunders, L. Benyahia and T. Nicolai, pH-responsive water-in-water Pickering emulsions, *Langmuir*, 2015, **31**, 3605-3611.
- 26 L. E. Low, B. T. Tey, B. H. Ong, E. S. Chan and S. Y. Tang, Palm olein-in-water Pickering emulsion stabilized by Fe3O4cellulose nanocrystal nanocomposites and their responses to pH, *Carbohydr. Polym.*, 2017, **155**, 391-399.
- K. Liu, J. Jiang, Z. Cui and B. P. Binks, pH-Responsive Pickering Emulsions Stabilized by Silica Nanoparticles in Combination with a Conventional Zwitterionic Surfactant, *Langmuir*, 2017, 33, 2296-2305.
- 28 H. Liu, C. Wang, S. Zou, Z. Wei and Z. Tong, Simple, reversible emulsion system switched by pH on the basis of chitosan without any hydrophobic modification, *Langmuir*, 2012, 28, 11017-11024.
- 29 J. Li and H. D. Stover, Doubly pH-responsive pickering emulsion, *Langmuir*, 2008, **24**, 13237-13240.
- 30 Q. Lan, C. Liu, F. Yang, S. Liu, J. Xu and D. Sun, Synthesis of bilayer oleic acid-coated Fe3O4 nanoparticles and their application in pH-responsive Pickering emulsions, J. Colloid Interface Sci., 2007, 310, 260-269.
- 31 Q. J. Chen, X. T. Cao, H. Liu, W. Zhou, L. J. Qin and Z. S. An, pHresponsive high internal phase emulsions stabilized by core

cross-linked star (CCS) polymers, *Polym. Chem.*, 2013, **4**, 4092-4102.

- 32 J. I. Amalvy, S. P. Armes, B. P. Binks, J. A. Rodrigues and G. F. Unali, Use of sterically-stabilised polystyrene latex particles as a pH-responsive particulate emulsifier to prepare surfactant-free oil-in-water emulsions, *Chem. Commun.*, 2003, 1826-1827.
- 33 Y. M. Zhang, X. F. Ren, S. Guo, X. F. Liu and Y. Fang, CO2-Switchable Pickering Emulsion Using Functionalized Silica Nanoparticles Decorated by Amine Oxide-Based Surfactants, ACS Sustainable Chem. Eng., 2018, 6, 2641-2650.
- 34 H. H. Li, Q. Li, J. C. Hao, Z. H. Xu and D. J. Sun, Preparation of CO2-responsive emulsions with switchable hydrophobic tertiary amine, *Colloids Surf. A*, 2016, **502**, 107-113.
- 35 Y. Qian, Q. Zhang, X. Q. Qiu and S. P. Zhu, CO2-responsive diethylaminoethyl-modified lignin nanoparticles and their application as surfactants for CO2/N-2-switchable Pickering emulsions, *Green Chem.*, 2014, **16**, 4963-4968.
- 36 P. Liu, W. Lu, W. J. Wang, B. G. Li and S. Zhu, Highly CO2/N2switchable zwitterionic surfactant for pickering emulsions at ambient temperature, *Langmuir*, 2014, **30**, 10248-10255.
- 37 C. Liang, Q. Liu and Z. Xu, Surfactant-free switchable emulsions using CO2-responsive particles, *ACS Appl. Mater. Interfaces*, 2014, **6**, 6898-6904.
- 38 Q. Jiang, N. Sun, Q. Li, W. Si, J. Li, A. Li, Z. Gao, W. Wang and J. Wang, Redox-Responsive Pickering Emulsions Based on Silica Nanoparticles and Electrochemical Active Fluorescent Molecules, *Langmuir*, 2019, **35**, 5848-5854.
- 39 L. Peng, A. Feng, S. Liu, M. Huo, T. Fang, K. Wang, Y. Wei, X. Wang and J. Yuan, Electrochemical Stimulated Pickering Emulsion for Recycling of Enzyme in Biocatalysis, ACS Appl. Mater. Interfaces, 2016, 8, 29203-29207.
- 40 S. J. Yu, D. Y. Zhang, J. Z. Jiang and W. S. Xia, Redox-Responsive Pickering Emulsions Stabilized by Silica Nanoparticles and Ferrocene Surfactants at a Very Low Concentration, ACS Sustainable Chem. Eng., 2019, **7**, 15904-15912.
- 41 H. Yang, H. Zhang, J. Peng, Y. Zhang, G. Du and Y. Fang, Smart magnetic ionic liquid-based Pickering emulsions stabilized by amphiphilic Fe3O4 nanoparticles: Highly efficient extraction systems for water purification, *J. Colloid Interface Sci.*, 2017, **485**, 213-222.
- 42 P. Brown, C. P. Butts, J. Cheng, J. Eastoe, C. A. Russell and G. N. Smith, Magnetic emulsions with responsive surfactants, *Soft Matter*, 2012, **8**, 7545-7546.
- 43 C. Zhao, J. Tan, W. Li, K. Tong, J. Xu and D. Sun, Ca2+ ion responsive pickering emulsions stabilized by PSSMA nanoaggregates, *Langmuir*, 2013, **29**, 14421-14428.
- 44 B. P. Binks, R. Murakami, S. P. Armes and S. Fujii, Effects of pH and salt concentration on oil-in-water emulsions stabilized solely by nanocomposite microgel particles, *Langmuir*, 2006, 22, 2050-2057.
- 45 J. Jiang, Y. Ma, Z. Cui and B. P. Binks, Pickering Emulsions Responsive to CO2/N2 and Light Dual Stimuli at Ambient Temperature, *Langmuir*, 2016, **32**, 8668-8675.
- 46 A. Salonen, D. Langevin and P. Perrin, Light and temperature bi-responsive emulsion foams, *Soft Matter*, 2010, 6, 5308-5311.
- 47 C. Y. Xie, S. X. Meng, L. H. Xue, R. X. Bai, X. Yang, Y. Wang, Z. P. Qiu, B. P. Binks, T. Guo and T. Meng, Light and Magnetic Dual-Responsive Pickering Emulsion Micro-Reactors, *Langmuir*, 2017, **33**, 14139-14148.
- 48 Y. Zhang, S. Guo, X. Ren, X. Liu and Y. Fang, CO2 and Redox Dual Responsive Pickering Emulsion, *Langmuir*, 2017, **33**, 12973-12981.
- 49 F. Leal-Calderon and V. Schmitt, Solid-stabilized emulsions, *Curr. Opin. Colloid Interface Sci.*, 2008, **13**, 217-227.
- 50 P. Brown, C. P. Butts and J. Eastoe, Stimuli-responsive surfactants, *Soft Matter*, 2013, **9**, 2365-2374.

- 51 J. Wu and G. H. Ma, Recent Studies of Pickering Emulsions: Particles Make the Difference, *Small*, 2016, **12**, 4633-4648.
- 52 J. M. Asua, Emulsion polymerization: From fundamental mechanisms to process developments, *J. Polym. Sci., Part A: Polym. Chem.*, 2004, **42**, 1025-1041.
- 53 C. S. Chern, Emulsion polymerization mechanisms and kinetics, *Prog. Polym. Sci.*, 2006, **31**, 443-486.
- 54 S. C. Thickett and R. G. Gilbert, Emulsion polymerization: State of the art in kinetics and mechanisms, *Polymer*, 2007, **48**, 6965-6991.
- 55 E. Ruckenstein, Concentrated emulsion polymerization, *Adv. Polym. Sci.*, 1997, **127**, 1-58.
- 56 E. Bourgeat-Lami and M. Lansalot, Organic/Inorganic Composite Latexes: The Marriage of Emulsion Polymerization and Inorganic Chemistry, *Adv. Polym. Sci.*, 2010, **233**, 53-123.
- 57 A. M. van Herk, Historical Overview of (Mini)emulsion Polymerizations and Preparation of Hybrid Latex Particles, *Adv. Polym. Sci.*, 2010, **233**, 1-18.
- 58 I. Pulko and P. Krajnc, High internal phase emulsion templating--a path to hierarchically porous functional polymers, *Macromol. Rapid Commun.*, 2012, **33**, 1731-1746.
- 59 M. S. Silverstein, PolyHIPEs: Recent advances in emulsiontemplated porous polymers, *Prog. Polym. Sci.*, 2014, **39**, 199-234.
- 60 A. Sanfeld and A. Steinchen, Emulsions stability, from dilute to dense emulsions -- role of drops deformation, *Adv. Colloid Interface Sci.*, 2008, **140**, 1-65.
- 61 I. Capek, Degradation of kinetically-stable o/w emulsions, Adv. Colloid Interface Sci., 2004, **107**, 125-155.
- 62 A. Kabalnov, Ostwald ripening and related phenomena, J. Dispersion Sci. Technol., 2001, 22, 1-12.
- 63 A. Kabalnov, Thermodynamic and theoretical aspects of emulsions and their stability, *Curr. Opin. Colloid Interface Sci.*, 1998, **3**, 270-275.
- 64 Y. Yang, Z. Fang, X. Chen, W. Zhang, Y. Xie, Y. Chen, Z. Liu and W. Yuan, An Overview of Pickering Emulsions: Solid-Particle Materials, Classification, Morphology, and Applications, *Front. Pharmacol.*, 2017, **8**, 287.
- 65 Y. Chevalier and M. A. Bolzinger, Emulsions stabilized with solid nanoparticles: Pickering emulsions, *Colloids Surf. A*, 2013, **439**, 23-34.
- 66 B. P. Binks and S. O. Lumsdon, Influence of particle wettability on the type and stability of surfactant-free emulsions, *Langmuir*, 2000, **16**, 8622-8631.
- 67 B. P. Binks, Particles as surfactants similarities and differences, *Curr. Opin. Colloid Interface Sci.*, 2002, **7**, 21-41.
- 68 R. Aveyard, B. P. Binks and J. H. Clint, Emulsions stabilised solely by colloidal particles, *Adv. Colloid Interface Sci.*, 2003, 100, 503-546.
- 69 R. Aveyard, Can Janus particles give thermodynamically stable Pickering emulsions?, *Soft Matter*, 2012, **8**, 5233-5240.
- 70 W. Li, Y. Yu, M. Lamson, M. S. Silverstein, R. D. Tilton and K. Matyjaszewski, PEO-Based Star Copolymers as Stabilizers for Water-in-Oil or Oil-in-Water Emulsions, *Macromolecules*, 2012, 45, 9419-9426.
- 71 G. J. Xie, P. Krys, R. D. Tilton and K. Matyjaszewski, Heterografted Molecular Brushes as Stabilizers for Water-in-Oil Emulsions, *Macromolecules*, 2017, **50**, 2942-2950.
- 72 H. Li, D. G. Yang, Y. Gao, H. M. Li and J. X. Xu, Dual responsive macroemulsion stabilized by Y-shaped amphiphilic AB(2) miktoarm star copolymers, *RSC Adv.*, 2015, **5**, 96377-96386.
- 73 E. M. Herzig, K. A. White, A. B. Schofield, W. C. Poon and P. S. Clegg, Bicontinuous emulsions stabilized solely by colloidal particles, *Nat. Mater.*, 2007, **6**, 966-971.
- 74 M. E. Cates and P. S. Clegg, Bijels: a new class of soft materials, Soft Matter, 2008, 4, 2132-2138.
- 75 W. C. Griffin, Classification of Surface-Active Agents by HLB, J. Soc. Cosmet. Chem., 1949, **1**, 311-326.

- 76 M. Pathak, Nanoemulsions and Their Stability for Enhancing Functional Properties of Food Ingredients, *Nanotechnol. Appl. Food*, 2017, 5, 87-106.
- P. J. Wilde, Improving Emulsion Stability Through Selection of Emulsifiers and Stabilizers, *Reference Module in Food Science*, 2019, DOI: 10.1016/b978-0-08-100596-5.22337-8.
- 78 N. R. Cameron and D. C. Sherrington, High internal phase emulsions (HIPEs) - Structure, properties and use in polymer preparation, *Adv. Polym. Sci.*, 1996, **126**, 163-214.
- 79 A. Khodabandeh, R. D. Arrua, F. R. Mansour, S. C. Thickett and E. F. Hilder, PEO-based brush-type amphiphilic macro-RAFT agents and their assembled polyHIPE monolithic structures for applications in separation science, *Sci. Rep.*, 2017, **7**, 7847.
- 80 J. V. Weaver, S. P. Rannard and A. I. Cooper, Polymermediated hierarchical and reversible emulsion droplet assembly, *Angew. Chem. Int. Ed.*, 2009, **48**, 2131-2134.
- 81 J. M. Ren, T. G. McKenzie, Q. Fu, E. H. Wong, J. Xu, Z. An, S. Shanmugam, T. P. Davis, C. Boyer and G. G. Qiao, Star Polymers, *Chem. Rev.*, 2016, **116**, 6743-6836.
- 82 K. Khanna, S. Varshney and A. Kakkar, Miktoarm star polymers: advances in synthesis, self-assembly, and applications, *Polym. Chem.*, 2010, **1**, 1171-1185.
- 83 A. Blencowe, J. F. Tan, T. K. Goh and G. G. Qiao, Core crosslinked star polymers via controlled radical polymerisation, *Polymer*, 2009, **50**, 5-32.
- 84 K. Inoue, Functional dendrimers, hyperbranched and star polymers, *Prog. Polym. Sci.*, 2000, **25**, 453-571.
- 85 N. Hadjichristidis, S. Pispas, M. Pitsikalis, H. latrou and C. Vlahos, Asymmetric star polymers: Synthesis and properties, *Adv. Polym. Sci.*, 1999, **142**, 71-127.
- 86 N. Hadjichristidis, Synthesis of miktoarm star (mu-star) polymers, J. Polym. Sci., Part A: Polym. Chem., 1999, 37, 857-871.
- 87 G. S. Grest, L. J. Fetters, J. S. Huang and D. Richter, Star polymers: Experiment, theory, and simulation, *Adv. Chem. Phys.*, 1996, **94**, 67-163.
- 88 W. W. Liu, S. K. Zhang, Z. Qiao, Q. Li, X. Y. Li and H. Q. Wang, Facile synthesis and surface activity of poly(ethylene glycol) star polymers with a phosphazene core, *Colloids Surf. A*, 2018, 541, 17-25.
- 89 F. Liu, J. W. Hu, G. J. Liu, C. M. Hou, S. D. Lin, H. L. Zou, G. W. Zhang, J. P. Sun, H. S. Luo and Y. Y. Tu, Ternary Graft Copolymers and Their Use in Nanocapsule Preparation, *Macromolecules*, 2013, **46**, 2646-2657.
- 90 J. Yuan, H. Li, Y. Gao, D. G. Yang, Y. J. Liu, H. M. Li and S. R. Lu, Well-defined polyurethane-graft-poly(N,Ndimethylacrylamide) copolymer with a controlled graft density and grafted chain length: synthesis and its application as a Pickering emulsion, *RSC Adv.*, 2016, **6**, 58970-58978.
- 91 R. Verduzco, X. Li, S. L. Pesek and G. E. Stein, Structure, function, self-assembly, and applications of bottlebrush copolymers, *Chem. Soc. Rev.*, 2015, **44**, 2405-2420.
- 92 J. Rzayev, Synthesis of Polystyrene-Polylactide Bottlebrush Block Copolymers and Their Melt Self-Assembly into Large Domain Nanostructures, *Macromolecules*, 2009, **42**, 2135-2141.
- 93 J. Rzayev, Molecular Bottlebrushes: New Opportunities in Nanomaterials Fabrication, ACS Macro Lett., 2012, 1, 1146-1149.
- 94 R. Fenyves, M. Schmutz, I. J. Horner, F. V. Bright and J. Rzayev, Aqueous self-assembly of giant bottlebrush block copolymer surfactants as shape-tunable building blocks, *J. Am. Chem. Soc.*, 2014, **136**, 7762-7770.
- 95 J. Bolton and J. Rzayev, Tandem RAFT-ATRP Synthesis of Polystyrene-Poly(Methyl Methacrylate) Bottlebrush Block Copolymers and Their Self-Assembly into Cylindrical Nanostructures, *ACS Macro Lett.*, 2012, **1**, 15-18.

- 96 J. Bolton and J. Rzayev, Synthesis and Melt Self-Assembly of PS-PMMA-PLA Triblock Bottlebrush Copolymers, *Macromolecules*, 2014, **47**, 2864-2874.
- 97 T. L. Hsieh, M. R. Martinez, S. Garoff, K. Matyjaszewski and R. D. Tilton, Interfacial dilatational rheology as a bridge to connect amphiphilic heterografted bottlebrush copolymer architecture to emulsifying efficiency, *J. Colloid Interface Sci.*, 2020, **581**, 135-147.
- 98 G. Patel and A. Misra, Oral Delivery of Proteins and Peptides, in *Challenges in Delivery of Therapeutic Genomics and Proteomics*, ed. A. Misra, Elsevier, London, 2011, 10, 481-529.
- 99 D. M. Buzza, P. D. Fletcher, T. K. Georgiou and N. Ghasdian, Water-in-water emulsions based on incompatible polymers and stabilized by triblock copolymers-templated polymersomes, *Langmuir*, 2013, **29**, 14804-14814.
- 100 A. Peyret, E. Ibarboure, N. Pippa and S. Lecommandoux, Liposomes in Polymersomes: Multicompartment System with Temperature-Triggered Release, *Langmuir*, 2017, **33**, 7079-7085.
- 101 I. Asano, S. So and T. P. Lodge, Oil-in-Oil Emulsions Stabilized by Asymmetric Polymersomes Formed by AC plus BC Block Polymer Co-Assembly, *J. Am. Chem. Soc.*, 2016, **138**, 4714-4717.
- 102 K. L. Thompson, P. Chambon, R. Verber and S. P. Armes, Can polymersomes form colloidosomes?, *J. Am. Chem. Soc.*, 2012, **134**, 12450-12453.
- 103 Z. Wang, M. C. van Oers, F. P. Rutjes and J. C. van Hest, Polymersome colloidosomes for enzyme catalysis in a biphasic system, *Angew. Chem. Int. Ed.*, 2012, **51**, 10746-10750.
- 104 Z. Wang, F. P. Rutjes and J. C. van Hest, pH responsive polymersome Pickering emulsion for simple and efficient Janus polymersome fabrication, *Chem. Commun.*, 2014, **50**, 14550-14553.
- R. T. Woodward, R. A. Slater, S. Higgins, S. P. Rannard, A. I. Cooper, B. J. Royles, P. H. Findlay and J. V. Weaver, Controlling responsive emulsion properties via polymer design, *Chem. Commun.*, 2009, **24**, 3554-3556.
- 106 R. T. Woodward and J. V. M. Weaver, The role of responsive branched copolymer composition in controlling pH-triggered aggregation of "engineered" emulsion droplets: towards selective droplet assembly, *Polym. Chem.*, 2011, **2**, 403-410.
- 107 A. L. Macon, S. U. Rehman, R. V. Bell and J. V. Weaver, Reversible assembly of pH responsive branched copolymerstabilised emulsion via electrostatic forces, *Chem. Commun.*, 2016, **52**, 136-139.
- 108 R. T. Woodward, L. Chen, D. J. Adams and J. V. M. Weaver, Fabrication of large volume, macroscopically defined and responsive engineered emulsions using a homogeneous pHtrigger, J. Mater. Chem., 2010, 20, 5228-5234.
- 109 R. T. Woodward, C. I. Olariu, E. A. Hasan, H. H. P. Yiu, M. J. Rosseinsky and J. V. M. Weaver, Multi-responsive polymerstabilized magnetic engineered emulsions as liquid-based switchable magneto-responsive actuators, *Soft Matter*, 2011, 7, 4335-4340.
- 110 R. V. Bell, L. A. Rochford, R. T. M. de Rosales, M. Stevens, J. V. M. Weaver and S. A. F. Bon, Fabrication of calcium phosphate microcapsules using emulsion droplets stabilized with branched copolymers as templates, *J. Mater. Chem. B*, 2015, **3**, 5544-5552.
- 111 R. L. Harbron, T. O. McDonald, S. P. Rannard, P. H. Findlay and J. V. Weaver, One-pot, single-component synthesis of functional emulsion-templated hybrid inorganic-organic polymer capsules, *Chem. Commun.*, 2012, **48**, 1592-1594.
- 112 J. J. Hobson, S. Edwards, R. A. Slater, P. Martin, A. Owen and S. P. Rannard, Branched copolymer-stabilised

nanoemulsions as new candidate oral drug delivery systems, RSC Adv., 2018, 8, 12984-12991.

- 113 S. E. Edwards, S. Flynn, J. J. Hobson, P. Chambon, H. Cauldbeck and S. P. Rannard, Mucus-responsive functionalized emulsions: design, synthesis and study of novel branched polymers as functional emulsifiers, *RSC Adv.*, 2020, 10, 30463-30475.
- 114 L. Bai, S. Q. Huan, Z. G. Li and D. J. McClements, Comparison of emulsifying properties of food-grade polysaccharides in oil-in-water emulsions: Gum arabic, beet pectin, and corn fiber gum, *Food Hydrocoll.*, 2017, **66**, 144-153.
- 115 M. P. Yadav, D. B. Johnston, A. T. Hotchkiss and K. B. Hicks, Corn fiber gum: A potential gum arabic replacer for beverage flavor emulsification, *Food Hydrocoll.*, 2007, **21**, 1022-1030.
- 116 Y. Wei, Y. Xie, Z. Cai, Y. Guo and H. Zhang, Interfacial rheology, emulsifying property and emulsion stability of glyceryl monooleate-modified corn fiber gum, *Food Chem.*, 2020, DOI: 10.1016/j.foodchem.2020.128416.
- 117 R. Yulianingsih and S. Gohtani, Dispersion characteristics of pregelatinized waxy rice starch and its performance as an emulsifier for oil-in-water emulsions: Effect of gelatinization temperature and starch concentration, *Food Hydrocoll.*, 2019, **95**, 476-486.
- 118 R. Yulianingsih and S. Gohtani, The influence of stirring speed and type of oil on the performance of pregelatinized waxy rice starch emulsifier in stabilizing oil-in-water emulsions, *J. Food Eng.*, 2020, **280**, 109920.
- 119 Q. Chen, X. Deng and Z. An, pH-induced inversion of waterin-oil emulsions to oil-in-water high internal phase emulsions (HIPEs) using core cross-linked star (CCS) polymer as interfacial stabilizer, *Macromol. Rapid Commun.*, 2014, **35**, 1148-1152.
- 120 Y. R. Huang, M. Lamson, K. Matyjaszewski and R. D. Tilton, Enhanced interfacial activity of multi-arm poly(ethylene oxide) star polymers relative to linear poly(ethylene oxide) at fluid interfaces, *Phys. Chem. Chem. Phys.*, 2017, **19**, 23854-23868.
- 121 Q. Qiu, G. Liu and Z. An, Efficient and versatile synthesis of star polymers in water and their use as emulsifiers, *Chem. Commun.*, 2011, **47**, 12685-12687.
- 122 R. H. Jin, Water soluble star block poly(oxazoline) with porphyrin label: a unique emulsion and its shape direction, *J. Mater. Chem.*, 2004, **14**, 320-327.
- 123 Z. Zhang, R. L. Marson, Z. Ge, S. C. Glotzer and P. X. Ma, Simultaneous Nano- and Microscale Control of Nanofibrous Microspheres Self-Assembled from Star-Shaped Polymers, *Adv. Mater.*, 2015, **27**, 3947-3952.
- 124 Q. J. Chen, Y. Y. Xu, X. T. Cao, L. J. Qin and Z. S. An, Core cross-linked star (CCS) polymers with temperature and salt dual responsiveness: synthesis, formation of high internal phase emulsions (HIPEs) and triggered demulsification, *Polym. Chem.*, 2014, **5**, 175-185.
- 125 T. Zeng, A. Deng, D. Yang, H. Li, C. Qi and Y. Gao, Triple-Responsive Pickering Emulsion Stabilized by Core Cross-linked Supramolecular Polymer Particles, *Langmuir*, 2019, **35**, 11872-11880.
- 126 A. Beziau, A. Singh, R. N. L. de Menezes, H. J. Ding, A. Simakova, O. Kuksenok, A. C. Balazs, T. Kowalewski and K. Matyjaszewski, Miktoarm star copolymers as interfacial connectors for stackable amphiphilic gels, *Polymer*, 2016, **101**, 406-414.
- 127 L. Miao, F. Liu, S. Lin, J. Hu, G. Liu, Y. Yang, Y. Tu, C. Hou, F. Li, M. Hu and H. Luo, Superparamagnetic-oil-filled nanocapsules of a ternary graft copolymer, *Langmuir*, 2014, 30, 3996-4004.
- 128 F. Liu, J. W. Hu, G. J. Liu, S. D. Lin, Y. Y. Tu, C. M. Hou, H. L. Zou, Y. Yang, Y. Wu and Y. M. Mo, Emulsion and nanocapsules

Review

of ternary graft copolymers, *Polym. Chem.*, 2014, **5**, 1381-1392.

- F. Liu, S. Lin, Z. Zhang, J. Hu, G. Liu, Y. Tu, Y. Yang, H. Zou, Y. Mo and L. Miao, pH-responsive nanoemulsions for controlled drug release, *Biomacromolecules*, 2014, **15**, 968-977.
- 130 J. Yuan, A. Deng, D. G. Yang, H. M. Li, J. Chen and Y. Gao, Redox-responsive Pickering emulsion derived from the fabricated sheddable polymeric micelles, *Polymer*, 2018, **158**, 1-9.
- 131 A. M. Deng, J. Yuan, C. Z. Qi and Y. Gao, Hollow SiO2 microspheres with thiol-rich surfaces: The scalable templated fabrication and their application for toxic metal ions adsorption, *Mater. Chem. Phys.*, 2020, **243**, 122625.
- 132 S. Beck, M. Méthot and J. Bouchard, General procedure for determining cellulose nanocrystal sulfate half-ester content by conductometric titration, *Cellulose*, 2014, **22**, 101-116.
- 133 S. Varanasi, L. Henzel, L. Mendoza, R. Prathapan, W. Batchelor, R. Tabor and G. Garnier, Pickering Emulsions Electrostatically Stabilized by Cellulose Nanocrystals, *Front. Chem.*, 2018, **6**, 409.
- 134 O. Garcia-Valdez, P. Champagne and M. F. Cunningham, Graft modification of natural polysaccharides via reversible deactivation radical polymerization, *Prog. Polym. Sci.*, 2018, 76, 151-173.
- 135 Z. Hu, T. Patten, R. Pelton and E. D. Cranston, Synergistic Stabilization of Emulsions and Emulsion Gels with Water-Soluble Polymers and Cellulose Nanocrystals, *ACS Sustainable Chem. Eng.*, 2015, **3**, 1023-1031.
- 136 Z. Hu, H. S. Marway, H. Kasem, R. Pelton and E. D. Cranston, Dried and Redispersible Cellulose Nanocrystal Pickering Emulsions, *ACS Macro Lett.*, 2016, **5**, 185-189.
- 137 J. O. Zoppe, R. A. Venditti and O. J. Rojas, Pickering emulsions stabilized by cellulose nanocrystals grafted with thermo-responsive polymer brushes, *J. Colloid Interface Sci.*, 2012, **369**, 202-209.
- 138 J. Tang, M. F. Lee, W. Zhang, B. Zhao, R. M. Berry and K. C. Tam, Dual responsive pickering emulsion stabilized by poly[2-(dimethylamino)ethyl methacrylate] grafted cellulose nanocrystals, *Biomacromolecules*, 2014, **15**, 3052-3060.
- 139 J. Glasing, P. G. Jessop, P. Champagne and M. F. Cunningham, Graft-modified cellulose nanocrystals as CO2switchable Pickering emulsifiers, *Polym. Chem.*, 2018, **9**, 3864-3872.
- 140 L. J. Bai, X. Y. Jiang, B. F. Liu, W. X. Wang, H. Chen, Z. X. Xue, Y. Z. Niu, H. W. Yang and D. L. Wei, RAFT-mediated Pickering emulsion polymerization with cellulose nanocrystals grafted with random copolymer as stabilizer, *RSC Adv.*, 2018, **8**, 28660-28667.
- 141 S. Liu, M. Jin, Y. Chen, H. Gao, X. Shi, W. Cheng, L. Ren and Y. Wang, High internal phase emulsions stabilised by supramolecular cellulose nanocrystals and their application as cell-adhesive macroporous hydrogel monoliths, *J. Mater. Chem. B*, 2017, **5**, 2671-2678.
- 142 K. M. Che, M. Z. Zhang, J. L. He and P. H. Ni, Polyphosphoester-modified Cellulose Nanocrystals for Stabilizing Pickering Emulsion Polymerization of Styrene, *Chinese J. Polym. Sci.*, 2020, **38**, 921-931.
- 143 J. Glasing, P. G. Jessop, P. Champagne, W. Y. Hamad and M. F. Cunningham, Microsuspension Polymerization of Styrene Using Cellulose Nanocrystals as Pickering Emulsifiers: On the Evolution of Latex Particles, *Langmuir*, 2020, **36**, 796-809.
- 144 S. Hiranphinyophat, Y. Asaumi, S. Fujii and Y. Iwasaki, Surface Grafting Polyphosphoesters on Cellulose Nanocrystals To Improve the Emulsification Efficacy, *Langmuir*, 2019, **35**, 11443-11451.

- 145 J. Tang, R. M. Berry and K. C. Tam, Stimuli-Responsive Cellulose Nanocrystals for Surfactant-Free Oil Harvesting, *Biomacromolecules*, 2016, **17**, 1748-1756.
- 146 H. Guo, P. Liu, H. Li, C. Cheng and Y. Gao, Responsive Emulsions Stabilized by Amphiphilic Supramolecular Graft Copolymers Formed in Situ at the Oil-Water Interface, *Langmuir*, 2018, **34**, 5750-5758.
- 147 T. Zeng, D. G. Yang, H. M. Li, C. Cheng and Y. Gao, The fabrication of amphiphilic double dynamers for responsive Pickering emulsifiers, *Polym. Chem.*, 2018, **9**, 627-636.
- 148 X. Li, H. ShamsiJazeyi, S. L. Pesek, A. Agrawal, B. Hammouda and R. Verduzco, Thermoresponsive PNIPAAM bottlebrush polymers with tailored side-chain length and end-group structure, *Soft Matter*, 2014, **10**, 2008-2015.
- 149 Y. Li, E. Themistou, J. Zou, B. P. Das, M. Tsianou and C. Cheng, Facile Synthesis and Visualization of Janus Double-Brush Copolymers, *ACS Macro Lett.*, 2011, **1**, 52-56.
- 150 Y. K. Li, J. Zou, B. P. Das, M. Tsianou and C. Cheng, Well-Defined Amphiphilic Double-Brush Copolymers and Their Performance as Emulsion Surfactants, *Macromolecules*, 2012, 45, 4623-4629.
- 151 Y. K. Li, L. Christian-Tabak, V. L. F. Fuan, J. Zou and C. Cheng, Crosslinking-Induced Morphology Change of Latex Nanoparticles: A Study of RAFT-Mediated Polymerization in Aqueous Dispersed Media Using Amphiphilic Double-Brush Copolymers as Reactive Surfactants, *J. Polym. Sci., Part A: Polym. Chem.*, 2014, **52**, 3250-3259.
- 152 H. Li, H. Miao, Y. Gao, H. M. Li and D. Y. Chen, Efficient synthesis of narrowly dispersed amphiphilic double-brush copolymers through the polymerization reaction of macromonomer micelle emulsifiers at the oil-water interface, *Polym. Chem.*, 2016, **7**, 4476-4485.
- 153 H. Li, P. Liu, J. Yuan, J. Q. Si, Y. J. Liu, H. M. Li and Y. Gao, Thermo-Responsive Brush Copolymers by "Grafting Through" Strategy Implemented on the Surface of the Macromonomer Micelles and Their High Emulsifying Performance, *Macromol. Chem. Phys.*, 2017, **218**, 1700131.
- 154 F. Jia, F. Liang and Z. Yang, Janus Composite Nanorod from a Molecular Bottlebrush Containing a Block Copolymer, *Langmuir*, 2018, **34**, 1718-1724.
- 155 J. Forth, P. Y. Kim, G. Xie, X. Liu, B. A. Helms and T. P. Russell, Building Reconfigurable Devices Using Complex Liquid-Fluid Interfaces, *Adv. Mater.*, 2019, **31**, e1806370.
- 156 G. Balakrishnan, T. Nicolai, L. Benyahia and D. Durand, Particles trapped at the droplet interface in water-in-water emulsions, *Langmuir*, 2012, **28**, 5921-5926.
- 157 B. T. Nguyen, T. Nicolai and L. Benyahia, Stabilization of water-in-water emulsions by addition of protein particles, *Langmuir*, 2013, **29**, 10658-10664.
- 158 K. R. Peddireddy, T. Nicolai, L. Benyahia and I. Capron, Stabilization of Water-in-Water Emulsions by Nanorods, ACS Macro Lett., 2016, **5**, 283-286.
- 159 C. E. Estridge and A. Jayaraman, Diblock Copolymer Grafted Particles as Compatibilizers for Immiscible Binary Homopolymer Blends, *ACS Macro Lett.*, 2015, **4**, 155-159.