ChemComm



## Quasi-operando quantification of Cu(II) ions in Cu-SSZ-13 catalyst by an NH<sub>3</sub> temperature-programmed reduction method

Journal:	ChemComm
Manuscript ID	CC-COM-11-2020-007346.R2
Article Type:	Communication



# COMMUNICATION

## Quasi-operando quantification of Cu(II) ions in Cu-SSZ-13 catalyst by an NH<sub>3</sub> temperature-programmed reduction method

Received 00th January 20xx, Accepted 00th January 20xx

Yue Ma<sup>a,c</sup>, Xiaodong Wu<sup>a,\*</sup> Jiancai Ding<sup>a</sup>, Liping Liu<sup>a</sup>, Baofang Jin<sup>a</sup>, Eric D. Walter<sup>d</sup>, Rui Ran<sup>a</sup>, Zhichun Si<sup>b</sup>, Feng Gao<sup>c,\*</sup> and Duan Weng<sup>a,b,\*</sup>

DOI: 10.1039/x0xx00000x

A quasi-operando NH<sub>3</sub> temperature-programmed reduction method (NH<sub>3</sub>-TPR), with N<sub>2</sub>:Cu=1:1, is developed to quantify total Cu(II) ions in Cu-SSZ-13 quenched from SCR-relevant reactions, and its accuracy is confirmed by in-situ EPR. [Cu(OH)]<sup>+</sup>-Z and Cu<sup>2+</sup>- 2Z can be further distinguished by NH<sub>3</sub> reduction temperatures, and their different reducibility in SCR is revealed.

Cu-SSZ-13 is a Cu-exchanged small-pore zeolite with chabazite (CHA) structure, which has shown outstanding activity and hydrothermal stability as a NO<sub>x</sub> selective catalytic reduction (SCR) catalyst.<sup>1, 2</sup> During the past decade or so, tremendous efforts have been made for better understanding the fundamentals and applications of this catalyst. Under dehydrated conditions, this catalyst contains two isolated Cu(II) SCR active sites, i.e., [Cu(OH)]+-Z and Cu2+-2Z (Z representing negatively charged framework [Si-O-Al]<sup>-</sup> group, illustrated by Fig. S1). In SCR reaction, both sites participate via a redox mechanism between Cu(II) and Cu(I) oxidation states.<sup>3, 4</sup> However, these Cu(II) sites may show different activities in low-temperature SCR, and their durability upon hydrothermal aging and sulfur poisoning is different.5-7 Developing methodologies for quantifying various Cu sites is obviously important for establishing structure-activity relationships, and for the design of more active and robust catalysts.  ${\rm H_2}$ temperature-programmed reduction (H<sub>2</sub>-TPR) is one of the most widely used methods for probing different Cu species in Cu-zeolites. However, Cu(II) ions are bonded to the zeolite framework under H<sub>2</sub>-TPR operation but are typically coordinated by NH<sub>3</sub> and H<sub>2</sub>O during low-temperature SCR<sup>8</sup> so H<sub>2</sub>-TPR cannot reveal the actual redox properties of Cu(II) ions

under operando conditions.9 Furthermore, quantification with H<sub>2</sub>-TPR may be interfered by the presence of adsorbed species (e.g., NH<sub>3</sub> and nitrates) that either act as reductants or consume H<sub>2</sub>. These problems can be circumvented by running TPR using the reductive components of the SCR reactants (e.g., NH<sub>3</sub> or NO+NH<sub>3</sub>) as reductants. Recently, Villamaina et al.<sup>9</sup> reported a NO+NH<sub>3</sub>-TPR method and found that Cu(II) ions can be quantified by the amount of  $N_2$  formed during reduction. However, due to the strong reducibility of this mixture, reduction features of [Cu(OH)]+-Z and Cu2+-2Z cannot be readily distinguished. Alternatively, NH<sub>3</sub> alone can reduce Cu(II) to Cu(I) at temperatures higher than 100 °C.<sup>10</sup> Since NH<sub>3</sub> is a weaker reductant than NH<sub>3</sub>+NO, NH<sub>3</sub>-TPR may be capable of distinguishing the two Cu(II) sites. Note that Nanba et al.<sup>11</sup> have employed NH<sub>3</sub>-TPR to identify two different active oxygen species in Ag/ZrO<sub>2</sub> catalysts that are otherwise hard to distinguish by H<sub>2</sub>-TPR. Moreover, in contrast with H<sub>2</sub>-TPR, Cu(II) ions under NH<sub>3</sub>-TPR display similar Cu-NH<sub>3</sub> coordination as in SCR,<sup>3</sup> implying the prospect of NH<sub>3</sub>-TPR to quantifying Cu(II) ions and comparing their redox properties in a quasi-operando manner.

Herein, we developed an NH<sub>3</sub>-TPR method for quantifying Cu(II) ions in Cu-SSZ-13 catalysts pretreated under various conditions. Gaseous products from the interaction between Cu(II) species and NH<sub>3</sub> were quantified by an online mass spectrometer (MS, Pfeiffer Vacuum), and the changes in oxidation state of Cu were monitored by in-situ electron paramagnetic resonance (EPR, Bruker E580 X-band spectrometer, detailed instrument setup in Ref. 13). The stoichiometry of the reduction process was revealed for the first time, and the potential application of NH<sub>3</sub>-TPR in studying the redox process of Cu during low-temperature SCR was illustrated.

A Cu-SSZ-13 catalyst with 1.34 wt.% Cu(II) content and Si/Al ratio of ~12 (detailed information provided in Supplementary Information) was used as an example to exhibit our typical NH<sub>3</sub>-TPR procedure and result interpretation. After a pretreatment in 21%  $O_2/N_2$  at 300 °C for 30 min and then purging in Ar at room temperature (to remove adsorbed  $O_2$  on the catalyst, confirmed by Fig. S4), the catalyst (100 mg) was

<sup>&</sup>lt;sup>a</sup> The Key Laboratory of Advanced Materials of Ministry of Education, School of

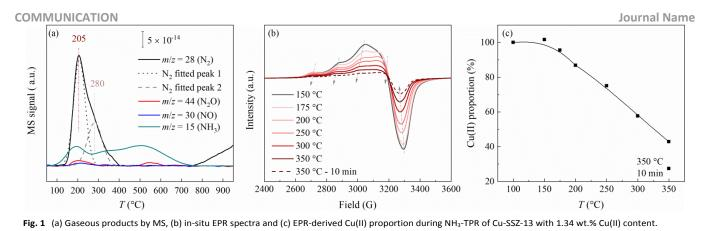
Materials Science and Engineering, Tsinghua University, Beijing 100084, China <sup>b</sup> Graduate School at Shenzhen, Tsinghua University, Shenzhen 518055, China

<sup>&</sup>lt;sup>c</sup> Institute for Integrated Catalysis, Pacific Northwest National Laboratory, Richland, WA, 99354, USA

<sup>&</sup>lt;sup>d</sup> Environmental Molecular Sciences Laboratory, Pacific Northwest National Laboratory, WA, 99354, USA

<sup>\*</sup> E-mail address: wuxiaodong@tsinghua.edu.cn (X. Wu), feng.gao@pnnl.gov (F. Gao), duanweng@tsinghua.edu.cn (D. Weng)

Electronic Supplementary Information (ESI) available: [details of any supplementary information available should be included here]. See DOI: 10.1039/x0xx00000x



saturated in 1000 ppm NH<sub>3</sub>/He (20 mL/min), and then the sample temperature was ramped to 1000 °C at a rate of 10 °C/min with continuous NH<sub>3</sub>/He flow. N<sub>2</sub> (m/z = 28) is the dominant gaseous product from the reduction process, while only a little amount of N<sub>2</sub>O (m/z = 44) is detected (contributing to less than 5% of total N-containing products) and NO (m/z = 30) amount is negligible (Fig. 1a). The high  $N_2/N_2O$  ratio of the gaseous products indicates the absence of CuO in our Cu-SSZ-13, as our control experiment using CuO-mixed SSZ-13 demonstrates large amount of N<sub>2</sub>O formation (Fig. S5). The N<sub>2</sub> release feature between 100 and 400 °C appears asymmetric, which can be divided into two peaks via deconvolution, where the main peak at 205 °C and the shoulder feature at 280 °C have an area ratio of 0.63:0.37. On the basis of [Cu(OH)]+-Z and  $Cu^{2+}\mbox{-}2Z$  quantification by  $H_2\mbox{-}TPR$  (0.64:0.36 in Fig. S3), we assign them to the reduction of (NH<sub>3</sub>-solvated) [Cu(OH)]<sup>+</sup>-Z and Cu<sup>2+</sup>-2Z, respectively. N<sub>2</sub> release at temperatures higher than 700 °C originates mostly from NH<sub>3</sub> decomposition (Fig. S6). The reduction of Cu(II) by  $NH_3$  was also monitored by in-situ EPR (Fig. 1b). Typical EPR features of Cu(II)-NH<sub>3</sub> complexes are readily observed when exposing the sample with NH<sub>3</sub> at 100 °C. With increasing temperature, both the hyperfine (2600-3200 G) and high-field (~3300 G) features shift towards lower fields, implying the transition from Cu(II)-NH<sub>3</sub> coordination partially to Cu(II)-O<sub>f</sub> coordination (e.g., transition from  $[Cu(NH_3)_4]^{2+}$  to  $[Cu(NH_3)_2(O_f)_2]^{2+}$ ,  $O_f$  represents framework oxygen atom) due to NH<sub>3</sub> desorption.<sup>12</sup> Since [Cu(OH)]<sup>+</sup>-Z and Cu<sup>2+</sup>-2Z are both EPR-active with NH<sub>3</sub> coordination,<sup>13</sup> total Cu(II) quantities can be obtained by double-integration of the EPR spectra. After calibrating the effect of temperature on EPR signal intensity,14 the decrease of EPR-detectable Cu(II) proportion with increasing temperature (above ~150 °C) is clearly shown in Fig. 1c. Note that our EPR setup did not allow temperatures higher than 350 °C; instead, the sample was kept at 350 °C for 10 min in the presence of 1000 ppm NH<sub>3</sub>, and some Cu(II) was still detected after this treatment. It should be mentioned that desolvation of NH<sub>3</sub>-solvated [Cu(OH)]<sup>+</sup>-Z would also contribute to a decrease in EPR signal intensity besides Cu(II) reduction, while Cu2+-2Z is always EPR-detectable no matter whether it is solvated or not.13 The finally measured Cu(II) proportion, ~25%, is lower than the initial proportion of Cu2+-2Z (~37%), indicating that relatively stable Cu2+-2Z is also reducible with NH<sub>3</sub>, in accordance with the report of Godiksen et al.<sup>14</sup> The

produced Cu(I) species, as a function of temperature, are anticipated to be  $[Cu(NH_3)_2]^+$ -Z,  $[Cu(NH_3)O_f]^+$ -Z or Cu<sup>+</sup>-Z.<sup>3, 10, 12</sup>

The same NH<sub>3</sub>-TPR tests were carried out on Cu-SSZ-13 catalysts with different Cu(II) contents (determined by H<sub>2</sub>-TPR); a clear linear relationship between Cu(II) content and N<sub>2</sub> yield is obtained when Cu(II) content does not exceed 1.66 wt.% (Fig. 2). More importantly, the molar ratio between produced  $N_2$ and reduced Cu is for the first time determined as ~1. This allows for possible mechanisms for Cu(II) reduction by NH<sub>3</sub>, which have not been well established in literature, to be suggested here. It is inferred that Cu<sup>2+</sup>-2Z reduction by NH<sub>3</sub> is initiated by heterolytic N-H bond breaking of the Cu(II)-NH<sub>3</sub> complexes, leading to the generation of Cu(I)-bonded amino (Cu<sup>+</sup>-NH<sub>2</sub>) intermediates and new Brønsted acidic protons, as shown by R1.15 Even though this reaction has been computed to be difficult (activation energy ~120 kJ/mol),<sup>16</sup> study by Moreno-González et al.<sup>12</sup> suggests that the activation energy is lowered to ~30 kJ/mol with the assistant of solvation effects by  $NH_3$  ligands (not written in  $NH_3$ -solvated forms in R1 for simplification, similarly hereinafter). The reduction of [Cu(OH)]<sup>+</sup>-Z should be more facile as H<sub>2</sub>O formation in this case provides a strong thermodynamic driving force (R2).<sup>15</sup> Upon formation of the Cu<sup>+</sup>-NH<sub>2</sub> intermediates, they can combine with each other to form N<sub>2</sub>H<sub>4</sub>, and this latter species will then decompose to  $N_2$  and  $H_2$ , as illustrated by  $R3.^{10}$  However, a  $N_2/Cu$  molar ratio of 0.5 is predicted by such a reaction

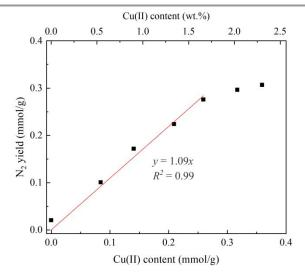


Fig. 2 Relationship between Cu(II) content and N<sub>2</sub> yield.

### Journal Name

#### COMMUNICATION

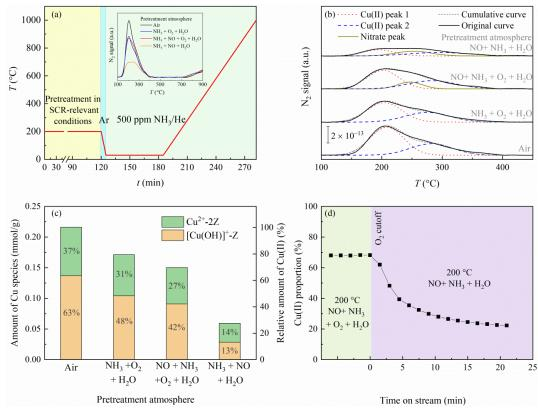


Fig. 3 (a) Scheme of test procedure (original  $N_2$  release curves by MS shown in inset), (b) deconvolution of  $N_2$  release curves, and Cu(II) proportion determined by (c) NH<sub>3</sub>-TPR with MS and (d) in-situ EPR.

pathway, which cannot explain the observed 1:1 ratio. Alternatively, Cu<sup>+</sup>-NH<sub>2</sub> may interact with NH<sub>3</sub> to produce N<sub>2</sub> (R4), which involves one N atom from Cu<sup>+</sup>-NH<sub>2</sub> and the other from NH<sub>3</sub>. The stoichiometric N<sub>2</sub>/Cu ratio of 1 predicted by R4 indicates that this is a more plausible pathway for Cu<sup>+</sup>-NH<sub>2</sub> conversion at relatively low Cu loadings (*i.e.*,  $\leq$  1.66 wt.% in Fig. 2), and the formation of  $H_2$  is confirmed in Fig. S7, while R3 may be more pronounced with increasing Cu contents for N<sub>2</sub>/Cu ratio lower than 1 (Fig. 2). By comparing the overall reduction reactions of Cu2+-2Z (R5) and [Cu(OH)]+-Z (R6), H<sub>2</sub>O formation makes the latter reaction energetically more favorable and explains the lower reduction temperature of [Cu(OH)]+-Z,<sup>15</sup> in accordance with calculations by Paolucci et al.<sup>3</sup> For further understanding the reduction mechanisms, more experimental and theoretical studies are required.

$$Cu^{2+} + NH_{3} \rightarrow Cu^{+} - NH_{2} + H^{+}$$
(1)

$$[Cu(OH)]^{+} + NH_{3} \rightarrow Cu^{+} - NH_{2} + H_{2}O$$
(2)

$$2Cu^{+} - NH_{2} \rightarrow 2Cu^{+} + N_{2}H_{4} \rightarrow 2Cu^{+} + N_{2} + 2H_{2}$$
(3)  
$$2Cu^{+} - NH_{2} + 2NH_{3} \rightarrow 2Cu^{+} + 2N_{2} + 5H_{2}$$
(4)

$$2Cu^{+} - NH_2 + 2NH_3 \rightarrow 2Cu^{+} + 2N_2 + 5H_2$$

$$2Cu^2 + 4NH_3 \rightarrow 2Cu^+ + 2N_2 + 5H_2 + 2H^+ = 2*(1)+(4)=(5)$$
  
 $2[Cu(OH)]^+ + 4NH_3 \rightarrow 2Cu^+ + 2N_2 + 5H_2 + 2H_2O$ 

 $2^{*}(2)+(4)=(6)$ 

One of the most useful applications for NH<sub>3</sub>-TPR is to determine the Cu(II) proportion of total Cu in Cu-SSZ-13 at any given SCR reaction conditions, in a quasi-operando manner. A few in-situ methodologies such as in-situ X-ray absorption near edge structure (XANES)<sup>16</sup>, in-situ EPR<sup>14</sup> and in-situ ultravioletvisible spectrophotometry (UV-vis)17 have been adopted to quantify Cu species under SCR conditions. However, these techniques are not routinely available in most laboratories. As described earlier, the commonly available H<sub>2</sub>-TPR method is not applicable for determining Cu species under conditions relevant to SCR. To demonstrate the applicability of NH<sub>3</sub>-TPR in quantifying Cu(II) under such conditions, Cu-SSZ-13 catalyst with 1.34 wt.% Cu(II) content was first exposed to one of three SCR-relevant pretreatment conditions using N2 as the carrier gas: (1) 500 ppm NH<sub>3</sub> + 5% O<sub>2</sub> + 3% H<sub>2</sub>O; (2) 500 ppm NO + 500 ppm NH<sub>3</sub> + 5% O<sub>2</sub> + 3% H<sub>2</sub>O; (3) 500 ppm NO + 500 ppm NH<sub>3</sub> + 3% H<sub>2</sub>O. Upon arrival of a steady state at 200 °C, the catalyst was rapidly quenched to room temperature (by dousing the sample tube with cold water) with Ar purging to minimize possible reduction of Cu(II) ions by residual NH<sub>3</sub> in the system, followed by an NH<sub>3</sub>-TPR test, as illustrated by Fig. 3a. The N<sub>2</sub> release curves with different pretreatments are shown in the inset of Fig. 3a for direct comparison, and deconvoluted curves are shown in Fig. 3b for further analysis. For the sample pretreated with NH<sub>3</sub>+O<sub>2</sub>+H<sub>2</sub>O, two N<sub>2</sub> formation features are distinguished at 205 and 280 °C, similar to those of the O2pretreated sample (Fig. 1a) that are readily attributed to [Cu(OH)]+-Z and Cu2+-2Z reduction, respectively. In contrast, new N<sub>2</sub> release peaks at ~250 °C are observed when NO is added into the pretreatment gas flows. These peaks are assigned to the reduction of deposited nitrates (Fig. S8), which act as intermediates or by-products of low-temperature SCR.<sup>18,</sup> <sup>19</sup> After subtracting the contribution of nitrates from the total N<sub>2</sub> yields, the relative quantities of [Cu(OH)]<sup>+</sup>-Z and Cu<sup>2+</sup>-2Z (in NH<sub>3</sub>-solvated forms) with different pretreatments are summarized in Fig. 3c. Setting the Cu(II) content in the oxidized catalyst as 100%, pretreatment in NH<sub>3</sub>+O<sub>2</sub>+H<sub>2</sub>O (followed by quenching) causes ~20% of Cu(II) loss; pretreatment in

#### COMMUNICATION

Page 4 of 5

standard SCR condition causes ~30% Cu(II) loss, and pretreatment in NO+NH<sub>3</sub>+H<sub>2</sub>O causes ~75% Cu(II) loss. These values show a similar Cu(II) reduction tendency with the report by Paolucci et al.,<sup>16</sup> who determined the Cu(I) proportion in Cu-SSZ-13 under various conditions similar to our pretreatment atmospheres via in-situ XANES and found that NO+NH<sub>3</sub> gas mixture effectively reduces Cu(II). To further validate the results shown in Fig. 3c, in-situ EPR was used to quantify Cu(II) during standard SCR reaction followed by  $O_2$ cutoff (Fig. 3d, original spectra shown in Fig. S9). EPR detectable Cu(II) comprises 68% of the total Cu in the catalyst when SCR reaches a steady state at 200 °C, and decreases to 22% after O<sub>2</sub> cutoff. Our NH<sub>3</sub>-TPR results are reasonably consistent with the EPR data, suggesting that quenching the catalyst prior to NH<sub>3</sub>-TPR largely preserves the various Cu species at steady states. Under low-temperature SCR conditions, the reduction half-cycle of the redox mechanism involves Cu(II) reduction by NO+NH<sub>3</sub>, as shown by R7 and R8.<sup>3</sup> It is suggested that the reduction of [Cu(OH)]+-Z produces more H<sub>2</sub>O (R7), and thus is energetically more favored than the reduction of Cu<sup>2+</sup>-2Z (R8).<sup>9</sup> We note that in-situ EPR and XANES can hardly distinguish NH<sub>3</sub>-solvated [Cu(OH)]<sup>+</sup>-Z and Cu<sup>2+</sup>-2Z species in SCR-relevant conditions,17 while this is readily achievable by NH<sub>3</sub>-TPR. Especially, Fig. 3c shows that ~80% initial [Cu(OH)]<sup>+</sup>-Z is reduced by NO+NH<sub>3</sub>+H<sub>2</sub>O, while the reduction percentage of Cu2+-2Z is only ~65%. These results clearly demonstrate that [Cu(OH)]+-Z is more reducible than Cu<sup>2+</sup>-2Z in low-temperature SCR.

$$[Cu(OH)]^{+} + NO + NH_{3} \rightarrow Cu^{+} + N_{2} + 2H_{2}O$$
(7)
$$Cu^{2+} + NO + NH_{2} \rightarrow Cu^{+} + N_{2} + H_{2}O + H^{+}$$
(8)

In summary, NH<sub>3</sub>-TPR is established as a quantitative characterization method for Cu(II) ions in Cu-SSZ-13 (likely also in other Cu-zeolites). At low to medium Cu loadings, Cu(II) reduction follows a N<sub>2</sub>:Cu stoichiometry of 1:1. Important to SCR studies, the feasibility of NH<sub>3</sub>-TPR on determining Cu(II) proportion under quasi-operando conditions is demonstrated, and the different reducibility of two types of Cu(II) ions (*i.e.*,  $[Cu(OH)]^+$ -Z and Cu<sup>2+</sup>-2Z) in SCR-relevant conditions is clearly evidenced by NH<sub>3</sub>-TPR. This routinely available approach can be readily applied in research on Cu-zeolite SCR catalysts, *e.g.*, in understanding the redox cycling between Cu(II) and Cu(I) in SCR reactions.

The authors from Tsinghua University would like to acknowledge the financial support from projects of the National Key R&D Program of China (No. 2017YFC0211102 and 2017YFC0211202). YM also acknowledges Tsinghua Scholarship for Overseas Graduate Studies (No. 2019113) for a visit to the Pacific Northwest National Laboratory (PNNL). PNNL is operated by Battelle for the US DOE under contract DE-AC05-76RL01830. EDW and FG are supported by the U.S. DOE/Office of Energy Efficiency and Renewable Energy, Vehicle Technologies Office.

### Author contributions

Yue Ma: Conceptualization, Investigation, Writing - original draft. Xiaodong Wu: Funding acquisition, Supervision, Writing

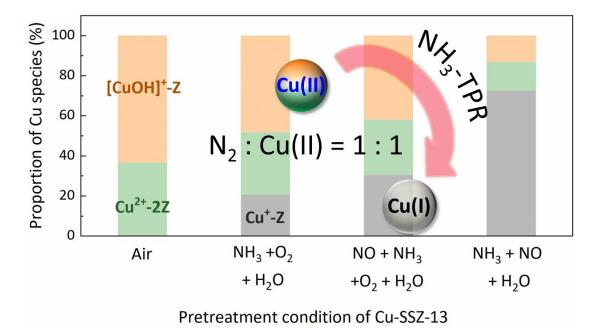
- review & editing. Jiancai Ding: Methodology. Liping Liu: Investigation. Baofang Jin: Methodology. Eric D. Walter: Methodology. Rui Ran: Methodology, Supervision. Zhichun Si: Methodology. Feng Gao: Supervision, Writing - review & editing. Duan Weng: Supervision.

## **Conflicts of interest**

There are no conflicts to declare.

## Notes and references

- 1 J. H. Kwak, R. G. Tonkyn, D. H. Kim, J. Szanyi and C. H. F. Peden, *J. Catal.*, 2010, **275**, 187.
- 2 D. W. Fickel, E. D Addio, J. A. Lauterbach and R. F. Lobo, *Appl. Catal. B*, 2011, **102**, 441.
- C. Paolucci, A. A. Parekh, I. Khurana, J. R. Di Iorio, H. Li, J. D. A. Caballero, A. J. Shih, T. Anggara, W. N. Delgass, J. T. Miller, F. H. Ribeiro, R. Gounder and W. F. Schneider, *J. Am. Chem. Soc.*, 2016, **138**, 6028.
- C. Paolucci, I. Khurana, A. A. Parekh, S. Li, A. J. Shih, H. Li, J. R. Di Iorio, J. D. Albarracin-Caballero, A. Yezerets, J. T. Miller, W. N. Delgass, F. H. Ribeiro, W. F. Schneider and R. Gounder, *Science*, 2017, **357**, 898.
- 5 J. Song, Y. Wang, E. D. Walter, N. M. Washton, D. Mei, L. Kovarik, M. H. Engelhard, S. Prodinger, Y. Wang, C. H. F. Peden and F. Gao, ACS Catal., 2017, 7, 8214.
- 6 Y. Jangjou, Q. Do, Y. Gu, L. Lim, H. Sun, D. Wang, A. Kumar, J. Li, L. C. Grabow and W. S. Epling, ACS Catal., 2018, 8, 1325.
- 7 Y. Ma, X. Wu, S. Cheng, L. Cao, L. Liu, Y. Xu, J. Liu, R. Ran, Z. Si and D. Weng, *Appl. Catal. A*, 2020, **602**, 117650.
- 8 S. L. Bergman, S. Dahlin, V. V. Mesilov, Y. Xiao, J. Englund, S. Xi, C. Tang, M. Skoglundh, L. J. Pettersson and S. L. Bernasek, *Appl. Catal. B*, 2020, **269**, 118722.
- 9 R. Villamaina, S. Liu, I. Nova, E. Tronconi, M. P. Ruggeri, J. Collier, A. York and D. Thompsett, ACS Catal., 2019, 9, 8916.
- F. Giordanino, E. Borfecchia, K. A. Lomachenko, A. Lazzarini, G. Agostini, E. Gallo, A. V. Soldatov, P. Beato, S. Bordiga and C. Lamberti, J. Phys. Chem. Lett., 2014, 5, 1552.
- 11 T. Nanba, S. Masukawa, A. Abe, J. Uchisawa and A. Obuchi, *Appl. Catal. B*, 2012, **123-124**, 351.
- 12 M. Moreno-González, B. Hueso, M. Boronat, T. Blasco and A. Corma, J. Phys. Chem. Lett., 2015, 6, 1011.
- 13 Y. Zhang, Y. Peng, J. Li, K. Groden, J. McEwen, E. D. Walter, Y. Chen, Y. Wang and F. Gao, *ACS Catal.*, 2020, **10**, 9410.
- 14 A. Godiksen, O. L. Isaksen, S. B. Rasmussen, P. N. R. Vennestrøm and S. Mossin, *ChemCatChem*, 2018, **10**, 366.
- 15 F. Gao and C. H. F. Peden, *Catalysts*, 2018, **8**, 140.
- 16 C. Paolucci, A. A. Verma, S. A. Bates, V. F. Kispersky, J. T. Miller, R. Gounder, W. N. Delgass, F. H. Ribeiro and W. F. Schneider, *Angew. Chem. Int. Edit.*, 2014, **53**, 11828.
- C. Liu, H. Kubota, T. Amada, K. Kon, T. Toyao, Z. Maeno, K. Ueda, J. Ohyama, A. Satsuma, T. Tanigawa, N. Tsunoji, T. Sano and K. I. Shimizu, *ChemCatChem*, 2020, **12**, 3050.
- 18 Y. Shan, X. Shi, G. He, K. Liu, Z. Yan, Y. Yu and H. He, J. Phys. Chem. C, 2018, 122, 25948.
- 19 A. G. Greenaway, A. Marberger, A. Thetford, I. Lezcano-González, M. Agote-Arán, M. Nachtegaal, D. Ferri, O. Kröcher, C. R. A. Catlow and A. M. Beale, *Chem. Sci.*, 2020, **11**, 447.



A quasi-operando  $NH_3$ -TPR method can quantify two Cu(II) ions ([Cu(OH)]<sup>+</sup>-Z and Cu<sup>2+</sup>-2Z) in Cu-SSZ-13 and compare their reducibility in SCR.