



Perfluoroolefin Complexes Versus Perfluorometallacycles and Perfluorocarbene Complexes in Cyclopentadienylcobalt Chemistry

Journal:	Physical Chemistry Chemical Physics		
Manuscript ID	CP-ART-12-2019-006685.R2		
Article Type:	Paper		
Date Submitted by the Author:	18-Mar-2020		
Complete List of Authors:	Wen, Limei; South China Normal University, Center for Computational Quantum Chemistry Li, Guoliang; South China Normal University, School of Chemistry and Environment Xie, Yaoming; University of Georgia, Center for Computational Quantum Chemistry King, R.; University of Georgia, Chemistry Schaefer, Henry; University of Georgia, Computational Chemistry		

SCHOLARONE™ Manuscripts

Perfluoroolefin Complexes Versus Perfluorometallacycles and Perfluorocarbene Complexes in Cyclopentadienylcobalt Chemistry

Limei Wen,^a Guoliang Li,*a,b Yaoming Xie,b R. Bruce King,*b and Henry F. Schaeferb

^aKey Laboratory of Theoretical Chemistry of the Environment, Ministry of Education; Center for Computational Quantum Chemistry, School of Chemistry, South China Normal University, Guangzhou 510006, P. R. China

^bDepartment of Chemistry and Center for Computational Quantum Chemistry, University of Georgia, Athens, Georgia 30602, USA

e-mails: rbking@chem.uga.edu and glli@scnu.edu.cn

Abstract

Fluorocarbons have been shown experimentally by Baker and coworkers to combine with the cyclopentadienylcobalt (CpCo) moiety to form fluoroolefin and fluorocarbene complexes as well as fluorinated cobaltacyclic rings. In this connection density functional theory (DFT) studies on the cyclopentadienylcobalt fluorocarbon complexes $CpCo(L)(C_nF_{2n})$ (L = CO, PMe₃; n = 3, 4) indicate structures with perfluoroolefin ligands to be the lowest energy structures followed by perfluorometallacycle structures and finally by structures with perfluorocarbene ligands. Thus, for the $CpCo(L)(C_3F_6)$ (L = CO, PMe₃) complexes, the perfluoropropene structure has the lowest energy, followed by the perfluorocobaltacyclobutane structure and the perfluoroisopropylidene structure less stable by 8 to 11 kcal/mol, and the highest energy perfluoropropylidene structure less stable by more than 12 kcal/mol. For the two metal carbene structures Cp(L)Co=C(CF₃)₂ and Cp(L)Co=CF(C₂F₅), the former is more stable than the latter, even though the latter has Fischer carbene character. For the $CpCo(L)(C_4F_8)$ (L = CO, PMe₃) complexes, the perfluoroolefin complex structures have the lowest energies, followed by the perfluorometallacycle structures at 10 to 20 kcal/mol, and the structures with perfluorocarbene ligands at yet higher energies more than 20 kcal/mol above This is consistent with the experimentally observed the lowest energy structure. isomerization of the perfluorinated cobaltacyclobutane complexes CpCo(PPh₂Me)(-CFR- CF_2-CF_2-) (R = F, CF₃) to the perfluoroolefin complexes $CpCo(PPh_2Me)(RCF=CF_2)$ in the presence of catalytic quantities of HN(SO₂CF₃)₂. Further refinement of the relative energies by the state-of-the-art DLPNO-CCSD(T) method gives results essentially consistent with the DFT results summarized above.

1. Introduction

An important feature of transition metal coordination chemistry is the stabilization of low formal metal oxidation states by transfer of metal electron density into ligand antibonding orbitals through strong back-bonding. Carbon monoxide is the classical strong back-bonding ligand leading, for example, to stable homoleptic derivatives of most of the central transition metals, as exemplified by Cr(CO)₆, Mn₂(CO)₁₀, Fe(CO)₅, Co₂(CO)₈, and Ni(CO)₄ in the first-row transition metal series. Unsaturated fluorocarbons would appear to provide other examples of strong back-bonding ligands attracting electron density from a transition metal into ligand π^* -antibonding orbitals, because of the high electronegativity of fluorine. Such considerations led to early investigations of reactions of tetrafluoroethylene with metal carbonyls in the 1960s, when X-ray determinations of molecular structures were far from routine. The stable white crystalline product of stoichiometry C₄F₈Fe(CO)₄ from tetrafluoroethylene and Fe₃(CO)₁₂ was initially believed to be such a perfluoroolefin complex (C₂F₄)₂Fe(CO)₃ considered to be a substitution product of Fe(CO)₅ with two carbonyl groups replaced by tetrafluoroethylene ligands.² However, it was soon shown to be a perfluorinated ferracyclopentane metallacycle (Figure 1).^{3,4} The stabilization of the two Fe-C σ -bonds of the FeC₄ metallocycle ring by Fe-C back bonding into the π^* -antibonding orbitals of the C–F bond labilizes the fluorine atoms on the carbon atoms directly bonded to the iron atom through "no-bond" resonance structures (Figure 2). On the other hand, as pointed out by Grushin et al. in their review article, more recent studies have reported rather weak π -acceptor properties of CF₃ ligands so that back-bonding into the C-F σ-anti-bonding orbitals is suggested to play a minor role compared to electrostatic effects.⁵

The reaction of tetrafluoroethylene with $Co_2(CO)_8$ was also found not to give a fluoroolefin complex.^{6,7} Instead an adduct $(OC)_4CoCF_2CF_2Co(CO)_4$ was formed in which a tetrafluoroethylene unit adds across the Co–Co bond of $Co_2(CO)_8$ by the formation of two Co–C σ -bonds (Figure 1). This dicobalt derivative is thus related to the trifluoromethyl derivative $CF_3Co(CO)_4$, which is a stable liquid distillable at ~100°C in contrast to the unstable hydrocarbon analogue $CH_3Co(CO)_4$. 8 Under mild conditions $(OC)_4CoCF_2CF_2Co(CO)_4$ loses CO with concurrent fluorine migration to give $(\mu$ - $CF_3CF)Co_2(CO)_6(\mu$ -CO), which under further heating undergoes a more drastic transformation to give the trinuclear $(\mu_3$ - $CF_3C)Co_3(CO)_9$ with a trifluoromethylcarbyne ligand bridging a Co_3 triangle.

Figure 1. Iron and cobalt carbonyl derivatives obtained from tetrafluoroethylene.

Figure 2. Strengthening of the metal-carbon bond and weakening of the carbon-fluorine bond through a "no-bond" resonance structure with a metal-carbon double bond.

The cyclopentadienylcobalt unit CpCo (Cp = η^5 -C₅H₅) is isoelectronic with the Fe(CO)₃ unit, suggesting a certain analogy between cyclopentadienylcobalt derivatives and iron carbonyls. In this connection CpCo(CO)₂ was reported in 1961 to react with tetrafluoroethylene to give the cobaltacycle CpCo(CO)(C₄F₈) (Figure 1). ⁹ This work remained rather dormant until Baker and co-workers ¹⁰ synthesized the related carbene complexes CpCo(L)=C(F)R_f (L = PPh₂Me; R_f = perfluoroalkyl) by sodium amalgam reduction of the corresponding perfluoroalkylcobalt iodides CpCo(L)(I)R_f (Figure 3). Furthermore, tetrafluoroethylene addition to the Co=C carbene double bond provided a route to the four-membered ring perfluorinated cobaltacycles CpCo(L)(CF₂CF₂CFR_f). These underwent rearrangement by a fluorine shift to give isomeric perfluoroolefin complexes CpCo(L)(CF₃C=CF₂R_f) in the presence of catalytic quantities of HN(SO₂CF₃)₂. This rearrangement suggests that the metal perfluoroolefin complex is a lower energy structure than the isomeric perfluorinated metallacycle. This is consistent with our recent theoretical studies on the octafluoroferracyclopentane C₄F₈Fe(CO)₄ and its isomers. ¹¹

Substitution of an Fe(CO)₃ unit in C₄F₈Fe(CO)₄ with a CpCo unit containing the more weakly back-bonding Cp ligand relative to three CO groups to give CpCo(CO)C₄F₈ necessarily increases the negative charge on the metal atom. Furthermore, in the CpCo

fluorocarbon chemistry reported by Baker and co-workers, 10,12,13 replacing the remaining carbonyl ligand in CpCo(CO)C₄F₈ with a more weakly back-bonding phosphine ligand increases the negative charge on the metal atom even further. We now report the use of density functional theory methods to assess the energies of the $CpCo(L)(C_nF_{2n})$ (L = CO, PMe₃; n = 3, 4) perfluorinated cobaltacycles relative to their isomers with perfluoroolefin perfluorocarbene ligands. The of cobaltacycle and rearrangement the $CpCo(PR_3)(CF_2CF_2CF_2)$ to the isomeric perfluoropropene complex CpCo(PR₃)(CF₃CF=CF₂) by a fluorine shift catalyzed by HN(SO₂CF₃)₂ is shown to be an energetically favored process in terms of the relative energies of the starting material and rearranged product.

Figure 3. Examples of cyclopentadienylcobalt fluorocarbon derivatives synthesized by Baker and coworkers ($L = PPh_2Me$).¹⁰

2. Theoretical Methods

Density functional theory (DFT) methods have evolved as a practical and effective computational tool for organometallic compounds. 14,15,16,17,18,19,20,21 A newer generation density functional method, M06-L, was used in this work. The M06-L functional, which is based on a meta-GGA functional proposed by Zhao and Truhlar, ²² has been reported to give better overall performance for organometallic compounds than the first-generation functionals. 23,24 In conjunction with the M06-L method, all-electron double zeta plus polarization (DZP) basis sets and correlation-consistent polarized valence triple-ζ (cc-pVTZ) basis sets were used. For the carbon, oxygen, fluorine, and phosphorus atoms the Huzinaga-Dunning-Hay^{25,26,27} contracted double-ζ Gaussian basis sets were used augmented by a set of pure spherical harmonic d-like polarization functions. For the hydrogen atoms, a set of p polarization functions was added to the Huzinaga-Dunning DZ set. The DZP basis set for cobalt begins with the Wachters' primitive set²⁸ and adds two sets of p functions and one set of d functions followed by contractions according to Hood et al.29 The cc-pVTZ basis sets used for the hydrogen, carbon, oxygen, fluorine, and phosphorus atoms are given by Dunning, 30,31 while those used for the cobalt atom come from Balabanov and Peterson.³²

Conceivable $CpCo(L)(C_3F_6)$ and $CpCo(L)(C_4F_8)$ (L = CO, PMe₃) structures were fully optimized using first the M06-L/DZP method and then the M06-L/cc-pVTZ method. Harmonic vibrational frequency analyses were also carried out at the same levels of theory. Only singlet spin state structures were involved in this work. All of the M06-L computations were performed utilizing the Gaussian 09 program,³³ with the ultrafine grid for numerical integration. Both the M06-L/DZP and M06-L/cc-pVTZ computations predict similar results in the present work, so the M06-L/cc-pVTZ results are mainly used in the following discussion. A given $CpCo(L)(C_3F_6)$ and $CpCo(L)(C_4F_8)$ (L = CO, PMe₃) structure is designated as **L-X-n**, where **L** refers to the CO or PMe₃ ligand, **X** is C_3F_6 or C_4F_8 , and **n** orders the structures according to their relative M06-L energies. For example, the lowest-energy structure of $CpCo(CO)(C_3F_6)$ is designated as **CO-C₃F₆-1**.

Based on the M06-L/cc-pVTZ geometries, we also computed the single point energies of the lowest energy CpCo(L)(C₃F₆) and CpCo(L)(C₄F₈) (L = CO, PMe₃) structures using the state-of-the-art DLPNO-CCSD(T) method, based on domain-based local pair natural orbital coupled-cluster theory with single and double excitations and including a perturbative triples correction.^{34,35} The loss of correlation energy due to the additional approximations in DEPNO-CCSD(T) was claimed to be very small (<0.05%) but the computation cost is dramatically reduced compared with the canonical CCSD(T) method.³⁴ Both cc-pVTZ and augmented cc-pVTZ (*aug*-cc-pVTZ) basis sets^{32,36} were used in the DLPNO-CCSD(T) single point calculations. All of the DLPNO-CCSD(T) computations were performed using the ORCA program package (versions 4.1.2).³⁷

3. Results and Discussion

3.1 $CpCo(L)(C_3F_6)$ (L = CO, PMe₃)

The C_3F_6 ligand can coordinate with a CpCo(L) unit four different ways, namely, CF_2 =CF- CF_3 (perfluoropropene), $-CF_2$ - CF_2 - CF_2 - CF_2 - (perfluorotrimethylene), $-CF_2$ - CF_3 (perfluoropropylidene), and $-C(CF_3)_2$ (perfluoroisopropylidene), to form isomeric structures (Scheme 1).

perfluoropropene perfluorotrimethylene perfluoroisopropylidene perfluoropropylidene

Scheme 1. Four $CpCo(L)(C_3F_6)$ (L = CO, PMe₃) isomeric structures with different C_3F_6 ligands.

$3.1.1 CpCo(CO)(C_3F_6)$

We predict isomeric $CpCo(CO)(C_3F_6)$ structures with four different types of C_3F_6 ligands (Figure 4). The lowest energy such structure is the perfluoropropene complex $CpCo(CO)(1,2-\eta^2-CF_2=CF-CF_3)$ (CO-C₃F₆-1) with bonding Co-CF₂ and Co-CF distances of 1.931 and 1.959 Å, respectively. The complexed C=C double bond distance of 1.441 Å in CO-C₃F₆-1 is ~0.11 Å longer than the C=C double bond distance of 1.329 Å in uncomplexed perfluoropropene as determined by gas phase electron diffraction. This indicates considerable back donation of cobalt d-electrons from the CpCo(CO) unit into the σ^* antibonding orbitals of the perfluoropropene ligand upon complexation. However, the complexed C=C distance in CO-C₃F₆-1 is still ~0.07 Å shorter than the C-C single bond distance of 1.513 Å in uncomplexed perfluoropropene from the gas phase electron diffraction structure.

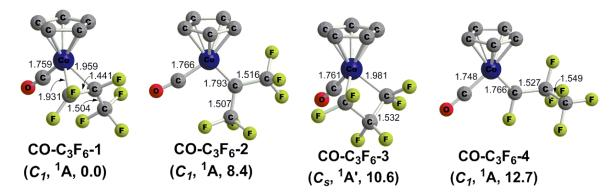


Figure 4. Optimized CpCo(CO)(C₃F₆) structures with Cp hydrogen atoms omitted for clarity. In Figures 4, 5, 7 and 8, all bond distances are in Å, and the M06-L/cc-pVTZ relative energies (in kcal/mol) are in parentheses under each structure.

For further evaluation of the bonding situation in CO-C₃F₆-1, the QTAIM (quantum theory of atom in molecules) analysis³⁹ was carried out using the Multiwfn software.⁴⁰ In QTAIM analysis, the electron density (ρ_r) and the Laplacian of the electron density ($\nabla^2 \rho_r$) at the bond critical points (BCPs) are commonly used as criteria to distinguish different types of interactions. In transition metal complexes,⁴¹ a small ρ_r value is generally observed and $\nabla^2 \rho_r$ also has a small positive value for a covalent interaction. The local electronic energy density (H_r), which is the sum of local kinetic (G_r) and potential (V_r) energy densities, can also be used to ascertain the nature of bonding in transition metal complexes.^{42,43} Our QTAIM analyses obtain small values of ρ_r , small positive values of $\nabla^2 \rho_r$, and the small negative values of H_r at the BCPs between the central cobalt atom and the carbon atoms in C₃F₆ (Table S5 in the Supporting Information), indicating covalent

interactions between the cobalt atom and the carbon atoms. The location of the bond paths and critical points are shown in Figure S1 in the Supporting Information.

$3.1.2 CpCo(PMe_3)(C_3F_6)$

The same four kinds of isomeric structures are also found for the CpCo(PMe₃)(C₃F₆) complex (Figure 5), although the energy ordering of these isomers is somewhat different. The perfluoropropene $CpCo(PMe_3)(1,2-\eta^2-CF_2=CF-CF_3)$ complex $PMe_3-C_3F_6-1$ has the lowest energy, similar to the CpCo(CO)(C₃F₆) system. The bonding Co-CF₂ distance of 1.894 Å in PMe₃-C₃F₆-1 is slightly shorter than the corresponding distance in CO-C₃F₆-1 (1.931 Å), as is also the Co-CF distance. This reflects increasing back-donation from the cobalt atom into the perfluoroolefin π^* orbitals. Again, the complexed C=C double bond length (1.447 Å) in the perfluoropropene ligand of PMe₃-C₃F₆-1 is shorter than the C-C single bond length (1.503 Å). The QTAIM analysis reveals the covalent interaction between the central cobalt atom and the carbon atoms of C₃F₆ ligand for PMe₃-C₃F₆-1. The locations of the bond paths between the cobalt atom and the carbon atoms are shown in Figure S1 in the Supporting Information, and the negative values of H_r at the BCPs are listed in Table S5 in the Supporting Information. The perfluorocobaltacyclobutane $CpCo(PMe_3)(1,3-\eta^2-CF_2-CF_2-CF_2-)$ structure $PMe_3-C_3F_6-2$ and the perfluoroisopropylidene CpCo(PMe₃)[=C(CF₃)₂] structure **PMe₃-C₃F₆-3** lie 9.8 and 10.9 kcal/mol, respectively, in energy above PMe₃-C₃F₆-1. Thus, the relative energies of the perfluorocobaltacyclobutane and perfluoroisopropylidene isomers in the CpCo(PMe₃)(C₃F₆) system are reversed from those in the CpCo(CO)(C₃F₆) system. The Co-CF₂ bond distance of 1.954 Å in PMe₃-C₃F₆-2 is slightly shorter than the corresponding distance in CO-C₃F₆-3 (1.981 Å), again reflecting increased back-donation in PMe₃-C₃F₆-2 relative to CO-C₃F₆-3. However, the Co= $C(CF_3)_2$ bond distance of 1.800 Å in PMe₃- C_3F_6 -3 is slightly longer than

the corresponding distance in $CO-C_3F_6-2$ (1.793 Å). The perfluoropropylidene $CpCo(PMe_3)(=CF-CF_2-CF_3)$ isomer $PMe_3-C_3F_6-4$ has the highest energy of the four structures, as in the $CpCo(CO)(C_3F_6)$ system. Again, the metal carbene structure $Cp(PMe_3)Co=C(CF_3)_2$ is more stable than the isomeric $Cp(PMe_3)Co=CF(C_2F_5)$ structure even though the latter has Fischer carbene character. Our results are consistent with those demonstrated by Baker and coworkers in that the metallacycles are more stable than the metal carbenes for the $CoCp(PPh_2Me)(C_3F_6)$ complex.⁴⁴

In the experimentally known¹⁰ CpCo(PPh₂Me)(η^2 -CF₂-CF₂-CF₂-) complex, which has the same structure type as **PMe₃-C₃F₆-2**, the bond lengths and bond angles are R(Co-P) = 2.209 Å, R(Co-CF₂) = 1.949/1.952 Å, R(CF₂-CF₂) = 1.516/1.527 Å, \angle C-Co-C = 73°, \angle Co-C-C = 94° and \angle C-C-C = 99°. Our predicted bond lengths and angles in **PMe₃-C₃F₆-2** are close to these experimental values (Figure 6).

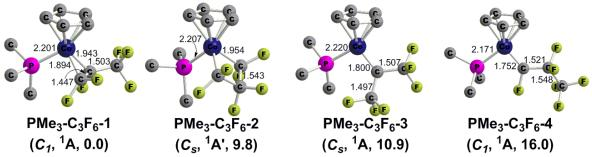


Figure 5. Optimized CpCo(PMe₃)(C₃F₆) structures with all Cp hydrogen atoms omitted for clarity.

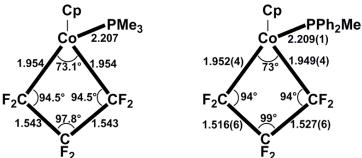


Figure 6. Comparison of the bond lengths (in Å) and bond angles (in degrees) between the experimentally known¹⁰ perfluorocobaltacyclobutane complex $CpCo(PPh_2Me)(\eta^2-CF_2-CF_2-CF_2-)$ (right) with those predicted in our work for **PMe₃-C₃F₆-2** (left).

In all of the structures with dihapto η^2 -C₃F₆ ligands, including the perfluoroolefin complexes CO-C₃F₆-1 and PMe₃-C₃F₆-1 and the perfluorocobaltacyclobutanes CO-C₃F₆-3 and PMe₃-C₃F₆-2, the Co-C distances range from 1.89 to 1.98 Å, corresponding to formal single bonds. However, in all of the η^1 -C₃F₆ structures CO-C₃F₆-2, CO-C₃F₆-4, PMe₃-C₃F₆-3, and PMe₃-C₃F₆-4 with perfluorocarbene ligands, the Co=C distances are

shortened to 1.75 to 1.80 Å suggesting formal Co=C double bonds. In all of these $CpCo(L)(C_3F_6)$ (L = CO, PMe₃) complexes the C_3F_6 ligands are two-electron donors, thereby giving their cobalt atoms the favored 18-electron configuration.

3.2 $CpCo(L)(C_4F_8)$ (L = CO, PMe₃)

Adding one more CF_2 group to the C_3F_6 ligand gives the C_4F_8 ligand, which can have nine different arrangements, namely CF_2 =CF- CF_2 - CF_3 (perfluoro-1-butene), CF_3 -CF=CF- CF_3 (perfluoro-2-butene), CF_2 - CF_3 - CF_3 (perfluoro-2-methylpropene), $-CF_2$ - CF_2 - CF_2 - CF_2 - CF_2 - CF_3 (perfluoro-1-methyltrimethylene), $-CF_3$ - CF_3

Scheme 2. Three $CpCo(CO)(C_4F_8)$ isomeric structures with different arrangements of the perfluoroolefin C_4F_8 ligand.

Scheme 3. Three $CpCo(CO)(C_4F_8)$ isomeric perfluorinated metallacycle complexes with different arrangements of the C_4F_8 ligand.

Scheme 4. Three $CpCo(CO)(C_4F_8)$ isomeric complexes with the C_4F_8 carbene ligand.

$3.2.1 \ CpCo(CO)(C_4F_8)$

In the three lowest energy $CpCo(CO)(C_4F_8)$ complexes $CO-C_4F_8-1$, $CO-C_4F_8-2$, and $CO-C_4F_8-3$ the C_4F_8 ligand is a perfluoroolefin forming a dative bond from the olefinic C=C π bond to the cobalt atom (Scheme 2). The perfluoro-2-methylpropene complex $CpCo(CO)[1,2-\eta^2-CF_2=C(CF_3)-CF_3]$ ($CO-C_4F_8-1$) is the lowest energy structure followed by the perfluoro-2-butene complex $CpCo(CO)(2,3-\eta^2-CF_3-CF=CF-CF_3)$ ($CO-C_4F_8-2$) and the perfluoro-1-butene complex $CpCo(CO)(1,2-\eta^2-CF_2=CF-CF_2-CF_3)$ ($CO-C_4F_8-3$) at 5.2 and 14.5 kcal/mol, respectively, in energy above $CO-C_4F_8-1$ (Figure 7). The Co-C distances between the cobalt atom and the carbon atoms of the C=C bonds range from 1.93 to 2.01 Å. The complexed C=C double bond distances in these three structures are ~1.44 Å, which is ~0.07 Å shorter than the C-C single bond (~1.51 Å).

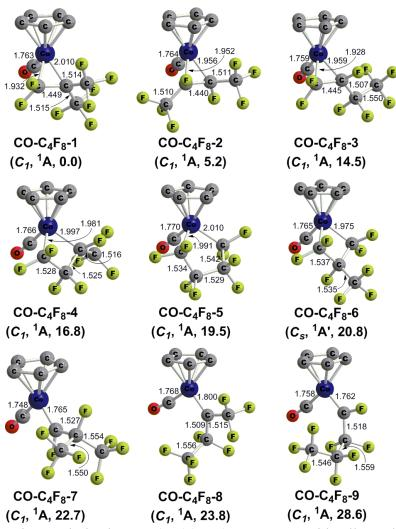


Figure 7. The nine optimized CpCo(CO)(C₄F₈) structures with all Cp hydrogen atoms omitted for clarity.

The QTAIM analysis also reveals the covalent interaction between the central cobalt atom and the carbon atoms of C_4F_8 ligand. The bond paths, critical points, and the negative values of H_r at the BCPs are shown in Figure S1 and Table S5 in Supporting Information.

The three CpCo(CO)(C₄F₈) isomers with perfluorinated carbene ligands, namely the perfluoro-2-methylpropylidene complex CpCo(CO)[=CF-CF(CF₃)-CF₃] (CO-C₄F₈-7), the perfluoro-1-methylpropylidene complex CpCo(CO)[=C(CF₃)-CF₂-CF₃] (CO-C₄F₈-8) and the perfluorobutylidene complex CpCo(CO)(=CF-CF₂-CF₂-CF₃) (CO-C₄F₈-9) are still higher energy structures, lying at least 22 kcal/mol above CO-C₄F₈-1 (Scheme 4 and Figure 7). The Co=C distances in these structures with perfluorocarbene ligands, ranging from 1.762 to 1.800 Å, are significantly shorter than those in the perfluoroolefin complexes and perfluorocabaltacycles. This indicates the expected Co=C double bonds rather than Co-C single bonds in the perfluorocarbene complexes.

$3.2.2 \ CpCo(PMe_3)(C_4F_8)$

Nine isomers of $CpCo(PMe_3)(C_4F_8)$ were found similar to $CpCo(CO)(C_4F_8)$. The lowest energy of these nine isomers are the three perfluoroolefin complexes PMe_3 - C_4F_8 -1, PMe_3 - C_4F_8 -2, and PMe_3 - C_4F_8 -3 (Figure 8). In each of these three complexes the C=C double bond is coordinated to the cobalt atom. The perfluoro-2-methylpropene complex $CpCo(PMe_3)[1,2-\eta^2$ - CF_2 = $C(CF_3)$ - CF_3] (PMe_3 - C_4F_8 -1) is the lowest energy structure. The perfluoro-2-butene complex $CpCo(PMe_3)(2,3-\eta^2$ - CF_3 -CF=CF- CF_3) (PMe_3 - C_4F_8 -2) and the perfluoro-1-butene complex $CpCo(PMe_3)(1,2-\eta^2$ - CF_2 =CF- CF_2 - CF_3) (PMe_3 - C_4F_8 -3) are higher energy structures, lying 1.5 and 10.2 kcal/mol, respectively, above PMe_3 - C_4F_8 -1. The Co-C distances in the three structures range from 1.89 to 2.01 Å and the C=C complexed double bond lengths are 1.45 to 1.47 Å, again ~0.05 Å shorter than the C-C single bonds. Again, the QTAIM analysis reveals the covalent interaction between the central cobalt atom and the carbon atoms of C_4F_8 ligand. The bond paths, critical points, and the negative values of H_r at the BCPs are shown in Figure S1 or Table S5 in Supporting Information.

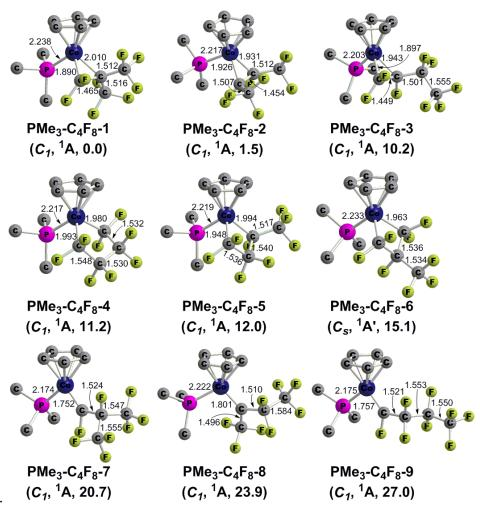


Figure 8. Optimized CpCo(PMe₃)(C₄F₈) structures with all Cp hydrogen atoms omitted for clarity.

The three cobaltacycle $CpCo(PMe_3)(C_4F_8)$ isomers are higher energy structures, lying 11.2, 12.0, and 15.1 kcal/mol, respectively, above PMe_3 - C_4F_8 -1. These structures are the perfluorinated cobaltacyclopentane complex $CpCo(PMe_3)(\eta^2$ - CF_2 - CF_3 -

Our optimized $CpCo(PMe_3)[\eta^2\text{-}CF(CF_3)\text{-}CF_2\text{-}CF_2\text{-}]$ (**PMe₃-C₄F₈-5**) geometry is close to that of the experimental $CpCo(PPh_2Me)(\eta^2\text{-}CF(CF_3)\text{-}CF_2\text{-}CF_2\text{-})$ structure (Figure 9).¹⁰ The Co–P, Co–CF, Co–CF₂, FC–CF₂, F2C–CF₂ distances for the $CpCo(PMe_3)[\eta^2\text{-}CF(CF_3)\text{-}CF_2\text{-}CF_2\text{-}]$ (**PMe₃-C₄F₈-5**) complex are 2.219, 1.994, 1.948, 1.540, and 1.536 Å,

respectively, which are very similar to the corresponding experimental bond distances of 2.226, 1.986, 1.938, 1.537, and 1.518 Å. Our predicted FC–Co–CF₂, Co–CF–CF₂, Co–CF₂–CF₂, and FC–CF₂–CF₂ bond angles of 73.1°, 92.6°, 94.5°, and 99.6°, respectively, are also close to the experimental bond angles of 73°, 93°, 95°, and 99°.

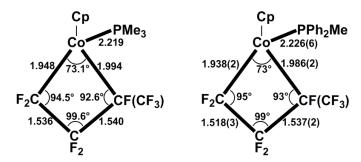


Figure 9. Optimized bond lengths (in Å) and bond angles (in degrees) for the $CpCo(PMe_3)[\eta^2-CF(CF_3)-CF_2-CF_2-]$ (**PMe_3-C_4F_8-5S**) complex (left) and their comparison with the experimental values from the $CpCo(PPh_2Me)[\eta^2-CF(CF_3)-CF_2-CF_2-]$ complex (right).¹⁰

The three perfluorinated carbene complex structures have even higher energies of \sim 20 kcal/mol above PMe₃-C₄F₈-1. These structures are similar to their CpCo(CO)(C₄F₈) analogues, including the perfluoro-2-methylpropylidene complex CpCo(PMe₃)[=CF-CF(CF₃)-CF₃] (PMe₃-C₄F₈-7), the perfluoro-1-methylpropylidene complex CpCo(PMe₃)[=C(CF₃)-CF₂-CF₃] (PMe₃-C₄F₈-8) and the perfluorobutylidene complex CpCo(PMe₃)(=CF-CF₂-CF₂-CF₃) (PMe₃-C₄F₈-9). The Co=C bond distances in all of the η^1 -C₄F₈ carbene complexes PMe₃-C₄F₈-7, PMe₃-C₄F₈-8, and PMe₃-C₄F₈-9 range from 1.75 to 1.80 Å, which is \sim 0.2 Å shorter than the Co-C single bond distances in the other isomers, indicating Co=C double bonds in the perfluorinated carbene complexes.

The C_4F_8 ligands in these eighteen $CpCo(L)(C_4F_8)$ (L = CO, PMe₃) structures are all two-electron donors thereby giving the cobalt atoms the favored 18-electron configuration

3.3 DLPNO-CCSD(T) energies

Table 1 shows the relative energies of various $CpCo(L)(C_3F_6)$ and $CpCo(L)(C_4F_8)$ (L = CO, PMe_3) structures based on the DLPNO-CCSD(T)/cc-pVTZ// M06-L/cc-pVTZ and DLPNO-CCSD(T)/aug-cc-pVTZ//M06-L/cc-pVTZ computations. From Table 1 we can see that this DLPNO-CCSD(T) method predicts the same energy orders for the lowest-energy structures as those predicted by the DFT method. According to the DLPNO-CCSD(T)/aug-cc-pVTZ//M06-L/cc-pVTZ results for the $CpCo(CO)(C_3F_6)$ complex, the perfluoropropene structure $CO-C_3F_6-1$ still has the lowest energy, with the perfluoro-

isopropylidene structure CO-C₃F₆-2, the perfluorocobaltacyclobutane structure CO-C₃F₆-3, and the perfluoropropylidene structure CO-C₃F₆-4 energetically higher than CO-C₃F₆-1 by 3.6, 11.0, and 8.6 kcal/mol, respectively. For the CpCo(PMe₃)(C₃F₆) complex, the perfluoropropene structure PMe₃-C₃F₆-1 still has the lowest energy, with the perfluorocobaltacyclobutane structure PMe₃-C₃F₆-2, the perfluoroisopropylidene structure PMe₃-C₃F₆-3, and the perfluoropropylidene structure PMe₃-C₃F₆-4 energetically higher than PMe₃-C₃F₆-1 by 8.7, 7.4, and 11.6 kcal/mol, respectively. For the CpCo(CO)(C_4F_8) complex, the perfluoro-2-methylpropene structure CO-C₄F₈-1 still has the lowest energy, with the other two perfluoroolefin structures $CO-C_4F_8-2$ and $CO-C_4F_8-3$, the three perfluorometallacycle structures CO-C₄F₈-4, CO-C₄F₈-5 and CO-C₄F₈-6, and the three perfluorocarbene structures CO-C₄F₈-7, CO-C₄F₈-8 and CO-C₄F₈-9 less stable than CO-C₃F₆-1 by 5.3, 16.7, 17.6, 19.3, 22.7, 19.9, 20.8, and 27.1 kcal/mol, respectively. For the $CpCo(PMe_3)(C_4F_8)$ complex, the perfluoro-2-methylpropene structure $PMe_3-C_4F_8-1$ still has the lowest energy, with the other two perfluoroolefin structures PMe₃-C₄F₈-2 and PMe₃-C₄F₈-3, the three perfluorometallacycle structures PMe₃-C₄F₈-4, PMe₃C₄F₈-5 and PMe₃-C₄F₈-6, and the three perfluorocarbene structures PMe₃-C₄F₈-7, PMe₃-C₄F₈-8 and PMe₃-C₄F₈-9 energetically higher than PMe₃-C₃F₆-1 by 1.7, 11.7, 9.6, 11.3, 15.8, 17.3, 22.0, and 24.2 kcal/mol, respectively. Thus, in general, the DLPNO-CCSD(T)/aug-ccpVTZ//M06-L/cc-pVTZ energies are essentially consistent with the M06-L/cc-pVTZ results.

5. Summary

Density functional theory on the cyclopentadienylcobalt fluorocarbon complexes $CpCo(L)(C_nF_{2n})$ ($Cp = \eta^5$ - C_5H_5 ; L = CO, PMe_3 ; n = 3, 4) indicate structures with perfluoroolefin ligands to be the lowest energy structures followed by perfluorocobaltacycle structures and finally by structures with perfluorocarbene ligands. This is consistent with the experimentally observed¹⁰ isomerization of perfluorinated cobaltacyclobutane complexes $CpCo(PPh_2Me)(-CFR-CF_2-CF_2-)$ (R = F, CF_3) to the perfluoroolefin complexes $CpCo(PPh_2Me)(RCF=CF_2)$ in the presence of catalytic quantities of $HN(SO_2CF_3)_2$. Further refinement of the relative energies by the state-of-the-art DLPNO-CCSD(T) method gives results essentially consistent with the DFT results summarized above. The fundamental results from this theoretical study involving the relative stability of fluorocarbon metal complexes of different types are potentially useful in the design of catalytic systems for fluorocarbon rearrangements.

Table 1. Relative energies (in kcal/mol) for optimized low-energy structures of the $CpCo(L)(C_3F_6)$ and $CpCo(L)(C_4F_8)$ ($L=CO,PMe_3$) complexes at the DLPNO-CCSD(T)/cc-pVTZ//M06-L/cc-pVTZ and DLPNO-CCSD(T)/aug-cc-pVTZ//M06-L/cc-pVTZ levels of theory. The M06-L/cc-pVTZ relative energies are also shown for comparison.

comparison.			DLPNO-CCSD(T)	DLPNO-CCSD(T)
Complex	Structure	M06-L/cc-pVTZ	/cc-pVTZ	/aug-cc-pVTZ
	Stractare	11100 E/00 p + 12	//M06-L/cc-pVTZ	//M06-L/cc-pVTZ
CpCo(CO)(C ₃ F ₆)	CO-C ₃ F ₆ -1	0.0	0.0	0.0
	$CO-C_3F_6-2$	8.4	2.9	3.6
	$CO-C_3F_6-3$	10.6	12.1	11.0
	CO-C ₃ F ₆ -4	12.7	8.0	8.6
CpCo(CO)(C ₄ F ₈)	CO-C ₄ F ₈ -1	0.0	0.0	0.0
	$CO-C_4F_8-2$	5.2	5.4	5.3
	$CO-C_4F_8-3$	14.5	17.0	16.7
	$CO-C_4F_8-4$	16.8	18.7	17.6
	$CO-C_4F_8-5$	19.5	21.2	19.3
	$CO-C_4F_8-6$	20.8	23.6	22.7
	$CO-C_4F_8-7$	22.7	19.1	19.9
	$CO-C_4F_8-8$	23.8	20.5	20.8
	$CO-C_4F_8-9$	28.6	26.8	27.1
CpCo(PMe ₃)(C ₃ F ₆)	PMe ₃ -C ₃ F ₆ -1	0.0	0.0	0.0
	PMe ₃ -C ₃ F ₆ -2	9.8	9.6	8.7
	$PMe_3-C_3F_6-3$	10.9	5.9	7.4
	PMe ₃ -C ₃ F ₆ -4	16.0	10.4	11.6
CpCo(PMe ₃)(C ₄ F ₈)	PMe ₃ -C ₄ F ₈ -1	0.0	0.0	0.0
	$PMe_3-C_4F_8-2$	1.5	1.7	1.7
	PMe ₃ -C ₄ F ₈ -3	10.2	11.5	11.7
	$PMe_3-C_4F_8-4$	11.2	11.1	9.6
	PMe ₃ -C ₄ F ₈ -5	12.0	12.2	11.3
	PMe ₃ -C ₄ F ₈ -6	15.1	16.4	15.8
	PMe ₃ -C ₄ F ₈ -7	20.7	16.1	17.3
	PMe ₃ -C ₄ F ₈ -8	23.9	21.0	22.0
	PMe ₃ -C ₄ F ₈ -9	27.0	23.3	24.2

The authors have no financial conflicts to declare.

Acknowledgements

Guoliang Li thanks the University of Georgia for a visiting professorship during 2014-2015. Research at the University of Georgia was supported by the U. S. National Science Foundation (Grant CHE-1661604).

Supporting Information

Table S1: Total energies and relative energies for optimized low-energy structures of the $CpCo(L)(C_3F_6)$ and $CpCo(L)(C_4F_8)$ (L=CO, PMe_3) complexes at the M06-L/cc-pVTZ level; Table S2. Total energies and relative energies for optimized low-energy structures of the $CpCo(L)(C_3F_6)$ and $CpCo(L)(C_4F_8)$ (L=CO, PMe_3) complexes at the DLPNO-CCSD(T)/cc-pVTZ//M06-L/cc-pVTZ and DLPNO-CCSD(T)/aug-cc-pVTZ//M06-L/cc-pVTZ levels of theory; Table S3: Vibrational frequencies and infrared intensities for optimized low-energy structures of the $CpCo(L)(C_3F_6)$ and $CpCo(L)(C_4F_8)$ (L=CO, PMe_3) complexes at the M06-L/cc-pVTZ level; Table S4: Cartesian coordinates for optimized low-energy structures of the $CpCo(L)(C_3F_6)$ and $CpCo(L)(C_4F_8)$ (L=CO, PMe_3) complexes at the M06-L/cc-pVTZ level. Table S5: Topological data at the bond critical points for the interactions between the cobalt atom and the C=C double bond in optimized lowest-energy structures of the $CpCo(L)(C_3F_6)$ and $CpCo(L)(C_4F_8)$ (L=CO, PMe_3) complexes at the M06-L/cc-pVTZ level of theory. Figure S1: Bond paths for optimized lowest-energy structures of the $CpCo(L)(C_3F_6)$ and $CpCo(L)(C_4F_8)$ (L=CO, PMe_3) complexes at the M06-L/cc-pVTZ level of theory. Figure S1: Bond paths for optimized lowest-energy structures of the $CpCo(L)(C_3F_6)$ and $CpCo(L)(C_4F_8)$ (L=CO, PMe_3) complexes at the M06-L/cc-pVTZ level of theory. Complete Gaussian 09 reference.

Literature References

- [1] F. Calderazzo, in *Encyclopedia of Inorganic Chemistry*, 2nd Edition, ed. King, R. B., Wiley, Chichester, 2005, pp. 764-781.
- [2] K. F. Watterson and G. Wilkinson, Perfluorolefin transition metal complexes. *Chem. and Ind.* 1959, 991-991.
- [3] K. F. Watterson and G. Wilkinson, Fluorocarbon transition metal complexes. *Chem. and Ind.* 1960, 1358-1358.
- [4] H. H. Hoehn, L. Pratt, K. F. Watterson and G. Wilkinson, Transition-metal fluorocarbon complexes. 1. Derivatives of perfluoro-olefins. *J. Chem. Soc.* 1961, 2738-2745.
- [5] O. A. Tomashenko and V. V. Grushin. Aromatic trifluoromethylation with metal complexes. *Chem. Rev.*, 2011, **111**, 4475-4521.
- [6] B. L. Booth, R. N. Haszeldine, P. R. Mitchell and J. J. Cox, Reactions of fluoroolefins with octacarbonyldicobalt. *Chem. Commun.*, 1967, 529-530.
- [7] B. L. Booth, R. N. Haszeldine, P. R. Mitchell and J. J. Cox, Metal carbonyl chemistry. Part V. Reactions of fluoro-olefins with octacarbonyldicobalt. *J. Chem. Soc. A*, 1969, 691-698.

- [8] D. J. Harrison, A. L. Daniels, I. Korobkov and R. T. Baker, Tetracarbonyl-(trifluoromethyl)cobalt(I) [Co(CO)₄(CF₃)] as a precursor to new cobalt trifluoromethyl and difluorocarbene complexes. *Organometallics*, 2015, **34**, 4598–4604.
- [9] T. D. Coyle, R. B. King, E. Pitcher, S. L. Stafford, P. M. Treichel and F. G. A. Stone, A novel heterocyclic cobalt compound. *J. Inorg. Nucl. Chem.*, 1961, **20**, 172-173.
- [10] D. J. Harrison, G. M. Lee, M. C. Leclerc, I. Korobkov and R. T. Baker, Cobalt fluorocarbenes: Cycloaddition reactions with tetrafluoroethylene and reactivity of the perfluorometallacyclic products. *J. Am. Chem. Soc.*. 2013, **135**, 18296-18299.
- [11] L. Huang, J. Li, J.; G. Li, Y. Xie, R. B. King and H. F. Schaefer, Alternative modes of bonding of C₄F₈ Units in mononuclear and binuclear iron carbonyl complexes. *New J. Chem.*, 2019, **43**, 6932-6942.
- [12] D. J. Harrison, S. K. Gorelsky, G. M. Lee, I. Korobkov and R. T. Baker, Cobalt fluorocarbene complexes. *Organometallics*, 2013, **32**, 12-15.
- [13] G. M. Lee, A. S. C. Leung, D. J. Harrison, I. Korobkov, R. P. Hughes and R. T. Baker, Experimental and computational evidence for 1,4-diradical intermediates in reactions of cobalt fluorocarbene complexes with terminal aryl-alkynes to give metallacyclobutenes. *Organometallics*, 2017, **36**, 2853-2860.
- [14] T. Ziegler and J. Autschbach, Theoretical methods of potential use for studies of inorganic reaction mechanisms. *Chem. Rev.*, 2005, **105**, 2695-2722.
- [15] M. Bühl and H. Kabrede, Geometries of transition-metal complexes from density-functional theory. *J. Chem. Theory Comput.*, 2006, **2**, 1282-1290.
- [16] M. Brynda, L. Gagliardi, P. O. Widmark, P. P. Power and B. O. Roos, A quantum chemical study of the quintuple bond between two chromium centers in [PhCrCrPh]: trans-bent versus linear geometry, *Angew. Chem. Int. Ed.*, 2006, **45**, 3804-3807.
- [17] N. Sieffert and M. Bühl, Hydrogen generation from alcohols catalyzed by ruthenium-triphenylphosphine complexes: multiple reaction pathways. *J. Am. Chem. Soc.*, 2010, **132**, 8056-8070.
- [18] P. Schyman, W. Lai, H. Chen, Y. Wang and S. Shaik, The directive of the protein: how does cytochrome P450 select the mechanism of dopamine formation? *J. Am. Chem. Soc.*, 2011, **133**, 7977-7984.
- [19] R. D. Adams, W. C. Pearl, Y. O. Wong, Q. Zhang, M. B Hall and J. R. Walensky, Tetrarhena-heterocycle from the palladium-catalyzed dimerization of Re₂(CO)₈(μ-

- SbPh₂)(μ -H) exhibits an unusual host–guest behavior, *J. Am. Chem. Soc.*, 2011, **133**, 12994-12997.
- [20] R. R. Lonsdale, J. Olah, A. J. Mulholl and J. N. Harvey, Does compound I vary significantly between isoforms of cytochrome P450? *J. Am. Chem. Soc.*, 2011, **133**, 15464-15474.
- [21] R. H. D. Lyngdoh, H. F. Schaefer and R. B. King, Metal-metal (MM) bond distances and bond orders in binuclear metal complexes of the first row transition metals titanium through zinc, *Chem. Rev.*, 2018, **118**, 11626-11706.
- [22] Y. Zhao and D. G. Truhlar, A new local density functional for main-group thermochemistry, transition metal bonding, thermochemical kinetics, and noncovalent interactions, *J. Chem. Phys.*, 2006, **125**, 194101-194107.
- [23] Y. Zhao and D. G. Truhlar, The M06 suite of density functionals for main group thermochemistry, thermochemical kinetics, noncovalent interactions, excited states, and transition elements: two new functionals and systematic testing of four M06-class functionals and 12 other functionals, *Theor. Chem. Acc.*, 2008, **120**, 215-241.
- [24] Y. Zhao and D. G. Truhlar, Density functionals with broad applicability in chemistry, *Acc. Chem. Res.* 2008, **41**, 157-167.
- [25] S. Huzinaga, Gaussian-type functions for polyatomic systems. I, *J. Chem. Phys.*, 1965, **42**, 1293-1302.
- [26] T. H. Dunning, Gaussian basis functions for use in molecular calculations. I. Contraction of (9s5p) atomic basis sets for the first-row atoms, *J. Chem. Phys.*, 1970, **53**, 2823-2833.
- [27] T. H. Dunning and P. J. Hay, Methods of electronic structure theory, edited by H. F. Schaefer, Plenum, New York, 1977, Vol. 3, p. 1-27.
- [28] A. J. H. Wachters, Gaussian basis set for molecular wavefunctions containing thirdrow atoms, *J. Chem. Phys.*, 1970, **52**, 1033-1036.
- [29] D. M. Hood, R. M. Pitzer and H. F. Schaefer, Electronic structure of homoleptic transition metal hydrides: TiH₄, VH₄, CrH₄, MnH₄, FeH₄, CoH₄, and NiH₄, *J. Chem. Phys.*, 1979, **71**, 705-712.
- [30] T. H. Dunning, Gaussian basis sets for use in correlated molecular calculations. I. The atoms boron through neon and hydrogen, *J. Chem. Phys.*, 1989, **90**, 1007-1023.
- [31] D. E. Woon and T. H. Dunning, Gaussian basis sets for use in correlated molecular calculations. III. The atoms aluminum through argon, *J. Chem. Phys.*, 1993, **98**, 1358-1371.

- [32] N. B. Balabanov and K. A. Peterson, Systematically convergent basis sets for transition metals. I. All-electron correlation consistent basis sets for the 3d elements Sc–Zn, *J. Chem. Phys.*, 2005, **123**, 064107-1-15.
- [33] M. J. Frisch, et al, Gaussian 09, Revision B.01; Gaussian, Inc.; Wallingford CT, 2010 (see Supporting Information for details).
- [34] C. Riplinger and F. Neese, An efficient and near linear scaling pair natural orbital based local coupled cluster method. *J. Chem. Phys.*, 2013, **138**, 034106-1-18.
- [35] C. Riplinger, B. Sandhoefer, A. Hansen and F. Neese, Natural triple excitations in local coupled cluster calculations with pair natural orbitals. *J. Chem. Phys.*, 2013, **139**, 134101-1-13.
- [36] R. A. Kendall, T. H. Dunning, and R. J. Harrison, Electron affinities of the first-row atoms revisited. Systematic basis sets and wave functions. *J. Chem. Phys.*, 1992, **96**, 6796-6806.
- [37] F. Neese, The ORCA program system. WIREs Comput. Mol. Sci. 2012, 2, 73-78.
- [38] A. H. Lowrey, C. George, F. D'Antonio, and J. Karle, An electron diffraction investigation of the structure of hexafluoropropene combined with infrared and microwave spectroscopy, *J. Mol. Struct.*, 1979, **53**, 189-196.
- [39] R. F. W. Bader, in *Atoms in Molecules: A Quantum Theory*, Clarendon Press, Oxford, 1990.
- [40] T. Lu and F. W. Chen, Multiwfn: a multifunctional wavefunction analyzer. *J. Comput. Chem.* 2012, **33**, 580-592.
- [41] L. J. Farrugia, C. Evans and M. Tegel, Chemical bonds without "chemical bonding"? A combined experimental and theoretical charge density study on an iron trimethylenemethane complex. *J. Phys. Chem. A*, 2006, **110**, 7952-7961.
- [42] D. Cremer and E. Kraka, Chemical bonds without bonding electron density—does the difference electron-density analysis suffice for a description of the chemical bond? *Angew. Chem., Int. Ed.*, 1984, **23**, 627-628.
- [43] J. Georg, S. Martin, F. Bernd, H. G. Lutz, J. S. Ian and M. Mary, Unsupported Ti-Co and Zr-Co bonds in heterobimetallic complexes: a theoretical description of metal-metal bond polarity. *J. Am. Chem. Soc.*, 1998, **120**, 7239-7251.
- [44] J. T. Fuller, D. J. Harrison, M. C. Leclerc, R. T. Baker, D. H. Ess and R. P. Hughes, A new stepwise mechanism for formation of a metallacyclobutane via a singlet diradical intermediate. *Organometallics*, 2015, **34**, 5210-5213.

Table of Contents Entry

Perfluoroolefin Complexes Versus Perfluorometallacycles and Perfluorocarbene Complexes in Cyclopentadienylcobalt Chemistry

Limei Wen, Guoliang Li,* Yaoming Xie, R. Bruce King,* and Henry F. Schaefer

Density functional theory studies on the cyclopentadienylcobalt fluorocarbon complexes $CpCo(L)(C_nF_{2n})$ ($Cp = \eta^5-C_5H_5$; L = CO, Me_3P ; n = 3, 4) indicate structures with perfluoroolefin ligands to be the lowest energy structures followed by perfluorometallacycle structures and finally by structures with perfluorocarbene ligands.