



Metal-Catalyzed Cross-Coupling Chemistry with Polyhedral Boranes

Journal:	ChemComm
Manuscript ID	CC-FEA-10-2018-008693.R1
Article Type:	Feature Article

SCHOLARONE™ Manuscripts

ROYAL SOCIETY OF CHEMISTRY

Journal Name

ARTICLE

Metal-Catalyzed Cross-Coupling Chemistry with Polyhedral Boranes

Received 00th January 20xx, Accepted 00th January 20xx

DOI: 10.1039/x0xx00000x

www.rsc.org/

Rafal M. Dziedzic,**a Alexander M. Spokoyny**a,b

Over the past several decades, metal-catalyzed cross-coupling has emerged as a very powerful strategy to functionalize carbon-based molecules. More recently, some of the cross-coupling methodologies have been adapted to inorganic compounds including boron-rich clusters. The development of this chemistry relies on the ability to synthesize halogenated boron-rich clusters which can serve as electrophilic cross-coupling partners with nucleophilic substrates in the presence of a metal catalyst. While the cross-coupling chemistry with boron-clusters is conceptually reminiscent to that of its hydrocarbon counterparts, several key aspects including the spheroidal bulk of clusters, and the distinct nature of boron-halogen / boron-heteroatom bonds make this chemistry unique. The utility of metal-catalyzed cross-coupling can be extended to several classes of polyhedral boranes including neutral and anionic carboranes, metallaboranes, and carbon-free boranes. Importantly, cross-coupling enables a suite of boron-heteroatom (C, N, O, P, S) couplings to prepare boron cluster-based systems that can be used for ligand design, medicinal chemistry, and materials applications.

Introduction

Metal-catalyzed cross-coupling is a powerful method for constructing larger molecules by covalently bonding molecular fragments. These reactions serve an important role in organic synthesis due to the adaptability of metal catalysts to specific molecules including complex aromatic compounds and unsaturated hydrocarbons. Among such reactions, palladium-catalyzed cross-coupling between an electrophile and nucleophile has shown broad utility in synthesis. Pd-catalyzed cross-coupling generally features three elementary steps: oxidative addition of a electrophile, transmetallation of a nucleophile, and coupling of the electrophile and nucleophile by reductive elimination, Fig. 1.

In the 1950s researchers discovered a new class of boronrich molecules characterized by 3-center-2-electron bonds that stabilize polyhedral borane structures into cage-like (closo-) structures, Fig. 2.8 Formation of *closo*-polyhedral boranes results in a 3-dimensional (3D) σ -aromaticity that is considered a 3-dimensional analog of 2-dimensional aromatic molecules (e.g., benzene). At the onset of the discovery of polyhedral boranes, a fundamental interest pertaining to the reactivity of these clusters has emerged. Several reactions observed with aromatic hydrocarbons, such as electrophilic and nucleophilic substitution, have been subsequently applied to boron clusters. This similar reactivity lead to investigation into whether polyhedral boranes can undergo metal-mediated reactions like Pd-catalyzed cross-coupling reactions of aryl halides. Reactions of ortho/meta-carborane with Hg(CF₃COO)₂ in triflic acid $[Hg(CF_3COO)(9-B-o/m-C_2B_{10}H_{11})]$ yielded carboranyl

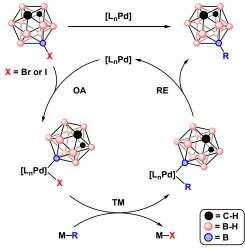


Fig 1. Generalized Pd-catalyzed cross-coupling of a representative halo-carborane (halogen is attached on the B(9) position of a *meta*-carborane cluster). OA = oxidative addition, TM = transmetallation, RE = reductive elimination

compounds reminiscent to the early work by Heck with arylmercury species. 9,10 Following these results, successful Pd-catalyzed cross-coupling of B-iodo-carboranes with Grignard reagents established an early precedent for using metal-catalyzed cross-coupling to derivatize polyhedral boranes.

^a University of California, Los Angeles, Department of Chemistry & Biochemistry, 607 Charles E. Young Drive East, Los Angeles, California 90095

b. California NanoSystems Institute (CNSI), University of California, Los Angeles, 570 Westwood Plaza, Los Angeles, California 90095

This article will describe how metal-catalyzed cross-coupling has been developed, and deployed, to a broad subset of polyhedral boranes. Emphasis is placed on principles that are applicable to many compositions of polyhedral boranes. First, we will present how metal-catalyzed B-C coupling with various polyhedral boranes establishes the broad utility of cross-coupling for different polyhedral borane compositions. Then, the various metal-catalyzed B-N, B-O, and B-P couplings highlight the nuances of using polyhedral boranes as cross-coupling partners.

Polyhedral Boranes as Substrates

Ten- and 12-vertex closo-boranes have garnered attention due to their stability and synthetic accessibility. Their 3D aromaticity also imparts high thermal and chemical stability that makes these polyhedral boranes interesting for molecular building blocks and for scaffolds in supramolecular materials such metal-organic frameworks, 11 macrocycles, 12,13 dendrimers, and covalent nanoparticle cores.14 Ten- and 12-vertex closoboranes exist as neutral, anionic and dianionic molecules depending on the composition of the boron-cluster core. The commonly encountered 10-vertex *closo*-boranes are [B₁₀H₁₀]²and [CB₉H₁₀]¹-; and the common 12-vertex *closo*-boranes are $[B_{12}H_{12}]^{2}$, $[CB_{11}H_{12}]^{1}$, and three isomers (ortho-, meta-, para-) of $C_2B_{10}H_{12}$, Fig. 2. These 3D aromatic molecules are frequently compared to benzene, but they are more sterically similar to adamantane. 15-17 For example, ortho-C2B10H12 has a calculated van der Waals volume of 148 Å³, whereas benzene has a volume of 79 Å³ and the non-aromatic adamantane has a volume of 136 Å $^{3.15,18}$ The larger volume and σ -aromaticity of polyhedral boranes requires additional consideration when using them as replacements for phenyl or adamantly moieties. 15

Polyhedral boranes also possess exohedral σ -bonds that allow covalent bonding between a boron cluster core and other molecular fragments. The electronic coupling between exohedral moieties and the boron cluster core can be engineered by the boron-cluster composition, this tunablility presents exciting opportunities for designing the electronic properties of polyhedral borane-based materials.

Controlled engineering of borane-based materials relies on

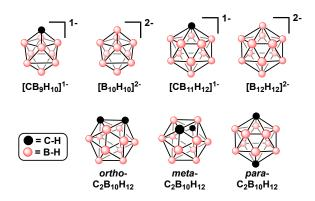


Fig 2. Polyhedral borane clusters that can serve as precursors to electrophilic substrates that can be subsequently used in metal-catalyzed cross-coupling.

precise ways of covalently attaching molecular fragments to the boron-cluster core. For polyhedral boranes that contain a cage heteroatom, such as a carbon vertex in *closo*-C₂B₁₀H₁₂ or [*closo*-CB₁₁H₁₂]¹⁻, the C-H vertex proton is much more acidic compared to the hydridic B-H vertices.¹⁵ The higher acidity of the C-H proton allows it to be deprotonated with a strong base and the resulting C⁻ vertex can undergo S_N2 reactions with electrophiles to produce carbon substituted polyhedral boranes. Such S_N2 reactions are used to selectively append functional groups to the carbon vertices of neutral and anionic carboranes. However, this functionalization approach is not useful for [B₁₀H₁₀]²⁻ and [B₁₂H₁₂]²⁻, which have no C-H vertices, or when seeking to attach a functional group to a boron vertex.

Inductive effects can be transmitted through polyhedral boranes to exohedral functional groups. ¹⁹ In terms of electronic effects, the more electronegative carbon vertices of carboranes (e. g. *closo*-C₂B₁₀H₁₂, [*closo*-CB₉H₁₀]¹⁻ or [*closo*-CB₁₁H₁₂]¹⁻) have an electron withdrawing effect, whereas bonding to the boron vertices produces an electron donating effect. The downside to the facile S_N2 substitution of C-H vertices is that the carboranyl fragment always acts as an electron withdrawing group and the electron donating effects of the polyhedral boranes are not conferred to the exohedral moiety. Thus, a diverse set of methods that allow functionalization of the boron vertices are critical to fully capture the utility of polyhedral

Electrophilic Substituion X2 Lewis Acid X = CI, Br, or I Cage Reconstruction 1) KOH EtOH 2) "BuLi ELOH 2) "BuLi

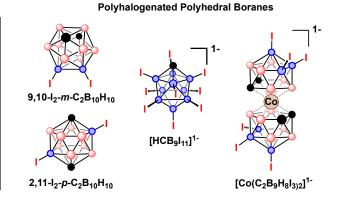


Fig 3. Left) Electrophilic halogenation of *ortho*-carborane and cage-reconstruction of *ortho*-carborane by deboronation and subsequent "recapitation". Right) Examples of polyiodinated polyhedral boranes used in Pd-catalyzed cross-coupling.

boranes in hierarchal designs.

B-H Functionalization

Direct B-H functionalization methods provide new synthons for studying 3D aromaticity in molecular systems. Among these methods, reactions of electrophiles (E⁺) with the electron-rich B-H vertices of polyhedral boranes form a variety of B-E bonds. Halogenated polyhedral boranes can be readily synthesized by reaction of elemental halogens with polyhedral boranes in the presence of a Lewis acid catalyst (AlCl3 or FeCl₃), Fig. 3. These halogenation reactions also produce polyhalogenated boranes that serve as important entry-points to metal-catalyzed cross-coupling. Cage reconstruction is an additional approach to synthesizing halogenated boranes, it involves reacting an open (nido-) polyhedral borane with BX3 or BH₂X (X = F, Cl, Br, or I) to install a B-X vertex and form a closo- structure, Fig. 3. Both, electrophilic and cage reconstruction methods can be applied to produce polyhalogenated compounds.

Metal-catalyzed B-vertex Functionalization

Of the known polyhedral boranes, the 12-vertex carboranes have the largest number of cross-coupling reactions demonstrated. Carboranes containing two carbon vertices, $C_2B_{10}H_{12}$, are neutral molecules with 3 isomers named by the distance (*ortho-*, *meta-*, *para-*) between the carbon atoms, Fig. $2.^{20}$ The anisotropic σ -aromaticity of carboranes is often leveraged in different metal-catalyzed functionalization routes to install various functional groups onto different boron vertices of polyhedral boranes.²¹

Two forms of metal-catalyzed functionalization prevail in the literature: 1) metal-catalyzed B-H activation, $^{22-25}$ and 2) metal-catalyzed cross-coupling at B-X (X = Br or I) bonds. Metal-catalyzed B-H activation strategies often feature a



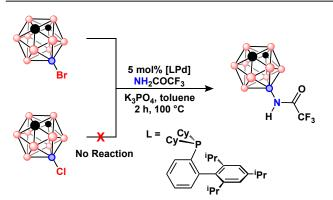


Fig. 4. Top) Pd-catalyzed halide exchange with $9\text{-I-}m\text{-}C_2B_{10}H_{11}$, the equilibrium lies heavily to the right (ref 33). Bottom) Reactivity comparison between $9\text{-Br-}m\text{-}C_2B_{10}H_{11}$ and $9\text{-Cl-}m\text{-}C_2B_{10}H_{11}$ in a Pd-catalyzed amidation.

directing group bound to the boron cluster which coordinates an electrophilic metal center near a B-H vertex and promotes B-H bond cleavage. 24–33 In contrast, metal-catalyzed cross-coupling relies on electron-rich metals to perform oxidative addition into B-X bonds, Fig. 1. These two methods are complimentary because they target electronically different vertices. For example, metal-catalyzed B-H activation can be used to halogenate vertices that do not readily undergo electrophilic halogenation or to create nucleophilic cross-coupling partners for metal-catalyzed cross-coupling.

One advantage of metal-catalyzed cross-coupling is that it allows coupling wherever a halogen can be installed. This leverages the breadth of polyhedral borane halogenation reactions to create a vast library of potential substrates. Successful cross-coupling reactions with Grignard reagents were performed in the presence of Pd and Ni catalyst under conditions closely resembling those used for aryl iodides. Early on, a view emerged that carboranes are a 3-dimensional analog of benzene because of their aromaticity, susceptibility to electrophilic alkylation and halogenation, and metal-catalyzed cross-coupling. This lead to the development functionalization reactions that closely resemble those of However, carbon-based aromatic molecules. further development of polyhedral borane cross-coupling calls for methods that account for their distinct electronic and steric properties.

Boron-Halogen Bond Activation

Most reports of polyhedral borane cross-coupling target the weakest boron-halogen bond which is a B-I bond, whereas other B-X (X = F, Cl, or Br) bonds were originally dismissed as too unreactive, Fig. 4.^{34–36} The lack of reactivity in B-bromo and B-chloro polyhedral boranes in cross-coupling reactions was attributed to the stronger B-X bonds, compared to aryl C-X bonds, which prevented oxidative addition of B-bromocarboranes. This difference in B-X bond strength allowed radiolabelling of carboranes with ⁷⁶Br and ¹⁹F because the resulting B-bromo- and B-fluoro-carboranes do not undergo oxidative addition in the presence of commonly used Pd catalysts.^{35,36} A survey of the catalyst systems used in cross-coupling of carboranes reveals that the majority of Pd-catalyzed reactions use a small set of phosphine ligands, mainly triphenylphosphine (PPh₃).

Fig. 5. Pd-catalyzed Kumada cross-coupling with $9-I-o-C_2B_{10}H_{11}$.

The reactivity of B-bromo-carboranes in Pd-catalyzed cross-coupling was finally overcome by using electron-rich dialkyl biaryl phosphines, which are known to activate C-Cl and C-OTf bonds of many carbon-based molecules, Fig. 4. Now, the difference in reactivity among B-X bonds presents heterofunctionalization pathways through catalyst-controlled sequential cross-coupling.³⁷

Metal-Catalyzed B-C Bond Formation

Despite the narrow scope of catalysts examined for polyhedral borane cross-coupling, a variety of B-C coupling reaction types have been demonstrated. The first reports of polyhedral borane cross-coupling feature reactions of B-iodocarboranes and Grignard reagents in the presence of Pd catalysts. ^{38–41} Afterwards, Neigishi-type reactions were shown to produce B-Csp³ and B-Csp² bonds with 5- and 6-member heterocycles. ⁴² Sonogishira-, Heck-, and Suzuki-type cross-coupling reactions were also demonstrated on carboranes. Many of these reactions were adapted to polyhedral boranes with different sizes, compositions, and charge. Most importantly, the body of work on polyhedral borane B-C

Fig. 6. Pd-catalyzed Neigishi cross-coupling with 9-I-m-C₂B₁₀H₁₁.

coupling reveals general rules and trends that can inform crosscoupling methods on several classes of polyhedral boranes.

Kumada- and Neigishi-type Coupling

Cross-coupling with Grignard reagents using Pd and Ni catalysts found [Ni(PPh₃)₄] to be extremely inactive compared to [Pd(PPh₃)₄].³⁸ This type of Pd-catalyzed cross-coupling is often used to couple alkyl, aryl, vinyl, and alkynyl groups to Biodo-boranes. Typical reactions use ethereal solvents such as Et₂O and THF, and [Pd(PPh₃)₂Cl₂] or [Pd(PPh₃)₄] as the catalyst Fig. 5.38,39,41 These reactions often require several hours or days, of refluxing depending on the Grignard reagent used. Cross-coupling of aryl, vinyl, and alkynyl substrates is more efficient than cross-coupling of alkyl groups. When using alkylmagnesium halides as the cross-coupling partner, reduction of B-iodo-carboranes (C₂B₁₀H₁₁I) to their parent carborane (C2B10H12) was observed. Analogous, reduction of aryl halides in the presence of Pd catalysts has been observed.43-45 Importantly, reaction kinetics for this type of cross-coupling chemistry can be improved when precatalysts featuring biaryl ligands are used.46

The resulting low yield and long reaction times are attributed to palladium hydride complexes that may form by β-hydride elimination from alkylpalladium intermediates. Hawthorne and co-workers reported that addition of CuI as co-catalysts significantly improved reaction yields by reducing the propensity toward carborane reduction. 40,47,48 Several types ofmetal-catalyzed cross-coupling reactions of B-iodo-carboranes with alkynes using Grignard reagents to form B-C bonds are known. 40 Later, Hawthorne and co-workers demonstrated the adventitious role of a CuI co-catalyst when using alkynyl Grignard reagents. 40,48 Importantly, these early cross-coupling methodology techniques were used to prepare rod-like carborane molecules in a step-wise iterative manner. 49

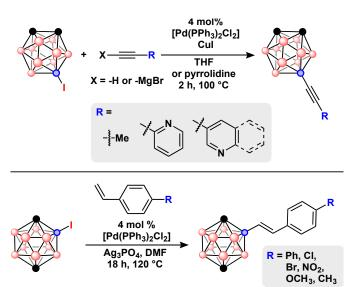


Fig. 7. Top) Pd-catalyzed Sonogishira and Kumada cross-coupling of acetylenes with 9-I-o- C_2 B₁₀H₁₁. Bottom) Pd-catalyzed Heck cross-coupling of styrenes with 2-I-p- C_2 B₁₀H₁₁.

Milder cross-coupling reactions using organozinc reagents demonstrated coupling of heterocycles to *p*- and *m*-carboranes using [Pd(PPh₃)₂Cl₂], [Pd(PPh₃)₄], and [Pd(dppb)Cl₂], Fig. 6.⁴² Notably, this allowed coupling of B-iodo-carboranes with an unprotected ethynyl steroid, 17-α-ethynylestradiol, to produce the B-C coupled product despite the presence of two alcohol groups that could have led to B-O coupled products.⁵⁰ An additional advantage of using organozinc reagents is that they do not rely on a base to generate the nucleophilic cross-coupling partner. This allows the use of 9-I-*o*-C₂B₁₀H₁₁ as a cross-coupling partner which is more prone to deboronation than 9-I-*m*-C₂B₁₀H₁₁.⁵¹ Deboronation is a particular issue for *ortho*-carboranes because the resulting anionic *nido*-carboranes can act as chelating ligands that could sequester the metal catalyst from the reaction pool.

Sonogishira-, Heck-, and Suzuki-type Coupling

Beletskaya et al. reported Sonogishira-type reactivity when

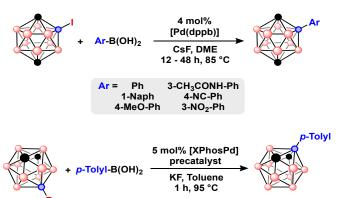


Fig. 8. Top) Pd-catalyzed Suzuki cross-coupling of arylboronic acids with 2-l-p-C $_2$ B $_{10}$ H $_{11}$. Bottom) Pd-catalyzed "cage-walking" and Suzuki cross-coupling of p-tolylboronic acid with 9-Br-m-C $_2$ B $_{10}$ H $_{11}$ to produce 2-p-tolyl-m-C $_2$ B $_{10}$ H $_{11}$.

coupling B-iodo-carboranes and acetylene derivatives in the presence of CuI and [Pd(PPh₃)₂Cl₂] as catalysts and pyrrolidine as the solvent, Fig. 7.⁴² The push to develop mild transmetallation reagents extended to B-C bond formation through Heck coupling of olefins, Fig. 7.⁵² However, 2-vinylpyridine, butyl acrylate and acrylonitrile did not react, presumably due to slow coordination of the olefins to Pd. This work features the use of a Pd(II) palladacycle as a precatalyst to generate the catalytically active P(0) species. This was found to greatly increase the product yield by extending the lifetime of the catalyst system and points to a long standing problem with catalyst stability during carborane cross-coupling.

Interest in bench-stable transmetallation agents lead to the development of cross-coupling with aryl boronic acid nucleophiles. Cross-coupling of aryl boronic acids was first reported with 2-I-p-C₂B₁₀H₁₁ in the presence of CsF and Pd₂dba₃/dppb, Fig. 8. Suzuki cross-coupling with 3-I-o-C₂B₁₀H₁₁ was also reported using [Pd(PPh₃)₄] as the catalyst and K₂CO₃ as a base in a toluene:methanol mixture. Importantly, these cross-coupling reaction were demonstrated using arylboronic acids (4-NO₂, 3-NO₂, 3-CN, 3-CHO) that are not compatible with the previously mentioned Kumada and Neigishi reaction conditions.⁵³ More recently, the Suzuki coupling of p-tolyl boronic acid with 9-Br-m-C₂B₁₀H₁₁ produced 2-p-tolyl-m-C₂B₁₀H₁₁ via the "cage-walking" isomerization mechanism, vide infra. These Suzuki crosscoupling reactions employ inorganic bases such as F- or OH- to facilitate the transmetallation step,⁵⁴ but these bases are strong nucleophiles that can lead to deboronation of o- and m-C₂B₁₀H₁₁ during cross-coupling.^{51,53}

Metal-Catalyzed B-C Coupling Reactions with Metallaboranes

In addition to carboranes, polyhedral boranes with transition metals as vertices are known to participate in halogenation reactions. Examples of metal-catalyzed cross-coupling also extend to various iodinated metallaboranes, heteroboranes, and anionic *closo*-borates. Many of these reactions feature cross-coupling of B-I bonds to form B-C bonds using methods similar to those reported for the neutral carboranes. Among the many

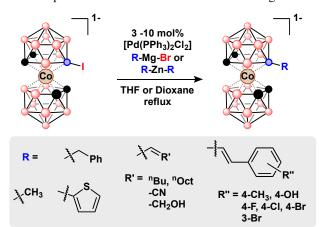


Fig. 9. Pd-catalyzed Kumada and Negishi cross-coupling with B-iodo-cobalt bis(dicarbollide), [8-I-3,3'-Co(1,2-C₂B₉H₁₀)(1',2'-C₂B₉H₁₁)] $^{-}$.

metallacarboranes reported, the metal bis(dicarbollide)s have garnered the most attention due to their simple preparation, high stability and redox activity. 55,56 Metal bis(dicarbollide)s can be prepared by deboronation of carborane and subsequent reaction of the resulting nido-carborane with a metal salt precursor. Metal-catalyzed cross-coupling can be applied in two ways to metal bis(dicarbollide) synthesis. First, B-iodocarborane can be functionalized and deboronatated, then the resulting dicarbollides can be assembled from the functionalized nido-carboranes. 11,57,58 Second, iodinated metal bis(dicarbollides) can be subjected to Kumada and Neigishi coupling to form B-C bonds, Fig. 9.59-62 Cross-coupling of 8-I-3-3'-Co(1,2-C₂B₉H₁₀)(1',2'-C₂B₉H₁₁) with alkynes under Sonogishira conditions produced a tethered dicarbollide through an intramolecular B-H activation. 60,62 A structurally similar metallaborane, the metallatricarbadecaboranyl, is also susceptible to Sonogishira coupling of trimethylsilyl, ester, and

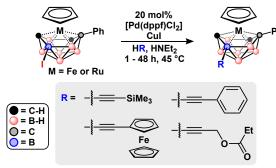


Fig. 10. Pd-catalyzed Sonogishira cross-coupling of acetylenes with iodo-metallatricarbadecaborane.

ferrocenyl acetylenes, Fig. 10.

Similar metal-catalyzed cross-coupling methods have been applied to less common metallaboranes. Neigishi coupling was demonstrated on the 6-vertex pentagonal-pyramidal nidocarboranes to attach ethynyl groups to the boron vertices. 63,64 The resulting [Cp*Co(2,3-C₂B₄H₃)] compounds were assembled into dimeric and trimeric multi-metallic compounds to study the electronic coupling between the [Cp*Co(2,3-C₂B₄H₃)] metalcenters. Selective functionalization of different boron vertices of the (2,3-C₂B₄H₃) ligands allowed subtle tuning of the electronic coupling between [Cp*Co(2,3-C₂B₄H₃)] metal centers.⁶⁴ In that work, two [Cp*Co(2,3-C₂B₄H₃)] units were linked through a diethynyl bridge at two different boron vertices to form B(5)-B(5') and B(7)-B(7') bound dimers. Cyclic voltammetry revealed that the B(7)-B(7') bound dimer has more Co-Co electronic communication than the B(5)-B(5') bound dimer, further demonstrating the utility of precise Bvertex functionalization in the context of hierarchal design.

Metal-Catalyzed B-C Coupling Reactions with Polyhedral Borane Anions

Anionic polyhedral boranes are interesting compounds for applications in catalysis, as weakly coordinating anions, and as ionic materials such as ionic liquids, liquid crystals, or electrolytes. The anionic $[CB_{11}H_{12}]^{1-}$ and dianionic $[B_{12}H_{12}]^{2-}$ boranes are isoelectronic with the neutral $C_2B_{10}H_{12}$ carboranes, and they exhibit higher reactivity towards electrophiles and

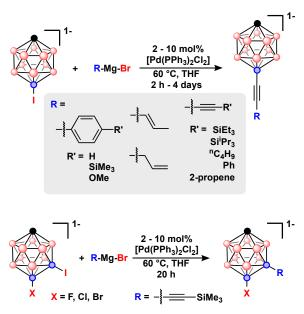


Fig 11. Top) Pd-catalyzed Kumada cross-coupling with $[12\text{-I-CB}_{11}H_{11}]^{1}$. Bottom) Halide selective Pd-catalyzed Kumada cross-coupling with $[7\text{-I-12-X-CB}_{11}H_{10}]^{1}$ (X = F, Cl, or Br).

halogens than the neutral carboranes.⁶⁵ Anionic polyhedral boranes also undergo Kumada and Neigishi coupling of alkyl, aryl and alkynyl groups in the presence of [Pd(PPh₃)₂Cl₂] and [Pd(PPh₃)₄] catalysts, Fig. 11.^{66–74} The reaction conditions used for cross-coupling with anionic polyhedral boranes closely resemble those reported for the neutral carborane cross-coupling, although the poor solubility of the anionic polyhedral boranes in organic solvents such as Et₂O and toluene can lead to slower catalystic reactivity.

The 10- and 12-vertex monocarborane anions are also compatible with Grignard and organozinc reagents, which allows Pd-catalyzed cross-coupling of alkyl, alkenyl, alkynyl,

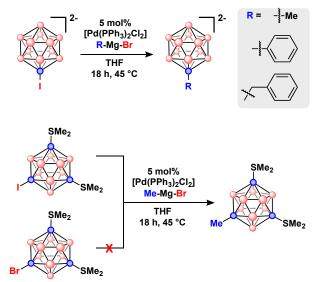


Fig. 12. Top) Pd-catalyzed Kumada cross-coupling with $[I-B_{12}H_{11}]^2$. Bottom) Halide selective Pd-catalyzed Kumada cross-coupling with the charge compensate 9-X-1,7- $(Me_2S)_2$ - $B_{12}H_9$ (X = Br, or I).

and aryl groups. The 10-vertex [CB₉H₁₁]⁻¹ carborane anions bearing amino-, diazo-, sulfonium-, and carboxylate groups tolerate Pd-catalyzed cross-coupling with alkyl groups using hexylmagnesium bromide and hexylzinc chloride as nucleophiles. In addition to B-C bond formation, of the Pd catalyst phosphine ligand to form B-P bonds was observed when the alkylzinc or alkylmagnesium halide was not present in excess.^{70,71}

Kumada reactions also function with the dianionic $[B_{10}H_9I]^2$ and $[B_{12}H_{11}I]^{2-}$ as the cross-coupling electrophiles to produce B-C bound alkyl and phenyl groups, Fig. 12.^{75–78} The metal-catalyzed B-C coupling reactions were adapted to the charge compensated 9-I-1,7-(Me₂S)₂-B₁₂H₉ with similar efficiency. Contrary to previous reports, a CuI co-catalyst was not necessary to achieve a high yield, however, the Grignard reagents used in this study did not possesses any β-hydrogens that can undergo β-hydride elimination as described previously.

Interestingly, nido-4-I-7-Me₃N-7-CB₁₀H₁₁ was successfully coupled with allylmagnesium bromide in the presence of [Pd(PPh₃)₄] to yield nido-4-CH₂=CHCH₂-7-Me₃N-7-CB₁₀H₁₁.⁶⁶ This represents a rare example of cross-coupling using a nido-carborane since they are known to coordinate Pd in an η ⁵-fashion that can poison the metal catalyst.⁷⁹⁻⁸¹

Lastly, cyanation of polyhedral boranes is of interest because the -CN group can be converted to other valuable synthons such as amides and amines. No direct electrophilic B-CN coupling methods have been reported, thus cyanation of polyhedral boranes proceeds via metal-catalyzed crosscoupling^{37,82,83} or nucleophilic displacement of phenyliodonium reagents.84 Notably, cyanation of [12-I-1-CB11H11]-1 with CuCN can proceed at 250 °C in the absence of a Pd catalyst, albeit use of Pd(PPh₃)₂Cl₂ reduces the reaction time from 120 minutes to 15 min at 180 °C.85 Likewise, in the early studies by Trofimenko at DuPont, researchers showed that perhalogenated B₁₂- and B₁₀-based clusters can undergo partial substitution with cyanide when these compounds were irradiated with highpower UV light.86 No follow-up of this work has been reported since and the generality of photo-mediated polyhedral borate reactivity remain to be explored further.

Metal-Catalyzed B-N, B-O, B-S, B-P Bond Formation

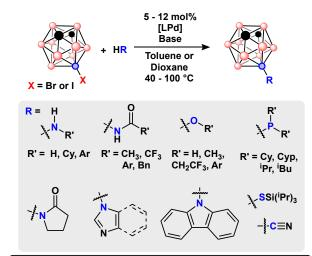
The reports of B-C bond formation establish that Pd-catalyzed cross-coupling can be applied to several types of polyhedral boranes and many of the strategies used in aryl halide cross-coupling can be adapted to polyhedral boranes. Progress in metal-catalyzed boron-heteroatom coupling in polyhedral boranes closely tracks with the development of new catalyst systems for aryl halide cross-coupling. In the past two decades Buchwald-Hartwig amination reactions demonstrated a high substrate tolerance, and many effective ligand designs were developed.^{3,5} In comparison, most reports of Pd-catalyzed B-C coupling in polyhedral boranes employ triphenylphosphine or similar phosphines such as P(o-Tol)₃ and Ph₂P(CH₂)_nPPh₂ {n = 1-3}. The recent emergence of metal-catalyzed B-N, B-O,

and B-P coupling reactions has been driven by advances in catalyst ligand design. While these catalysts were originally developed for aryl-based systems, the selection of these catalysts for boron clusters is not straightforward, further underscoring the distinct electronic and steric properties of polyhedral boranes, Fig. 13.

Metal-Catalyzed B-N and B-O Coupling

The first report of catalytic carborane aminations was demonstrated on 2-I-p-C₂B₁₀H₁₁ with imidazole, morpholine, and aromatic amines using Pd₂dba₃/BINAP as the catalyst and Na¹BuO as a base.⁸⁷ Coincidently, B-OH coupling was observed as a significant by-product of these reactions which likely formed due to residual moisture present in the reagents (base or solvent). This report also examined the efficacy of other catalyst ligands such as PR₃, IMes, and dialkyl biaryl phosphines and found that they were also capable of catalyzing B-N coupling, albeit with much lower yields. Later, the catalytic amidation of several B-iodo-C₂B₁₀H₁₁ isomers was reported using the dialkyl biaryl phosphine (DavePhos) and K₃PO₄ as the base.⁸⁸

These works illuminate the critical role of the phosphine ligand in facilitating metal-catalyzed B-N coupling. When BINAP is used as a NaH base and day-long reaction times are required, whereas using DavePhos allows for a milder base (K₃PO₄) and only 2-hour reaction times. More importantly, a screening of dialkyl biaryl phosphines revealed that di'butyl biaryl phosphines were particularly ineffective and it likely



$$\begin{array}{c} L = \\ Cy \\ P \\ R_2 \\ R_1 \\ \end{array} \qquad \begin{array}{c} F_e \\ P(^iPr)_2 \\ PPh_2 \\ \end{array} \\ XPhos: R_{1.3} = ^iPr \\ SPhos: R_{1.2} = OCH_3, R_3 = H \\ DavePhos: R_1 = N(CH_3)_2, R_{2.3} = H \end{array}$$

Fig. 13. Top) Pd-catalyzed Buchwald-Hartwig with 9-l-m-C₂B₁₀H₁₁, inset shows commonly used phosphine ligands for metal-catalyzed B-N, B-O, and B-P coupling.

explains why the dialkyl biaryl phosphines examined by

Beletskaya were not as effective as BINAP in amination reactions. Using the dicyclohexyl biaryl phosphines, SPhos and XPhos, allowed B-N and B-O coupling of B-bromo-carboranes with a diverse set of coupling partners.^{37,89} In order for B-bromo-carborane cross-coupling to occur it was important for the Pd precursor and phosphine ligand to be deployed as a precatalyst complex instead of using separate Pd(0) and phosphine sources.³⁷ Similar dependence on catalyst precursor was observed in Heck coupling of styrenes with 2-I-p-C₂B₁₀H₁₁, vide supra.⁵²

Pd-catalyzed B-O coupling reactions are operationally similar to B-N amination and amidation reactions. When using the BINAP ligand strong base was required which limited the substrate scope to carboranes that are resistant to deboronation. 90 In contrast, using SPhos allowed B-O coupling at the B(3) position (the position most susceptible to deboronation by strong nucleophiles) of 3-Br-o-C₂B₁₀H₁₁. 37 Moreover, the B-OH coupling reaction occurs in a 1:1 mixture of 1,4-dioxane:H₂O, and these conditions can be further adapted to B-CN coupling using K₄[Fe(CN)₆] as a mild CN-source (*vide supra*). 37

Metal-Catalyzed B-P and B-S Cross-Coupling

Forming boron-heteroatom bonds allowed the study of carboranes as tuneable functional groups. Although there are examples of B-P bond formation in polyhedral boranes, these routes require high temperatures or multi-step synthesis. First Pd-catalyzed B-P coupling was observed via B-H activation of $[B_{10}H_{10}]^{2-}$ and $[B_{12}H_{12}]^{2-}$ by $[Pd(PMe_2Ph)Cl_2]$ which exchanged a B-H hydride for a PMe₂Ph ligand. The resulting product was a mixture of mono- and disubstituted charge compensated phosphonium boranes, $[1-PMe_2-Ph-B_{12}H_{11}]^{-1}$ and $1,7-(PMe_2Ph)_2-B_{12}H_{10}$. Similar reactions with $[Pd(SMe_2)Cl_2]$ produced sulfonium boranes $(1,7-(Me_2S)_2-B_{12}H_{10}).$

The first metal-catalyzed B-P cross-coupling in polyhedral boranes was observed as a by-product in Neigishi reactions when a 10-vertex B-iodo-carborane was coupled with a PCy₃ ligand producing the zwitterionic 12-PCy₃-1-COOH-1-CB₉H₈.⁷⁰ Later, metal-catalyzed B-P cross-coupling with neutral carboranes was demonstrated between 9-I-m-C₂B₁₀H₁₁ and diphenylphosphine using a Pd2dba3/DIPPF catalyst system. 92 As with previous reports that use Pd2dba3 the reaction was sluggish with a 36-hour reaction time at 120 °C. Whether or not the resulting carboranyl phosphines further catalyzed the consumption of 9-I-m-C₂B₁₀H₁₁ was undetermined. The Bbound carboranyl phosphines were much better electron donors than the C-bound isomers as determined from the decreased v[CO] in trans-Rh(PR₃)₂(CO)Cl, again showcasing the electron donating effects of bond through the boron vertices of carboranes. These studies established the effect of 9-metacarboranyl substituent in the context of phosphine ligands and demonstrated that this substituent is more electron-donating than the majority of alkyl-based functional groups currently available.

B-S coupling via metal-catalyzed cross-coupling is a relatively new addition to the polyhedral borane chemists' toolbox.93 This is because polyhedral borane B-H vertices can be converted to B-S groups through electrophilic routes.94 However, this limits the study of thio-carboranes to the vertices susceptible to electrophilic substitution. Pd-catalyzed crosscoupling of B-iodo-carboranes with HSSi(iPr)3 enables installation of a protected thiol group at electron-rich and electron-poor boron vertices. 93 Self-assembled monolayers of 3-SH-o-C₂B₁₀H₁₁ and 9-SH-o-C₂B₁₀H₁₁ were deposited on gold and the static water contact angle of the SAMs was measured. The 3-SH-o-C₂B₁₀H₁₁ SAM produced a contact angle of 80° versus the 9-SH-o-C₂B₁₀H₁₁ SAM contact angle of 62°. This difference in contact angle is attributed to the orientation of the acidic C-H protons of 9-SH-o-carborane SAMs forming hydrogen bonds with the water droplet with leads to a smaller contact angle. There are a number of unexplored synthetic opportunities remaining for a broader utilization of metalcatalysed cross-coupling for the synthesis of boron clusters with appended thiol and other chalcogen units that would be valuable as building blocks for materials assembly.

Mechanistic Considerations of Metal-Catalyzed Polyhedral Borane Cross-Coupling

Choosing a Catalyst System

Clearly, new catalyst systems beyond $Pd(PPh_3)_n$ {n = 1-3} were required to facilitate boron-heteroatom metal-catalyzed cross-coupling, and an effort was made to use phosphine ligands which can enforce a cis- coordination at the Pd-center. Phosphine ligands such as dppb, DIPPF, BINAP, and XantPhos were found to facilitate a variety of B-N, B-O, and B-P bond forming reactions. 37,87,88,90,92,95 Notably, these works feature a broader catalyst screen which showed that electron-rich ligands such as dialkyl biaryl phosphines, PCy₃, P^tBu₃, and IMes have some activity towards B-N and B-O bond formation.87 Furthermore, we demonstrated that, with an appropriately electron-rich ligand, B-bromo-carboranes can be excellent cross-coupling substrates.³⁷ This advance is also attributed to the use of Pd(II) palladacycle precatalysts, which deploy the active catalyst species without releasing inhibitory ligands such as dba. 96,97 The dba ligand is known to coordinate to palladium phosphine complexes thereby supressing the rate of oxidative addition to aryl halides. A similar effect is likely in play during cross-coupling chemistry when halo-carboranes are used as coupling partners and it would work against the presumably slow oxidative addition into B-Br bonds of B-bromocarboranes.37

Oxidative Addition and Transmetallation

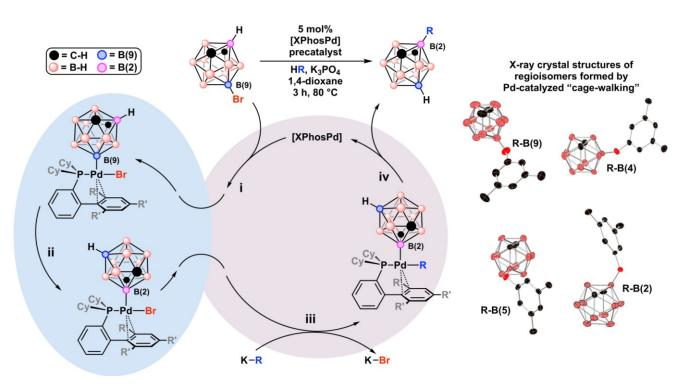


Fig. 14. Proposed cross-coupling cycle for the formation of "cage-walking" products, Step i. oxidative addition, Step ii. "cage-walking" isomerization, Step iii. Transmetallation, Step iv. Reductive elimination. X-ray crystal structures of "cage-walking" regioisomers of B-3,5-dimethylphenoxy-m-C₂B₁₀H₁₁.

As mentioned before, most polyhedral borane cross-couplings use B-iodo-boranes, while B-bromo- and B-chloro-boranes until recently have been viewed as too unreactive. Attempts at isolating oxidative addition compounds of B-iodo-carborane with Pd complexes were unsuccessful, presumably due to the equilibrium strongly disfavouring oxidative addition. Surrogate oxidative addition complexes were prepared with Pt and a pseudo-oxidative addition Pd-Hg bimetallic provide clues about the possible nature of catalytically relevant intermediates Ps

The calculated Connolly volume of carboranes is ~30% larger than benzene and they are spherical, as opposed to planar aromatic molecules. This means that carboranes are a much more sterically demanding substrate at the catalyst site than their planar aromatic analogues. Several reports of Pdcatalyzed amination of carborane feature similar dialkylbiaryl phosphine ligands albeit with dramatically different results. The same statement of t

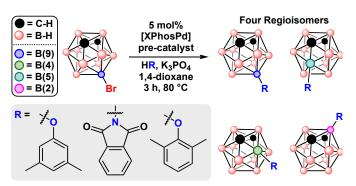


Fig. 15. Four regioisomers of R-meta-carborane produced by Pd-catalyzed "cage-walking".

⁸⁹ Phosphines with -¹Bu groups showed poor conversion of B-I to B-N bonds,⁸⁷ whereas phosphines with cyclohexyl groups gave complete conversion in a matter of hours instead of days.^{37,88,89}

Although electron-rich dialkyl biaryl phosphines have been used as ligands in B-bromo-carborane Pd-catalyzed crosscoupling, these Pd catalysts have not been able to active the B-Cl bond of B-chloro-carboranes. Despite the inability to perform oxidative addition into B-Cl bonds, stoichiometric studies of the above mentioned Hg-Pd bimetallic complex show B-chloro-carboranes can undergo Pd-catalyzed transmetallation to form B-N bonds.98 This is based on a proposed oxidative addition complex that could form upon extrusion of Hg from the Hg-Pd bimetallic complex. The proposed oxidative addition complex quickly reductively eliminates B-chloro-carborane. However, in the presence of excess nucleophile, transmetallation can occur resulting in the formation of a B-N bond. This suggests that the oxidative addition complex formed with B-chloro-carborane is unstable and quickly reductively eliminates the B-chloro-carborane unless it is trapped by a nucleophile.

Catalyst systems that can perform oxidative addition into C-Br and C-Cl bonds exhibit much higher metal-catalyzed cross-coupling efficiency than aryl iodides. It is believed that weaker Pd-Br and Pd-Cl bonds enable faster transmetallation at the expense of slower oxidative addition rates. The lack of isolable carborane oxidative addition complexes have made the study of carborane transmetallation rates challenging.³⁴ Despite this, slow transmetallation with B-iodo-carboranes has been implicated in several cross-coupling reactions. As mentioned above, Heck coupling of styrenes bearing electron withdrawing groups with 2-I-p-C₂B₁₀H₁₁ required much longer reaction times and some did not participate in the reaction at all.⁵²

Isomerization via Cage-Walking

The use of dialkyl biaryl phosphine ligands for Pd-catalyzed cross-coupling of B-bromo-carboranes lead to the recent discovery of a unique isomerization mechanism, "cagewalking", similar to the chain-walking isomerization observed in carbon-based molecules.⁸⁹ The "cage-walking" isomerization enables metal-catalyzed cross-coupling to occur at vertices far from the initial location of B-Br bond activation, Fig. 15. This "off-cycle" mechanism is currently the only way to attach functional groups at the B(5) and B(4) positions of metacarborane without relying on thermal isomerization processes. Whether the "cage-walking" mechanism was operative depended on the steric hindrance produced at the Pd metal center by the phosphine ligand. Using the bulkier XPhos ligand produced significantly more "cage-walking" regioisomers than the smaller DavePhos and SPhos ligands which showed crosscoupling mostly at the B(9) position.

Besides relying on ligand sterics, the "cage-walking" regioisomer distribution can be shifted from favouring B(9) to favouring B(2) substitution by changing the steric profile at the nucleophilic position of the cross-coupling partner. Between two phenols, 3,5-dimethylphenol and 2,6-dimethylphenol, the more sterically hindered 2,6-dimethylphenol yielded the B(2) isomer as the major product while the less hindered 3,5-dimethylphenol yielded an equal distribution of regioisomers.

The isomer distribution is believed to depend on the transmetallation step, where steric bulk at the Pd center impedes transmetallation and allows the "cage-walking" process to generate more reactive B-bromo-carborane isomers, Fig. 14. Since the carboranyl fragment has an anisotropic electron distribution, as the carborane "cage-walks" to electron

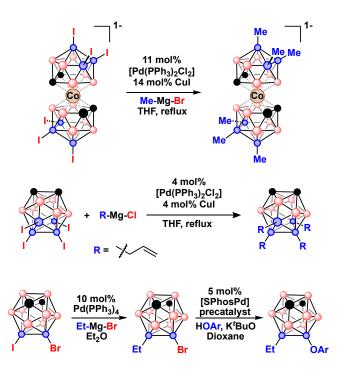


Fig. 16. Top) Pd-catalyzed methylation of $[3,3'-commo-(8,9,12-l_3-CoC_2B_9H_8)_2]$. Middle) Pd-catalyzed alkylation of $8,9,10,12-l_4-o-C_2B_{10}H_8$ to produce $8,9,10,12-(allyl)_4-o-C_2B_{10}H_8$. Bottom) Sequential Pd-catalyzed B-I then B-Br bond cross-coupling of $9-l-10-Br-m-C_7B_{10}H_{10}$.

deficient vertices, B(2) vs. B(9), it produces an increasingly cationic Pd metal center that is more likely to overcome the steric repulsion between the catalyst complex and nucleophilic cross-coupling partner.

Metal-Catalyzed Cross-Coupling of Polyhalogenated Boron Clusters

Aside from their unique 3D aromaticity and chemical stability, the spherical shape of polyhedral boranes presents a molecular scaffold for building three-dimensionally defined constructs. For example, functionalization of three vertices that share a common face creates a tripodal architecture that is not easily accessible with typical organic building blocks. Interest in creating polysubstituted polyhedral boranes lead to exploration of Pd-catalyzed cross-coupling methods for attaching several functional groups onto polyhalogenated boranes.

Pd-catalyzed cross-coupling of disubstituted carborane was first reported for the Kumada cross-coupling of B-diiodocarboranes, I2-C2B10H10,41,48 then extended to anionic69,72,73 and dianionic boranes. 76,85 Later Hawthorne and co-workers reported the Pd-catalyzed methylation of hexaiodo cobalt bis(dicarbollide) with MeMgBr to produce hexamethyl cobalt bis(dicarbollide), Fig 16.59 The most metal-catalyzed crosscoupling reactions performed on a single polyhedral borane was reported on the [1-H-CB₉I₉]⁻¹ anion where all nine B-I bonds were cross-coupling with MeMgBr in the presence [Pd(PPh₃)₂Cl₂] over the course of 10 days. ¹⁰⁰ These examples demonstrate the feasibility of functionalizing an entire face of a polyhedral borane using cross-coupling reactions. Such Pdcatalyzed polysubstitution was applied to B-tetraiodo-orthocarborane (8,9,10,12-I₄-o-C₂B₁₀H₈) to synthesize 8,10-Ph₂-8,9,10,12-(allyl) $_4$ -o- $C_2B_{10}H_8$. 9,12-I2-o-C2B10H8 and Noteworthy was the selective arylation of the B(8) and B(10) vertices when using phenylmagnesium bromide as a crosscoupling partner. 101 This selectivity was attributed to the steric bulk of the phenyl substituents which may have prevented functionalization of the more sterically hindered B(9) and B(12) vertices. Similar steric restrictions were observed for Pd-catalyzed cross-coupling the of the hexaiodo monocarborane $[1-Ph-7,8,9,10,11,12-I_5-CB_{11}H_5]^$ anion, where cross-coupling occurred at the less sterically congested B(7-11) positions, but not at the B(12) position, to yield [1-Ph-7,8,9,10,11-(tolyl)5-12-I-CB₁₁H₅]-.¹⁰²

Recently we demonstrated the first example of a sequential metal-catalyzed B-C coupling at a B-I vertex followed by B-O coupling at a B-Br vertex by using different phosphine ligands for Pd-catalyzed B-I and B-Br bond activation, Fig. 16.³⁷ In this work [Pd(PPh₃)₂Cl₂] was used to selectively perform Kumada B-C coupling at the B-I vertex of 9-I-10-B-*m*-C₂B₁₀H₁₀ to produce 9-Et-10-Br-*m*-C₂B₁₀H₁₀ which was then subjected to Buchwald-Hartwig B-O coupling at the B-Br vertex using [SPhosPd] to produce 9-Et-10-(O-3,5-dimethylphenyl)-*m*-C₂B₁₀H₁₀.

An alternative approach to heterodifunctionalization may be realized by relying on a chelate effect to limit the number of functional groups that get installed. Such a chelate effect is believed to limit metal-catalyzed B-O coupling of OH- to a single B-Br vertex of 9,10-Br₂-m-C₂B₁₀H₁₀ to produce the monohydroxylated compound 9-Br-10-OH-m-C₂B₁₀H₁₀ whereas coupling of 3,5-dimethylphenolate afforded the disubstituted product. This difference in reactivity may also be due to the steric bulk of the phenolate, which may reduce the propensity towards chelating the Pd center, and the possible deprotonation of the hydroxyl group of 9-Br-10-OH-m-C₂B₁₀H₁₀ may lead to a stronger chelate effect. Alternatively, chelation of a metal catalyst to a polyhedral borane can allow functionalization of B-H vertices adjacent to the chelating moiety. This approach was used to install five aryl groups onto [1-COOH-CB11H11]1- at B-H vertices adjacent to the carboxylic acid directing group metal-catalyzed B-H activation.²⁹ Similar metal-catalyzed B-H polyfunctionalization strategies were reported for 10- and 12-vertex polyhedral boranes. 24,31,33

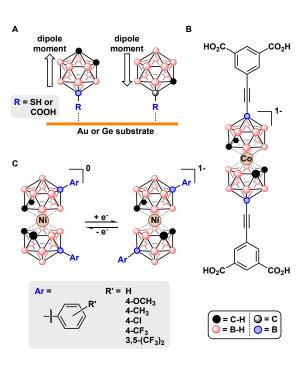


Fig. 17. A) Functionalized *o*-carborane thiols and carboxylic acids used for self-assembled monolayers on gold and germanium surfaces, respectively. B) A linear cobalt bis(dicarbollide) used for constructing metal-organic frameworks. C) Arylated nickel bis(dicarbollide)s used as redox shuttles in dye-sensitized solar cells

Conclusions and Outlook

Metal-catalyzed cross-coupling is emerging as a powerful method for installing functional groups at the boron vertices of polyhedral boranes. A broad body of work has demonstrated that cross-coupling strategies are applicable to several classes of polyhedral boranes. 103 Subsequently, metal-catalyzed crosscoupling of polyhedral boranes enabled their use in materials science, organometallic chemistry, surface science, and medicinal chemistry, Fig. 17. For example, the vertex specificity of metal-catalyzed cross-coupling allowed the synthesis of a linear cobalt bis(dicarbollide) used to construct metal-organic frameworks with high methane uptake capacity.11 Additionally, the vertex specific cross-coupling was used to control the dipole moment orientation of surface adsorbed carborane thiols and carboxylic acids on Au and Ge surfaces, respectively. 93,104 Using polyhedral boranes as surface ligands allowed nearly defect free self-assembly and tuning of surface properties such as work function and wettability. Similarly, the vertex specific cross-coupling of B-iodocarboranes enabled synthesis of a panel of carborane-based anethetics ("boronicaines") analogous to lidocaine to study their molecular docking characteristics relative to lidocaine and an adamanyl-based analog. Noteworthy was the ability to control the duration and efficacy of the boronicaine isomers which surpassed that of their phenyl- and adamantly-based analogues. 105

Furthermore, the broad functional group tolerance of metalcatalyzed cross-coupling allowed study of structure-activity relationships in arylated nickel bis(dicarbollide) redox shuttles in dye-sensitized solar cells. Researchers showed that by tuning the inductive effects of the aryl groups attached to the cobalt bis(dicarbollide) cage can tune the electrochemical Ni^{III/IV} redox couple and the resulting open circuit voltage of dye-sensitized solar cells.⁵⁷ Recently, our group demonstrated control of the linkage isomerism of a bis(o-carborane) ligand to preferentially bind in a κ²-B,C-binding mode in phosphorescent Pt(II) coordination complexes by addition of ethyl groups to bis(ocarborane) to form B-tetraethyl-bis(o-carborane), 9,9',12,12'-Et₄-1,1'-bis(o-C₂B₁₀H₉).¹⁰⁶ Such differences in the κ² binding mode of bis(o-carborane) (κ^2 -B,C- νs . κ^2 -C,C-bound) manifest as subtle differences in the electrochemical redox potential and luminescent properties of Pt(II) coordination complexes. 107

Many of the new cross-coupling methods for polyhedral boranes leverage the growing number of aryl halide crosscoupling catalysts to generate B-C, B-N, B-O, B-S, and B-P bonds. These examples of metal-catalyzed boron-heteroatom coupling may provide clues in the future to generate B-B and B-Si bonds comparable to the C-B and C-Si bonds reported for aryl halides. Notably, while carborane species with exopolyhedral B-B bonds were recently synthesized via a B-H activation route, 108 B-Si analogues have remained elusive. Progress in these topics opens opportunities for preparing polyhedral borane nucleophilic cross-coupling partners¹⁰⁸ and the possibility of cross-coupling polyhedral boranes with each other providing access to a new class of linked polyboranes. Another outstanding challenge in polyhedral borane crosscoupling chemistry is the inactivity of B-Cl bonds and B-OTf bonds toward oxidative addition. And a new question arises, what type of catalyst system has the right electronic and steric features to activate B-Cl and B-OTf bonds? We note that Nibased catalyst systems have been recently developed to activate strong bonds in organic substrates (e.g. C-N, C-O) and these and/or similar methods could be applied to solve this challenge. 109-114 Furthermore, metal-mediated photoredox catalysis on boron cluster electrophiles has not been reported, albeit such reaction manifolds are well documented in 2D aromatic molecule literature. 115

It is important to recognize that B-halo-carboranes are *similar*, *but different*, from their 2D aromatic aryl halides. In the context of metal-catalyzed cross-coupling the spheroidal steric bulk and stronger B-X (X = Cl, Br, I) bonds differentiate polyhedral borane cross-coupling from hydrocarbon cross-coupling. Although this difference in reactivity stymied polyhedral borane cross-coupling, it also gives rise to functionalization strategies that are not readily accessible in hydrocarbon chemistry. Namely the orthogonal reactivity toward B-X bonds with different catalysts and "cage-walking" isomerization open avenues to new boron cluster molecules and advance our ability to use polyhedral boranes as scaffolds for unique three-dimensionally defined building blocks.

Conflicts of interest

There are no conflicts to declare.

Acknowledgements

A.M.S. thanks the UCLA Department of Chemistry and Biochemistry for start-up funds, 3M for a Non-Tenured Faculty Award, the Alfred P. Sloan Foundation for a Fellowship in Chemistry, Research Corporation for Science Advancement (RCSA) for a Cottrell Scholar Award, and the National Institutes of Health (NIH) for a Maximizing Investigators Research Award (MIRA, R35GM124746). R.M.D. is grateful for support from the Department of Defense through the National Defense Science and Engineering Graduate Fellowship. We thank all past and present co-workers at UCLA for contributing to the work highlighted in this article.

Notes and references

- A. de Meijere and F. Diederich, Eds., Metal-Catalyzed Cross-Coupling Reactions, Wiley-VCH Verlag GmbH, Weinheim, Germany, 2004.
- 2. C. C. C. Johansson Seechurn, M. O. Kitching, T. J. Colacot and V. Snieckus, *Angew. Chemie Int. Ed.*, 2012, **51**, 5062–5085.
- P. Ruiz-Castillo and S. L. Buchwald, *Chem. Rev.*, 2016, 116, 12564–12649.
- 4. A. Biffis, P. Centomo, A. Del Zotto and M. Zecca, *Chem. Rev.*, 2018, **118**, 2249–2295.
- 5. J. F. Hartwig, Acc. Chem. Res., 2008, 41, 1534–1544.
- J. Twilton, C. C. Le, P. Zhang, M. H. Shaw, R. W. Evans and D. W. C. MacMillan, *Nat. Rev. Chem.*, 2017, 1, 0052.
- I. P. Beletskaya and V. P. Ananikov, *Chem. Rev.*, 2011, 111, 1596–1636.
- 8. R. B. King, Chem. Rev., 2001, 101, 1119–1152.
- L. I. Zakharkin and I. V. Pisareva, *Izv. Akad. Nauk SSSR Ser. Khim.*, 1978, 252.
- 10. R. F. Heck, J. Am. Chem. Soc., 1968, 90, 5546-5548.
- 11. R. D. Kennedy, D. J. Clingerman, W. Morris, C. E. Wilmer, A. A. Sarjeant, C. L. Stern, M. O'Keeffe, R. Q. Snurr, J. T. Hupp, O. K. Farha and C. A. Mirkin, *Cryst. Growth Des.*, 2014, 14, 1324–1330.
- 12. R. N. Grimes, *Angew. Chemie Int. Ed. English*, 1993, **32**, 1289–1290.
- 13. I. H. A. Badr, M. Diaz, M. F. Hawthorne and L. G. Bachas, *Anal. Chem.*, 1999, **71**, 1371–1377.
- J. C. Axtell, L. M. A. Saleh, E. A. Qian, A. I. Wixtrom and A. M. Spokoyny, *Inorg. Chem.*, 2018, 57, 2333–2350.
- M. Scholz and E. Hey-Hawkins, *Chem. Rev.*, 2011, 111, 7035–7062.
- F. Issa, M. Kassiou and L. M. Rendina, *Chem. Rev.*, 2011, 111, 5701–5722.
- 17. Z. J. Leśnikowski, J. Med. Chem., 2016, **59**, 7738–7758.
- S. Ristori, J. Oberdisse, I. Grillo, A. Donati and O. Spalla, *Biophys. J.*, 2005, 88, 535–547.
- M. Otsuka, R. Takita, J. Kanazawa, K. Miyamoto, A. Muranaka and M. Uchiyama, J. Am. Chem. Soc., 2015, 137,

- 15082-15085.
- 20. V. I. Bregadze, Chem. Rev., 1992, 92, 209–223.
- 21. Z. Qiu, Tetrahedron Lett., 2015, **56**, 963–971.
- E. L. Hoel and M. F. Hawthorne, J. Am. Chem. Soc., 1974,
 96, 6770–6771.
- M. G. L. Mirabelli and L. G. Sneddon, *J. Am. Chem. Soc.*, 1988, 110, 449–453.
- 24. Y. Quan, Z. Qiu and Z. Xie, *Chem. A Eur. J.*, 2018, **24**, 2795–2805.
- 25. S. Duttwyler, *Pure Appl. Chem.*, 2018, **90**, 733–744.
- 26. Y. Zhang, Y. Sun, F. Lin, J. Liu and S. Duttwyler, *Angew. Chemie Int. Ed.*, 2016, 55, 15609–15614.
- 27. H. Lyu, Y. Quan and Z. Xie, *Chem. A Eur. J.*, 2017, **23**, 14866–14871.
- 28. R. Cheng, B. Li, J. Wu, J. Zhang, Z. Qiu, W. Tang, S. L. You, Y. Tang and Z. Xie, *J. Am. Chem. Soc.*, 2018, **140**, 4508–4511.
- F. Lin, J.-L. Yu, Y. Shen, S.-Q. Zhang, B. Spingler, J. Liu,
 X. Hong and S. Duttwyler, *J. Am. Chem. Soc.*, 2018, 140,
 13798–13807.
- Y. Zhang, T. Wang, L. Wang, Y. Sun, F. Lin, J. Liu and S. Duttwyler, *Chem. A Eur. J.*, 2018, 24, 15812–15817.
- 31. X. Liang, Y. Shen, K. Zhang, J. Liu and S. Duttwyler, *Chem. Commun.*, 2018, 9–12.
- 32. B. J. Eleazer, M. D. Smith and D. V. Peryshkov, *Organometallics*, 2016, **35**, 106–112.
- 33. B. J. Eleazer, M. D. Smith and D. V. Peryshkov, *J. Organomet. Chem.*, 2017, **829**, 42–47.
- 34. W. J. Marshall, R. J. Young and V. V. Grushin, *Organometallics*, 2001, **20**, 523–533.
- 35. K. J. Winberg, E. Mume, V. Tolmachev and S. Sjöberg, *J. Label. Compd. Radiopharm.*, 2005, **48**, 195–202.
- 36. K. Ishita, A. Khalil, R. Tiwari, J. Gallucci and W. Tjarks, *Eur. J. Inorg. Chem.*, 2018, **2018**, 2821–2825.
- R. M. Dziedzic, L. M. A. Saleh, J. C. Axtell, J. L. Martin, S. L. Stevens, A. T. Royappa, A. L. Rheingold and A. M. Spokoyny, *J. Am. Chem. Soc.*, 2016, 138, 9081–9084.
- 38. L. I. I. Zakharkin, A. I. I. Kovredov, V. A. A. Ol'shevskaya and Z. S. S. Shaugumbekova, *J. Organomet. Chem.*, 1982, 226, 217–222.
- 39. L. I. Zakharkin, A. I. Kovredov, V. A. Ol'shevskaya, V. A. Ol and P. Constants, *Bull. Acad. Sci. USSR, Div. Chem. Sci.*, 1985, **34**, 809–812.
- 40. Z. Zheng, W. Jiang, A. A. Zinn, C. B. Knobler and M. F. Hawthorne, *Inorg. Chem.*, 1995, **34**, 2095–2100.
- 41. J. Li, C. F. Logan and M. Jones, *Inorg. Chem.*, 1991, **30**, 4866–4868.
- 42. I. P. Beletskaya, V. I. Bregadze, V. A. Ivushkin, P. V. Petrovskii, I. B. Sivaev, S. Sjöberg and G. G. Zhigareva, *J. Organomet. Chem.*, 2004, **689**, 2920–2929.
- K. Tamao, K. Sumitani, Y. Kiso, M. Zembayashi, A. Fujioka, S. Kodama, I. Nakajima, A. Minato and M. Kumada, *Bull. Chem. Soc. Jpn.*, 1976, 49, 1958–1969.
- 44. A. Zask and P. Helquist, *J. Org. Chem.*, 1978, **43**, 1619–1620
- 45. M. S. Viciu, G. A. Grasa and S. P. Nolan, *Organometallics*, 2001, **20**, 3607–3612.

- K. P. Anderson, H. A. Mills, C. Mao, K. O. Kirlikovali, J. C. Axtell, A. L. Rheingold and A. Spokoyny, ,
 DOI:10.26434/chemrxiv.7252586.v1.
- 47. X. Yang, C. B. Knobler, Z. Zheng and M. F. Hawthorne, *J. Am. Chem. Soc.*, 1994, **116**, 7142–7159.
- W. Jiang, C. B. Knobler, C. E. Curtis, M. D. Mortimer and M. Frederick Hawthorne, *Inorg. Chem.*, 1995, 34, 3491– 3498.
- A. Herzog, S. S. Jalisatgi, C. B. Knobler, T. J. Wedge and M. F. Hawthorne, *Chem.--Eur. J.*, 2005, 11, 7155–7174.
- 50. I. P. Beletskaya, V. I. Bregadze, V. A. Ivushkin, G. G. Zhigareva, P. V Petrovskii and I. B. Sivaev, *Russ. J. Org. Chem.*, 2005, **41**, 1359–1366.
- 51. M. A. Fox and K. Wade, *J. Organomet. Chem.*, 1999, **573**, 279–291.
- 52. L. Eriksson, K. J. Winberg, R. T. Claro and S. Sjöberg, *J. Org. Chem.*, 2003, **68**, 3569–3573.
- Y. Endo, K. Aizawa and K. Ohta, *Heterocycles*, 2010, 80, 369.
- 54. A. J. J. Lennox and G. C. Lloyd-Jones, *Angew. Chemie Int. Ed.*, 2013, **52**, 7362–7370.
- 55. I. B. Sivaev and V. I. Bregadze, Collect. Czechoslov. Chem. Commun., 1999, 64, 783–805.
- B. P. Dash, R. Satapathy, B. R. Swain, C. S. Mahanta, B. B. Jena and N. S. Hosmane, *J. Organomet. Chem.*, 2017, 849–850, 170–194.
- A. M. Spokoyny, T. C. Li, O. K. Farha, C. W. Machan, C. She, C. L. Stern, T. J. Marks, J. T. Hupp and C. A. Mirkin, *Angew. Chemie - Int. Ed.*, 2010, 49, 5339–5343.
- 58. A. V Safronov, Y. V Sevryugina, K. R. Pichaandi, S. S. Jalisatgi and M. F. Hawthorne, *Dalt. Trans.*, 2014, **43**, 4969.
- 59. M. D. Mortimer, C. B. Knobler and M. F. Hawthorne, *Inorg. Chem.*, 1996, **35**, 5750–5751.
- 60. I. Rojo, F. Teixidor, R. Kivekäs, R. Sillanpää and C. Viñas, *J. Am. Chem. Soc.*, 2003, **125**, 14720–14721.
- 61. I. Rojo, F. Teixidor, C. Viñas, R. Kivekäs and R. Sillanpää, *Chem. A Eur. J.*, 2003, **9**, 4311–4323.
- 62. P. Farràs, D. Olid-Britos, C. Viñas and F. Teixidor, *Eur. J. Inorg. Chem.*, 2011, **2011**, 2525–2532.
- 63. J. M. Russell, M. Sabat and R. N. Grimes, *Organometallics*, 2002, **21**, 4113–4128.
- 64. H. Yao, M. Sabat, R. N. Grimes, P. Zanello and F. Fabrizi de Biani, *Organometallics*, 2003, **22**, 2581–2593.
- T. Jelínek, P. Baldwin, W. R. Scheidt and C. A. Reed, *Inorg. Chem.*, 1993, 32, 1982–1990.
- J. H. Morris, W. Henderson and V. A. Ol'shevskaya, *J. Chem. Soc.*, *Dalt. Trans.*, 1998, 1951–1959.
- B. Grüner, Z. Janoušek, B. T. King, J. N. Woodford, C. H. Wang, V. Všetečka and J. Michl, *J. Am. Chem. Soc.*, 1999, 121, 3122–3126.
- 68. A. Franken, C. A. Kilner, M. Thornton-Pett and J. D. Kennedy, *J. Organomet. Chem.*, 2002, **657**, 176–179.
- 69. M. Finze, *Inorg. Chem.*, 2008, **47**, 11857–11867.
- 70. B. Ringstrand, H. Monobe and P. Kaszynski, *J. Mater. Chem.*, 2009, **19**, 4805.
- 71. B. Ringstrand, P. Kaszynski, A. Januszko and V. G. Young,

- J. Mater. Chem., 2009, 19, 9204–9212.
- 72. A. Himmelspach and M. Finze, *J. Organomet. Chem.*, 2010, **695**, 1337–1345.
- 73. A. Himmelspach, G. J. Reiss and M. Finze, *Inorg. Chem.*, 2012, **51**, 2679–2688.
- M. Hailmann, S. Z. Konieczka, A. Himmelspach, J. Löblein, G. J. Reiss and M. Finze, *Inorg. Chem.*, 2014, 53, 9385–9399.
- 75. T. Peymann, C. B. Knobler and M. F. Hawthorne, *Inorg. Chem.*, 1998, **37**, 1544–1548.
- 76. R. G. Kultyshev, S. Liu, H. T. Leung, J. Liu and S. G. Shore, *Inorg. Chem.*, 2003, **42**, 3199–3207.
- 77. R. Bernard, D. Cornu, D. Luneau, D. Naoufal, J. P. Scharff and P. Miele, *J. Organomet. Chem.*, 2005, **690**, 2745–2749.
- 78. E. Rzeszotarska, I. Novozhilova and P. Kaszyński, *Inorg. Chem.*, 2017, **56**, 14351–14356.
- L. Warren Jr and M. Hawthorne, J. Am. Chem., 1968, 90, 4823–4828.
- 80. S. A. Jasper, J. C. Huffman and L. J. Todd, *Inorg. Chem.*, 1995, **34**, 6430–6439.
- 81. S. A. Jasper, J. C. Huffman and L. J. Todd, *Inorg. Chem.*, 1998, **37**, 6060–6064.
- 82. A. J. Rosenbaum, D. H. Juers and M. A. Juhasz, *Inorg. Chem.*, 2013, **52**, 10717–10719.
- 83. L. M. Wingen and M. S. Scholz, *Inorg. Chem.*, 2016, **55**, 8274–8276.
- 84. P. Kaszyński and B. Ringstrand, *Angew. Chemie Int. Ed.*, 2015, **54**, 6576–6581.
- 85. G. E. Dwulet and M. A. Juhasz, *Inorg. Chem. Commun.*, 2015, **51**, 26–28.
- 86. U.S. Pat., 3,373,098, 1968.
- 87. I. P. Beletskaya, V. I. Bregadze, K. Z. Kabytaev, G. G. Zhigareva, P. V. Petrovskii, I. V. Glukhov and Z. A. Starikova, *Organometallics*, 2007, **26**, 2340–2347.
- Y. Sevryugina, R. L. Julius and M. F. Hawthorne, *Inorg. Chem.*, 2010, 49, 10627–10634.
- R. M. Dziedzic, J. L. Martin, J. C. Axtell, L. M. A. Saleh,
 T. C. Ong, Y. F. Yang, M. S. Messina, A. L. Rheingold, K.
 N. Houk and A. M. Spokoyny, J. Am. Chem. Soc., 2017,
 139, 7729–7732.
- 90. K. Z. Kabytaev, S. N. Mukhin, I. V. Glukhov, Z. A. Starikova, V. I. Bregadze and I. P. Beletskaya, *Organometallics*, 2009, **28**, 4758–4763.
- 91. S. A. Jasper, R. B. Jones, J. Mattern, J. C. Huffman and L. J. Todd, *Inorg. Chem.*, 1994, **33**, 5620–5624.
- 92. A. M. Spokoyny, C. D. Lewis, G. Teverovskiy and S. L. Buchwald, *Organometallics*, 2012, **31**, 8478–8481.
- 93. K. Z. Kabytaev, T. A. Everett, A. V. Safronov, Y. V. Sevryugina, S. S. Jalisatgi and M. F. Hawthorne, *Eur. J. Inorg. Chem.*, 2013, 2488–2491.
- L. Jain, V. K. Jain, N. Kushwah, M. K. Pal, A. P.
 Wadawale, V. I. Bregadze and S. A. Glazun, *Coord. Chem. Rev.*, 2014, 258–259, 72–118.
- 95. S. N. Mukhin, K. Z. Kabytaev, G. G. Zhigareva, I. V Glukhov, Z. a Starikova, V. I. Bregadze and I. P. Beletskaya, *Organometallics*, 2008, **27**, 5937–5942.
- 96. C. Amatore and A. Jutand, *Coord. Chem. Rev.*, 1998, **178**–

- **180**, 511–528.
- 97. I. J. S. Fairlamb, Org. Biomol. Chem., 2008, 6, 3645.
- L. M. A. Saleh, R. M. Dziedzic, S. I. Khan and A. M. Spokoyny, *Chem. A Eur. J.*, 2016, 22, 8466–8470.
- 99. M. L. Connolly, J. Am. Chem. Soc., 1985, 107, 1118–1124.
- C. W. Tsang, Q. Yang, E. T. P. Sze, T. C. W. Mak, D. T.
 W. Chan and Z. Xie, *Inorg. Chem.*, 2000, 39, 3582–3589.
- D. Olid, C. Viñas and F. Teixidor, *Chem. A Eur. J.*, 2012, 18, 12936–12940.
- 102. T. Jelínek, J. Plešek, S. Heřmánek and B. Štíbr, *Collect. Czechoslov. Chem. Commun.*, 1986, **51**, 819–829.
- D. Olid, R. Núñez, C. Viñas and F. Teixidor, *Chem. Soc. Rev.*, 2013, 42, 3318.
- 104. A. C. Serino, M. E. Anderson, L. M. A. Saleh, R. M. Dziedzic, H. Mills, L. K. Heidenreich, A. M. Spokoyny and P. S. Weiss, *ACS Appl. Mater. Interfaces*, 2017, **9**, 34592–34596.
- G. R. Kracke, M. R. VanGordon, Y. V. Sevryugina, P. J. Kueffer, K. Kabytaev, S. S. Jalisatgi and M. F. Hawthorne, ChemMedChem, 2015, 10, 62–67.
- K. O. Kirlikovali, J. C. Axtell, A. Gonzalez, A. C. Phung, S. I. Khan and A. M. Spokoyny, *Chem. Sci.*, 2016, 7, 5132–5138.
- 107. K. O. Kirlikovali, J. C. Axtell, K. Anderson, P. I. Djurovich, A. L. Rheingold and A. M. Spokoyny, *Organometallics*, 2018, **37**, 3122–3131.
- 108. R. Cheng, Z. Qiu and Z. Xie, Nat. Commun., 2017, 8, 1-7.
- J. E. Dander, E. L. Baker and N. K. Garg, *Chem. Sci.*, 2017,
 8, 6433–6438.
- 110. A. D. Ibrahim, K. Tokmic, M. R. Brennan, D. Kim, E. M. Matson, M. J. Nilges, J. A. Bertke and A. R. Fout, *Dalt. Trans.*, 2016, **45**, 9805–9811.
- N. Ichiishi, C. A. Malapit, A. Woźniak and M. S. Sanford, *Org. Lett.*, 2018, 20, 44–47.
- M. L. Scheuermann, E. J. Johnson and P. J. Chirik, *Org. Lett.*, 2015, 17, 2716–2719.
- 113. J. Wei, K. M. Liu and X. F. Duan, *J. Org. Chem.*, 2017, **82**, 1291–1300.
- 114. J. J. Mousseau and A. B. Charette, *Acc. Chem. Res.*, 2013, **46**, 412–424.
- M. H. Shaw, J. Twilton and D. W. C. MacMillan, *J. Org. Chem.*, 2016, 81, 6898–6926.