Chemical Society Reviews



Chem Soc Rev

Low-Valent Group 14 Hydride Chemistry: Towards Catalysis

Journal:	Chemical Society Reviews
Manuscript ID	CS-SYN-09-2017-000649.R2
Article Type:	Review Article
Date Submitted by the Author:	06-Apr-2018
Complete List of Authors:	Jones, Cameron; Monash University, School of Chemistry Hadlington, Terrance; Metallorganics and Inorganic Materials, Institute of Chemistry Driess, Matthias; Metallorganics and Inorganic Materials, Institute of Chemistry

SCHOLARONE[™] Manuscripts

1	Low-Valent Group 14 Element Hydride Chemistry: Towards Catalysis
2	Terrance J. Hadlington,* ^{,†} Matthias Driess, [†] and Cameron Jones* ^{,‡}
3	[†] Department of Chemistry, Metalorganics and Inorganic Materials, Techniche Universitat Berlin, Strasse
4	des 17. Juni 135, Sekr. C2, 10623 Berlin, Germany
5	[‡] School of Chemistry, Monash University, P.O. Box 23, Melbourne, VIC 3800, Australia
6	
7	Abstract
8	The chemistry of group 14 element(II) hydride complexes has rapidly expanded since the first stable
9	example of such a compound was reported in 2000. Since that time it has become apparent that these
10	systems display remarkable reactivity patterns, in some cases mimicking those of late transition-metal
11	(TM) hydride compounds. This is especially so for the hydroelementation of unsaturated organic
12	substrates. Recently, this aspect of their reactivity has been extended to the use of group 14
13	element(II) hydrides as efficient, "TM-like" catalysts in organic synthesis. This review will detail how
14	the chemistry of these hydride compounds has advanced since their early development. Throughout,
15	there is a focus on the importance of ligand effects in these systems, and how ligand design can
16	greatly modify a coordinated complex's electronic structure, reactivity, and catalytic efficiency.

1	Low-Valent Group 14 Element Hydride Chemistry: Towards Catalysis
2	Terrance J. Hadlington, $*,^{\dagger}$ Matthias Driess, † and Cameron Jones $*,^{\ddagger}$
3	[†] Department of Chemistry, Metalorganics and Inorganic Materials, Techniche Universitat Berlin, Strasse
4	des 17. Juni 135, Sekr. C2, 10623 Berlin, Germany
5	[‡] School of Chemistry, Monash University, P.O. Box 23, Melbourne, VIC 3800, Australia
6	

7 Author Biographies:



8

9 Terrance Hadlington completed his MChem(Hons) at the University of Bath, UK, in 2011. He then 10 attained his PhD from Monash University, Australia, in 2015, working under Professor Cameron 11 Jones, with a short research stay at Oxford University (UK) working with Professor Simon Aldridge. 12 This work led to developments in the stabilisation of low-valent group 14 element complexes, and 13 their reactivity directed towards transition-metal like catalytic transformations. He has been a 14 postdoctoral fellow of the Cluster of Excellence UniCat, TU Berlin (Germany), since May 2016, 15 working with Professor Matthias Driess. His research interests currently lie in the synergistic interplay 16 between transition-metal fragments and low-valent group 14 ligands, low-valent main-group 17 compounds as ligands in catalysis, and main-group element centered catalysis.



2 Matthias Driess obtained his Ph.D. degree in 1988 and completed his habilitation at the University of 3 Heidelberg (Germany) in 1993. Since 2004, he is full professor of metalorganics and inorganic 4 materials at the Department of Chemistry of the Technische Universität Berlin. He serves as 5 spokesperson of the Cluster of Excellence UniCat, co-director of the UniCat-BASF joint laboratory 6 (BasCat) and director of Chemical Invention Factory (CIF) in the Berlin area. He has received several 7 awards, including the Alfred Stock Memorial Award of the German Chemical Society in 2010 and the 8 Wacker Silicone Award in 2011. He is a member of the German National Academy of Sciences 9 (Leoplodina) and of the Berlin-Brandenburg Academy of Sciences and Humanities. His current 10 research interests include coordination chemistry of main-group elements and transition-metals in 11 unusual coordination and oxidation states and synthesis of functional inorganic materials, for 12 example, heterobimetallic oxide nanoparticles, employing molecular architecture for catalysis.

13



2 Cameron Jones obtained his BSc(Hons) degree at the University of Western Australia (1984). His 3 PhD degree (1992) was gained from Griffith University, Brisbane, under the supervision of Professor 4 Colin Raston. He then moved to a postdoctoral fellowship (1992–1994) at Sussex University under 5 the supervision of Professor John Nixon FRS. From 1994 he held a lectureship at The University of 6 Wales, Swansea before moving to a Readership in Inorganic Chemistry at Cardiff University (1998). 7 There, he was promoted to a Personal Chair in 2002. In 2007 he moved to Monash University, 8 Melbourne, where he is currently Professor of Chemistry, in addition to being the Director of the 9 Monash Centre for Catalysis (MonCat). His research interests include the stabilisation of low 10 oxidation state and hydrido s- and p-block metal complexes, and their application to synthesis, small 11 molecule activations and catalysis.

12

13 **1. Introduction**

Our fundamental understanding of the reactive capacity of the main-group (MG) elements has been challenged and significantly developed over recent decades. Only in 1976 was the '*Double-Bond Rule*' disproved,¹ with the publication of the first heavier MG multiple bond described by M. F. Lappert, in [{(Me₃Si)₂CH}₂Sn]₂.² This was soon followed by related low-valent Si^{II} and P^I compounds (*viz.* [{(Mes)₂Si}₂] and [{(Mes*)₂P}₂]; Mes = C₆H₂-Me₃-2,4,6; Mes* = C₆H₂-Bu^t₃-2,4,6) in 1981, both of which are heavier element π -bonded systems.³ Since that time, synthetic inorganic

Chemical Society Reviews

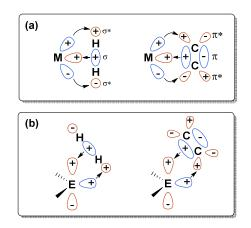
chemists have achieved numerous breakthroughs in heavier group 14 element chemistry. For 1 example, heavier alkene and alkyne analogues have been described for Si-Pb,⁴ in addition to 2 3 monomeric heavier tetrylenes, $[R_2E:]$ (E = Si-Pb).⁵ Their reactivity has been shown to be extremely far removed from that of their E^{IV} analogues. For example, the facile activation of synthetically 4 important small molecules such as dihydrogen,⁶ ethylene,⁷ and both C^{II} and C^{IV} oxides⁸ has been 5 effected by heavier group 14 element compounds in the +1 and +2 oxidation states, bringing this 6 7 fascinating area of research into the spotlight since the turn of the millennium. This remarkable 8 reactivity has led to direct comparisons between the chemistry of the transition-metals (TMs) and the group 14 elements.⁹ This, of course, goes hand-in-hand with the underlying concepts of catalysis: 9 10 TMs are extremely important for otherwise challenging organic transformations, and rely heavily on oxidative-addition/reductive elimination cycles to achieve this.¹⁰ These key reactions have now been 11 observed at low-valent group 14 centres.^{11,12} This comes at a time where combating man-made 12 environmental issues is at the core of research efforts across the globe, with the potential toxicity and 13 high cost of precious *d*-block elements fuelling the search for benign yet efficient catalytic systems. 14 15 Frustrated Lewis Pairs (FLPs) have proven powerful towards this end, since the first demonstration of their ability to cleave typically unreactive small-molecules.¹³ Broadly studied on a more fundamental 16 17 basis, low-valent E-H complexes (E = group 14 element) have shown great promise, with their hydridic reactivity far more pronounced than classical E^{IV} congeners, allowing for direct 18 hydroelementation of even unactivated alkenes, in some cases reversibly.¹⁴ In 2015, our (the Jones) 19 group extended such systems to catalytic hydroboration reactions,¹⁵ marking the beginning of what we 20 21 believe will be a fruitful area of MG catalysis into the future. This review aims to discuss progress 22 towards the application of low-valent group 14 element hydride species in hydrofunctionalisation 23 catalysis. This will firstly address the fundamental electronic features of tetrylenes which can lead to 24 extremely reactive hydride complexes and related catalytically significant transformations. This 25 should act as a guide for the synthetic chemist in the design of novel low-valent group 14 complexes 26 which extend the catalytic potential of such species. A discussion of the advances in the literature 27 towards the synthesis and reactivity of hydrido tetrylenes will highlight key points in accessing 28 isolable, yet highly reactive systems of this type, leading to how these factors have allowed for

- 1 efficient catalysis to be achieved at a low-valent heavier group 14 centre. Throughout, there will be a
- 2 focus on the importance of ligand effects in these systems, and how ligand design can greatly modify
- 3 a coordinated complex's electronic structure, reactivity, and dynamic solution processes.

Page 7 of 53

1 2. Frontier Orbitals for Small-Molecule Activation

2 The most stable electronic ground-state of the heavier parent tetrylenes (i.e. $[H_2E]$) is the singlet state, 3 whereby E holds a lone-pair of electrons (the HOMO) and a vacant p-orbital (the LUMO), as calculated by Trinquier for the parent tetrylenes.¹⁶ The same is typically observed for $[L_2E]$ species, 4 5 where L is a monoanionic ligand.⁵ The stability of the monomeric singlet state increases as group 14 6 is descended due to the inert pair effect, which in turn reduces the degree of sp-mixing at E with 7 increasing quantum number. The important interactions between a singlet tetrylene and small-8 molecules (e.g. H_2 , C_2H_4 ; Figure 1) can be compared with those for a TM fragment, the mechanisms for the latter being typically very well-established (e.g. the Dewar-Chatt-Duncason model).^{17,18} As 9 10 early as 1977, Lappert *et al.* reported that organic halides, acid anhydrides, and related species can be readily oxidatively cleaved at Ge^{II} and Sn^{II} centres.¹⁹ Ligand modifications have since allowed for 11 tuning of the HOMO-LUMO gap in such systems, leading to the metal-free oxidative activation of 12 benign molecules such as H₂ and CO,^{6,7,8} even at low-valent carbon centres.¹⁷ 13



14

Figure 1. (a) Frontier orbital interactions between a transition metal fragment and dihydrogen (left)
and ethylene (right); (b) Frontier orbital interactions between a singlet tetrylene and dihydrogen (left)
and ethylene (right). M = transition metal; E = Si-Pb.

1 Small-molecule activation by tetrylenes, of course, will play a pivotal role in their efficacy as 2 hydrofunctionalisation catalysts. Figure 2 highlights key transitions for the first insertion step (i.e. 3 Step A) and a following turn-over step (i.e. Step B). Step A can occur via a two-step process; that is 4 formally a [1+2] cycloaddition reaction of an unsaturated organic bond to a singlet hydrido-tetrylene, 5 followed by hydride migration, generating a new functionalised tetrylene. This chemistry has been directly observed for Si^{II} systems.^{14(a)} Jones, Frenking et al. have also shown that a contrasting 6 7 mechanism can be more favourable for the reaction of low-coordinate hydrido-tetrylenes with alkenes, which involves a single [2+2] cycloaddition transition state.²⁰ In this mechanism, the 8 9 weakening and polarisation of the C=C bond is instigated through a coordinative interaction, which 10 then allows for hydride transfer to the β -C of the alkene, forming a new alkyl tetrylene. It has been 11 shown experimentally that lower coordinate hydrido tetrylenes are more potent in such reactivity; 12 pseudo-two coordinate (amido)(hydrido) tetrylenes (E = Ge, Sn) reported by Frenking, Jones et al. immediately react quantitatively with unactivated alkenes at ambient temperature,^{14(b)} whilst base-13 14 stabilised diketiminato hydrido-tetrylenes reported by Roesky et al. react with only activated alkynes.²¹ This would indicate that a based-stabilised hydrido-tetrylene complex, which ostensibly 15 16 lacks a vacant *p*-orbital, is hindered towards activation of less reactive unsaturated substrates. This, then, is the first hint in designing reactive E^{II} hydride systems for challenging catalytic 17 18 functionalisation processes. Whilst higher coordinate ligand systems stabilise the reactive E-H 19 fragment, subsequent chemistry may be hindered. Expansion towards a broader library of mono-20 anionic, extremely bulky ligands is of paramount importance for the further development of this 21 aspect of group 14 catalysis.

22

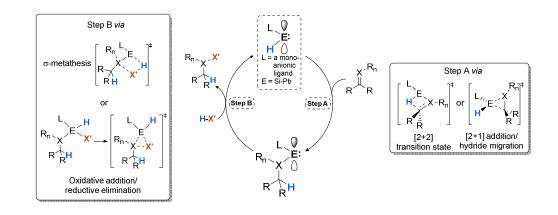
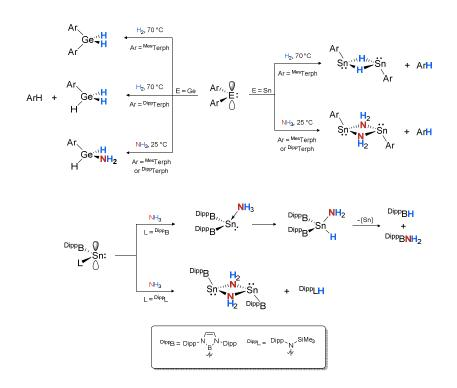


Figure 2. A hypothetical catalytic cycle for the hydrofunctionalisation of unsaturated C=X bonds by a
hydrido tetrylene, with key transitions inset. X = C, N, or O; X' = R₃Si, R₂B, or H).

4

1

5 In order to extend such reactivity to hydroelementation catalysis, one must design a system which can subsequently metathesise an X'-H bond (i.e. Step B, Figure 2; $X' = R_3Si$, R_2B , or H), overall 6 functionalising the unsaturated substrate, and regenerating the active E^{II} hydride catalyst. Two 7 8 plausible mechanisms can be considered here: direct σ -bond metathesis, or an oxidative 9 addition/reductive elimination pathway; both have been observed for low-valent group 14 systems. Reports from Power *et al.* have shown that bis(aryl) tetrylenes, $[(Ar)_2E] (E = Ge, Sn; Ar = ^{Mes}Terph or$ 10 ^{Dipp}Terph; ^{Mes}Terph = C_6H_3 -Mes₂-2,6; ^{Dipp}Terph = C_6H_3 -Dipp₂-2,6; Dipp = C_6H_3 -Prⁱ₂-2,6), can react 11 with H₂ in the formation of either Sn^{II} or Ge^{IV} hydride species, possibly through an oxidative addition-12 13 reductive elimination process, indicated to some degree by product distributions (Scheme 1).¹¹ 14 Related work by Aldridge et al. has shown similar reactivity of bis(boryl)- and (amido)(boryl)- $[(^{\text{Dipp}}B)_2\text{Sn:}]$ and $[(^{\text{Dipp}}B)(^{\text{Dipp}}L)\text{Sn:}]$ $(^{\text{Dipp}}B = [B\{N(\text{Dipp})C(H)\}_2];$ ^{Dipp}L = 15 stannylenes, 16 [N(Dipp)(SiMe₃)]), towards N-H bonds, where both oxidative addition and reductive elimination products were isolated and fully characterised (Scheme 1).²² 17

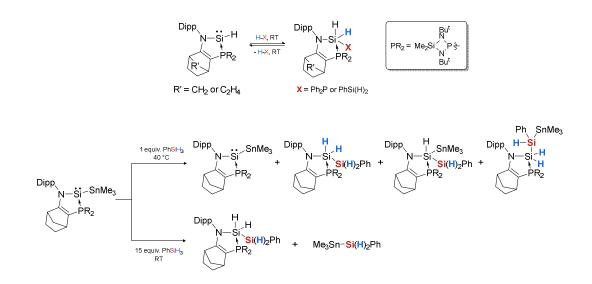


1

Scheme 1. *Above:* Reactions of bis(aryl)tetrylenes with dihydrogen or ammonia, leading to oxidative
addition or ligand metathesis; *Below:* Reactions of a bis(boryl)stannylene and a
(boryl)(amido)stannylene with ammonia, showing stages or oxidative addition and reductive
elimination.

7 Further exciting results on this theme have been reported by Baceiredo, Kato et al.. It was shown that 8 hydrido and stannyl divalent silicon complexes were capable of the reversible oxidative addition of Si^{IV}-H and P^{III}-H bonds at room temperature (Scheme 2).¹² In a remarkable set of experiments, it was 9 10 found that, where a stannyl silylene was employed in this reactivity, the stannyl group underwent a 11 scrambling process with the hydride of the silane substrate. More simply, a stannyl silylene was 12 converted into a hydrido silvlene via an oxidative addition/reductive elimination process (Scheme 2). 13 This demonstrates that true precious-metal-type catalysis could be accessible at a low-valent group 14 14 centre. Key features in these systems are the strong σ -donor properties and the steric encumbrance of 15 the utilised ligand systems, the former of which reduces the HOMO-LUMO gap by destabilisation of the HOMO, and the latter aiding in reductive elimination through destabilisation of the E^{IV} compound 16

- 1 on steric grounds. Base-induced reductive elimination can also play a key role here (vide infra),
- 2 which, too, can be an important point in TM catalysis.²³
- 3



Scheme 2. *Above*: Reversible oxidative addition of a silane or phosphine to a hydrido silylene; *Below*:
Ligand scrambling through reversible oxidative addition of phenyl silane to a stannyl silylene.

4

8 Three important Density Functional Theory (DFT) investigations have given some insight into the 9 above two points. Aldridge et al. investigated the effects of ligand electronics (i.e. σ - and π -donor 10 strength) on the singlet-triplet gap (ΔE_{ST}) of heavier tetrylenes, a value which relates to the potential for oxidative bond scission at a low-valent element centre (i.e. a narrower ΔE_{ST} generally gives rise to 11 a more reactive element centre; Table 1).²² First of all, the authors found that ΔE_{ST} increased on 12 13 descending the group, a generally accepted phenomenon based on the inert pair effect. More importantly, strongly σ -donating ligands, such as boryl or silvl substituents, reduce ΔE_{ST} due to 14 destabilisation of the HOMO. Strongly π -donating ligands have the opposite effect, increasing ΔE_{ST} 15 16 through stabilisation of the LUMO. Related calculations from Frenking, Jones et al., which focused 17 on ligand modifications at Ge^{II}, have shown that small ΔE_{ST} values are attained for the metallated germylene, $[(TBoN){(Me_2N)Zn}Ge:]$ (Table 1; TBoN = $[N(SiMe_3){B(DippNCH)_2}])$.^{6(f)} This was 18

1	demonstrated experimentally, by the facile cleavage of H_2 by the isolable zincagermylene,
2	$[(TBoN){(L^*)Zn}Ge:]$ (L* = N(Ar*)(SiMe ₃), Ar* = C ₆ H ₂ Me{C(H)Ph ₂ } ₂ -4,2,6), which had not been
3	achieved under ambient conditions (i.e. 1 atm H ₂ , 25 °C) at a Ge ^{II} centre previously.

5

Table 1. Calculated Singlet-Triplet energy separation for singlet two-coordinate tetrylenes.

$\Delta E_{\text{ST}} \text{ for } \begin{array}{c} \mathbf{X}_{\prime\prime,} \\ \mathbf{Y}^{\bullet} \\ \mathbf{Y}^{\bullet} \end{array}$

М	X	Y	ΔE_{ST}		
	Λ	1	(kcal/mol)		
Sn	В	В	12.8 ^a		
Sn	В	N'	23.5 ^a		
Sn	В	Р	14.8 ^a		
Sn	Si	Si	14.5 ^a		
Sn	Si	N'	24.5 ^a		
Ge	В	В	10.5 ^a		
Ge	В	N'	24.2 ^a		
Ge	Ν	H	40.1 ^b		
Ge	Ν	Cl	53.7 ^b		
Ge	Ν	Me	41.3 ^b		
Ge	Ν	Ν	47.7 ^b		
Ge	Ν	В	28.6 ^b		
Ge	Ν	Zn	24.0 ^b		
Si	В	В	7.8 ^a		
Si	В	N'	21.4 ^a		
= (N = N = N = N = N = N = N = N = N =	$ \sum_{k=1}^{n} N_{k} = \sum_{k=1}^{n} N_{k} $	$\mathbf{P} = \mathbf{P}_{\mathbf{x}} \mathbf{S} \mathbf{i} =$	H ₃ Si Si H ₃ Si $\overset{\text{Si}}{\overset{\text{Si}}}{\overset{\text{Si}}{\overset{\text{Si}}}{\overset{\text{Si}}}{\overset{\text{Si}}{\overset{\text{Si}}}{\overset{\text{Si}}}{\overset{\text{Si}}{\overset{\text{Si}}}{\overset{\text{Si}}{\overset{\text{Si}}}{\overset{\text{Si}}{\overset{\text{Si}}}{\overset{\text{Si}}}{\overset{\text{Si}}}{\overset{\text{Si}}}{\overset{\text{Si}}}{\overset{\text{Si}}}{\overset{\text{Si}}}{\overset{\text{Si}}}{\overset{\text{Si}}}{\overset{\text{Si}}}{\overset{\text{Si}}}{\overset{\text{Si}}}{\overset{\text{Si}}}{\overset{\text{Si}}}{\overset{\text{Si}}}{\overset{\text{Si}}}{\overset{\text{Si}}}{\overset{\text{Si}}}}{\overset{\text{Si}}}{\overset{\text{Si}}}}}}}}}}}}}}}}}}$		

6




.

9

Baceiredo, Kato *et al.* also reported on DFT investigations into the effects of chelating monoanionic
donor ligands on oxidative addition process at a Si^{II} centre.¹² Overall, chelation disfavours oxidative
addition to a Si^{II} centre, therefore favouring the reverse process, i.e. reductive elimination from Si^{IV}.
The calculated energy of this process can be tweaked by modification of the donor strength of the

- 1 chelating ligand (Table 2). These two computational studies give a fantastic depth of insight into the
- 2 design of effective ligands for low-valent group 14 catalytic systems.



8

9 In the Jones group, we have achieved the 'turn-over' step (i.e. Figure 2, Step B) of the catalytic cycle 10 through a σ -metathesis mechanism of a Ge-OR fragment with pinacol borane (HBpin), which is likely favoured due to the polar nature of the bonds involved.¹⁵ Such a mechanism, however, is important in 11 12 alkaline-earth and lanthanide mediated catalysis,²⁴ and can allow for the metathesis of unpolarised H-H bonds at a MG metal centre.²⁵ Taken as a whole, these experimental studies display the importance 13 of ligand design to achieve catalytically relevant reactions at E^{II} centres; viz. tuning of ΔE_{ST} at an E^{II} 14 15 centre through ligand sterics and electronics gives a poignant basis on which to design successful 16 ligand systems for use in low-valent group 14 centred catalysis.

17

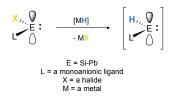
18 3. Accessing Low-Valent Group 14 Hydride Systems

Numerous methods have been developed to access divalent group 14 hydride complexes, since the
 first example was reported in 2000.²⁶ The most common methods for these synthetic transformations
 will be summarised briefly here.

4

5 3.1 Salt-Metathesis

6 The first example of a divalent group 14 hydride complex was reported only 18 years ago, and was 7 accessed through a salt-metathesis reaction of an (aryl)(chloro)stannylene. Subsequently, numerous 8 Ge^{II} and Sn^{II} hydride complexes have been synthesised using this method. Metathesis reagents used 9 range from DIBAL through to Li[BH₄] and the more selective Li[BBu^sH]. It is worthy of note that in 10 some cases irreversible BH₃ coordination was observed, and so the use of M[BH₄] (M = Li-K) salts 11 should be avoided.



12

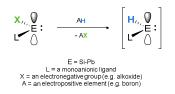
Scheme 3. General scheme for a salt-metathesis route to a hydrido tetrylene.

14

15

16 **3.2** σ -Metathesis

17 The σ -metathesis reaction is favourable due to its mild nature, allowing for potentially rapid yet 18 selective generation of desired hydride complexes. Indeed, such a method was employed in order to 19 access the first and only example of a Pb^{II} hydride species. Such reactivity is also important in a 20 catalytic context, as discussed within this review.



Scheme 4. General scheme for a σ -metathesis route to a hydrido tetrylene.

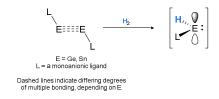
1

2

4 **3.3 Oxidative Routes**

Since 2000, numerous examples of heavier alkyne analogues (i.e. tetrylynes) have been isolated and
characterised. Remarkably, a number of these species are capable of the facile activation of
dihydrogen in the absence of any catalyst, in some cases giving clean access to E^{II} hydride complexes.
This activation of H₂ in the formation of E^{II} hydride species represents a formal oxidative synthetic
route, and is beneficial on the basis of atom economy.





11

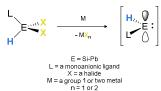
12

Scheme 5. General scheme for an oxidative route to a hydrido tetrylene.

13

14 **3.4 Reductive Routes**

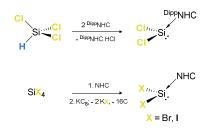
For the synthesis of reactive Si^{II} hydrides, the reduction of halosilanes has been met with considerable success. Baceiredo has reported that the reduction of chelating-(amido)(phosphino) dichloro silanes with elemental Mg generates the corresponding Si^{II} hydrides in good yields, whilst in other cases more potent reducing agents are required (e.g. Li-naphthalenide). Indeed, such routes have been necessary for Si chemists largely due to the lack of readily available Si^{II} precursors. However, with the report of easily-synthesised divalent N-heterocyclic carbene (NHC) stabilised silicon halides,
[^{Dipp}NHC•SiX₂] (X = Cl-I; ^{Dipp}NHC = [:C{N(Dipp)C(H)}₂]),²⁷ perhaps the synthetic scope towards Si^{II}
hydride species will grow over coming years. A similar method has been employed to synthesise
NHC-stabilised Si^{II} hydride complexes (*vide infra*).



6

7

Scheme 6. General scheme for reductive route to a hydrido tetrylene.



8

9

Scheme 7. Synthesis of NHC-stabilised di(halo)silylenes.

10

11 **4. Divalent Silicon Hydride Chemistry**

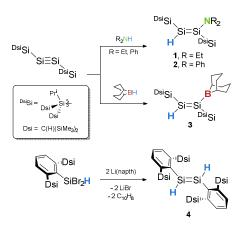
Si^{II} hydride chemistry came to fruition somewhat later than related chemistry of Ge^{II} and Sn^{II}, perhaps due to the lower stability of Si^{II} species relative to those of the heavier group 14 elements.¹⁶ Nevertheless, developments in kinetic and coordinative stabilisation have allowed for the isolation of some interesting and highly reactive Si^{II} hydride species. Silicon is the second most abundant element on Earth, surpassed only by oxygen. Achieving TM-like catalysis at a silicon centre, then, would be an enormous step forward not just for MG chemistry, but for the chemical community as a whole. Traditionally, silicon is employed in silanes for TM-metal catalysed hydrosilylation of unsaturated

- 1 organic bonds.²⁸ Here, steps toward uncatalysed hydrosilylation will be discussed, which should pave
- 2 the way towards greater prospects in silicon catalysis.

3 4.1 Synthesis

The initial publication of a Si^{II} hydride came from the Sekiguchi *et al.* in 2010, and involved the formal oxidation of a triply-bonded disilyne, $[[{(Dsi)_2(Pr^i)Si}Si]_2]$ (Dsi = C(H)(SiMe_3)_2).²⁹ Addition of amines or boranes to this Si^I analogue led to addition of the N-H or B-H bonds across the Si-Si triple bond, akin to the addition reaction of alkynes (1-3, Scheme 8).³⁰ A related 1,2-diaryl-1,2dihydrodisilene, $[{(Bbp)(H)Si}_2]$ (4, Scheme 8; Bbp = C₆H₃-(Dsi)₂-2,6) was reported by Sasamori, Tokitoh *et al.*, which was accessed *via* reduction of the aryldibromosilane, $[(Bbp)SiBr_2H]$, with lithium naphthalenide.³¹

11



12

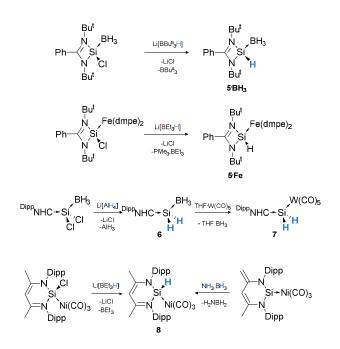
13

Scheme 8. Synthesis of compounds 1-4.

The first mononuclear Si^{II} hydride complex was published by Roesky, Stalke *et al.* in 2011, synthesised utilising their previously reported Si^{II} chloride complex, $[(^{But}Am)(Cl)Si:] (^{But}Am =$ [PhC {N(Bu^t)}₂]⁻).³² In order to protect the reactive Si^{II} centre, 'push-pull' stabilisation was employed; the chelating amidinate ligand fills the empty *p*-orbital at silicon, whilst the lone-pair of electrons is quenched by the Lewis-acidic BH₃ fragment. Subsequent reaction with Li[BBu^s₃H] led to the four coodindate Si^{II} hydride, [(^{But}Am)SiH•BH₃] (**5**•BH₃, Scheme 9). The same chloro silylene was also

utilised by Inoue, Driess et al., who were able to isolate the related Si^{II} hydride complex stabilised by 1 a Lewis-acidic Fe⁰ fragment (5-Fe, Scheme 9). This hydrido silylene proved to be of particular 2 importance in silvlene-ligated iron hydrosilylation catalysis (vide infra).³³ A similar 'push-pull' 3 method was used by Rivard et al. in the stabilisation of the parent methylene analogue, 4 [^{Dipp}NHC•SiH₂•BH₃], first through coordination of the known dichlorosilylene, [^{Dipp}NHC•SiCl₂], with 5 BH_3 , followed by reaction with Li[AlH₄] (6, Scheme 9).³⁴ It was also demonstrated that the borane 6 fragment could be displaced with an alternative Lewis-acidic fragment, namely [W(CO)₅] (7, Scheme 7 9). Driess et al. also reported on a related Lewis-acid stabilised BDI-stabilised Si^{II} hydride, 8 $[(^{Dipp}BDI)(H)Si:]$ (8, Scheme 9; $^{Dipp}BDI = [(DippNCMe)_2CH])$ which utilised $[Ni(CO)_3]$ as the Lewis-9 acidic fragment.35 10

11



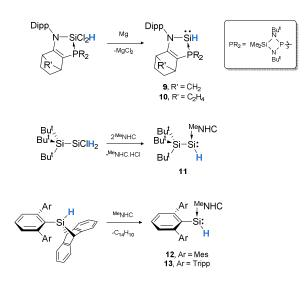
12

13

Scheme 9. Synthesis of compounds 5-8.

Five examples of three-coordinate Si^{II} hydride systems have reported, two of which contain a
stabilising NHC ligand, and all of which were generated through reductive synthetic routes. Kato,
Baceiredo *et al.* have reported two derivatives of (phosphino)(amido) silicon(II) hydride complexes,

which employ bulky chelating ligands to protect the monomeric Si^{II} centre. These hydride complexes 1 2 were accessed via reduction of the dichlorosilane precursors, with elemental Mg (9 and 10, Scheme 10).^{14(a)} Inoue *et al.* and Müller *et al.* have both reported on the reductive synthesis of Si^{II} hydride 3 complexes induced by an NHC donor ligand, namely ^{Me}NHC ($^{Me}NHC = [:C{N(Me)C(Me)}_2]$. The 4 former reported that the addition of two molar equivalents of ^{Me}NHC to [(Bu^t₃Si)SiClH₂] proceeds via 5 loss of ^{Me}NHC•HCl, generating [(Bu¹₃Si)(H)Si•^{Me}NHC] (11, Scheme 10).³⁶ Müller *et al.* reported that 6 the addition of one molar equivalent of ^{Me}NHC to the anthacenyl-silanes, $[(^{Mes}Terph)(H)Si(\eta^2-anth)]$ 7 and $[(^{Tripp}Terph)(H)Si(\eta^2-anth)](^{Tripp}Terph = C_6H_3-Tripp_2-2,6; Tripp = C_6H_2-Pr^i_3-2,4,6; anth = C_{14}H_{10}),$ 8 9 results in elimination of anthracene and formation of the Si^{II} hydride complexes, [(^{Mes}Terph)(H)Si•^{Me}NHC] and [(^{Tripp}Terph)(H)Si•^{Me}NHC], respectively (**12** and **13**, Scheme 10).³⁷ 10



11

12

Scheme 10. Synthesis of compounds 9-13.

13 **Table 3**. Key spectroscopic data for the Si-H moiety in compounds 1-13.

	1	2	3	4	5•BH ₃	5•Fe	6	7	8	9	10
¹ H _{Si-H} (ppm)	2.97	4.54	6.21	6.08	6.12	6.88	3.76	4.16	6.15	5.59	5.46
										5.76	
²⁹ Si _{Si-H} (ppm)	-39.3	66.6	151.0	63.3	54.3	63.6	-55.6	-71.6	45.1	-44.8	-63.7
										-38.0	
$^{1}J_{SiH}$ (Hz)	157	160	157	216	235	-	-	164	154	-	85.6
v_{SiH} (cm ⁻¹)	-	-	-	2160	2107	-	2096	2086	-	1954	1951

2 Table 3 cont.

1

	11	12	13
$^{1}\mathrm{H}_{\mathrm{Si-}H}(\mathrm{ppm})$	3.17	4	3.88
²⁹ Si _{Si-H} (ppm)	-137.8	-87.6	-80.5
$^{1}J_{SiH}$ (Hz)	101.3	103.3	104.9
$\nu_{SiH}(cm^{\text{-}1})$	1984	1970	1970

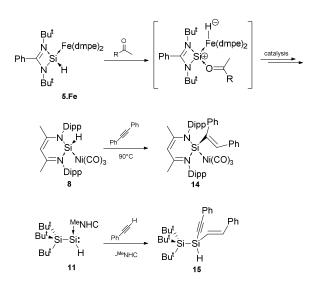
Key spectroscopic data for Si^{II} hydrides are summarised in Table 3. Generally, Si-H IR stretching 3 vibrational frequencies do not deviate from those typically observed in Si^{IV} hydride species, and range 4 from 1950 to 2160 cm⁻¹, with higher values for higher coordinate systems. Conversely, a wide range 5 of ¹H NMR spectroscopic shifts have been reported for Si^{II} hydride complexes, from $\delta = 2.97$ ppm, up 6 7 to $\delta = 6.20$ ppm. Their ¹J_{SiH} values are higher for higher coordinate systems (i.e. 1-8), in line with observed IR stretching frequencies. This seems counter-intuitive, and may be due to increased 8 polarisation at Si^{II} upon becoming higher coordinate. Finally, ²⁹Si NMR shifts for compounds 1-13 9 10 vary widely, likely due to the vast differences in ligand electronics.

11

12 4.2 Reactivity

The uncatalysed insertion of an unsaturated C-E bond (E = C, N, O, etc.) into and Si-H bond is an 13 14 extremely important reaction if we are to effect catalytic transformations using silicon. Despite this, broader studies on the reactivity of Si^{II} hydrides are lacking relative to those of Ge^{II} and Sn^{II} hydrides 15 16 (vide infra). This is in part due to the challenges in synthesising such species, and in particular, low-17 coordinate derivatives. Surprisingly, the reaction of iron complex 5-Fe from Inoue, Dries et al. with 18 ketones did not lead to insertion into the Si-H bond. Rather, DFT calculations suggested that coordination of the ketone at Si^{II} instead formed a cationic complex, with hydride migration to Fe. 19 This was found to be a key intermediate in the catalytic cycle using 5-Fe as a precatalyst for the 20 efficient hydrosilylation of ketones.³³ In contrast to this, in the initial report of Ni-stabilised 8. 21

reported by the same group, it was described that its reaction with diphenyl acetylene led to stoichiometric insertion of the C-C triple bond into the Si-H bond, forming the alkenyl-silylene 14 (Scheme 11).³⁵ DFT studies showed that the reaction in fact proceeded through alkyne coordination to the [Ni(CO)₃] fragment prior to Si-H insertion, and so is metal-assisted. The related reaction of NHCstabilised 11 with phenyl acetylene, however, proceeds metal-free, and results in the hydrosilylation of the C-C triple bond, but also C-H oxidative addition at silicon, and loss of ^{Me}NHC, overall resulting in a novel asymmetric silane 15 (Scheme 11).³⁸



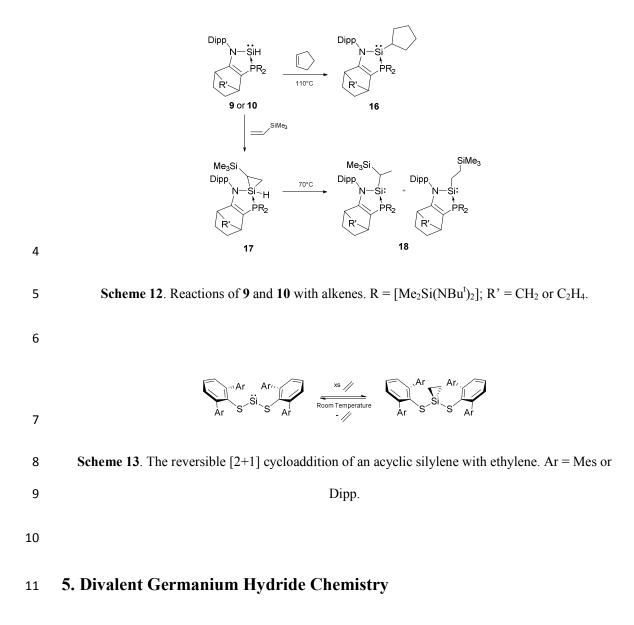
8

9

Scheme 11. Reactions of stabilised Si^{II} hydride complexes 5.Fe, 8, and 11.

An exemplary display of the potential reactivity of a Si^{II} hydride was reported by Baceiredo, Kato *et* 10 al., giving examples of the uncatalysed addition of Si-H bonds across the C=C bond of unactivated 11 alkenes (Scheme 12). This was achieved with Si^{II} hydride compounds 9 and 10, which react with both 12 cyclopentene (16) and 1-trimethylsilylethylene (18) at elevated tempreatures (70-110 °C).¹⁴ Further, 13 14 for 1-trimethylsilylethylene, sila-cyclopropane intermediates 17 were isolated, which were shown to 15 undergo clean Si-H migration upon heating to 70 °C (Scheme 12), yielding 18. This demonstrates the 16 importance of substrate activation prior to Si-H migration in such systems. Closely related work 17 reported by the same group as well as from Power et al. has demonstrated that such [2+1] cycloaddition reactions can be reversible, lending further comparison to the chemistry of these 18 remarkable low-valent MG compounds and TMs (Scheme 13).^{39,40} Such redox activity is vital for the 19

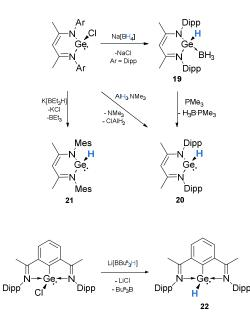
- 1 prospect of catalysis, and, alongside related chemistry discussed earlier in this review, is an extremely
- 2 promising observation, leading towards the achievement of this milestone at a Si^{II} centre.
- 3



The chemistry of low-valent germanium has perhaps been the most prominent amongst the heavier group 14 elements, particularly so in hydride chemistry. The enthusiasm in this topic was sparked by the publication by Roesky *et al.* of the first example of an isolable divalent germanium hydride complex in 2001, [(^{Dipp}BDI)(H)Ge•BH₃], the borane-free derivative of which was later shown to be highly reactive relative to higher valent derivatives (*vide infra*). Soon after, Power et al. published a 1,2-dihydrodigermene, a heavy alkene analogue, and described its isomerisation characteristics, a sign
 that the electronic structure of these species deviates considerably from that of classical hydroalkenes
 such as ethylene. Now, Ge^{II} hydride complexes can be accessed cleanly through the facile activation
 of H₂. Thus, the chemistry of germanium hydrides has since seen much attention, allowing for their
 application as catalysts in well-defined catalytic processes.

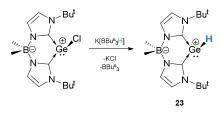
6 5.1 Synthesis

7 Roesky's landmark Ge^{II} hydride complex, [(^{Dipp}BDI)(H)Ge•BH₃] (19), was synthesised in high yield by addition of [NaBH₄] to the Ge^{II} halide species, [(^{Dipp}BDI)(Cl)Ge:] (Scheme 14).⁴¹ In the same 8 publication, it was shown that the coordinated BH₃ could be readily removed by the addition of PMe₃, 9 yielding [(^{Dipp}BDI)(H)Ge:] (20). A later publication from the same group described that 20 could be 10 directly accessed by reaction of [(^{Dipp}BDI)(Cl)Ge:] with [Me₃N•AlH₃], as could the Sn^{II} congener, 11 $[(^{Dipp}BDI)(H)Sn:]$ (vide supra).⁴² One further derivative of **20** ($[(^{Mes}BDI)(H)Ge:]$, **21**) was later 12 reported by Frenking, Jones et al., and was accessed via salt-metathesis of a related Ge^{II} chloride 13 complex with [KBEt₃H] (Scheme 14).⁴³ Roesky, Stalke *et al.* have published one further example of a 14 monomeric Ge^{II} hydride, utilising a di(imino)benzene ligand, [(^{Dipp}DIB)(H)Ge:] (22, Scheme 14; 15 $^{\text{Dipp}}\text{DIB} = [C_6H_3 - \{(\text{Dipp})\text{NC}(\text{Me})\}_2 - 2, 6]), \text{ which features a 4-coordinate Ge}^{II} \text{ centre.}^{44}$ 16



Scheme 14. Synthesis of compounds 19-22.

Driess *et al.* have reported an example of a monomeric Ge^{II} hydride complex which stands as the only 2 example of a germyliumylidene complex, $[{^{Ph}B(NHC)_2} Ge(H)]$ (23, Scheme 15; ${^{Ph}B(NHC)_2} =$ 3 $[Ph_2B(^{^{tBu}}NHC)_2]; ^{^{tBu}}NHC = :C[N(Bu^t)\{C(H)\}_2N])$, which employs a chelating monoanionic 4 bis(carbene)borate ligand scaffold to stabilise the reactive [:GeH]⁺ fragment.⁴⁵ The 'push-pull' 5 stabilised parent germylene, [^{Dipp}NHC•GeH₂•BH₃] **24**,⁴⁶ has also been reported by Rivard *et al.*, as 6 well as the related tungsten stabilised derivative, [DippNHC•GeH2•W(CO)5] 25,47 both of which were 7 synthesised in a similar manner to the Si^{II} derivative described previously in this review (Scheme 16). 8 Further examples stabilised by Wittig reagents and N-heterocyclic olefins have also be synthesised via 9 10 similar routes.48

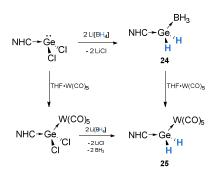


11

1

12

Scheme 15. Synthesis of compound 23.

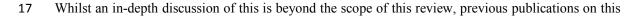


13

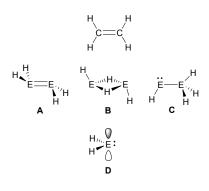
14

Scheme 16. Synthesis of compounds 24 and 25.

16 Considerable efforts have been made in studying the isomeric forms of dimeric Ge^{II} and Sn^{II} hydrides.



topic are available.^{16,49} A general overview of potential isomeric forms is shown in Figure 3. Compared with alkenes, which are planar molecules, tetra-hydrido heavier alkenes (i.e. $[(H_2E)_2]$, E =Si-Pb) were found to be more stable in trans-pyramidal (for Si and Ge, **A**) or trans-bridged (for Sn and Pb, **B**) forms. Further, mixed-valence isomer **C** is also a minimum on the potential energy surface, whilst electronic and steric forces could lead to stable monomeric singlet tetrylenes (**D**). Notably, 'push-pull' stabilised derivatives of the parent isomeric form **A** have been reported, giving insights into the electronic structure of such species.⁵⁰

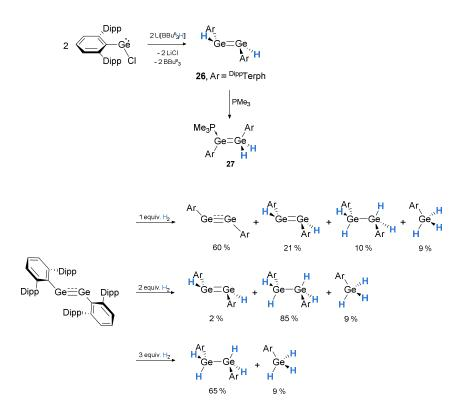


8

9

Figure 3. Isomeric forms of heavy ethylene analogues; E = Si-Pb.

10 The past decade has led to huge steps forward in this arena, with all of the above isomeric forms now known for [LGeH] complexes (L = a monodentate, monoanionic ligand). Power *et al.* reported that 11 the dimeric 1,2-dihydro-1-2-diaryl digermene, [{(^{Dipp}Terph)(H)Ge}₂] (26) is formed upon salt-12 metathesis of the monomeric [(^{Dipp}Terph)(Cl)Ge:] with [LiBBu^s₃H], which isomerises to the mixed-13 14 valence isomer upon coordination with PMe₃ (Scheme 17; $[\{(^{Dipp}Terph)(PMe_3)Ge\{Ge(H)_2(^{Dipp}Terph)\}], 27\}$.⁵¹ Notably, 26 was formed as a mixture with related 15 Ge^{III} and Ge^{IV} compounds upon H₂ activation by the digermyne, $[{(^{Dipp}Terph)Ge}_2]$ (Scheme 17) in a 16 landmark demonstration of small-molecule activation by a MG compound.^{6(a)} 17





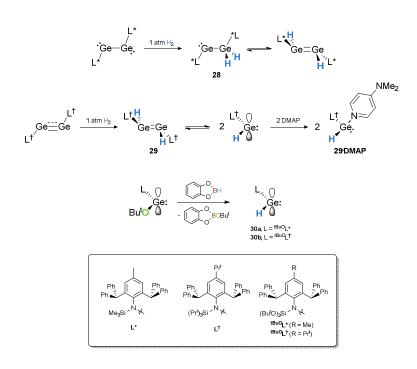
Scheme 17. *Above*: Synthesis of compounds 26 and 27; *Below*: Product distribution resulting from the
 reaction of a 1,2-diaryldigermyne with one, two, or three equivalents of dihydrogen. Ar = ^{Dipp}Terph.

5 In the Jones group, we have also achieved dihydrogen activation utilising low-valent germanium stabilised by extremely bulky amide ligands, allowing for the synthesis of singly ($[(L^*Ge)_2]$; L* = 6 $[N(Ar^*)(SiMe_3)], Ar^* = [C_6H_2Me\{C(H)Ph_2\}_2-4,2,6]) \text{ and doubly } ([(L^{\dagger}Ge)_2]; L^{\dagger} = [N(Ar^{\dagger})(SiPr_3^{i})], L^{\dagger} = [$ 7 $Ar^{\dagger} = [C_6H_2Pr^i \{C(H)Ph_2\}_2 - 4, 2, 6])$ bonded digermynes through minor ligand modifications. Contrary 8 to Power's aryl digermyne, the amido derivatives quantitatively formed the respective Ge^{II} hydride 9 complexes upon exposure to one atmosphere of dihydrogen (Scheme 18).6(c),52 Slight ligand 10 11 differences in the formed hydride complexes resulted in considerably different isomeric forms for these species in the solid state: hydrogenation of $[(L^*Ge)_2]$ led to the mixed-valence isomer C, in 12 $[(L^*)GeGe(H)_2(L^*)]$ (28), whilst hydrogenation of $[(L^{\dagger}Ge)_2]$ led to the *trans*-pyramidalised conformer 13 A, in $[(L^{\dagger})(H)Ge]_2$ (29). Both 28 and 29 showed dynamic conformational behaviour in solution, 28 14 15 existing in equilibrium with the *trans*-pyramidalised isomeric form A, whilst 29 readily establishes a

Chemical Society Reviews

1 mono-dimer equilibrium, both processes being temperature dependant. In the latter case, this was due 2 to both steric and electronic properties of the amide donor ligand, which disfavoured dimerisation through N \rightarrow Ge π -donation, and employment of the large [(Prⁱ)₃Si] group in the L[†] relative to the 3 [Me₃Si] group in L*. (Scheme 18). Evidence for this dynamic process was given by the 'trapping' of 4 5 the monomer upon coordination by the Lewis-base, DMAP (29-DMAP; Scheme 18). It was later shown that further increasing the steric bulk of the ligand in ${}^{tBuO}L^*$ and ${}^{tBuO}L^{\dagger}$ allowed for the isolation 6 of what are still the only examples of two-coordinate hydrido tetrylenes, $\left[\binom{^{\text{tBuO}}L^*}{H}\right]$ (H)Ge: (30a) and 7 $[(^{tBuO}L^{\dagger})(H)Ge:]$ (30b; Scheme 18).⁵³ The monomer-dimer nature of 29 was later shown to be 8 9 extremely important in its reactivity, and ultimately for its applications in catalysis (vide infra).

10



11

12

Scheme 18. Synthesis of compounds 28-30, and the solution dynamics of 28 and 29.

Key spectroscopic data for described Ge^{II} hydride species are summarised in Table 4. Ge-H IR stretching frequencies can be observed at lower wavenumbers when compared with related Si^{II} complexes, testament to the weaker Ge-H bond. Importantly, the IR spectra of the two-coordinate species **30a** and **30b** show stretching vibrational bands at high wavenumbers relative to base-

stabilised derivatives, possibly due to lower electron density at Ge^{II} for lower-coordinate species. The effect of coordination number is also clear in related ¹H NMR spectral data; compounds **29**, **30a**, and **30b**, which are monomeric in solution, show characteristic low-field resonances, with the variable temperature ¹H NMR spectrum of **29** demonstrating that increasing the temperature to 100 °C in toluene results in a low-field shift of the Ge-*H* signal to $\sim \delta 10.5$ ppm, due to an increase in dissociation to the monomer.⁵²

7

8 Table 5. Key spectroscopic data for the Ge-H moiety in compounds 20-30. All values reported at
 9 ambient temperature.

	20	21	22	23	24	25	26	27	28	29	30a	30b
¹ H _{Ge-H} (ppm)	8.08	8.25	6.69	5.69	3.92	4.23	3.48	3.81	6.13	8.21	10.00	10.02
$v_{GeH} (cm^{-1})$	1733	1722	1985	1809	1987	1981	1785	1905	1990	1961	2083	2057
									2031			

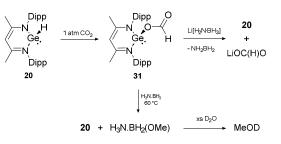
10

11 5.2 Reactivity

12 Considerable contributions have been made towards the reactivity of divalent germanium hydride 13 complexes, ultimately allowing for remarkable reactivity such as the rapid, reversible 14 hydrogermylation of unactivated internal alkenes. More recently, this has even led to efficient, welldefined organic transformations utilizing Ge^{II} complexes as catalysts. Substantial work towards the 15 16 former has been reported by Roesky et al., who have shown, in a series of publications, that complex **20** is capable of the hydrogermylation of a number of unsaturated organic bonds.²¹ In an initial report 17 18 on the reactivity of **20**, its Ge-H fragment was shown to readily undergo addition across C-O double bonds in non-enolisable ketones, and perhaps more importantly, in CO₂.⁵⁴ This reaction marked the 19 first uncatalysed hydroelementation of CO₂ by a group 14 hydride. Further, the reaction was rapid, 20 being complete in just 15 minutes at ambient temperature and pressure, quantitatively furnishing the 21 Ge^{II} formate, [(^{Dipp}BDI)Ge{OC(H)O}] (**31**, Scheme 19). This was taken one step further some years 22 23 later, when it was shown that 20 could be regenerated through reaction of 31 with either $Li[H_2N \cdot BH_3]$

or [H₃N•BH₃], although catalysis was not achieved in this case.⁵⁵ Nevertheless, quenching the reaction 1 mixture with D₂O allowed for the generation of MeOD in a 46 % yield. A related study from Driess et 2 al. found similar results using [Me₃N•AlH₃] as the reducing agent.⁵⁶ Insights into this process of CO₂ 3 reduction were given by the reaction of equimolar quantities of the Ge^{II} formate **31** with the hindered 4 alane, [(^{Dipp}BDI)AlH₂], which proceeded to generate the [OC(H)₂O] bridged dimer, **32** (Scheme 20). 5 Heating a solution of 32 at 60 °C led to a redistribution reaction, forming the homoleptic, doubly 6 bridged alane dimer, 33, and regenerating the Ge^{II} hydride complex, 20. Again, catalysis was not 7 achieved here, but concepts leading to such an end were clearly at play. 8





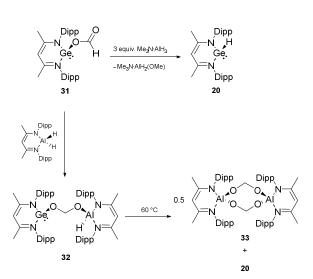
11 Scheme 19. Reactivity of 20 with CO₂, and subsequent regeneration of 20 with ammonia borane and

derivatives.

12

10

13

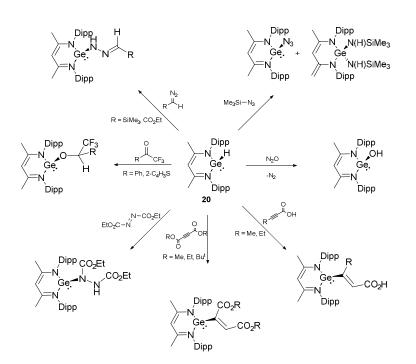


Scheme 20. Reactivity of **31** towards [(^{Dipp}BDI)AlH₂].

1 2

Roesky, Schulzke *et al.* also showed that 20 exhibited insertion reactivity towards azo dicarboxylate,
diazo, azide, and alkyne compounds, as well as with N₂O (Scheme 21).⁵⁷ Whilst not all reactions were
quantitative, generally this collection of results demonstrates the functional group tolerance and
potential synthetic utility of 20 in substrate functionalisation. Notably, alkynes underwent rapid
addition reactions, and were selective for mono-insertion, leading exclusively to vinyl germylenes.







10

Scheme 21. Diverse reactivity of 20 towards unsaturated substrates.

11

The dimeric Ge^{II} hydride, 26, reported by Power *et al.*, shows markedly enhanced reactivity relative to
base-stabilised 20. This was displayed through the reaction of the former with cyclopentene, which
proceeded over the course of 48 h to generate the 1-hydro-2-alkyl digermene, 34 (Scheme 22).⁵⁸

Chemical Society Reviews

- 1 Whilst this reaction was slow, it highlights the possible potency of a group 14 hydride, as well as the
- 2 benefits of monodentate, monoanionic ligands in such systems.
- 3

Λ
4

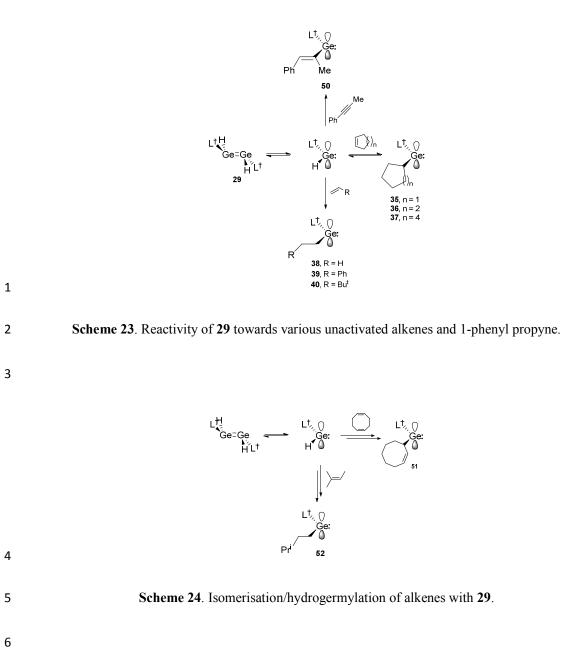
5

Scheme 22. Reactivity of 26 towards cyclopentene. Ar = $^{\text{Dipp}}$ Terph.

 $\begin{array}{c} \begin{array}{c} A_{r}^{r} \\ H_{\bullet} \\ Ge = Ge \\ A_{r} \\ \end{array} \xrightarrow{48h} \qquad \begin{array}{c} A_{r}^{r} \\ Ge = Ge \\ A_{r} \\ \end{array} \xrightarrow{6} 34 \end{array}$

6

7 Work from our (the Jones) group has taken this reactivity a step further. As mentioned, utilising 8 extremely bulky monodentate amide ligands has allowed for the isolation of 2-coordinate, divalent 9 germanium hydride systems. This allows the frontier orbitals of the germylene to remain vacant, 10 relative to higher coordinate hydrogermylenes discussed above, and has led to more potent hydridic reactivity. That is, 29 reacts with unactivated internal alkenes essentially instantly at ambient 11 temperature.^{14(b)} The monomeric nature of the hydride precursor was somewhat confirmed in the 12 13 products, in that all examples yielded monomeric, 2-coordinate (amido)(alkyl)germylenes or 14 (amido)(vinyl)germylenes (Scheme 23). Despite the facile nature of these transformations, some 15 reactions were in fact found to be reversible. For example, cyclohexyl germylene, 36, formed an 16 equilibrium mixture of 29, 36, and cyclohexene at ambient temperature. A further demonstration of 17 this reversibility came from reaction of 29 with either 1,5-cyclooctadiene (COD) or 2-methyl-2-18 butene. Both reactions led to isomerised alkyl products (51 and 52), which proceeded via a series of 19 insertion-elimination steps (Scheme 24). As such, these reactions demonstrated the role of low-valent 20 group 14 hydrides in alkene isomerisation processes. Unactivated alkynes were also hydrogermylated 21 by 29, selectively giving access to the monomeric, 2-coordinate vinyl germylene 50 (Scheme 23).



The mechanism for this reactivity was investigated by Jones, Frenking *et al.*, who showed that a formal [2+2] addition reaction arises *via* a single transition state which leads directly to the insertion products, with the reverse reaction, formally β -hydride elimination, responsible for the aforementioned alkene isomerisation processes (Figure 4).²⁰ This is in contrast to hydrosilylation reactions described by Baceiredo, Kato *et al.*,^{14(a)} in which a Si^{IV} [2+1] cycloaddition intermediate could be isolated prior to formal insertion. The [2+2] transition state found for reactions of **29** with alkenes relies heavily on the availability of frontier orbitals of monomeric **29**, namely a vacant *p*-

- 1 orbital and an s-based lone-pair of electrons. Thus, the low coordinate nature of **29** is paramount to its
- 2 high reactivity, an important lesson in the design of reactive low-valent group 14 hydride systems.

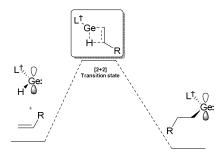


Figure 4. Calculated [2+2] transition state for alkene hydrogermylation by **29**.

5

4

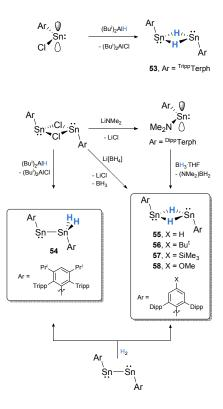
6 **6. Divalent Tin Hydride Chemistry**

As with germanium, tin(II) hydrides have seen considerable attention over the last two decades, with the first tin(II) hydride reported by Power *et al.* in 2000, representing the first entry into divalent group 14 hydride complexes. Over the last 2 decades, many studies have revealed interesting dynamic solution behaviour of these divalent tin species, as well as C-H activation and potent hydrostannylation capacities.

12 **6.1** Synthesis

The synthetic route to the first example of a Sn^{II} hydride, $[\{(^{\text{Tripp}}\text{Terph})\text{Sn}(\mu-\text{H})\}_2]$ 53, involved the 13 metathesis reaction of $[(Bu^i)_2AIH]$ with $[\{(^{Tripp}Terph)(Cl)Sn:]$ (Scheme 25).²⁶ A lower yield route to 14 15 the related deuteride was described utilising Li[AlD₄] in a salt metathesis reaction. In 2007, five 16 further examples of bulky-aryl stabilised tin(II) hydride complexes were reported via similar salt-17 metathesis synthetic routes (54-58, Scheme 25), also with one example synthesised via formal σ metathesis of an (aryl)(amido)stannylene with borane.⁵⁹ One year later, the same group reported that 18 some examples of these hydride complexes could also be accessed by H₂ activation by Sn^I dimers 19 20 (distannynes) which had been reported some years before. Interestingly, in all cases the 1,2-

- 1 diaryldistannynes exclusively reacted with a single equivalent of H_2 to form Sn^{II} hydride complexes,
- 2 in contrast to their Ge^I congeners.⁶⁰

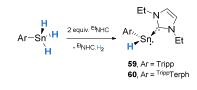


4

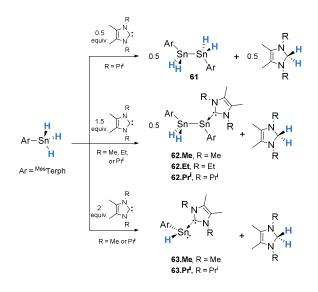
Scheme 25. Synthesis of compounds 53-58.

Monomeric, base-stabilised Sn^{II} hydrides related to the dimeric aryl derivatives described above have 6 7 also been reported by Wesermann et al.. Remarkably, these were synthesised by base-induced reductive elimination of H₂ from bulky-aryl stannanes (Scheme 26). In an initial contribution on this 8 chemistry, addition of two molar equivalents of ^{Et}NHC ($^{Et}NHC = [:C\{N(Et)C(H)\}_2]$ to aryl stannanes, 9 $[(Tripp)SnH_3]$ and $[(^{Tripp}Terph)SnH_3]$, led to formation of $^{Et}NHC \cdot H_2$ and $[(Tripp)(H)Sn \cdot ^{Et}NHC]$ (59) 10 or [(^{Tripp}Terph)(H)Sn•^{Et}NHC] (60), respectively.⁶¹ More recently, investigations varying the 11 stoichiometry of NHC added to a related stannane, [(^{Mes}Terph)SnH₃], showed that dimeric stannane 12 13 61, mono base-stabilised distannene 62, or monomeric base-stabilised stannylene 63 can selectively be formed (Scheme 27).⁶² The same group has also shown that nitrogen bases could be used to 14

achieve similar results, with direct loss of H₂ gas. Using DMAP, distannane or monomeric basestabilised stannylenes were obtained, the former generated using essentially catalytic quantities of
base (64 and 65, Scheme 28). A broad investigation utilising various nitrogen bases demonstrated that
distannane, distannene, or monomeric base-stabilised stannylenes could be selectively generated.⁶³
These results are a poignant display of the ability of Sn^{IV} to undergo reductive elimination reactivity,
which will undoubtedly prove extremely important for TM-like catalysis at a Sn^{II} centre.



Scheme 26. Synthesis of 59 and 60.



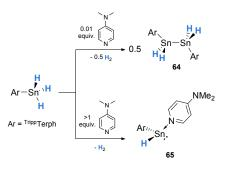
10

11

7

8

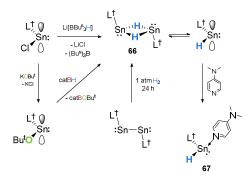
Scheme 27. Synthesis of compounds 61-63.



2

Scheme 28. Synthesis of compounds 64 and 65.

In our (the Jones) group, bulky amide ligands have been applied to the synthesis of a Sn^{II} hydride 3 complex. This was accessed *via* the salt metathesis of the Sn^{II} halide complex, $[(L^{\dagger})(Cl)Sn:]$, with 4 Li[BBu^s₃H], leading to the hydride bridged dimer, $[{(L^{\dagger})Sn(\mu-H)}_2]$ (66, Scheme 29).⁵² The same 5 complex can also be formed by the activation of H₂ by the 1,2-diamido distannyne, $[{(L^{\dagger})Sn}_{2}]$, or the 6 σ-bond metathesis reaction of $[(L^{\dagger})(OBu^{t})Sn:]$ with pinacol borane (HBpin).^{6(e),15} As with the Ge^{II} 7 derivative, **66** exists in equilibrium with the monomeric, 2-coordinate divalent tin hydride, which can 8 be trapped by addition of DMAP, to form $[(L^{\dagger})(H)Sn \cdot DMAP]$ (67).⁵² This monomer-dimer 9 10 equilibrium for 66 is extremely important for its reactivity on the basis of availability of frontier 11 orbitals, and will be discussed below.



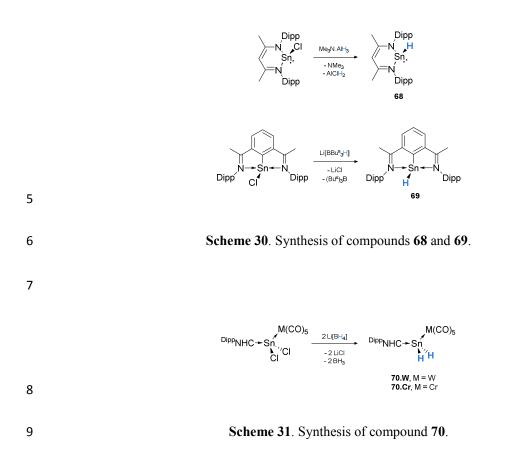
12

13

Scheme 29. Synthesis of compounds 66 and 67.

Roesky, Stalke *et al.* have also reported the synthesis for the ^{Dipp}BDI and ^{Dipp}DIP stabilised tin
analogues of their reported Ge^{II} hydrides, namely [(^{Dipp}BDI)(H)Sn:] (68) and [(^{Dipp}DIB)(H)Sn:] (69),
accessed *via* the same routes as the Ge^{II} congeners (Scheme 30).^{42,44} Finally, Rivard *et al.* successfully

isolated the 'push-pull' stabilised parent stannylene, [^{Dipp}NHC•SnH₂•W(CO)₅] (70•W), published
alongside its Ge^{II} congener, which was synthesised in the same manner (Scheme 31).⁴⁷ Subsequently,
the chromium stabilised derivative, [^{Dipp}NHC•SnH₂•Cr(CO)₅] (70•Cr), was also published (Scheme
31).⁶⁴



10

11 **Table 5**. Key spectroscopic data for discussed Sn^{II} hydride complexes.

5	1	1				2	1				
	53	54	55	56	57	58	59	60	62.Me	62.Et	62.Pr
¹ H (ppm)	7.87	7.92	9.13	9.11	9.12	9.28	7.59 °	6.93	3.02	4.58	4.86
									4.43	3.71	4.53
¹¹⁹ Sn (ppm)	699	1727	657	667	87	687	-	338	-247	-227	-192
		38 ^b							-371	-363	-364
$J_{HSn} (Hz)^{a}$	592	528	89	87	-	95	162 ^c	237	1434	1450	1424
									1050	1066	1058
$w_{\rm SnH} ({\rm cm}^{-1})$	1828	1810	-	-	-	-	-	1759	1852	-	1778

1761

^a Where ¹¹⁹Sn and ¹¹⁷Sn values were given, only the ¹¹⁹Sn values are shown here. ^b Value recorded at -80 °C; ^cValues recorded at -40 °C.

2 Table 5 continued

	63.Me	63.Pr ⁱ	65	66	67	68	69	70•W	70•Cr
$^{1}\mathrm{H}_{\mathrm{Sn-}H}(\mathrm{ppm})$	6.91	7.23	11.64	17.20	15.01	13.8	10.59	5.55	5.51
¹¹⁹ Sn _{Sn-H} (ppm)	-349	-291	225	-	-	224	-114	-309	-107
$^{1}J_{SnH}$ (Hz)	210	192	118	-	-	64	112	1159	1181
$v_{SnH} (cm^{-1})$	1653	1632	-	1800	1759	1859	1826	1786	1772

3

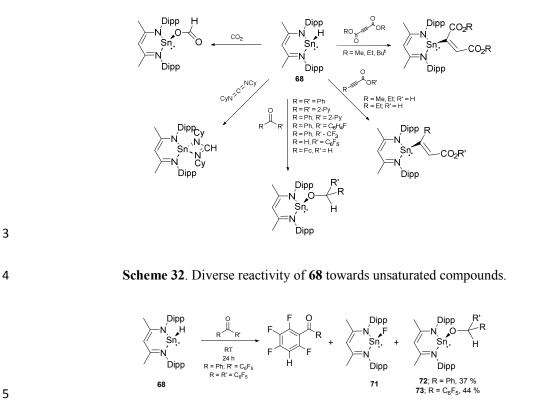
4 Key spectroscopic data for reported divalent tin hydride complexes are given in Table 5. Typically, 5 monomeric, and in particular low-coordinate, systems exhibit considerable low-field ¹H NMR 6 chemical shifts, emphasised by compound **66** ($\delta = 17.20$ ppm), which is essentially two coordinate in 7 solution. As is common with ¹¹⁹Sn NMR spectroscopy, reported resonances range from $\delta = +1727$ 8 ppm to $\delta = -371$ ppm, with lower-field resonances observed for Power's hydride-bridged systems that 9 are considered to show monomeric character in solution. Reported ¹J_{SnH} coupling constants also vary 10 enormously, with higher-coordinate Sn^{II} centres typically exhibiting higher coupling constants.

11

12 6.2 Reactivity

As with the BDI-stabilised Ge^{II} hydride complex **20**, the reactivity of the Sn^{II} congener, **68**, has been 13 14 extensively studied by Roesky et al.. Compound 68 was observed to be very reactive towards addition 15 across C=O bonds in several unactivated ketones, which were rapidly hydrostannylated at ambient temperature.⁶⁵ This is in contrast with the reactivity of **20**, which only reacted with activated ketones 16 17 under similar conditions. As with 20, 68 was also capable of the facile hydrostannylation of CO_2 , as well as activated alkynes and a carbodimide.⁶⁵ This collection of reactivity is summarised in Scheme 18 19 32. Interestingly, it was noted that C-F activation is observed where perfluorophenyl ketones were 20 employed, testament perhaps to the greater polarity of the Sn-H bond relative to that of the Ge-H

- bond.⁶⁶ The major product of these reactions was the fluoro stannylene [(^{Dipp}BDI)(F)Sn:] (71), formed 1
- 2 in up to 63 % yield (Scheme 33).

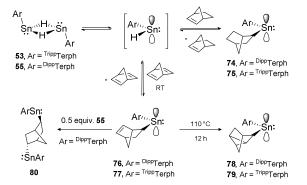






Scheme 33. Reactivity of 68 towards fluorinated ketones.

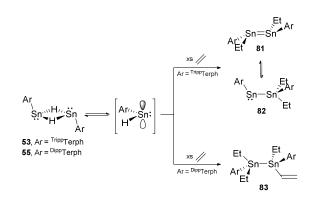
7 Power et al. have recently reported on interesting observations resulting from the reactions of the aryl Sn^{II} hydride systems, **53** and **55**, with unactivated alkenes. In one report, they described the reversible 8 9 hydrostannylation of norbornene and norbornadiene with both species, which proceeded rapidly at ambient temperature to yield (aryl)(alkyl) stannylenes 74-77 (Scheme 34),⁶⁷ the monomeric nature of 10 11 which may suggest that the reactive hydride species are in fact monomeric in solution, i.e. [(Ar)(H)Sn:] (viz. reactivity of (amido)(hydrido)tetrylenes from the Jones group). Remarkably, it was 12 13 also found that these tin hydride species promote the rearrangement of norbornadiene to the nortricyclic group, slowly at ambient temperature, but in 12 h when heated to 110 °C, generating 14 15 monomeric nortricyclic-stannylenes 78 and 79. It was also shown that the double hydrostannylation of 16 norbornadiene was possible with 55, despite the steric bulk of the terphenyl ligand utilised in this 17 system (Scheme 34).



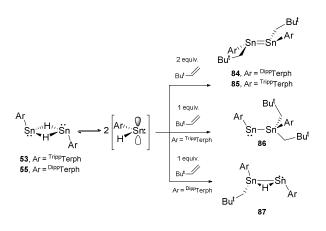
- 1
- 2

Scheme 34. The role of Sn^{II} hydrides, 53 and 55, in the rearrangement of norbornadiene.

4 In a related publication, the same group showed that both 53 and 55 readily undergo insertion 5 reactions with the unactivated alkenes ethylene and 3,3-dimethylbut-1-ene. Compound 53 reacted 6 with an excess of ethylene over the course of 12 h to yield ethylene insertion products as a mixture of structural isomers, namely the distance, $[{(^{Tripp}Terph)(Et)Sn}_2]$ **81**, and the stannylstannylene 7 [{(^{Tripp}Terph)(Et)₂Sn}(^{Tripp}Terph)Sn:] **82** (Scheme 35).⁶⁸ Notably, in attempting to synthesise similar 8 species from the reaction of 55 with ethylene, the Sn^{III} product, a distannane (viz. 9 [(^{Tripp}Terph)(Et)₂SnSn(Et)(CHCH₂)(^{Tripp}Terph)], **83**, Scheme 35) was isolated. The process *via* which 10 11 83 is formed was speculated to involve a C-H activation step. The reactions of two molar equivalents 12 of 3,3-dimethylbut-1-ene with either 53 or 55 proceed in both cases to yield symmetrical dimeric 13 stannylenes, 88 and 85 (Scheme 36). It was also shown that the 1:1 reactions resulted in mono-14 insertion products. Interestingly, the slight differences in steric encumbrance of the aryl ligands at tin resulted in different isomeric forms in the dimeric products. Whilst [TrippTerph] led to the formation of 15 the known stannylstannylene structure in **86**, [^{Dipp}Terph] led to the mono-hydride bridged structure in 16 17 87, as shown in Scheme 36. This gives further testament to the significant effects induced by small 18 ligand modifications in these reactive systems.



Scheme 35. Reactivity of 53 and 55 towards ethylene.



Scheme 36. Reactivity of 53 and 55 towards 3,3-dimethylbutene.

4

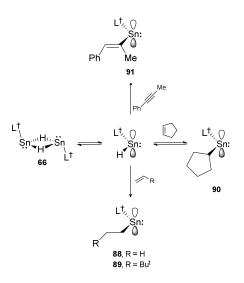
3

1

2

In the Jones group, we have shown that the *pseudo*-monomeric amido Sn^{II} hydride **66** is considerably 6 more reactive than higher coordinate derivatives, and can essentially hydrostannylate unactivated 7 internal alkenes immediately at ambient temperature.^{14(b)} As with related reactions involving the Ge^{II} 8 9 derivative, reactions of 66 with alkenes led exclusively to monomeric stannylene products, outlined in Scheme 37. Further, the hydrostannylation of cyclopentene was found to be reversible, in-line with 10 results found for the analogous Ge^{II} system. Taken as a whole, the work from the groups of Power and 11 12 Jones has demonstrated that low-coordinate hydridotetrylenes show a markedly greater reactive 13 potency relative to their higher coordinate congeners. The low-coordinate nature of these systems has

- 1 also led to the observation of remarkable solution-state dynamics, such as monomer-dimer equilibria
- 2 and spontaneous isomerisation processes.



4

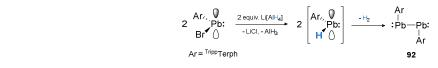
Scheme 37. Reactivity of 66 towards unactivated alkenes and 3-phenyl propyne.

5

6 7. Divalent Lead Hydride Chemistry

7 Lead hydride chemistry is typically thwarted by the relative instability of Pb-H bonds, which leads to the formation of elemental lead and dihydrogen, e.g. when plumbane, PbH₄, is warmed to reasonable 8 working temperatures.⁶⁹ Thus, plumbane has only been synthesised and spectroscopically 9 characterised in matrix isolation studies,⁷⁰ whilst organoplumbanes are typically generated *in situ* and 10 can be utilised in hydroplumbylation reactions below -20 °C.⁷¹ In 2000, Power *et al.* reported that the 11 attempted synthesis of the aryl lead(II) hydride, [(^{Dipp}Terph)(H)Pb], from the corresponding lead(II) 12 13 bromide and [LiAlH₄], led instead to the formation of the first example of a heavier alkyne analogue, the lead(I) dimer, [{(^{Dipp}Terph)Pb}₂] **92** (Scheme 38).⁷² The reaction was postulated to occur through 14 reductive elimination of H₂ from a dimeric form of $[(^{Dipp}Terph)(H)Pb]$, but evidence for this was not 15 observed. Now, utilising an alternative σ -metathesis route, Wesemann *et al.* have succeeded in the 16 17 H) $_2$] (94).⁷³ The (aryl)(phosphinobenzyl)plumbylene, 93, reacts with HBcat at -40 °C within 30 min, 18

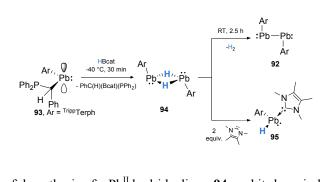
generating 94 and [(Ph₂P)C(H)(Ph)(Bcat)] (Scheme 39). Compound 94 displays a remarkably down-1 field shift for its hydride ligand, at $\delta = 35.8$ ppm (¹J_{PbH} = 734 Hz), due to spin-orbit deshielding, a 2 3 result of relativistic effects of the heavy lead atom.⁷⁴ Over the course of 2.5 h in solution, **94** loses H₂ and forms the previously reported diplumbyne, 92, supporting the hypothesised mechanism for the 4 5 formation of that compound in its original publication. The addition of an NHC to 94 results in the cleavage of the dimer, and the formation of the monomeric, 3-coordinate Pb^{II} hydride, 95 (Scheme 6 39). Indeed, related reactivity has been observed for Ge^{II} and Sn^{II} hydride complexes, as discussed in 7 8 previous chapters. No further reactivity of either the dimeric or monomeric lead hydrides, 94 and 95, 9 has been reported as yet. Due to both their thermolability and the toxicity of lead, it is unlikely that 10 they will find particular synthetic utility in regards to catalysis.





12

Scheme 38. Attempted synthesis of a Pb^{II} hydride, resulting in the diplumbyne, 92.



13

14

Scheme 39. Successful synthesis of a Pb^{II} hydride dimer 94, and its base-induced cleavage to the

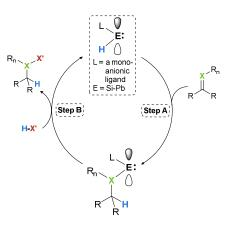
- 15 monomeric 95.
- 16
- 17

18

1 8. Low-valent Group 14 Hydrides in Catalysis

2 The majority of the discussed reactive chemistry of low-valent group 14 hydrides directly relates to 3 the first step of a hydroelementation catalytic cycle, that is substrate insertion into the E-H bond (E =4 Si-Sn, Scheme 40). As we have seen, this is now possible for the majority of unsaturated organic 5 bonds, and as it stands is a well understood process for the heavier group 14 hydrides. The remaining 6 steps of such a catalytic cycle, however, have not featured so prominently in the reactivity of heavier 7 tetrylenes. As discussed in an earlier chapter, the groups of Power, Aldridge, and Baceiredo have shown that net metathesis is possible at heavier tetrylene centres.^{11,14,22} Here, the initial examples of 8 9 hydrido tetrylenes acting as efficient, well-defined catalysts in organic transformations will be 10 discussed.

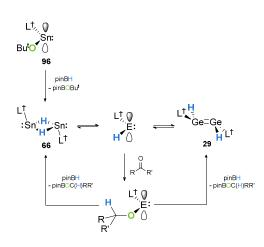
11 Computational investigations reported in 2011 by Sakaki et al. suggested that the catalytic hydrosilylation of C-O and C-N double bonds should be possible at a Ge^{II} centre, more specifically, 12 using the germanium hydride complex reported by Roesky (20) as a model.⁷⁵ Notably, in-depth 13 14 mechanistic investigations implied that substrate coordination at germanium is a key step in such a 15 cycle for both substrate insertion (i.e. Step A, Scheme 40) and subsequent metathesis (i.e. Step B, 16 Scheme 40), where the same investigation found very similar intermediates in the analogous reactions 17 catalysed by Rh^I. Of course, this study investigated the reactivity of a base-stabilised hydride 18 complex, which leads to a degree of quenching of the frontier orbitals at Ge^{II} . One would postulate 19 that a lower coordinate derivative should therefore act as a more potent catalyst.



- 2 Scheme 40. Catalytic cycle for the hydrofunctionalisation of unsaturated organic bonds at a hydrido
 3 tetrylene. X = C, N, O; X' = H, SiR₃, BR₂, etc.; R = an organic group.
- 4

In the Jones group, we found that this is true for 2-coordinate (amido)(alkoxy)germylenes, which 5 could be efficiently generated by the reaction of **29** with aldehydes or ketones (Scheme 41).¹⁵ Further 6 7 reaction of these germylenes with pinacol borane (HBpin) led, in some cases immediately, to the regeneration of germanium hydride 29 and concomitant formation of pinacolboronate esters, pinBOR 8 (Scheme 41, R = an alkyl group). Similar chemistry is possible using the Sn^{II} hydride, 66, with 9 10 reactions generally being much more rapid. This ultimately led to complexes 29 and 66 being applied 11 as efficient precatalysts for the hydroboration of aldehydes and ketones. Due to the thermal instability 12 of **66**, however, a precursor to this hydride was employed (viz. $[(L^{\dagger})(Bu^{t}O)Sn:], 96)$, which reacts with 13 HBpin *in-situ* to generate the active hydride species. The mechanism for this catalytic cycle was 14 elucidated through both experimental and computational means. The latter indicated that this occurs 15 via a σ -bond metathesis mechanism, rather than through formal B-H oxidative addition, and 16 subsequent reductive elimination of the pinacolboronate ester products. This is likely due to both the 17 polarity of the Ge-O bond in (amido)(alkoxy)germylenes, as well as the oxophilicity of boron in HBpin. Importantly, kinetic investigations for the Ge^{II} reaction indicated that the rate determining step 18 19 for this cycle is the σ -metathesis reaction between (amido)(alkoxy)germylenes and HBpin, and not the 20 insertion reaction of the carbonyl substrate into the Ge-H bond. Thus, in order to extend this

hydroboration catalysis to more challenging substrates (i.e. alkenes, alkynes, etc.), or to
 hydrosilylation and hydrogenation catalysis, then reactivity of the tetrylene intermediates should be
 addressed. Nevertheless, with Turn Over Frequencies (TOFs) of up 13,300 h⁻¹, the activity of these
 low-coordinate tetrylene catalysts rivals those of TM catalysts for related reactions (Scheme 42).⁷⁶

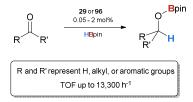




6 Scheme 41. Reaction pathways for stoichiometric reactions replicating a catalytic cycle, using 96 and

7





8

9 Scheme 42. General scheme for the hydroboration of aldehydes and ketones catalysed by 29 or 96.

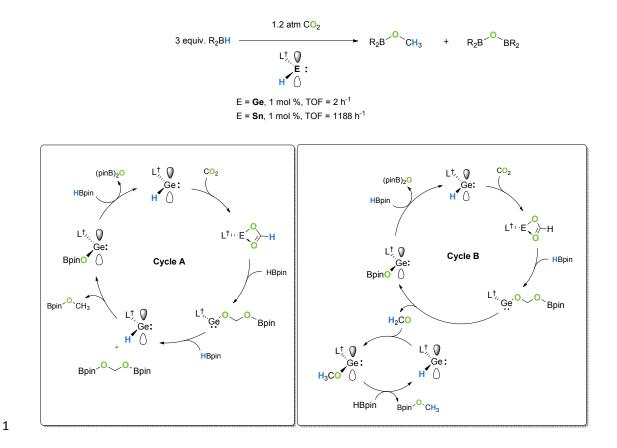
10

Due to warming of the Earth's atmosphere, which is has been linked to human-driven release of CO_2 ,⁷⁷ the utilisation of this green-house gas as a chemical feed stock has seen extreme attention over recent years.⁷⁸ Previously, single-site MG catalysts have been applied to the reduction of this gas, employing HBpin as the reductant, with Mg(II) and Ca(II) examples reported by Hill et al. (Mg: 10 mol% catalyst loading, 60 °C, TOF = 0.07 h⁻¹; 10 mol% catalyst loading, 60 °C, TOF = 0.1 h⁻¹), and one Ga(III) example reported by Aldridge et al. (10 mol% catalyst loading, 60 °C, TOF = 2.5 h⁻¹

Chemical Society Reviews

¹).^{76(c),79} Tripodal-amine ligated alkali-metal tetraphenylborates have also been shown to catalyse the 1 same reaction at ambient temperature, with TOFs of up to 10 h⁻¹ at 10 mol% catalyst loading.⁸⁰ In this 2 3 light, complexes 29 and 66 have been utilised in the catalytic hydroboration of CO_2 to [pinBOCH₃] or 4 [catBOCH₃], with TOFs which parallel those for the most efficient TM systems, and far exceed those 5 for related single-site MG catalysts discussed above (Scheme 43). For precatalyst 96 at 1 mol% loading, TOFs of up to 1188 h⁻¹ were achieved, with HBcat as the reductant. To put this in context, a 6 recently reported palladium thiolate catalyst was capable of reaching TOFs of 1780 h⁻¹ (0.2 mol% 7 catalyst loading).⁸¹ Related nickel(II) thiolate complexes have recently been shown to be similarly as 8 efficient in this reaction, with TOFs of up to 2400 h⁻¹ (0.2 mol% catalyst loading).⁸² Nevertheless, 9 these TM complexes remain the most efficient catalysts for the chemical reduction of CO₂. 10

11 The mechanism for the catalytic reduction of CO₂ to methanol equivalents by **29** or **66** was subjected 12 to an in-depth analysis both synthetically and computationally, elucidating two competing catalytic 13 cycles, A and B, summarised in Scheme 43. Two points are of note: a) many transition states in both 14 cycles rely on the low-coordinate nature of the catalyst centre, which allows for coordinative 15 activation of intermediates and HBpin/cat; and b) intermediary $[(L^{\dagger})(pinBO)E]$ (E = Ge or Sn) is 16 common to both cycles, and ultimately its metathesis with one further equivalent of borane is 17 paramount to the success of this cycle. Again, these aspects highlight the necessary points of design 18 for tetrylene catalysts: low-coordination number to effect substrate activation and subsequent 19 intermediate reactivity (also effected by ligand electronics).



Scheme 43. Completing catalytic cycles for the hydroboration of CO₂ using Ge^{II} hydride complex 29
 (BR₂ = Bpin or Bcat).

5 9. Conclusions and Outlook

6 Catalysis will continue to be at the core of the synthetic chemical industry, and thus a prolific research 7 area in both academic and industrial settings. Whilst countless research groups worldwide are focused 8 on utilising TM-based catalytic systems, relatively few have taken a similar approach to MG systems, 9 and in particular to heavier tetrylene-centred catalysis. Alongside the low toxicity and higher natural 10 abundance of heavier tetrel elements, and in particular silicon, relative to commonly employed 11 catalytically active precious metals, it certainly seems that the fascinating chemistry of the former 12 elements should be exploited towards catalytic applications. Indeed, as has been summarised in this review, individual processes at the centre of TM catalysis, such as reversible alkene insertion, 13

1	oxidative addition and reductive elimination reactions, have now been achieved in group 14
2	chemistry. Add to this our relatively recent knowledge of the effects of ligand design in direct relation
3	to such chemistry, it seems that the stage is set for the development of group 14 based systems for
4	TM-like catalytic transformations. We hope that this review helps to drive efforts in this direction.
5	
6	Conflicts of Interest
7	There are no conflicts to declare.
8	
9	Acknowledgements
10	CL and falle almost data for the form the Asstable December Council and The U.S. Air France

10 CJ gratefully acknowledges funding from the Australian Research Council and The U.S. Air Force

11 Asian Office of Aerospace Research and Development (grant FA2386-18-1-0125). TJH and MD

12 thank Deutsche Forschungsgemeinschaft, DR 226/19-1 and Cluster of Excellence UniCat (ExC 314)

13

14 Notes and References

¹ P. Jutzi, Angew. Chem Int. Ed., 1975, **14**, 232-245.

² D. E. Goldberg, D. H. Harris, M. F. Lappert, K. M. Thom, J. Chem. Soc., Chem. Commun., 1976, **120**, 261-262.

³ (a) R. West, M. J. Fink, and J. Michl, *Science*, 1981, **214**, 1343-1344; (b) M. Yoshifuji, I. Shima, and N. Inamoto, *J. Am. Chem. Soc.*, 1981, **103**, 4587-4589.

⁴ (a) R. C. Fischer, and P. P. Power, *Chem. Rev.*, 2010, **110**, 3877–3923; (b) E. Rivard, *Chem. Soc. Rev.*, 2016, **45**, 989-1003.

⁵ (a) Y. Mizuhata, T. Sasamori, and N. Tokitoh, *Chem. Rev.*, 2009, **109**, 3479–3511; (b) M. Asay, C. Jones, and M. Driess, *Chem. Rev.*, 2011, **111**, 354–396; (c) C. Marschner, *Eur. J. Inorg. Chem.*, 2015, 3805–3820.

⁶ (a) G. H. Spikes, J. C. Fettinger, and P. P. Power, *J. Am. Chem. Soc.*, 2005, **127**, 12232–12233; (b) Y. Peng, M. Brynda, B. D. Ellis, J. C. Fettinger, E. Rivard, and P. P. Power, *Chem. Commun.*, 2008, 6042–6044; (c) J. Li, C. Schenk, C. Goedecke, G. Frenking, and C. Jones, *J. Am. Chem. Soc.*, 2011, **133**, 18622–18625; (d) A. V. Protchenko, K. H. Birjkumar, D. Dange, A. D. Schwarz, D. Vidovic, C. Jones, N. Kaltsoyannis, P. Mountford, and S. Aldridge, *J. Am. Chem. Soc.*, 2012, **134**, 6500–6503; (e) T. J. Hadlington, and C. Jones, *Chem. Commun.*, 2014, **50**, 2321-2323; (f) M. M. Juckel, J. Hicks, D. Jiang, L. Zhao, G. Frenking, and C. Jones, *Chem. Commun.*, 2017, **53**, 12692-12695.

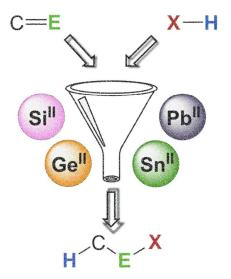
- ⁷ (a) Y. Peng, B. D. Ellis, X. Wang, J. C. Fettinger, and P. P. Power, *Science*, 2009, 325, 1668-1670; (b) R. Rodriguez, D. Gau, T. Kato, N. Saffon-Merceron, A. D. Cozar, F. P. Cossio, and A. Baceiredo, *Angew. Chem. Int. Ed.*, 2011, 50, 10414–10416; (c) T. J. Hadlington, J. Li, M. Hermann, A. Davey, G. Frenking, and C. Jones, *Organometallics*, 2015, 34, 3175–3185; (d) T. Sasamori, T. Sugahara, T. Agou, K. Sugamata, J.-D. Guo, S. Nagase, and N. Tokitoh, *Chem. Sci.*, 2015, 6, 5526–5530.
- ⁸ (a) X. Wang, Z. Zhu, Y. Peng, H. Lei, J. C. Fettinger, and P. P. Power, J. Am. Chem. Soc., 2009, 131, 6912–6913; (b) D. Gau, R. Rodriguez, T. Kato, N. Saffon-Merceron, A. Czar, F. P. Cosso, and A. Baceiredo, Angew. Chem.Int. Ed., 2011, 123, 1124–1128; (c) J. Li, H. Hermann, G. Frenking, and C. Jones, Angew. Chem. Int. Ed., 2012, 51, 8611–8614.
- ⁹ P. P. Power, *Nature*, 2010, **463**, 171–177.
- ¹⁰ J. Zhao, A. S. Goldman, and J. F. Hartwig, *Science*, 2005, **307**, 1080-1082.
- (a) Y. Peng, B. D. Ellis, X. Wang, and P. P. Power, *J. Am. Chem. Soc.*, 2008, 130, 12268–12269; (b) Y. Peng, J.-D. Guo, B. D. Ellis, Z. Zhu, J. C. Fettinger, S. Nagase, and P. P. Power, *J. Am. Chem. Soc.*, 2009, 131, 16272–16282.
- ¹² R. Rodriguez, Y. Contie, R. Nougué, A. Baceiredo, N. Saffon-Merceron, J.-M. Sotiropoulos, and T. Kato, *Angew. Chem. Int. Ed.*, 2016, 55, 14355–14358.
- (a) G. C. Welch, R. R. San Juan, J. D. Masuda, and D. W. Stephan, *Science*, 2006, **314**, 1124-1126; (b) G. Erker, and D. W. Stephan, *Frustrated Lewis Pairs II: Expanding the Scope*, Springer, Heidelberg, 2013; (c) D. W. Stephan, and G. Erker, *Angew. Chem. Int. Ed.*, 2015, **54**, 6400–6441
- (a) R. Rodriguez, D. Gau, Y. Contie, T. Kato, N. Saffon-Merceron, and A. Baceiredo, *Angew. Chem. Int. Ed.*, 2011, 50, 11492 –11495; (b) T. J. Hadlington, M. Hermann, G. Frenking, and C. Jones, *Chem. Sci.*, 2015, 6, 7249–7257; (c)
- ¹⁵ T. J. Hadlington, M. Hermann, G. Frenking, and C. Jones, J. Am. Chem. Soc., 2014, **136**, 3028–3031.
- (a) G. Trinquier, *J. Am. Chem. Soc.*, 1990, **112**, 2130-2131; (b) Y. Apeloig, R. Pauncz, M. Karni, R. West, W. Steiner, and D. Chapman, *Organometallics*, 2003, **22**, 3250-3256.
- ¹⁷ G. D. Frey, V. Lavallo, B. Donnadieu, W. W. Schoeller, and G. Bertrand, *Science*, 2007, **316**, 439-441.
- ¹⁸ G. J. Kubas, R. R. Ryan, B. I. Swanson, P. J. Vergamini, and H. J. Wasserman, *J. Am. Chem. Soc.*, 1984, **106**, 451-452;
- ¹⁹ For examples, see: (a) M. J. S. Gynane, M. F. Lappert, S. J. Miles, A. J. Carty, and N. J. Taylor, *J. Chem. Soc., Dalton Trans.*, 1977, **6**, 2009-2015; (b) M. F. Lappert, M. C. Misra, M. Onyszchuk, R. S. Rowe, P. P. Power, and M. J. Slade, *J. Orgonomet. Chem.*, 1987, **330**, 31-46.
- ²⁰ L. Zhao, M. Hermann, C. Jones, and G. Frenking, *Chem. Eur. J.*, 2016, **22**, 11728 –11735.
- ²¹ S. K. Mandal, and H. W. Roesky, Acc. Chem. Res., 2012, **45**, 298-307.
- ²² A. V. Protchenko, J. I. Bates, L. M. A. Saleh, M. P. Blake, A. D. Schwarz, E. L. Kolychev, A. L. Thompson, C. Jones, P. Mountford, and S. Aldridge, *J. Am. Chem. Soc.*, 2016, **138**, 4555–4564.
- (a) J. F. Hartwig, *Inorg. Chem.*, 2007, 46, 1936–1947; (b) P. L. Arrechea, and S. L. Buchwald, *J. Am. Chem. Soc.*, 2016, 138, 12486–12493
- (a) S. Hong, and T. J. Marks, *Acc. Chem. Res.*, 2004, **37**, 673-686; (b) A. G. M. Barrett, M. R. Crimmin, M. S. Hill, and P. A. Procopiou, *Proc. R. Soc. A*, 2010, **466**, 927-963; (c) C. J. Weiss, and T. J. Marks, *Dalton Trans.*, 2010, **39**, 6576–6588.
- ²⁵ H. Bauer, M. Alonso, C. Färber, H. Elsen, J. Pahl, A. Causero, G. Ballmann, F. D. Proft, and S. Harder, *Nat. Catal.*, 2018, 1, 40-47.
- ²⁶ B. E. Eichler, P. P. Power, J. Am. Chem. Soc., 2000, **122**, 8785-8786.
- (a) R. S. Ghadwal, H. W. Roesky, S. Merkel, J. Henn, and D. Stalke, *Angew. Chem. Int. Ed.*, 2009, **121**, 5793–5796; (b) O. Chernov, G. Schnakenburg, and A. C. Filippou, *Angew. Chem. Int. Ed.*, 2009, **121**, 5797-5800; (c) R. S. Ghadwal, R. Azhakar, and H. W. Roesky, *Acc. Chem. Res.*, 2013, **46**, 444–456; (d) A. C. Filippou, Y. N. Lebedev, O. Chernov, M. Straßmann, and G. Schnakenburg, *Angew. Chem. Int. Ed.*, 2013, **52**, 6974–6978.
- ²⁸ B. Marciniec, *Hydrosilylation*, Springer, Netherlands, **2009**.
- ²⁹ R. Kinjo, M. Ichinohe, and A. Sekiguchi, *J. Am. Chem. Soc.*, 2007, **129**, 26–27.

³⁰ K. Takeuchi, M. Ikoshi, M. Ichinohe, and A. Sekiguchi, *J. Am. Chem. Soc.*, 2010, **132**, 930–931

- ³¹ T. Agou, Y. Sugiyama, T. Sasamori, H. Sakai, Y. Furukawa, N. Takagi, J.-D. Guo, S. Nagase, D. Hashizume, and N. Tokitoh, *J. Am. Chem. Soc.*, 2012, **134**, 4120–4123.
- A. Jana, D. Leusser, I. Objartel, H. W. Roesky, and D. Stalke, *Dalton Trans.*, 2011, 40, 5458–5463.
- ³³ B. Blom, S. Enthaler, S. Inoue, E. Irran, and M. Driess, J. Am. Chem. Soc., 2013, **135**, 6703–6713.
- ³⁴ S. M. I. Al-Rafia, A. C. Malcolm, R. McDonald, M. J. Ferguson, and E. Rivard, *Chem. Commun.*, 2012, **48**, 1308–1310.
- ³⁵ M. Stoelzel, C. Präsang, S. Inoue, S. Enthaler, and M. Driess, *Angew. Chem. Int. Ed.*, 2012, **51**, 399–403.
- ³⁶ S. Inoue, and C. Eisenhut, J. Am. Chem. Soc., 2013, **135**, 18315–18318.
- ³⁷ D. Lutters, C. Severin, M. Schmidtmann, and T. Müller, J. Am. Chem. Soc., 2016, **138**, 6061–6067.
- ³⁸ C. Eisenhut, N. C. Breit, T. Szilvási, E. Irran, and S. Inoue, *Eur. J. Inorg. Chem.*, 2016, 2696–2703.
- ³⁹ R. Rodriguez, D. Gau, T. Kato, N. Saffon-Merceron, A. D. Cózar, F. P. Cossío, and A. Baceiredo, *Angew. Chem. Int. Ed.*, 2011, **123**, 10598–10600.
- ⁴⁰ F. Lips, J. C. Fettinger, A. Mansikkamaki, H. M. Tuononen, and P. P. Power, J. Am. Chem. Soc., 2014, **136**, 634–637.
- ⁴¹ Y. Ding, H. Hao, H. W. Roesky, M. Noltemeyer, and H.-G. Schmidt, *Organometallics*, 2001, **20**, 4806-4811.
- ⁴² L. W. Pineda, V. Jancik, K. Starke, R. B. Oswald, and H. W. Roesky, *Angew. Chem. Int. Ed.*, 2006, **45**, 2602–2605.
- ⁴³ S. L. Choong, W. D. Woodul, C. Schenk, A. Stasch, A. F. Richards, and C. Jones, *Organometallics*, 2011, **30**, 5543–5550.
- ⁴⁴ S. Khan, P. P. Samuel, R. Michel, J. M. Dieterich, R. A. Mata, J.-P. Demers, A. Lange, H. W. Roesky, and D. Stalke, *Chem. Commun.*, 2012, **48**, 4890–4892.
- ⁴⁵ Y. Xiong, T. Szilvasi, S. Yao, G. Tan, and M. Driess, *J. Am. Chem. Soc.*, 2014, **136**, 11300–11303.
- K. C. Thimer, S. M. I. Al-Rafia, M. J. Ferguson, R. McDonald and E. Rivard, *Chem. Commun.*, 2009, 7119–7121.
- ⁴⁷ S. M. I. Al-Rafia, A. C. Malcolm, S. K. Liew, M. J. Ferguson, and E. Rivard, J. Am. Chem. Soc., 2011, **133**, 777–779.
- (a) A. K. Swarnakar, S. M. McDonald, K. C. Deutsch, P. Choi, M. J. Ferguson, R. McDonald, and E. Rivard, *Inorg. Chem.*, 2014, 53, 8662–8671; (b) S. M. I. Al-Rafia, A. C. Malcolm, S. K. Liew, M. J. Ferguson, R. McDonald and E. Rivard, *Chem. Commun.*, 2011, 47, 6987–6989.
- ⁴⁹ E. Rivard and P. P. Power, *Dalton Trans.*, 2008, 4336–4343.
- (a) S. M. I. Al-Rafia, A. C. Malcolm, R. McDonald, M. J. Ferguson, and E. Rivard, *Angew. Chem. Int. Ed.*, 2011, 50, 8354–8357;
 (b) S. M. I. Al-Rafia, M. R. Momeni, M. J. Ferguson, R. McDonald, A. Brown, and E. Rivard, *Organometallics*, 2013, 32, 6658–6665.
- ⁵¹ A. F. Richards, A. D. Phillips, M. M. Olmstead, and P. P. Power, J. Am. Chem. Soc., 2003, **125**, 3204-3205.
- ⁵² T. J. Hadlington, M. Hermann, J. Li, G. Frenking, and C. Jones, *Angew. Chem. Int. Ed.*, 2013, **52**, 10199–10203.
- ⁵³ T. J. Hadlington, B. Schwarze, E. I. Izgorodina, and C. Jones, *Chem. Commun.*, 2015, **51**, 6854–6857.
- ⁵⁴ A. Jana, D. Ghoshal, H. W. Roesky, I. Objartel, G. Schwab, and D. Stalke, *J. Am. Chem. Soc.*, 2009, **131**, 1288–1293.
- ⁵⁵ A. Jana, G. Tavcar, H. W. Roesky, and M. John, *Dalton Trans.*, 2010, **39**, 9487–9489.
- ⁵⁶ G. Tan, W. Wang, B. Blom, and M. Driess, *Dalton Trans.*, 2014, **43**, 6006–6011.
- ⁵⁷ A. Jana, H. W. Roesky, and C. Schulzke, *Dalton Trans.*, 2010, **39**, 132–138.
- ⁵⁸ O. T. Summerscales, C. A. Caputo, C. E. Knapp, J. C. Fettinger, and P. P. Power, *J. Am. Chem. Soc.*, 2012, **134**, 14595–14603.
- ⁵⁹ E. Rivard, R. C. Fischer, R. Wolf, Y. Peng, W. A. Merrill, N. D. Schley, Z. Zhu, L. Pu, J. C. Fettinger, S. J. Teat, I. Nowik,
 R. H. Herber, N. Takagi, S. Nagase, and P. P. Power, *J. Am. Chem. Soc.*, 2007, **129**, 16197-16208.
- ⁶⁰ Y. Peng, M. Brynda, B. D. Ellis, J. C. Fettinger, E. Rivard, and P. P. Power, *Chem. Commun.*, 2008, 6042–6044.
- ⁶¹ C. P. Sindlinger, and L. Wesermann, *Chem. Sci.*, 2014, **5**, 2739–2746.
- ⁶² C. P. Sindlinger, W. Grahneis, F. S. W. Aicher, and L. Wesemann, *Chem. Eur. J.*, 2016, **22**, 7554–7566.
- ⁶³ C. P. Sindlinger, A. Stasch, H. F. Bettingerc, and L. Wesemann, *Chem. Sci.*, 2015, **6**, 4737–4751.

- ⁶⁴ S. M. I. Al-Rafia, O. Shynkaruk, S. M. McDonald, S. K. Liew, M. J. Ferguson, R. McDonald, R. H. Herber, and E. Rivard, *Inorg. Chem.*, 2013, **52**, 5581–5589.
- ⁶⁵ A. Jana, H. W. Roesky, C. Schulzke, and A. Dring, *Angew. Chem. Int. Ed.*, 2009, **48**, 1106–1109.
- ⁶⁶ A. Jana, H. W. Roesky, C. Schulzke, and P. P. Samuel, *Organometallics*, 2010, **29**, 4837–4841.
- ⁶⁷ S. Wang, M. L. McCrea-Hendrick, C. M. Weinstein, C. A. Caputo, E. Hoppe, J. C. Fettinger, M. M. Olmstead, and P. P. Power, J. Am. Chem. Soc., 2017, **139**, 6596–6604.
- ⁶⁸ S. Wang, M. L. McCrea-Hendrick, C. M. Weinstein, C. A. Caputo, E. Hoppe, J. C. Fettinger, M. M. Olmstead, and P. P. Power, J. Am. Chem. Soc., 2017, **139**, 6586–6595.
- ⁶⁹ Cotton, F. A.; Wilkinson, G.; Murillo, C. A.; Bochmann, M. *Advanced Inorganic Chemistry*, 6th ed., Wiley: New York, 1999.
- ⁷⁰ X. Wang, and L. Andrews, J. Am. Chem. Soc., 2003, **125**, 6581-6587.
- ⁷¹ W. P. Neumann, and K. Kühlein, *Angew. Chem., Int. Ed. Engl.*, 1965, **4**, 784–785.
- ⁷² L. Pu, B. Twamley, and P. P. Power, J. Am. Chem. Soc., 2000, **122**, 3524-3525.
- ⁷³ J. Schneider, C. P. Sindlinger, K. Eichele, H. Schubert, and L. Wesemann, J. Am. Chem. Soc., 2017, **139**, 6542–6545.
- ⁷⁴ J. Vicha, R. Marek, and M. Straka, *Inorg. Chem.*, 2016, **55**, 10302–10309.
- ⁷⁵ N. Takagi, and S. Sakaki, J. Am. Chem. Soc., 2013, **135**, 8955–8965.
- ⁷⁶ (a) L. Koren-Selfridge, I. P. Query, J. A. Hanson, N. A. Isley, I. A. Guzei, and T. B. Clark, *Organometallics*, 2010, 29, 3896-3900; (b) A. A. Oluyadi, S. Ma, and C. N. Muhoro, *Organometallics*, 2013, 32, 70-78; (c) C. C. Chong, and R. Kinjo, *ACS Catal.*, 2015, 5, 3238–3259.
- (a) Climate Change 2007: Synthesis Report. Intergovernmental Panel on Climate Change: Geneva, 2007; (b) K. S. Lackner, S. Brennan, J. M. Matter, A.-H. A. Park, A. Wright, and B. van der Zwaan, Proc. Natl. Acad. Sci. USA, 2012, 109, 13156–13162.
- ⁷⁸ M. Aresta, *Carbon Dioxide as a Chemical Feedstock*, WileyVCH, Weinheim, Germany, 2010.
- ⁷⁹ (a) M. D. Anker, M. Arrowsmith, P. Bellham, M. S. Hill, G. KociokKohn, D. J. Liptrot, M. F. Mahon, and C. Weetman, *Chem. Sci.*, 2014, 5, 2826–2830; (b) J. A. B. Abdalla, I. M. Riddlestone, R. Tirfoin, and S. Aldridge, *Angew. Chem., Int. Ed.*, 2015, 54, 5098–5102.
- ⁸⁰ D. Mukherjee, H. Osseili, T. P. Spaniol, and J. Okuda, J. Am. Chem. Soc., 2016, **138**, 10790–10793.
- ⁸¹ Q.-Q. Ma, T. Liu, S. Li, J. Zhang, X. Chen, and H. Guan, *Chem. Commun.*, 2016, **52**, 14262–14265.
- ⁸² T. Liu, W. Meng, Q.-Q. Ma, J. Zhang,* H. Li, S. Li, Q. Zhao, and X. Chen, *Dalton Trans.*, 2017, **46**, 4504–4509.

ToC Entry



This review summarises advances in the chemistry of group 14 element(II) hydride complexes, including their recent introduction as efficient, "transition metal-like" catalysts in organic synthesis.