Journal of Materials Chemistry C

Accepted Manuscript



This is an *Accepted Manuscript*, which has been through the Royal Society of Chemistry peer review process and has been accepted for publication.

Accepted Manuscripts are published online shortly after acceptance, before technical editing, formatting and proof reading. Using this free service, authors can make their results available to the community, in citable form, before we publish the edited article. We will replace this Accepted Manuscript with the edited and formatted Advance Article as soon as it is available.

You can find more information about *Accepted Manuscripts* in the **Information for Authors**.

Please note that technical editing may introduce minor changes to the text and/or graphics, which may alter content. The journal's standard <u>Terms & Conditions</u> and the <u>Ethical guidelines</u> still apply. In no event shall the Royal Society of Chemistry be held responsible for any errors or omissions in this *Accepted Manuscript* or any consequences arising from the use of any information it contains.



www.rsc.org/materialsC

Band gap and work function tailoring of SnO₂ for improved transparent conducting ability in photovoltaics

Alex M. Ganose^{*,†,‡} and David O. Scanlon^{*,†,‡}

[†]University College London, Kathleen Lonsdale Materials Chemistry, Department of Chemistry, 20 Gordon Street, London WC1H 0AJ, UK

[‡]Diamond Light Source Ltd., Diamond House, Harwell Science and Innovation Campus, Didcot, Oxfordshire OX11 0DE, UK

E-mail: alex.ganose.10@ucl.ac.uk; d.scanlon@ucl.ac.uk

Abstract

Transparent conducting oxides (TCOs) are an essential component in modern optoelectronic devices, such as solar panels and touch screens. Their ability to combine transparency and conductivity, two properties that are normally mutually exclusive, have made them the subject of intense research over the last 50 years. SnO_2 , doped with F or Sb, is a widely used and relatively inexpensive transparent conducting material, however, its electronic structure leaves scope for improving its properties for use in many TCO applications, especially in solar cell devices. Here we show using density functional theory that incorporation of Pb into SnO_2 reduces the band gap through lowering of the conduction band minimum, thereby increasing the electron affinity. The electron effective mass at the conduction band minimum decreases alongside the band gap, indicating improved charge carrier mobilities. Furthermore, the calculated optical absorption properties show the alloys retain their transparency in the visible spectrum.

Journal of Materials Chemistry C Accepted Manuscript

Our results suggest that alloying of PbO_2 with SnO_2 will enable improved electronic properties, including a highly tuneable workfunction, which will open up the material for other applications, such as hole injection layers in organic photovoltaics.

Introduction

Transparent conducting oxides (TCOs) are a class of materials that simultaneously possess the conflicting properties of optical transparency and conductivity. First documented over half a century ago,¹ TCOs are now an essential component in modern optoelectronic devices, including flat panel displays, touch-screen sensors and solar cells.^{2–5} The industry standard *n*-type TCO is Sn-doped In₂O₃ (In₂O₃:Sn or ITO), which possesses excellent optical and electronic properties, with carrier densities exceeding 10^{21} cm⁻³, resistivities below $10^{-5} \Omega$ cm and high optical transparency in the visible spectrum.⁶ However, the low abundance of indium in the earth's crust together with massive demand for ITO has lead to increasing concerns over indium supply.^{7,8} As such, the price of indium has fluctuated wildly in recent years and there are concerted efforts to eliminate its use in TCOs.^{9,10} Alternative materials such as ZnO:Al (AZO), SnO₂:Sb (ATO), and SnO₂:F (FTO) have been employed in a range of devices but have so far been unable to replicate the high performance seen in ITO.¹¹

There are several properties necessary for an n-type TCO to achieve optimal performance. The optical band gap, E_g^{opt} , must be greater than 3.1 eV to provide transparency in the visible spectrum. Additionally, conductivity is dependent on the ability of the material to form a degenerate semiconductor upon donor doping, termed the *dopability*. In excellent *n*-type TCOs, donors will donate electrons directly into the conduction band (CB), leading to filled states at the conduction band minimum (CBM) and Moss–Burstein widening of the optical band gap.^{12–14} The dopability is largely controlled by the position of the CBM relative to the vacuum level, i.e. the electron affinity (EA).^{15–18} A large EA indicates that it is easier to get charge carriers into the system, effectively increasing carrier concentrations. To guarantee transparency after doping, a large separation from the first to the second conduction band

Journal of Materials Chemistry C

(CBM to CBM+1) is necessary to prevent interband excitation of electrons. Finally, a highly disperse CB ensures a small carrier effective mass at the CBM. This generally arises from having a CB composed of metal-s-like orbitals allowing for high carrier mobilities.¹⁹

The TCO deposited in the largest quantity, with regard to area, is F or Sb doped SnO_2 , for use in a variety of applications such as low-emissivity windows in buildings, electrochromic mirrors and defrosting windows in supermarkets.²⁰ Undoped SnO_2 is itself a prototypical TCO, with a large fundamental band gap of $\sim 3.6 \,\mathrm{eV}$,²¹ up to 97% transparency in the visible spectrum and carrier densities approaching $10^{21} \,\mathrm{cm}^{-3}$.²² Importantly, as Sn is earthabundant (\sim 30–40 times more abundant than In in the Earth's crust²³), the raw materials needed for SnO_2 are less expensive than for ITO.²⁴ Manufacturing is also simplified due to the availability of chemical deposition methods, such as spray pyrolysis and atmospheric pressure chemical vapour deposition.^{25–28} Similar to other TCO materials, a debate exists as to whether intrinsic oxygen vacancies (V_O) and tin interstitials (Sn_i) play a role in conduction.^{29,30} The most recent studies, however, have indicated that they are deep donors or have restrictively high formation energies.^{31,32} Instead, hydrogen acting as an unintentional donor $(H_i \text{ or } H_O)$ has been identified both theoretically,^{31,33} and experimentally^{34,35} as a suitable defect to explain the conductivity seen in SnO_2 . Regardless, due to the propensity for native defects, hydrogen interstitials, and surface states to all be donor-like. King and Veal have argued that the charge neutrality level in n-type TCOs is likely to be above the CBM.³⁶ Thus, donor defect states remain energetically favourable even when the Fermi level appears inside the conduction band. In SnO_2 , due to the large gap between the Fermi level and the energy level of the first unoccupied states, any such defects do not cause vertical optical transitions in the visible range, enabling high carrier concentrations with little effect on transparency.²⁹

Comparison of the properties of In_2O_3 and SnO_2 reveals many similarities: both are direct wide band gap semiconductors, have a CBM+1 greater than 3.1 eV above the CBM, and have highly dispersed conduction bands.³⁹ The EA of In_2O_3 , however, is significantly larger than that of SnO_2 and, in fact, of all other TCOs (Fig. 1).⁴⁰ With the fundamental materials

Journal of Materials Chemistry C Accepted Manuscript

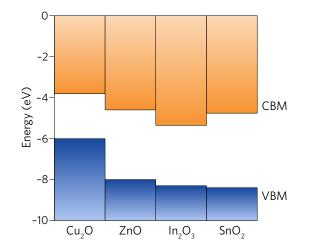


Figure 1: Valence and conduction band offsets between Cu_2O , ZnO, In_2O_3 and SnO_2 taken from recent experiments³⁷ and calculations.^{32,38} The vacuum level is set to 0 eV.

physical limits being approached in known TCO materials,⁴¹ the road to higher performance must occur through concomitant increase in carrier mobilities and carrier densities.¹⁹ The large band gap of SnO_2 , ~0.5 eV greater than is needed for transparency, provides scope to lower the CBM relative to the vacuum level whilst simultaneously decreasing the electron effective mass.

Band gap modulation in semiconductors can be achieved in a number of ways, including chemical doping,⁴² strain engineering,⁴³ and inducing lattice disorder.^{44,45} Band gap engineering in In_2O_3 was recently demonstrated by alloying with Tl_2O_3 .⁴⁶ As both compounds crystallise in the same structure, incorporation of Tl resulted in a monotonic decrease of the band gap without otherwise affecting the electronic structure. The desired properties of the material best suited for alloying with SnO_2 are therefore: i) a smaller band gap, ii) a highly dispersed conduction band, and iii) a compound that crystallises in the rutile crystal structure.

Of the group 14 oxides, PbO_2 is isostructural and isoelectronic to SnO_2 and therefore likely to allow for efficient alloying. Furthermore, it was recently identified as a narrow band gap semiconductor, with a conduction band dominated by low-lying Pb *s* states due to relativistic effects.⁴⁷ The electronic structure of the conduction band of PbO_2 is nearly

Journal of Materials Chemistry C

ideal for a TCO, with a low electron effective mass of $0.18 m_{\rm e}$ and a very large separation between the CBM and the CBM+1. The fundamental band gap, however, is too small for transparency when undoped. Oxygen substoichiometry^{48,49} and possibly adventitious hydrogen^{50–52} cause the Fermi level to sit far above the CBM of PbO₂, leading to high levels of conductivity. Furthermore, it has even been suggested that through tuning of the Fermi level position in the conduction band, PbO₂ could be transformed into a TCO itself.⁵³ Pb is also significantly more abundant and less expensive than Sn,⁵⁴ and as such PbO₂ was considered the ideal compound to incorporate into SnO₂.

In this Article we propose incorporation of Pb as an efficient method of modulating the band gap of SnO₂. Using hybrid density functional theory (DFT) we demonstrate that the fundamental band gap of $Sn_{1-x}Pb_xO_2$ ($0 \le x \le 0.125$) can be tuned from ~3.67 eV to 3.17 eV. The enthalpy of mixing is shown to be favourable at moderately high temperatures, suggesting the system can be achieved experimentally. Crucially, band gap modulation occurs primarily through lowering of the CBM relative to the vacuum level, thereby increasing the electron affinity. The ability to modulate the band gap – and consequently work function – has significant implications in the field of organic photovoltaics, in which the work function alignment of the cathode and hole injection layer is essential to form an Ohmic contact and increase the built-in potential of the interface.

Methodology

All our DFT calculations were performed using the Vienna *ab initio* Simulation Package (VASP),^{55–58} with interactions between the core (Sn:[Kr], Pb:[Xe], and O:[He]) and valence electrons described using the Projector Augmented Wave method.⁵⁹ Two different functionals were employed: PBEsol,⁶⁰ a version of the Generalised Gradient Approximation (GGA) PBE⁶¹ functional revised for solids and PBE0, a hybrid density functional proposed by Adamo and Barone.⁶² In the PBE0 approach, 25% exact Hartree-Fock (HF) exchange is combined with 75% exchange and the correlation energies from PBE.⁶¹ PBEsol is known

Journal of Materials Chemistry C Accepted Manuscript

to accurately predict lattice constants for solid state systems, while PBE0 reproduces the band gap and electronic structure of SnO_2 seen in experiment.^{21,63,64} PBE0 also replicates the recently confirmed semiconductor nature of PbO₂.⁴⁷

Both k-point sampling and the plane wave basis set were checked for convergence, with a cutoff of 450 eV and k-point grid of Γ -centred 4 × 4 × 6, for the 6 atom unit cells of SnO₂ and PbO₂, found to be sufficient. The structures were geometrically optimized and deemed to be converged when the forces on all the atoms totalled less than 10 meV Å⁻¹. Optical absorption spectra were determined using the optical transition matrix elements calculated within the transversal approximation.⁶⁵ This approach sums the absorption spectra over all direct valence to conduction band transitions and, as such, does not account for indirect and intraband absorptions.⁶⁶ Supercell calculations, due to shrinking of the Brillouin zone, result in folded band structures that can be difficult to interpret. To prevent this, primitive cell representations of supercell band structures were obtained using the band unfolding code BandUp,^{67,68} based on the methodolgy described by Popescu and Zunger.⁶⁹ Electron effective masses at the band edges were calculated according to:

$$\frac{1}{m^*} = \frac{1}{\hbar} \frac{\mathrm{d}^2 E}{\mathrm{d}k^2} \tag{1}$$

where m^* is the effective mass, \hbar is the reduced Planck constant, and $\frac{d^2 E}{dk^2}$ is the curvature of the band at the CBM.

In this work we investigate the thermodynamics of alloying and select the lowest energy alloy structures at particular compositions. Investigations into configuration effects in solid solutions are complicated by the large number of possible structures that can exist for a particular supercell. To avoid this problem we have followed the procedure implemented in the Site Occupancy Disorder (SOD) program developed by De Leeuw and co-workers.⁷⁰ Here, the complete configurational space for each supercell composition is generated, from which the subspace of symmetrically inequivalent configurations can be extracted. This method

Journal of Materials Chemistry C

is able to reduce the computational complexity by several orders of magnitude, making previously prohibitive problems tractable. The process of calculating the configurational averages and entropies has been explained in more detail elsewhere in the literature,^{71,72} but is based on the assumption that a Boltzmann-like probability can predict the extent of occurrence of a particular configuration. This takes into account both the energy, E_m , of the configuration and its degeneracy, Ω_m , i.e. how many times the configuration appears in the complete configurational space:

$$\tilde{P}_m = \frac{1}{Z}\Omega_m \exp(-E_m/k_B T) = \frac{1}{Z}\exp(-\tilde{E}_m/k_B T)$$
(2)

where m = 1, ..., M (*M* is the number of inequivalent configurations) and k_B is Boltzmann's constant. From this, it can be shown that the average of any observable quantity at each composition, *Q*, can be estimated from the values of the quantity at each configuration, Q_m , as:

$$Q = \sum_{m=1}^{M} \tilde{P}_m Q_m \tag{3}$$

Finally, the configurational free energy, G, can be obtained directly from the partition function as:

$$G = -kT\ln Z \tag{4}$$

Results and Discussion

SnO₂ and β -PbO₂ (mineral names, cassiterite and plattnerite) both crystallise in the rutile crystal structure, containing 6 atoms in a unit cell.⁷³ The cation is coordinated to six oxygen in a distorted octahedron (D_{4h} symmetry), with each oxygen coordinated to three cations by one short and two long bonds. The PBEsol calculated *a* and *c* lattice parameters for SnO₂ were 4.772 Å and 3.216 Å respectively. These are in close agreement (within 0.9%) with neutron diffraction experiments.^{74,75} In order to calculate the electronic properties of SnO₂, the structure was relaxed using PBE0, after which the electronic structure was calculated, again using PBE0. The fundamental band gap of SnO₂ was found to be $3.67 \,\mathrm{eV}$. This is very similar to the experimentally observed fundamental band gap of $3.59 \,\mathrm{eV}$.^{76–78} We note that this experimental measurement has not been performed in the traditional way (i.e. the ionisation potential – electron affinity, measured, for instance using inverse photoemission spectroscopy) but instead has been measured using two-photon spectroscopy and factors in the known exciton binding energy in SnO2 of 30 meV.^{79–81} The valence band maximum (VBM) and CBM both occur at the Γ point, resulting in a fundamental band gap that is direct. For PbO₂ the calculated lattice parameters were $4.994 \,\mathrm{\AA}$ and $3.416 \,\mathrm{\AA}$, for *a* and *c* respectively. These again closely matched experimental results (within $1.0 \,\%$).^{82,83} The semiconductor nature of PbO₂ was reproduced in the PBE0 calculated direct band gap of $0.64 \,\mathrm{eV}$, which again was calculated from the PBE0-relaxed structure. However, due to large carrier concentrations and the relative lack of optical measurements in the literature, the exact magnitude of the band gap is unknown.^{84,85}

To investigate the effects of alloying, we have considered the substitution of Sn by Pb in a $2 \times 2 \times 2$ (48 atom) supercell of SnO₂ containing 16 cation sites. Table 1 shows the total (N) and symmetrically inequivalent (M) number of configurations as a function of Pb concentration (Sn_{16-n}Pb_nO₃₂ where n = 0, 1, 2, ..., 16). The equilibrium geometries and energies of all inequivalent configurations were calculated using PBEsol as described above. An analysis of the results reveals that, for each composition, the difference in energy between the most and least stable configurations is very small, at most 16 meV per atom. As such, a disordered alloy is more likely to form rather than an ordered solid solution.

To study the stability of the alloys against that of the individual components, the enthalpies and free energies of mixing were calculated as a function of composition, across a range of temperatures, as:

$$\Delta H_{mix} = E(\operatorname{Sn}_{1-x}\operatorname{Pb}_{x}\operatorname{O}_{2}) - (1-x)E(\operatorname{SnO}_{2}) - xE(\operatorname{PbO}_{2})$$
(5)

N_{Pb}	x	N	M
0	0.000	1	1
1	0.062	16	1
2	0.125	120	6
3	0.188	560	13
4	0.250	$1,\!820$	41
5	0.312	4,368	65
6	0.375	8,008	120
7	0.438	$11,\!440$	145
8	0.500	$12,\!870$	180
9	0.562	$11,\!440$	145
10	0.625	8,008	120
11	0.688	4,368	65
12	0.750	$1,\!820$	41
13	0.812	560	13
14	0.875	120	6
15	0.938	16	1
16	1.000	1	1
Total		$65,\!535$	963

Table 1: Total number (N) of configurations with N_{Pb} substitutions and the number (M) of inequivalent configurations for $\operatorname{Sn}_{1-x}\operatorname{Pb}_x\operatorname{O}_2$.

and

$$\Delta G_{mix} = G(\operatorname{Sn}_{1-x}\operatorname{Pb}_{x}\operatorname{O}_{2}) - (1-x)E(\operatorname{SnO}_{2}) - xE(\operatorname{PbO}_{2})$$
(6)

respectively, where $E(\operatorname{Sn}_{1-x}\operatorname{Pb}_x\operatorname{O}_2)$ is the average energy calculated according to eqn (3) and $G(\operatorname{Sn}_{1-x}\operatorname{Pb}_x\operatorname{O}_2)$ is the configuration free energy of the composition calculated via eqn (4).

Figure 2a shows the results plotted as a function of composition. The enthalpy of mixing is small but positive, indicating that the mixing is a slightly exothermic process. The free energy of mixing turns negative at temperatures greater than 850 K (580 °C), for compositions where x = 0.062 and 0.125, indicating that the structures formed will be thermodynamically stable. The lines corresponding to 850 K and 1050 K contain two minima, one at Sn-rich and another at Pb-rich compositions, highlighting that any intermediate compositions would separate into two phases if kinetically allowed.^{86,87} At higher temperatures this thermodynamic

Journal of Materials Chemistry C Accepted Manuscri

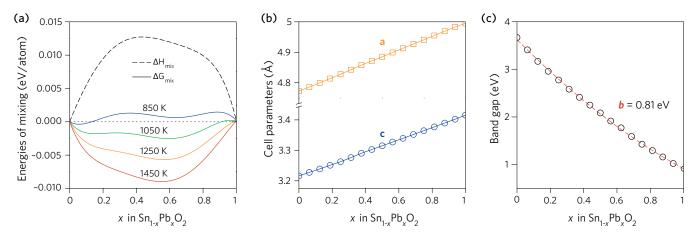


Figure 2: Trends across the full composition space of $\operatorname{Sn}_{1-x}\operatorname{Pb}_x\operatorname{O}_2$ for: (a) the enthalpy and free energy of mixing, (b) the unit cell lattice parameters, and (c) the direct fundamental band gaps (E_q^{dir}) .

miscibility gap disappears due to increasing contribution from the entropic term.

The dependence of the calculated lattice parameters on composition is shown in Figure 2b. Each point represents the average lattice constant across the entire configurational space for that composition, with the assumption of full disorder. This discounts any preference for ordering of the cations, however, as the difference in energy between configurations is small, the change in the average lattice parameters will be negligible. The lattice constants of the alloy display a linear increase with increasing Pb concentration, as expected due to the increase in atomic radius from Sn to Pb, and following Vegard's law.⁸⁸

In order to find the optimum doping levels, the band gap trend of the alloys was investigated. To calculate the electronic properties of almost 1000 structures accurately would have been prohibitively resource intensive. Instead, the lowest energy configurations at each composition were geometrically relaxed using the PBE0 functional, after which the electronic structures were calculated, again using PBE0. Figure 2c shows the band gaps of the lowest energy alloy structures at each composition. The alloy band gaps decrease monotonically with increasing Pb concentration, from $3.37 \,\text{eV}$ at x = 0.062 to $0.74 \,\text{eV}$ at x = 0.938. The decrease is not linear, indeed the band gap bowing parameter, defined from:

$$E_g(x) = (1 - x)E_g(\text{SnO}_2) + xE_g(\text{PbO}_2) - bx(1 - x)$$
(7)

shows a slight bowing of b = 0.81 eV, comparable with other ternary compounds.⁸⁹ This is in agreement with the band gap bowing parameter of 0.79 eV seen in experiment,⁹⁰ however, we note that whilst we provide the *fundamental* band gap bowing parameter, experimentally the *optical* band gap bowing parameter has been measured. The results predict a target region of ~6.25–12.5% Pb concentration, where the band gap is reduced but remains larger than the 3.1 eV needed to maintain transparency. As such, the lowest energy structures at these compositions (x = 0.062 and 0.125) were chosen for further analysis.

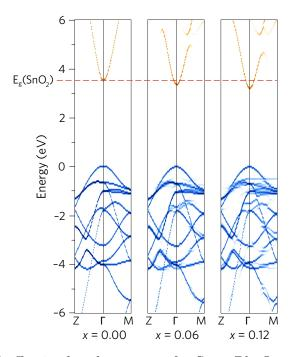


Figure 3: The calculated effective band structure for $\text{Sn}_{1-x}\text{Pb}_x\text{O}_2$ where x = 0.00, 0.06, and 0.12. The conduction bands are coloured orange whereas the valence bands are shown in blue, with the VBM is set to 0 eV in each case.

To see how alloying affects the band structure, we have calculated the "effective" primitive cell band structure using the PBE0 functional and BandUp code, as described above. Figure 3 shows a comparison between the band structures of undoped SnO_2 and the two doping concentrations, where the direct band gap (Z to Γ to M) is shown. The alloys have maintained the ideal electronic structure needed for an efficient TCO, with the band gap reduction immediately obvious. Furthermore, the dispersion at the band edges remains excellent, indicating high carrier mobilities. The calculated electron effective mass at the CBM decreases

Journal of Materials Chemistry C Accepted Manuscript

with Pb concentration, from $0.27 m_{\rm e}$ to $0.26 m_{\rm e}$, for ${\rm Sn}_{0.938}{\rm Pb}_{0.062}{\rm O}_2$ and ${\rm Sn}_{0.875}{\rm Pb}_{0.125}{\rm O}_2$ respectively. This is an improvement on undoped ${\rm SnO}_2$, which has a calculated effective mass of $0.28 m_{\rm e}$, in excellent agreement with experiment $(0.29 m_{\rm e})^{.91}$

A simple band alignment derived from an O 1s level is displayed in Figure 4.^{92–95} Band alignments relative to the band positions of SnO₂ provide useful informational about the nature of the band gap changes.^{96–99} It is clear that the reduction in band gap occurs overwhelming through lowering of the CBM relative to the vacuum level, in the case of Sn_{0.875}Pb_{0.125}O₂ by 0.592 eV, effectively increasing the EA. This is due to the relativistic contraction of the Pb 6s orbitals, which increases their stability and causes these states appear at lower energies relative to the vacuum level. This indicates that Pb doped SnO₂ should display an increased n-type dopability and, as such, could possess increased carrier concentrations when donor doped. Unexpectedly, the VBM also decreases slightly with increasing Pb concentration. Based on the increased Pb d - O 2p repulsion in PbO₂ relative to the Sn d - O 2p repulsion in SnO₂, the VBM of the alloys would generally have been expected to rise. It is possible that this is an artefact of the simplified alignment model, however, the large modulation of the CBM is to be expected.

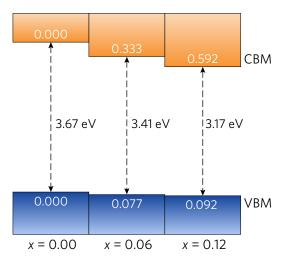


Figure 4: Band alignment for $\text{Sn}_{1-x}\text{Pb}_x\text{O}_2$, where x = 0.00, 0.06, and 0.12. All energies are given relative to a O 1s state.

Having established that Pb incorporation decreases the fundamental band gap of SnO_2 ,

it is instructive to investigate the effects of the alloying on optical properties. As the inversion symmetry of the lattice results in disallowed transitions at the Γ point, the optical band gaps (E_g^{opt}) of SnO₂ and PbO₂ are considerably widened relative to the fundamental band gaps.^{47,79,81,100} The optical absorption spectra for SnO₂, Sn_{0.938}Pb_{0.062}O₂ and Sn_{0.875}Pb_{0.125}O₂, calculated using PBE0 from the frequency dependent dielectric matrix, are presented in Figure 5. We can clearly see that incorporation of Pb does not affect the disallowed nature of the optical band gaps, as in all cases the optical band gaps are significantly larger than the fundamental band gaps, indicating that the Sn_{1-x}Pb_xO₂ alloys will retain high levels of optical transparency.

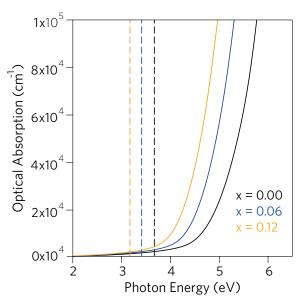


Figure 5: Calculated optical absorption spectra for $\text{Sn}_{1-x}\text{Pb}_x\text{O}_2$ where x = 0.00, 0.06, and 0.12. Full lines indicate optical absorption and dashed lines indicate fundamental band gap.

Conclusions

In this study we set out to tailor the band gap of SnO_2 in order to improve its performance as a transparent conducting oxide. Our approach was centred around reducing the band gap by decreasing the position of the conduction band minimum, thereby increasing the electron affinity and thus increasing the dopability.^{18,46} To be effective, the fundamental band gap of the improved SnO_2 material must be greater than 3.1 eV whilst no detrimental effects on the effective mass at the conduction band minimum should be seen, in the interest of retaining high electron mobilities.

Through alloying with isoelectronic and isostructural PbO₂, we have demonstrated that the band gaps of $Sn_{1-x}Pb_xO_2$ alloys can be tuned from 3.67 eV to 0.64 eV with increasing Pb content, arising from stabilization of the conduction band minimum relative to the vacuum level. We have found that $Sn_{0.875}Pb_{0.125}O_2$ displays a fundamental band gap that is just above 3.1 eV, possesses effective masses that are lower than for pure SnO_2 , and has an electron affinity 0.59 eV larger than SnO_2 . Furthermore, the optical transparency of this alloy remains extremely high. These properties should therefore, in principle, make SnO_2 :Pb a more efficient n-type transparent material and an ideal candidate for use in TCO applications.

Additionally, as lowering of the conduction band minimum results in an increase in the work function (provided the Fermi level remains near to the band edges), these results demonstrate the possibility of a single generic system, in which the work function can be finely tuned over a wide range, based only on single parameter. This poses significant advantages for organic solar cells, which require efficient alignment between the work functions of the cathode and hole injection layer in order to produce an Ohmic contact and maximise device efficiency. As such, we stress the pressing need for experimental verification of these results.

Acknowledgments

Discussions with J. Buckeridge are gratefully acknowledged. This work made use of the ARCHER UK National Supercomputing Service (http://www.archer.ac.uk), via our membership of the UK's HEC Materials Chemistry Consortium, which is funded by EPSRC (EP/L000202), the Iridis cluster, provided by the EPSRC funded Centre for Innovation (Grant codes EP/K000144/1 and EP/K000136/1) and the UCL Legion HPC Facility (Legion@UCL). AMG acknowledges Diamond Light Source for the co-sponsorship of a studentship.

References

- (1) Hogarth, C. Hall Constant of Cadmium Oxide. Nature 1951, 167, 521 522.
- (2) Lewis, B. G.; Paine, D. C. Applications and processing of transparent conducting oxides. Mrs Bulletin 2000, 25, 22–27.
- (3) Porch, A.; Morgan, D. V.; Perks, R. M.; Jones, M. O.; Edwards, P. P. Electromagnetic absorption in transparent conducting films. *Journal of Applied Physics* 2004, 95, 4734–4737.
- (4) Tiwari, A. N.; Khrypunov, G.; Kurdzesau, F.; Bätzner, D.; Romeo, A.; Zogg, H. CdTe solar cell in a novel configuration. *Progress in Photovoltaics* 2004, 12, 33–38.
- (5) Hamberg, I.; Granqvist, C. G. Evaporated Sn-doped In₂O₃ films: basic optical properties and applications to energy-efficient windows. *Journal of Applied Physics* 1986, 60, 123–160.
- (6) Granqvist, C.; Hultåker, A. Transparent and conducting ITO films: new developments and applications. *Thin Solid Films* **2002**, *411*, 1–5.
- (7) Van Oss, H. US Geological Survey, Mineral Commodity Summaries. 2014; http:// minerals.usgs.gov/minerals/pubs/commodity/indium/mcs-2014-indiu.pdf.
- (8) Burbano, M.; Scanlon, D. O.; Watson, G. W. Sources of conductivity and doping limits in CdO from hybrid density functional theory. *Journal of the American Chemical Society* 2011, 133, 15065–15072.
- (9) Minami, T.; Miyata, T. Present status and future prospects for development of non-or reduced-indium transparent conducting oxide thin films. *Thin Solid Films* **2008**, *517*, 1474–1477.

- Page 16 of 26
- (10) Sallis, S.; Scanlon, D.; Chae, S.; Quackenbush, N.; Fischer, D.; Woicik, J.; Guo, J.-H.; Cheong, S.; Piper, L. La-doped BaSnO₃ - Degenerate perovskite transparent conducting oxide: Evidence from synchrotron x-ray spectroscopy. *Applied Physics Letters* 2013, 103, 042105.
- (11) Minami, T. Transparent conducting oxide semiconductors for transparent electrodes. Semiconductor Science and Technology 2005, 20, S35.
- (12) Burstein, E. Anomalous optical absorption limit in InSb. *Physical Review* 1954, 93, 632.
- (13) Moss, T. The interpretation of the properties of indium antimonide. Proceedings of the Physical Society. Section B 1954, 67, 775.
- (14) Shanthi, S.; Subramanian, C.; Ramasamy, P. Investigations on the optical properties of undoped, fluorine doped and antimony doped tin oxide films. *Crystal Research and Technology* **1999**, *34*, 1037–1046.
- (15) Zhang, S.; Wei, S.; Zunger, A. A phenomenological model for systematization and prediction of doping limits in II–VI and I–III–VI₂ compounds. *Journal of Applied Physics* **1998**, *83*, 3192–3196.
- (16) Zhang, S.; Wei, S.-H.; Zunger, A. Overcoming doping bottlenecks in semiconductors and wide-gap materials. *Physica B: Condensed Matter* **1999**, *273*, 976–980.
- (17) Zhang, S. The microscopic origin of the doping limits in semiconductors and wide-gap materials and recent developments in overcoming these limits: a review. *Journal of Physics: Condensed Matter* **2002**, *14*, 881.
- (18) Walsh, A.; Buckeridge, J.; Catlow, C. R. A.; Jackson, A. J.; Keal, T. W.; Miskufova, M.; Sherwood, P.; Shevlin, S. A.; Watkins, M. B.; Woodley, S. M.; Sokol, A. A.

Limits to Doping of Wide Band Gap Semiconductors. *Chemistry of Materials* **2013**, 25, 2924–2926.

- (19) Edwards, P. P.; Porch, A.; Jones, M. O.; Morgan, D. V.; Perks, R. M. Basic materials physics of transparent conducting oxides. *Dalton Trans.* 2004, 2995–3002.
- (20) Fortunato, E.; Ginley, D.; Hosono, H.; Paine, D. C. Transparent conducting oxides for photovoltaics. *Mrs Bulletin* **2007**, *32*, 242–247.
- (21) Batzill, M.; Diebold, U. The surface and materials science of tin oxide. Progress in Surface Science 2005, 79, 47–154.
- (22) Sanon, G.; Rup, R.; Mansingh, A. Band-gap narrowing and band structure in degenerate tin oxide (SnO₂) films. *Physical Review B* **1991**, 44, 5672.
- (23) Hu, Z.; Gao, S. Upper crustal abundances of trace elements: a revision and update. Chemical Geology 2008, 253, 205–221.
- (24) Gordon, R. G. Criteria for choosing transparent conductors. MRS bulletin 2000, 25, 52–57.
- (25) Bagheri-Mohagheghi, M.-M.; Shokooh-Saremi, M. The influence of Al doping on the electrical, optical and structural properties of SnO₂ transparent conducting films deposited by the spray pyrolysis technique. *Journal of Physics D: Applied Physics* 2004, 37, 1248.
- (26) Omura, K.; Veluchamy, P.; Tsuji, M.; Nishio, T.; Murozono, M. A Pyrosol Technique to Deposit Highly Transparent, Low-Resistance SnO₂: F Thin Films from Dimethyltin Dichloride. *Journal of the Electrochemical Society* **1999**, *146*, 2113–2116.
- (27) Binions, R.; Carmalt, C. J.; Parkin, I. P. A comparison of the gas sensing properties of solid state metal oxide semiconductor gas sensors produced by atmospheric pressure

chemical vapour deposition and screen printing. *Measurement Science and Technology* **2007**, *18*, 190.

- (28) Noor, N.; Parkin, I. P. Enhanced transparent-conducting fluorine-doped tin oxide films formed by Aerosol-Assisted Chemical Vapour Deposition. *Journal of Materials Chemistry C* 2013, 1, 984–996.
- (29) Kılıç, Ç.; Zunger, A. Origins of coexistence of conductivity and transparency in SnO₂.
 Physical Review Letters 2002, *88*, 095501.
- (30) Scanlon, D. O. Defect engineering of BaSnO₃ for high-performance transparent conducting oxide applications. *Physical Review B* 2013, 87, 161201.
- (31) Singh, A. K.; Janotti, A.; Scheffler, M.; Van de Walle, C. G. Sources of electrical conductivity in SnO₂. *Physical review letters* **2008**, *101*, 055502.
- (32) Scanlon, D. O.; Watson, G. W. On the possibility of p-type SnO₂. Journal of Materials Chemistry 2012, 22, 25236–25245.
- (33) Xiong, K.; Robertson, J.; Clark, S. Behavior of hydrogen in wide band gap oxides. Journal of Applied Physics 2007, 102, 083710.
- (34) King, P.; Lichti, R.; Celebi, Y.; Gil, J.; Vilão, R.; Alberto, H.; Duarte, J. P.; Payne, D.; Egdell, R.; McKenzie, I. Shallow donor state of hydrogen in In₂O₃ and SnO₂: Implications for conductivity in transparent conducting oxides. *Physical Review B* 2009, 80, 081201.
- (35) Oo, W. H.; Tabatabaei, S.; McCluskey, M.; Varley, J.; Janotti, A.; Van de Walle, C. Hydrogen donors in SnO₂ studied by infrared spectroscopy and first-principles calculations. *Physical Review B* **2010**, *82*, 193201.
- (36) King, P. D. C.; Veal, T. D. Conductivity in transparent oxide semiconductors. Journal of Physics: Condensed Matter 2011, 23, 334214.

- (37) Kramm, B.; Laufer, A.; Reppin, D.; Kronenberger, A.; Hering, P.; Polity, A.; Meyer, B. K. The band alignment of Cu₂O/ZnO and Cu₂O/GaN heterostructures. *Applied Physics Letters* 2012, 100, 094102.
- (38) Höffling, B.; Schleife, A.; Rödl, C.; Bechstedt, F. Band discontinuities at Si-TCO interfaces from quasiparticle calculations: Comparison of two alignment approaches. *Physical Review B* 2012, *85*, 035305.
- (39) Walsh, A.; Scanlon, D. O. Polymorphism of indium oxide: materials physics of orthorhombic In₂O₃. *Physical Review B* 2013, 88, 161201.
- (40) Klein, A.; Körber, C.; Wachau, A.; Säuberlich, F.; Gassenbauer, Y.; Harvey, S. P.; Proffit, D. E.; Mason, T. O. Transparent conducting oxides for photovoltaics: manipulation of Fermi level, work function and energy band alignment. *Materials* 2010, *3*, 4892–4914.
- (41) Bellingham, J.; Phillips, W.; Adkins, C. Intrinsic performance limits in transparent conducting oxides. *Journal of Materials Science Letters* 1992, 11, 263–265.
- (42) Harunsani, M. H.; Oropeza, F. E.; Palgrave, R. G.; Egdell, R. G. Electronic and Structural Properties of Sn_xTi_{1-x}O₂ (0.0 ≤ x ≤ 0.1) Solid Solutions. *Chemistry of Materials* 2010, 22, 1551–1558.
- (43) Zhou, W.; Liu, Y.; Yang, Y.; Wu, P. Band gap engineering of SnO₂ by epitaxial strain: experimental and theoretical investigations. *The Journal of Physical Chemistry* C 2014, 118, 6448–6453.
- (44) Scanlon, D. O.; Walsh, A. Bandgap engineering of ZnSnP₂ for high-efficiency solar cells. *Applied Physics Letters* 2012, 100, 251911.
- (45) Feldberg, N.; Aldous, J.; Linhart, W.; Phillips, L.; Durose, K.; Stampe, P.;

Kennedy, R.; Scanlon, D.; Vardar, G.; Field III, R. Growth, disorder, and physical properties of ZnSnN₂. *Applied Physics Letters* **2013**, *103*, 042109.

- (46) Scanlon, D. O.; Regoutz, A.; Egdell, R. G.; Morgan, D. J.; Watson, G. W. Band gap engineering of In₂O₃ by alloying with Tl₂O₃. Applied Physics Letters **2013**, 103, 2011–2015.
- (47) Scanlon, D. O.; Kehoe, A. B.; Watson, G. W.; Jones, M. O.; David, W. I.; Payne, D. J.; Egdell, R. G.; Edwards, P. P.; Walsh, A. Nature of the band gap and origin of the conductivity of PbO₂ revealed by theory and experiment. *Physical Review Letters* 2011, 107, 246402.
- (48) Walsh, A.; Da Silva, J. L.; Wei, S.-H. Origins of band-gap renormalization in degenerately doped semiconductors. *Physical Review B* 2008, 78, 075211.
- (49) Moseley, P.; Hutchison, J.; Bourke, M. The Defect Structure of Lead Dioxide. Journal of The Electrochemical Society 1982, 129, 876–880.
- (50) Mindt, W. Electrical properties of electrodeposited PbO₂ films. Journal of the Electrochemical Society 1969, 116, 1076–1080.
- (51) Rüetschi, P. Influence of crystal structure and interparticle contact on the capacity of PbO₂ electrodes. *Journal of The Electrochemical Society* 1992, 139, 1347–1351.
- (52) Moseley, P.; Hutchison, J.; Wright, C.; Bourke, M.; Hill, R.; Rainey, V. Inelastic neutron scattering and transmission electron microscope studies of lead dioxide. *Journal* of the Electrochemical Society 1983, 130, 829–834.
- (53) Walsh, A.; Kehoe, A. B.; Temple, D. J.; Watson, G. W.; Scanlon, D. O. PbO₂: from semi-metal to transparent conducting oxide by defect chemistry control. *Chem. Commun.* 2013, 49, 448–450.

- (54) Taylor, S. Abundance of chemical elements in the continental crust: a new table. Geochimica et Cosmochimica Acta 1964, 28, 1273–1285.
- (55) Kresse, G.; Hafner, J. Ab initio molecular dynamics for liquid metals. Physical Review B 1993, 47, 558–561.
- (56) Kresse, G.; Hafner, J. Ab initio molecular-dynamics simulation of the liquid-metal amorphous-semiconductor transition in germanium. *Physical Review B* 1994, 49, 14251–14269.
- (57) Kresse, G.; Furthmüller, J. Efficient iterative schemes for ab initio total-energy calculations using a plane-wave basis set. *Physical Review B* 1996, 54, 11169–11186.
- (58) Kresse, G.; Furthmüller, J. Efficiency of ab initio total energy calculations for metals and semiconductors using a plane wave basis set. *Computational Materials Science* **1996**, *6*, 15.
- (59) Kresse, G.; Joubert, D. From ultrasoft pseudopotentials to the projector augmentedwave method. *Physical Review B* **1999**, *59*, 1758.
- (60) Perdew, J. P.; Ruzsinszky, A.; Csonka, G. I.; Vydrov, O. A.; Scuseria, G. E.; Constantin, L. A.; Zhou, X.; Burke, K. Restoring the density-gradient expansion for exchange in solids and surfaces. *Physical Review Letters* **2008**, *100*, 136406.
- (61) Perdew, J.; Burke, K.; Ernzerhof, M. Generalized Gradient Approximation Made Simple. *Physical Review Letters* **1996**, 77, 3865–3868.
- (62) Adamo, C.; Barone, V. Toward reliable density functional methods without adjustable parameters: The PBE0 model. *The Journal of Chemical Physics* 1999, *110*, 6158.
- (63) Agoston, P.; Albe, K.; Nieminen, R. M.; Puska, M. J. Intrinsic *n*-type behavior in transparent conducting oxides: A comparative hybrid-functional study of In₂O₃, SnO₂, and ZnO. *Physical review letters* **2009**, *103*, 245501.

- (64) Farahani, S. V.; Veal, T. D.; Mudd, J. J.; Scanlon, D.; Watson, G.; Bierwagen, O.;
 White, M.; Speck, J. S.; McConville, C. F. Valence-band density of states and surface electron accumulation in epitaxial SnO₂ films. *Physical Review B* 2014, 90, 155413.
- (65) Gajdoš, M.; Hummer, K.; Kresse, G.; Furthmüller, J.; Bechstedt, F. Linear optical properties in the projector-augmented wave methodology. *Physical Review B* 2006, 73, 045112.
- (66) Adolph, B.; Furthmüller, J.; Bechstedt, F. Optical properties of semiconductors using projector-augmented waves. *Physical Review B* 2001, 63, 125108.
- (67) Medeiros, P. V.; Stafström, S.; Björk, J. Effects of extrinsic and intrinsic perturbations on the electronic structure of graphene: Retaining an effective primitive cell band structure by band unfolding. *Physical Review B* 2014, *89*, 041407.
- (68) Medeiros, P. V.; Tsirkin, S. S.; Stafström, S.; Björk, J. Unfolding spinor wave functions and expectation values of general operators: Introducing the unfolding-density operator. *Physical Review B* **2015**, *91*, 041116.
- (69) Popescu, V.; Zunger, A. Extracting E versus \vec{k} effective band structure from supercell calculations on alloys and impurities. *Physical Review B* **2012**, *85*, 085201.
- (70) Grau-Crespo, R.; Hamad, S.; Catlow, C.; De Leeuw, N. Symmetry-adapted configurational modelling of fractional site occupancy in solids. *Journal of Physics: Condensed Matter* 2007, 19, 256201.
- (71) Todorov, I.; Allan, N.; Lavrentiev, M. Y.; Freeman, C.; Mohn, C.; Purton, J. Simulation of mineral solid solutions at zero and high pressure using lattice statics, lattice dynamics and Monte Carlo methods. *Journal of Physics: Condensed Matter* 2004, 16, 2751.

Journal of Materials Chemistry C

- (72) Benny, S.; Grau-Crespo, R.; de Leeuw, N. H. A theoretical investigation of α -Fe₂ O₃-Cr₂O₃ solid solutions. *Physical Chemistry Chemical Physics* **2009**, *11*, 808–815.
- (73) Baur, W. H.; Khan, A. A. Rutile-type compounds. IV. SiO₂, GeO₂ and a comparison with other rutile-type structures. Acta Crystallographica Section B: Structural Crystallography and Crystal Chemistry 1971, 27, 2133–2139.
- (74) Yamanaka, T.; Kurashima, R.; Mimaki, J. X-ray diffraction study of bond character of rutile-type SiO₂, GeO₂ and SnO₂. Zeitschrift für Kristallographie International journal for structural, physical, and chemical aspects of crystalline materials 2000, 215, 424.
- (75) Haines, J.; Leger, J. X-ray diffraction study of the phase transitions and structural evolution of tin dioxide at high pressure: Relationships between structure types and implications for other rutile-type dioxides. *Physical Review B* **1997**, *55*, 11144.
- (76) Reimann, K.; Steube, M. Experimental determination of the electronic band structure of SnO₂. Solid State Communications **1998**, 105, 649–652.
- (77) Fröhlich, D.; Kenklies, R.; Helbig, R. Band-Gap Assignment in SnO₂ by Two-Photon Spectroscopy. *Physical Review Letters* **1978**, *41*, 1750.
- (78) Feneberg, M.; Lidig, C.; Lange, K.; Goldhahn, R.; Neumann, M. D.; Esser, N.; Bierwagen, O.; White, M. E.; Tsai, M. Y.; Speck, J. S. Ordinary and extraordinary dielectric functions of rutile SnO₂ up to 20 eV. *Applied Physics Letters* **2014**, *104*, 231106.
- (79) Nagasawa, M.; Shionoya, S. Exciton structure in optical absorption of SnO₂ crystals.
 Physics Letters 1966, 22, 409–410.
- (80) Agekyan, V. Spectroscopic Properties of Semiconductor Crystals with Direct Forbidden Energy Gap. physica status solidi (a) 1977, 43, 11–42.
- (81) Schleife, A.; Varley, J.; Fuchs, F.; Rödl, C.; Bechstedt, F.; Rinke, P.; Janotti, A.;

Van de Walle, C. Tin dioxide from first principles: Quasiparticle electronic states and optical properties. *Physical Review B* **2011**, *83*, 035116.

- (82) Harada, H.; Sasa, Y.; Uda, M. Crystal data for β-PbO₂. Journal of Applied Crystallography 1981, 14, 141–142.
- (83) Taylor, D. Thermal expansion data. II: Binary oxides with the fluorite and rutile structures, MO₂, and the antifluorite structure, M₂O. Transactions and journal of the British Ceramic Society 1984, 83, 32–37.
- (84) Pohl, J. P.; Schlechtriemen, G. L. Concentration, mobility and thermodynamic behaviour of the quasi-free electrons in lead dioxide. *Journal of Applied Electrochemistry* 1984, 14, 521–531.
- (85) Payne, D. J.; Egdell, R. G.; Hao, W.; Foord, J. S.; Walsh, A.; Watson, G. W. Why is lead dioxide metallic? *Chemical Physics Letters* 2005, 411, 181–185.
- (86) Ho, I.-h.; Stringfellow, G. Solid phase immiscibility in GaInN. Applied Physics Letters 1996, 69, 2701–2703.
- (87) Chen, S.; Walsh, A.; Yang, J.-H.; Gong, X.; Sun, L.; Yang, P.-X.; Chu, J.-H.; Wei, S.-H. Compositional dependence of structural and electronic properties of Cu₂ZnSn(S,Se)₄ alloys for thin film solar cells. *Physical Review B* 2011, *83*, 125201.
- (88) Vegard, L. Die konstitution der mischkristalle und die raumfüllung der atome. Zeitschrift für Physik A Hadrons and Nuclei 1921, 5, 17–26.
- (89) Phillips, J. Bonds and bands in semiconductors; Elsevier, 2012.
- (90) Czapla, A.; Jachimowski, M.; Kusior, E.; Szczyrbowski, J. Optical properties of Pb_xSn_{1-x}O₂ Films. *physica status solidi (a)* 1978, 45, 537–542.
- (91) Button, K. J.; Fonstad, C. G.; Dreybrodt, W. Determination of the electron masses in stannic oxide by submillimeter cyclotron resonance. *Physical Review B* 1971, 4, 4539.

- (92) Scanlon, D. O.; Godinho, K. G.; Morgan, B. J.; Watson, G. W. Understanding Conductivity Anomalies in CuI-Based Delafossite Transparent Conducting Oxides: Theoretical Insights. J. Chem. Phys. 2010, 132, 024707.
- (93) Wei, S.-H.; Zunger, A. Calculated Natural Band Offsets of All II–VI and III–V Semiconductors: Chemical Trends and the Role of Cation d Orbitals. *Appl. Phys. Lett.* 2011, 72, 1998.
- (94) Toroker, M. C.; Carter, E. A. Transition Metal Oxide Alloys as Potential Solar Energy Conversion Materials. J. Mater. Chem. A 2013, 1, 2474–2484.
- (95) Tan, C.-K.; Tansu, N. First-Principle Natural Band Alignment of GaN/Dilute-As GaNAs Alloy. AIP Advances 2015, 5, 017129.
- (96) others, et al. Band Alignment of Rutile and Anatase TiO₂. Nat. Mater. 2013, 12, 798–801.
- (97) Wu, Y.; Chan, M.; Ceder, G. Prediction of Semiconductor Band Edge Positions in Aqueous Environments from First Principles. *Phys. Rev. B* 2011, *83*, 235301.
- (98) Toroker, M. C.; Kanan, D. K.; Alidoust, N.; Isseroff, L. Y.; Liao, P.; Carter, E. A. First Principles Scheme to Evaluate Band Edge Positions in Potential Transition Metal Oxide Photocatalysts and Photoelectrodes. *Phys. Chem. Chem. Phys.* 2011, 13, 16644–16654.
- (99) Huang, W. L. Electronic Structures and Optical Properties of BiOX (X= F, Cl, Br, I) Via DFT Calculations. J. Comput. Chem. 2009, 30, 1882–1891.
- (100) Nagasawa, M.; Shionoya, S. Temperature dependence of the fundamental optical absorption edge in stannic oxide. *Journal of the Physical Society of Japan* 1971, 30, 1118–1123.

Abstract Graphic

f(🛣)