
Accepted Manuscript



This is an *Accepted Manuscript*, which has been through the Royal Society of Chemistry peer review process and has been accepted for publication.

Accepted Manuscripts are published online shortly after acceptance, before technical editing, formatting and proof reading. Using this free service, authors can make their results available to the community, in citable form, before we publish the edited article. We will replace this Accepted Manuscript with the edited and formatted Advance Article as soon as it is available.

You can find more information about *Accepted Manuscripts* in the **Information for Authors**.

Please note that technical editing may introduce minor changes to the text and/or graphics, which may alter content. The journal's standard <u>Terms & Conditions</u> and the <u>Ethical guidelines</u> still apply. In no event shall the Royal Society of Chemistry be held responsible for any errors or omissions in this *Accepted Manuscript* or any consequences arising from the use of any information it contains.

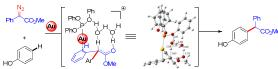




EDGE ARTICLE

Graphic abstract

Ligand-induced two-water-assisted [1,3]-H shi



The origin of unique gold-catalyzed C-H functionalization of phenols with diazo compounds was disclosed by combined computational and experimental study.

EDGE ARTICLE

Origins of Unique Gold-Catalysed Chemo- and Site-Selective C-H Functionalization of Phenols with Diazo Compounds

Yuan Liu, abt Zhunzhun Yu, at John Zenghui Zhang, Lu Liu, a Fei Xia, and Junliang Zhang a

In past decade, gold revealed more and more unique properties in carbene chemistry. It was disclosed by our recent communication (*J. Am. Chem. Soc.* **2014**, *136*, 6904.) that the gold carbenes have an unprecedented chemo- and site-selectivity and ligand effect toward the functionalization of C-H bond of phenols. In this full article, we report a comprehensively combined theoretical and experimental study on the mechanism of the insertion of gold carbenes into the C-H and O-H bonds in phenol. It significantly revealed that the ligands have an important effect on the C-H insertion and the reaction proceed through a pathway involving the formation of enolate-like intermediate. Moreover, two water molecules serving as a proton shuttle is believed to be the key issue for achieving the chemoselective C-H functionalization, which is strongly supported by the DFT calculations and control experiments. It is the first time to give a clear explanation about the prominent catalysis of gold carbenes toward C-H functionalization based on the theoretical and experimental

Received 00th January 20xx, Accepted 00th January 20xx

DOI: 10.1039/x0xx00000x

www.rsc.org/

Introduction

Phenols are not only frequently found in natural products and pharmaceutics, but also powerful versatile platforms in organic synthesis. Thus, the catalytic functionalization of phenols in a chemo- and site-selective manner is the most encompassing issue in organic chemistry.² In this context, the transition-metalpromoted decomposition of diazo compounds to generate metal carbenes has broad applications³ in the direct site-selective functionalizations of phenols. In most cases, the O-H insertion takes place catalysed by a series of transition-metal catalysts such as copper, palladium, iron, and rhodium complexes. In contrast, very recently, we and Shi independently found an unprecedented C(sp²)-H bond functionalization of phenols with α -diazoesters, furnishing para-substituted phenols Pro-c8 via para C-H functionalization rather than the O-H insertion product Pro-o8. Meanwhile, the chemoselectivity is heavily dependent on the nature of ligand of gold catalyst⁶ (Table 1). Although Nakamura and Pérez etc.⁷ have theoretically studied the mechanism on the C(sp³)-H insertion with carbene as well as Shi and co-workers^{5b} analysed the electronic structures of gold carbenes by using the Density Functional Theory (DFT) calculations, no comprehensive mechanistic insight on the

study.

Table 1. Various conditions.

1 2 Pro-c8 Pro-o8

1	2		Pro-c8	Pro-o8	
entry	Catalyst (5 mol%)	Time	Pro-c8 ^a	Pro-o8 ^a	
1 ^b	Cu(OTf) ₂	5 min	0	11	
2 ^b	Cu(OTf)·toluene	5 min	0	9	
3 ^b	$[Pd(CH_3CN)_2Cl_2]$	12 h	0	33	
4	Fe(OTf) ₂	12 h	NR		
5 ^c	FeCl ₂	12 h	0	0	
6 ^b	[Rh ₂ (OAc) ₄]	5 min	0	36	
7	Ph ₃ PAuSbF ₆	5 min	33	45	
8	(PhO)₃PAuSbF ₆	5 min	82	0	

 $^{^{}a}$ NMR yield. b Then conversion of $\bf 1$ is 100% and the major product is dimer of $\bf 1$. c Trace amount of dimer from $\bf 1$ was detected.

compounds, experimental procedures and theoretical studies on mechanisms. For ESI and crystallographic data in CIF or other electronic format see DOI: 10.1039/x0xx00000x

overall pathways of aromatic C(sp²)-H insertion with carbene has been provided so far. To further understand the origin of this unique behaviour of gold carbene⁸ in site selective C-H functionalization of phenol, we decided to carry out DFT calculations and experimental study to gain insights on the mechanism. Herein, we present a combined computational and experimental study to elucidate the origin of ligand effect on the chemoselectivity. Furthermore, the trace amount of water in the reaction mixture serving as a proton shuttle is proposed to be the key to give rise to the product **Pro-c8** of C-H insertion, which is supported by our current DFT calculations and control experiments.

^a Shanghai Key Laboratory of Green Chemistry and Chemical Processes, School of Chemistry and Molecular Engineering, East China Normal University, 3663 N. Zhongshan Road, Shanghai 200062, China, E-mail: Iliu@chem.ecnu.edu.cn; fxia@chem.ecnu.edu.cn: ilzhana@chem.ecnu.edu.cn

b. State Key Laboratory of Precision Spectroscopy, Institute of Theoretical and Computational Science & NYU-ECNU Center for Computational Chemistry at NYU Shanghai, 3663 Zhongshan Road North, Shanghai 200062, China.
† Electronic Supplementary Information (ESI) available: Data for new

 $[\]ddagger \mbox{These}$ authors contributed equally to this work

tet¹³ ther to other to other

Chemical Science

EDGE ARTICLE

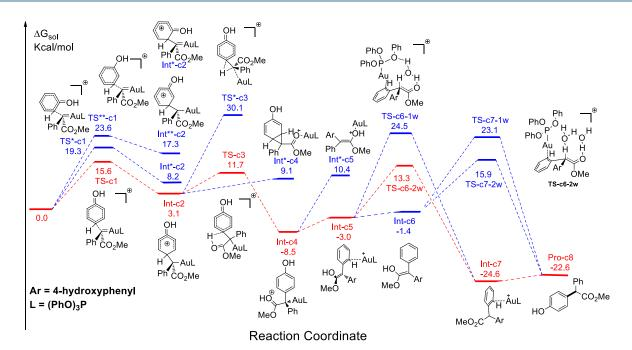


Figure 1. The calculated free energy profiles ΔG and the corresponding structures of intermediates and transition states along different possible C-H insertion pathways catalyzed by $(PhO)_3PAuSbF_6$. The reasonable pathways are shown in red and other possible pathways are in blue. All values of free energies are relative to the reactants of gold carbene and phenol and in the units of kcal/mol.

In the previous work on rhodium catalysed intramolecular aromatic C(sp²)-H insertion reactions, Padwa and Doyle assumed that the reactions were triggered by the electrophilic addition of the metallocarbene intermediate to the aromatic ring, then followed by a [1,2]-H migration step. Nevertheless, the reaction mechanisms for the prominent activity of gold carbenes toward C-H bonds still remain elusive. On the other hand, despite Yu and coworkers ¹⁰ have performed the mechanistic study of copper- and rhodium-catalysed O-H insertion of water with carbene using DFT calculations, the mechanism of gold-catalyzed O-H insertion has not yet been explored so far. In principle, there are three pivotal questions unsolved in this transformation: (1) Is the mechanism on the C(sp²)-H insertion with gold carbenes as same as that of other metals such as rhodium? (2) What is the origin of ligand effect on the chemoselectivity? (3) Besides on the ligand, any other factors affect the chemoselectivity?

Computational Methods

All the DFT calculations were carried out in the Gaussian 09 software package. The geometric structure of intermediates and transition states were optimized and located by using the M06 functional, since the M06 functional has been demonstrated to generate accurate results for the organometallics especially in the

description of noncovalent interactions. The Lanl2dz basis set13 combined with the relativistic effective core potential for the inner electrons and double zeta basis for covalent electrons was used to describe the heavy elements Au and P, and the 6-31G* basis set¹ was used to describe the nonmetallic elements C, N, O and H. The frequency analyses were also performed based on the structures obtained in the gas phase to confirm that the intermediates are local minimum and the transition states have only one imaginary frequency. The intrinsic reaction coordinate (IRC) calculations¹⁵ were performed to make sure that the crucial transition states connect the correct reactants and products. The solvent effect of CH₂Cl₂ was evaluated with the single point calculations using the integral equation formalism model (IEFPCM)¹⁶ with the dielectric constant ε = 8.93 based on the structures in gas phase. All discussed energy values of intermediates and transition states throughout this paper are the Gibbs free energies in the units of kcal/mol that were calculated at the temperature 298 K, including the corrections of solvation free energies from the IEFPCM model. The 3D images of calculated structures were plotted using GaussView. 17 More structural details of intermediates and transition states can be found in the Supporting Information.

Results and discussion

nemical Science A

Journal Name COMMUNICATION

On the pathway of C-H functionalization catalysed by $(PhO)_3PAuSbF_6$. It has been widely accepted that the metal catalysts could catalyse the diazo compounds to release N_2 and form reactive Au-carbenes, which were regarded as the precursors responsible for the C-H bonds insertions. Sane To account for the generation of crucial precursors preceding C-H insertion, we calculated the reaction pathways of α -diazoesters and metal catalysts AuL (L=(PhO) $_3P$ and Ph $_3P$) in solution (Figure S1 of Supporting Information). The calculated free energy profiles indicate that the generation of Au-carbene species is quite facile and drastically exothermic, with the low barriers of 6.5 and 11.4 kcal/mol respectively. Therefore, the gold carbenes and phenol are regarded as the reactants for the subsequent C-H bond insertion reactions and the sum of their free energies is set as the benchmark, with the value of 0.0 kcal/mol.

Figure 1 displays the calculated free energy profiles for the C(sp²)-H functionalization of phenol with gold carbene with the (PhO)₃P as the ligand, where the structural details of intermediates and transition states are provided in Supporting Information. The previous theoretical investigations on the C(sp³)-H insertions of rhodium, copper or silver carbenes, performed by Nakamura and Pérez, indicate that the first step of reactions involve the formation of σ -bond complexes of carbenes and the C(sp³)-H bond. Recently, Pérez and coworkers suggested that the mechanism of aromatic C(sp²)-H bond insertion might be entirely different from that of aliphatic C(sp³)-H bond insertion. 8c In our DFT calculations, a transition state TS-c1 with a barrier 15.6 kcal/mol is located for the addition of gold carbene at para-position of phenol. The TS-c1 represents the transition state of direct C(sp²)-C(sp²) coupling of phenol and gold carbene, leading to the final para-C-H insertion product Int-c2. Accordingly, the addition of carbene at the ortho site of phenols gives rise to an intermediate Int*-c2 with higher energy (8.2 kcal/mol vs Int-c2's 3.1 kcal/mol) via the transition state TS*-c1 with 19.3 kcal/mol. It is not surprising to find that the metaposition of phenol is the most unfavourable site for the addition with gold carbene, which needs an activation energy barrier up to

23.6 kcal/mol. Such high activation barriers of **TS*-c1** and **TS**-c1** prevent the carbenes from adding at the *ortho*- and *meta*-positions of phenol. The current DFT results are consistent with our experimental observations that the addition at the *para*-sites of substituted phenols was the predominant even with bulky steric hindrance (*i.e.*3, 5-dimethyl phenol). ^{5a} According to the previous calculations, ¹⁰ the intermediate **Int-c2** may be isomerize to the enolate via the mechanism of [1,3]-metal migration and yield a stable intermediate. However, it is found that such a stable

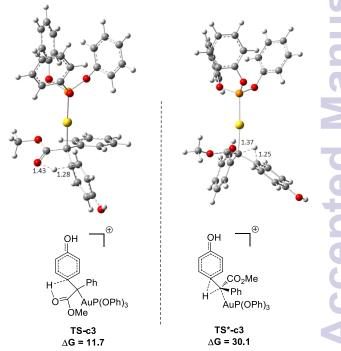


Figure 2. Optimized structures of transition states **TS-c3** and **TS*-c3** corresponding to Figure 1. The distances are in the units of angstroms and the values of free energies ΔG are in kcal/mol.

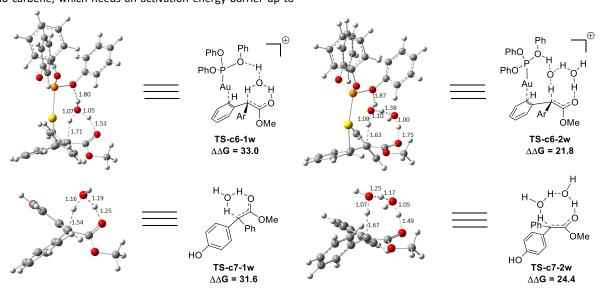


Figure 3. The structures of TS-c6-1w, TS-c6-2w, TS-c7-1w and TS-c7-2w in the pathways of C-H functionalization of phenol catalysed by $(PhO)_3PAuSbF_6$. The values of free energy barriers $\Delta\Delta G$ are in kcal/mol.

EDGE ARTICLE

intermediate hardly exists after the [1,3]-Au migration in Int-c2, since a kind of cyclopropanation product of Büchner reaction is obtained, as shown by Int*-c4. 18 Meanwhile, this process of [1,3]-Au migration seems to be unfavorable in energetics, with the endothermicity of 9.1 kcal/mol to give Int*-c4. Additionally, in order to examine whether the commonly accepted mechanism of direct [1,2]-H shift is feasible, we located the transition state TS*-c3 with the corresponding structure displayed in Figure 2. Our calculated results imply that TS*-c3 has a considerable barrier of 30.1 kcal/mol, which could definitely rule out the mechanism of direct [1,2]-H shift in Int-c2. During the course of optimization, we happened to hypothesize that the carbonyl oxygen atom may intend to directly abstract the proton at the original para-site of phenol via a fivemembered transition state TS-c3 in Figure 2, to generate Int-c4. This process is quite facile according to the current calculations, merely with a small barrier 8.6 kcal/mol. Also, the Int-c4 is more stable than Int*-c4 by 17.6 kcal/mol. Subsequently, the intermediate Int-c4 undergoes an unexpected isomerization to the enol Int-c5 through a [1,3]-migration of the metal complex (PhO)₃PAu⁺ to the phenyl ring rather than Int*-c5.

Two possible pathways might exist between the enol Int-c5 and the final product Pro-c8. One is the gold-associated pathway, where the proton transfers through TS-c6-1w or TS-c6-2w to yield the intermediate Int-c7. Then, the metal complex (PhO)₃PAu⁺ dissociates from Int-c7 to yield Pro-c8. The other is the gold-free pathway, where the catalyst (PhO)₃PAu⁺ firstly dissociates from Intc5 to yield the gold-free Int-c6 and then proton transfer occurs via TS-c7-1w or TS-c7-2w to yield Pro-c8. As far as the two pathways are concerned, the key question is how the proton transfers from the hydroxyl to the final carbon in enol? In this work, we propose that the water in solvent plays a crucial role in undertaking the remote proton shuttle. Based on this proposal, we located the onewater assisted transition states TS-c6-1w and TS-c7-1w, as well as the two-water assisted transition states TS-c6-2w and TS-c7-2w along the reaction pathways, with the corresponding activation energy barriers of elementary steps displayed in Figure 3. The DFT results indicate that TS-c6-1w and TS-c7-1w involving one water molecule has higher energy barriers than that two-water assisted TS-c6-2w and TS-c7-2w. Figure 3 shows that the carboxyl group in TS-c6-1w and TS-c7-1w has to distort from the planar structures to form the hydrogen bonds with H₂O, but they still remain planar in TS-c6-2w and TS-c7-2w. The structural distortion in TS-c6-1w and TS-c7-1w might be the reason why they are in the high energy states. Interestingly, it is found that the oxygen atoms in the metal ligand (PhO)₃P form hydrogen bonding interactions with the shuttle waters in TS-c6-2w, whereas it doesn't exist in another located transition state TS*-c6-2w (Figure S2 in Supporting Information). The calculated distance between the oxygen and hydrogen atom in **TS-c6-2w** of Figure 3 are 1.87 Å and its energy is 2.2 kcal/mol lower than that of **TS*-c6-2w**, indicating a possible stabilization effect of the metal complex (PhO)₃PAu⁺ for the water chain in **TS-c6-2w**.

Scheme 1. Control experiments.

Control experiments were carried out in our lab (Scheme 1) to demonstrate the proposed mechanisms of gold carbene insertion into the C-H bond of phenol. When 1 equivalent of D₂O was added into the reaction system, and product Pro-o8 was deuterated with the percentage of 22% (eq. 1). The relative low deuterium ratio might be attributed to the existence of trace amount of H₂O¹⁹ that could also undertake the function of proton transfer. Additionally, it is well known that the hydrogen in the OH group of phenol could readily exchange with the deuterium in D2O, which leads to the increased H₂O or DOH in solution. If a great number of H₂O participate in the process of proton shuttle, the ratio of deuterated product Pro-o8 will definitely decrease. We also considered the possibility whether the phenols can serve as the proton shuttle However, the calculated energy barrier between the transition state structure TS-c6-2p (Supporting Information) and Int-c5 for the [1,3]-H shift is highly up to 36.1 kcal/mol, which implies it hardly occurs. The eq. 2 manifests that the direct proton exchange of Pro-o8 with D₂O is impossible under the reaction conditions. More importantly, the eq.3 demonstrates that the reaction of 1 and deuterated phenol 2-5d gives rise to the product Pro-o8 without deuterium, which support the direct [1,2]-H shift⁹ (TS*-c3) indeed does not occur in this case. The control experiments demonstrate that this kind of C-H bond insertion reactions governed by gold-carbene follows a novel mechanism involving water assisting process, rather than the previous commonly proposed direct [1,2]-H shift. 5,8a,8c, 9

EDGE ARTICLE

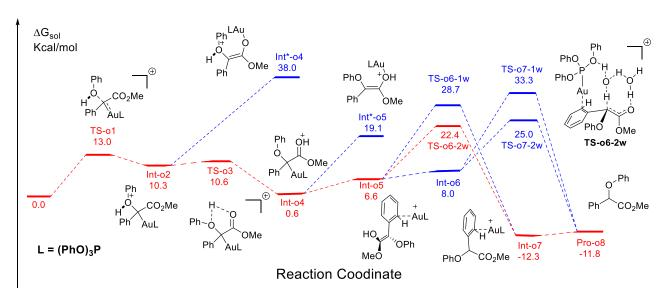


Figure 4. The calculated free energy profiles ΔG and corresponding structures of intermediates and transition states along different possible O-H insertion pathways catalyzed by $(PhO)_3PAuSbF_6$. The reasonable pathway is shown in red and other possible pathways are in blue. All values of free energies are relative to the reactants of gold carbene and phenol and in the units of kcal/mol

Proposed pathway of O-H insertion catalysed by (PhO)₃PAuSbF₆.

We next turn to address the question why the O-H insertion of phenol does not occur with the (PhO)₃PAuSbF₆ as the catalyst. In Figure 4, the calculated results show that an oxonium ylide ²⁰ Int-o2 formed through the TS-o1 with a modest barrier. In the case of O-H bond insertion, a possible migration of complex LAu⁺ to the carbonyl group in Int-o2 is also taken into account, but the resulted structure Int*-o4 is quite high in energy. The oxonium ylide Int-o2 tends to isomerize to the more stable Int-o4 via the TS-o3. The migration of gold catalyst to the phenyl group in Int-o4 leads to the isomer Int-o5. It should note that Int*-o5 is quite unstable in energetics, where the gold complex attaches to the oxygen atom in the hydroxyl group. Similar to the mechanism of C-H insertion in Figure 1, the rearrangements of Int-o5 to Pro-o8 pass through the gold-associated or gold-free pathways via the specific waterassisted transition states. We also locate the two-water assisted transition states TS-o6-2w for the gold-associated pathway and TSo7-2w for the gold-free pathway, respectively (Figure 5). The activation barrier of TS-o6-2w (15.8 kcal/mol) is relatively lower that of TS-o7-2w (18.4 kcal/mol), indicate that the transformation of Int-o5 to Pro-o8 favours the gold-associated pathway via the TSo6-2w rather than TS-o7-2w.

Rationale of the Chemoselectivity. Compared these two competitive reaction pathways in Figure 1 and Figure 4, it reveals that both two rearrangements from **Int-c5** or **Int-o5** to the final products are the rate-determining steps in the overall pathways, with the almost same total barriers of 21.8 kcal/mol. Nevertheless,

the DFT calculations reveal that the thermal stability of intermediate of C-H insertion remarkably differs from that of O-H

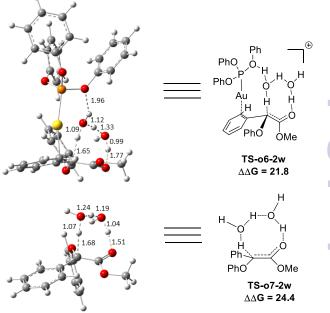


Figure 5. The structures of **TS-o6-2w** and **TS-o7-2w** in the proposed O-H functionalization of phenols catalysed by $(PhO)_3PAuSbF_6$. The distances are in the units of angstroms and the values of free energy barriers $\Delta\Delta G$ are in kcal/mol.

COMMUNICATION Journal Name

insertion. For example, the intermediate Int-c4 is more stable than Int-o4 by 9.1 kcal/mol, with the exothermic energy 8.5 kcal/mol. As for the final products, the energy of Pro-c8 is 10.8 kcal/mol lower than the O-H insertion product Pro-o8. Besides, the endothermicity of TS-c6-2w is 13.3 kcal/mol, whereas the corresponding energy of TS-o6-2w is up to 22.4 kcal/mol relative to the sum of reactants. Such a large endothermicity of TS-o6-2w means that it is more difficult to pass through it to reach the product though the collision in solution. The calculated reaction pathways in Figure 1 and Figure 4 reveal that the stability of intermediates plays an important role in chemoselectivity and account for the unique chemoselectivity toward the C(sp²)-H insertion.

In order to further understand the chemoselectivity, the reactions of phenol with α -phenyldiazoester catalysed by (PhO)₃PAuSbF₆ at different temperatures were also carried out. The ratios of Pro-c8: Pro-o8 decreased from >20:1 to 2.5:1 along with lowering the reaction temperature from rt to -40 °C (Figure 6; For details, see Supporting Information). These results indicated that the C-H functionalization process was more favored at high temperature than low temperature. According to the free energy showed in Figure 1 and Figure 4, Int-c4 and Int-o4 should be the key intermediates for C-H functionalization and O-H insertion. As shown in Figure 6, Int-c4 was more stable via higher barrier whilst Int-o4 was more unstable via lower barrier. That is, the formation of Int-c4 was the process of thermodynamic control, leading to the C-H functionalization. In contrast, the generation of Int-o4 underwent kinetic control, leading to the O-H insertion. The control experiments at different temperatures and DFT calculations are in excellent consistency.

Two competitive pathways catalyzed by $Ph_3PAuSbF_6$. Additionally, the mechanisms of C-H and O-H insertions of phenol catalyzed by $Ph_3PAuSbF_6$ are also shown in Figure 6, with the corresponding barriers listed in Table 2. One hand, compared to the

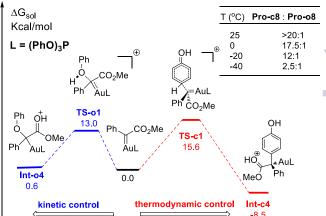


Figure 6. The reaction temperature on the chemoselectivity and the competitive pathways for the formation of two key intermediates. All values of free energies are relative to the reactants of gold carbene and phenol and in the units of kcal/mol.

corresponding pathways in Figure 1 and Figure 4, we found that the ligand Ph₃P has a remarkable electronic effect on the change of dynamics barriers of electrophilic addition to intermediates Int-o12 and Int-c12. For the C-H insertion, the addition barrier via TS-c9 was enhanced to be 18.2 kcal/mol, with 2.6 kcal/mol higher than that of TS-c1. In contrast, the barrier of O-H insertion via TS-o9 lowers from 13.0 to 11.8 kcal/mol. It is no doubt that the change of the barriers of addition is disadvantageous to the C-H insertion but advantageous to O-H insertion. On the other hand, the calculated barrier of hydrogen transfer via TS-o15-2w in O-H insertion is 18.0 kcal/mol, relatively lower than the barrier of 22.0 kcal/mol C-H insertion. Therefore, the reaction of C-H insertion shown in Figure 6 is significantly slowed down in comparison to the case catalysed by

Figure 7. The competitive pathways of C-H and O-H insertion catalyzed by Ph₃PAuSbF₆. The two reasonable pathways are shown in red and other possible pathways in blue. All values of free energies are relative to the reactants of gold carbenes and phenol and in the units o kcal/mol.

EDGE ARTICLE

(PhO)₃PAuSbF₆ in Figure 1. Products of C-H insertions are still more stable than the counterparts of O-H insertion in thermodynamics according to the current DFT calculations. Considering both the dynamic and thermodynamic effects, the calculated pathways could account for the low chemoselectivity for **Pro-c8** and **Pro-o8** catalysed by Ph₃PAuSbF₆ that has been observed in our experiments.

Table 2. The calculated free energetic spans $\Delta\Delta G$ of hydrogen transfer through transition states (TSs) assisted by one water and two water molecules in Figure 6. The values of $\Delta\Delta G$ are in the units of kcal/mol.

TSs	TS-c14-2w	TS-c15-2w	TS-o14-2w	TS-o15-2w
ΔΔG	24.1	22.0	20.5	18.0

Conclusions

In summary, the origin of unique chemoselectivity of C-H bond functionalization of phenol with diazo compounds catalyzed by (PhO)₃PAuSbF₆ is due to its high thermodynamic stability of intermediates and products, as well as the modest energy barrier of the rate-determining step. It is the first time to propose that the reactions of gold carbenes with phenol pass through the specific pathways involving the formation of stable enol. The hydrogen transfers in the rearrangements from enol to final products follow a novel reaction pathway with the two water molecules serving as a proton shuttle rather than the previous commonly proposed direct [1,2]-H shift. The DFT calculations also reveal that the oxygen atoms in the ligand (PhO)₃P play an important role in stabilizing the transition states of hydrogen transfer. The observed ligand effects of metal complexes on the reaction pathways are well rationalized based on the results of present DFT calculations. The novel mechanistic insights delineated above will refine the model of gold catalyst in carbene chemistry and contribute to the future development of this field as well as the rational designing in chemoand site-selective organic transformation.

Acknowledgements

Financial support by the 973 Program (2011CB808600), Shanghai Pujiang Program (14PJ1403100), National Natural Science Foundation of China (21572065, 21433004, 21473056, 21425205), Changjiang Scholars and Innovative Research Team in University (PCSIRT) are greatly appreciated. We acknowledge the support of the NYU-ECNU Center for Computational Chemistry at NYU Shanghai.

Notes and references

- 1 Synthetic and Natural Phenols, ed. J. H. P. Tyman, Elsevier, 1996.
- 2 For recent highlights, see: (a) D.-G. Yu, F. de Azambuja and F. Glorius, Angew. Chem. Int. Ed., 2014, 53, 7710; (b) P. MacLellan, Nat. Chem., 2014, 6, 375; For selected examples, see: (c) R. B. Bedford, S. J. Coles, M. B. Hursthouse and M. E. Limmert, Angew. Chem. Int. Ed., 2003, 42, 112; (d) R. B. Bedford and M. E. Limmert, J. Org. Chem., 2003, 68, 8669; (e) J. Luo, S. Preciado and I. Larrosa, J. Am. Chem. Soc., 2014, 136, 4109; (f) R. Zhu, J. Wei and Z.-J. Shi, Chem. Sci., 2013, 4 3706; (g) Z. Huang, L. Jin, Y. Feng, P. Peng, H. Yi and A. Lei, Angew. Chem. Int. Ed., 2013, 52, 7151; (h) Z. Wu, F. Luo, S. Chen, Z. Li, H. Xiang and X. Zhou, Chem. Commun., 2013, 49, 7653; (i) H.-X. Dai, G. Li, X.-G. Zhang, A. F. Stepan and J.-Q. Yu, J. Am. Chem. Soc., 2013, 135, 7567; (j) A. Seoane, N. Casanova, N. Quiñones, J. L. Mascareñas and M. Gulías, J. Am Chem. Soc., 2014, 136, 834; (k) Y. E. Lee, T. Cao, C. Torruellas and M. C. Kozlowski, J. Am. Chem. Soc., 2014, 136, 6782; (I) C. S. Sevov and J. F. Hartwig, J. Am. Chem. Soc., 2013, 135, 9303; (m) K. V. N. Esguerra, Y. Fall, L. Petitjean and J.-P. Lumb, J. Am. Chem. Soc., 2014, 136, 7662; (n) Y. Kuninobu, T. Matsuki and K. Takai, J. Am. Chem. Soc., 2009, 131, 9914; (o) C.-L. Ciana, R. J. Phipps, J. R. Brandt, F.-M. Meyer and M. J. Gaunt, Angew. Chem. Int. Ed., 2011, 50, 458.
- For selected reviews, see: (a) Modern Catalytic Methods for Organic Synthesis with Diazo Compounds: From Cyclopropanes to Ylides, ed. M. P. Doyle, M. A. McKervey and T. Ye, Wiley-VCH, New York, 1998; (b) M. P. Doyle, R. Duffy, M. Ratnikov and L. Zhou, Chem. Rev., 2010, 110, 704; (c) H. M. L. Davies and Y.-J. Lian, Acc. Chem. Res., 2012, 45, 923; (d) H. M. L. Davies and D. Morton, Chem. Soc. Rev., 2011, 40, 1857; (e) M. M. Díaz-Requejo and P. J. Pérez, Chem. Rev., 2008, 108, 3379; (f) Z. Liu and J. Wang, J. Org. Chem., 2013, 78, 10024.
- For reviews, see: (a) D. Gillingham and N. Fei, Chem. Soc. Rev., 2013, 42, 4918; (b) X. Guo and W. Hu, Acc. Chem. Res. 2013, 46, 2427; (c) S.-F. Zhu and Q.-L. Zhou, Acc. Chem. Res., 2012, 45, 1365; (d) D. J. Miller and C. J. Moody, Tetrahedron, 1995, **51**, 10811. For selected examples, see: (e) P. Yates, J Am. Chem. Soc., 1952, 74, 5376; (f) Z. Zhu and J. H. Espenson, J. Am. Chem. Soc., 1996, 118, 9901; (g) Z. Qu, W. Shi and J. Wang, J. Org. Chem., 2004, 69, 217; (h) Z. Zhang, Y. Liu, L. Ling, Y. Li, Y. Dong, M. Gong, X. Zhao, Y. Zhang and J. Wang, J. Am. Chem. Soc., 2011, 133, 4330; (i) J. R. Sosa, A. A. Tudjarian and T. G. Minehan, Org. Lett., 2008, 10, 5091; (j) K. J. Kilpin, U. S. D. Paul, A.-L. Lee and J. D. Crowley, Chem. Commun., 2011, 47, 328; (k) R. A. Maurya, C. P. Park, J. H. Lee and D.-P. Kim, Angew. Chem. Int. Ed., 2011, 50, 5952; (I) T. Osako, D. Panichakul and Y. Uozumi, Org. Lett., 2012, 14, 194; (m) K. B. S. Magar and Y. R. Lee, Org. Lett., 2013, 15, 4288. For asymmetric version, see: (n) T. C. Maier and G. C. Fu, J. Am. Chem. Soc., 2006, 128, 4594; (o) C. Chen, S.-F. Zhu, B. Liu, L.-X. Wang and Q.-L. Zhou, J. Am. Chem. Soc., 2007, 129, 12616; (p) X.-L. Xie, S.-F. Zhu, J.-X. Guo, Y. Cai and Q.-L. Zhou, Angew. Chem. Int. Ed., 2014, 53, 2978.
- 5 (a) Z. Yu, B. Ma, M. Chen, H.-H. Wu, L. Liu and J. Zhang, J. Am. Chem. Soc., 2014, 136, 6904; (b) Y. Xi, Y. Su, Z. Yu, B. Dong, E.

COMMUNICATION

- J. McClain, Y. Lan and X. Shi, *Angew. Chem. Int. Ed.*, 2014, **53**, 9817
- 6 For selected recent accounts and general reviews, see: (a) A. Corma, A. Leyva-Perez and M. J. Sabater, Chem. Rev., 2011, 111, 1657; (b) C. Aubert, L. Fensterbank, P. Garcia, M. Malacria and A. Simonneau, Chem. Rev., 2011, 111, 1954; (c) N. Krause and C. Winter, Chem. Rev., 2011, 111, 1994; (d) M. Bandini, Chem. Soc. Rev., 2011, 40, 1358; (e) B.-L. Lu, L. Dai and M. Shi, Chem. Soc. Rev., 2012, 41, 3318; (f) D. Garayalde and C. Nevado, ACS Catal., 2012, 2, 1462; g) Y.-W. Sun, Q. Xu and M. Shi, Beilstein J. Org. Chem., 2013, 9, 2224; (h) F. López and J. L. Mascareñas, Beilstein J. Org. Chem., 2013, 9, 2250; (i) G. Cera and M. Bandini, Isr. J. Chem., 2013, 53, 848; (j) W. Yang and A. S. K. Hashmi, Chem. Soc. Rev., 2014, 43, 2941; (k) F. López and Mascareñas, J. Chem. Soc. Rev., 2014, 43, 2904; (I) C. Obradors and A. M. Echavarren, Acc. Chem. Res., 2014, 47, 902; (m) A. S. K. Hashmi, Acc. Chem. Res., 2014, 47, 864; (n) L. Zhang, Acc. Chem. Res., 2014, 47, 877; (o) F. López and J. L. Mascareñas, Beilstein J. Org. Chem., 2011, 7, 1075; (p) D. Qian and J. Zhang, Chem. Rec. 2014, 14, 280; (q) D. Qian and J. Zhang, Chem. Soc. Rev. 2015, 44, 677.
- 7 (a) E. Nakamura, N. Yoshikai and M. Yamanaka, J. Am. Chem. Soc., 2002, 124, 7181; (b) A. A. C. Braga, F. Maseras, J. Urbano, A. Caballero, M. M. Díaz-Requejo and P. J. Pérez, Organometallics, 2006, 25, 5292.
- For gold-catalyzed carbene transfer from diazo compounds, see: (a) M. R. Fructos, T. R. Belderrain, P. de Frémont, N. M. Scott, S. P. Nolan, M. M. Díaz-Requejo and P. J. Pérez, Angew. Chem. Int. Ed., 2005, 44, 5284; (b) M. R. Fructos, P. de Frémont, S. P. Nolan, M. M. Díaz-Requejo and P. J. Pérez, Organometallics, 2006, 25, 2237; (c) I. Rivilla, B. P. Gomez-Emeterio, M. R. Fructos, M. M. Díaz-Requejo and P. J. Pérez, Organometallics, 2011, 30, 2855; (d) E. López, G. Lonzi and L. A. López, Organometallics, 2014, 33, 5924; (e) J. Barluenga, G. Lonzi, M. Tomás and L. A. López, Chem. Eur. J., 2013, 19, 1573; (f) J. F. Briones and H. M. L. Davies, J. Am. Chem. Soc., 2012, 134, 11916; (g) J. F. Briones and H. M. L. Davies, J. Am. Chem. Soc., 2013, 135, 13314; (h) Z.-Y. Cao, X. Wang, C. Tan, X.-L. Zhao, J. Zhou and K. Ding, J. Am. Chem. Soc., 2013, 135, 8197; (i) V. V. Pagar, A. M. Jadhav and R. S. Liu, J. Am. Chem. Soc., 2011, 133, 20728; (j) A. M. Jadhav, V. V. Pagar and R.-S. Liu, Angew. Chem. Int. Ed., 2012, 51, 11809; (k) S. K. Pawar, C.-D. Wang, S. Bhunia, A. M. Jadhav and R.-S. Liu, Angew. Chem. Int. Ed., 2013, 52, 7559; (I) D. Zhang, G. Xu, D. Ding, C. Zhu, J. Li and J. Sun, Angew. Chem. Int. Ed., 2014, 53, 11070; (m) G. Xu, C. Zhu, W. Gu, J. Li and J. Sun, Angew. Chem. Int. Ed., 2015, 54, 883; (n) Y. Zhou, B. G. Trewyn, R. J. Angelici and L. K. Woo, J. Am. Chem. Soc., 2009, 131, 11734; (o) G.

- Lonzi and L. A. López, *Adv. Synth. Catal.*, 2013, **355**, 1948; (p) A. Prieto, M. R. Fructos, M. M. Díaz-Requejo, P. J. Pérez, P. Pérez-Galán, N. Delpont and A. M. Echavarren, *Tetrahedron*, 2009, **65**, 1790.
- A. Padwa, D. J. Austin A. T. Price, M. A. Semones, M. P. Doyle, M. N. Protopopova, W. R. Winchester and A. Tran, J. Am. Chem. Soc., 1993, 115, 8669.
- 10 Y. Liang, H. Zhou and Z.-X. Yu, J. Am. Chem. Soc., 2009, 131, 17783.
- 11 M. J. Frisch, G. W. Trucks, H. B. Schlegel, G. E. Scuseria, M. A. Robb, J. R. Cheeseman, G. Scalmani, V. Barone, B. Mennucci, G. A. Petersson, H. Nakatsuji, M. Caricato, X. Li, H. P. Hratchian, A. F. Izmaylov, J. Bloino, G. Zheng, J. L. Sonnenberg, M. Hada, M. Ehara, K. Toyota, R. Fukuda, J. Hasegawa, M. Ishida, T. Nakajima, Y. Honda, O. Kitao, H. Nakai, T. Vreven, J. A. Montgomery, Jr., J. E. Peralta, F. Ogliaro, M. Bearpark, J. J. Heyd, E. Brothers, K. N. Kudin, V. N. Staroverov, R. Kobayashi, J. Normand, K. Raghavachari, A. Rendell, J. C. Burant, S. S. Iyengar, J. Tomasi, M. Cossi, N. Rega, J. M. Millam, M. Klene, J. E. Knox, J. B. Cross, V. Bakker, C. Adamo, J. Jaramillo, R. Gomperts, R. E. Stratmann, O Yazyev, A. J. Austin, R. Cammi, C. Pomelli, J. W. Ochterski, R. L. Martin, K. Morokuma, V. G. Zakrzewski, G. A. Voth, P. Salvador, J. J. Dannenberg, S. Dapprich, A. D. Daniels, Ö. Farkas, J. B. Foresman, J. V. Ortiz, J. Cioslowski and D. J. Fox, Gaussian 09, Revision B.01; Gaussian, Inc.: Wallingford CT, 2009.
- 12 (a) Y. Zhao and D. G. Truhlar, Theor. Chem. Acc., 2008, 120, 215; (b) Y. Zhao and D. G. Truhlar, Acc. Chem. Rec., 2008, 41, 157.
- (a) P. J. Hay and W. R. Wadt J. Chem. Phys., 1985, 82, 299;
 (b) W. R. Wadt and P. J. Hay, J. Chem. Phys., 1985, 82, 284.
- 14 V. A. Rassolov, M. A. Ratner, J. A. Pople, P. C. Redfern and L. A. Curtiss, *J. Chem. Phys.*, 2001, 22, 976.
- 15 K. Fukui, Acc. Chem. Res., 1981, 14, 363.
- 16 G. Scalmani and M. J. Frisch, J. Chem. Phys., 2010, 132, 114110.
- 17 R. Dennington, T. Keithm and J. Millam, *GaussView*, Version 5, Semichem Inc.: Shawnee Mission, KS, 2009.
- 18 In order to rule out the pathway via Büchner reaction, more control experiments were also carried out in our lab. Please see section 3 in supporting information for more details.
- 19 Y. Xia, Y. Liang, Y. Chen, M. Wang, L. Jiao, F. Huang, S. Liu, Y. Li and Z.-X. Yu, J. Am. Chem. Soc., 2007, 129, 3470.
- 20 For a nice experiment example of O-H insertion via oxonium ylide, see: X. Zhang, H. Huang, X. Guo, X. Guan, L. Yang and W. Hu, *Angew. Chem. Int. Ed.*, 2008, **47**, 6647.