
# Chemical Science

Accepted Manuscript



This is an *Accepted Manuscript*, which has been through the Royal Society of Chemistry peer review process and has been accepted for publication.

Accepted Manuscripts are published online shortly after acceptance, before technical editing, formatting and proof reading. Using this free service, authors can make their results available to the community, in citable form, before we publish the edited article. We will replace this Accepted Manuscript with the edited and formatted Advance Article as soon as it is available.

You can find more information about *Accepted Manuscripts* in the **Information for Authors**.

Please note that technical editing may introduce minor changes to the text and/or graphics, which may alter content. The journal's standard <u>Terms & Conditions</u> and the <u>Ethical guidelines</u> still apply. In no event shall the Royal Society of Chemistry be held responsible for any errors or omissions in this *Accepted Manuscript* or any consequences arising from the use of any information it contains.



## **Journal Name**

# **ARTICLE**

# Cascade Reactions of Nitrogen-Substituted Isocyanates: A New Tool in Heterocyclic Chemistry

Received 00th January 20xx, Accepted 00th January 20xx

DOI: 10.1039/x0xx00000x

www.rsc.org/

Jean-François Vincent-Rocan, Ryan A. Ivanovich, Christian Clavette, Kyle Leckett, Julien Bejjani, André M. Beauchemin\*

In contrast to normal *C*-substituted isocyanates, nitrogen-substituted isocyanates (*N*-isocyanates) are rare. Their high reactivity and amphotheric / ambident nature has prevented the scientific community from exploiting their synthetic potential. Recently, we have developed an *in situ* formation approach using a reversible equilibrium, which allows controlled generation and reactivity of *N*-isocyanates and prevents the dimerization that is typically observed with these intermediates. This blocked (masked) *N*-isocyanate approach enables the use of various *N*-isocyanate precursors to assemble heterocycles possessing the N-N-C=O motif, which is often found in agrochemicals and pharmaceuticals. Cascade reactions for the rapid assembly of several valuable 5- and 6-membered heterocycles are reported, including aminohydantoins, acyl-pyrazoles, acyl-phthalazinones and azauracils. Over 100 different compounds were synthesized using amino-, imino- and amido-substituted *N*-isocyanates, demonstrating their potential as powerful intermediates in heterocyclic synthesis. Their reactivity also enables access to unprecedented bicyclic derivatives and to substitution patterns of azauracils that are difficult to access using known methods, illustrating that controlled reactivity of *N*-isocyanates provides new disconnections, and a new tool to assemble complex N-N-C=O containing motifs.

#### Introduction

Since their discovery in 1848 by Wurtz, isocyanates have received significant attention from the synthetic community. Isocyanates are important bulk and fine chemicals and are used industrially in coatings, paints, foams, adhesives, elastomers, and as building blocks for pharmaceuticals and agrochemicals. Over 4,000 isocyanates are also commercially available. Perhaps most notably, isocyanates are used to form polyurethanes. In 2011, 14 million tons of polyurethanes were produced, corresponding to ca. 5% of the global polymer market. Consequently, it is difficult to downplay the industrial importance of isocyanates.

The high reactivity of isocyanates is essential to many industrial processes but their promiscuous nature can be problematic. Therefore, for a variety of applications the use of isocyanate precursors is enabling. Classical rearrangement reactions such as the Curtius, Schmidt, Lossen and Hoffman rearrangements are commonly used to form isocyanates in situ. In contrast, blocked (masked) isocyanates are simple precursors releasing isocyanates through a chemical equilibrium. Such blocked isocyanates — typically generated

Centre for Catalysis Research and Innovation, Department of Chemistry and Biomolecular Sciences, University of Ottawa. 10 Marie-Curie, Ottawa, ON, K1N 6N5, Canada.

Electronic Supplementary Information (ESI) available: Complete experimental procedures, characterization data, and NMR spectra. See DOI: 10.1039/x0xx00000x

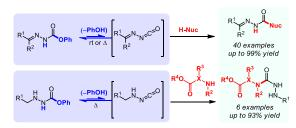
from an isocyanate and a blocking group (e.g. phenol, t-BuOH, caprolactam, 3,5-dimethylpyrazole and methyl ethyl ketoxime)<sup>2</sup> — allow the release of isocyanates upon heating or using catalysis, which can be fine-tuned for use in a selected application. Blocked-isocyanates allow process engineering, and have thus been extensively studied<sup>2</sup> for two main reasons: 1) The slow release of isocyanates at different temperatures is a useful way of controlling isocyanate concentration and reactivity, which can ultimately minimize side reactions and lead to products with different properties; 2) Isocyanates are known to have acute toxicity, which can lead to worker sensitization upon exposure. Therefore, blocking groups have been carefully investigated and various oxygen, nitrogen and even carbon-based blocking groups have emerged with reactivity suited to their intended uses or their mode of activation (e.g. thermolysis, base, acid, and metal catalyzed formation).

Isocyanates attached to heteroatoms are also known, but are less developed and used than normal C-substituted isocyanates. <sup>4</sup> Nitrogen-substituted isocyanates (N-isocyanates) are a class of heterocumulene possessing comparable synthetic potential to C-substituted isocyanates. However, despite the early discovery of N-isocyanates, <sup>4a,b</sup> the synthetic potential of these reactive intermediates remains virtually untapped. Their scarcity in the literature is likely a consequence of their amphoteric nature, <sup>3</sup> as both a nucleophilic nitrogen atom and an electrophilic isocyanate are present on the same molecule. They share the same connectivity as  $\alpha$ -amino aldehydes, and these amphoteric

molecules are also notoriously difficult to handle. Importantly, the amphotericity of N-isocyanates results in difficult syntheses and a propensity for these intermediates to homodimerize or oligomerize, even at temperatures as low as  $-40~{\rm ^{\circ}C.^{4aaa}}$ 

Much of the early work studied the formation of Nisocyanates, and only explored their reactivity. <sup>4</sup> The formation of these intermediates was performed through a Curtius rearrangement of carbamoyl azides, 4c,d,e,x ring opening induced  $\begin{tabular}{ll} \hline formation & $^{4h,z,bb,cc,gg,ll,mm,pp,rr}$ or by thermolysis of hydrazide \\ \hline \end{tabular}$ derivatives. 4a,b,h,kk,qq,ww,xx Most studies only described their solvolysis but more complex cycloaddition reactions 4cc,dd,gg,ll,nn and intramolecular cyclizations 4c,d,x,rr were also reported. Recently, Maier<sup>4qq</sup> and Wentrup<sup>4ddd</sup> have observed and studied the reactivity of N-isocyanates under UV photolysis conditions. Despite this pioneering work, the reaction conditions required to form these amphoteric intermediates, and their propensity to dimerize, severely limited their synthetic applications. To date, only a few reactions are reported using N-isocyanates or their blocked derivatives. After an extensive literature search, we only found 57 publications either forming, studying, using or suggesting the formation of N-isocyanates and Nisothiocyanates.<sup>4</sup> This number is probably underestimated as some reported reactivity could likely be attributed to Nisocyanate intermediates. In contrast, there are over 100,000 publications and patents on C-isocyanates, and over 7,000 on blocked C-isocyanates. The difference between the synthetic uses of C-isocyanates vs. N-isocyanates is inherently proportional, and highlights the need for a convenient procedure to form N-isocyanates and control their reactivity. Recently we have developed several blocked N-isocyanate precursors as part of our efforts on intra- and intermolecular alkene aminocarbonylation reactions (Eqs 1-2). These reactions involve N-isocyanates as key intermediates in a reaction sequence allowing the transformation of alkenes into valuable  $\beta$ -aminocarbonyl motifs. This work required the development of practical reagents: the use of hydrazide and hydrazone derivatives as N-isocyanate precursors emerged as a practical and general approach for these reactions. Most importantly, it allowed the desired concerted [3+2] alkene cycloaddition to occur in high yield, with little N-isocyanate dimerization or decomposition (especially in the presence of excess alkene).<sup>5</sup> In addition, the reactivity observed is well aligned with the blocked C-isocyanate literature: 1) They appear to follow similar deblocking temperature trends; 2) Base catalysis is also possible; 3) Observations support a reversible equilibrium favoring the hydrazide and hydrazone starting materials.

In parallel to this aminocarbonylation work, we noticed the paucity of simpler reactions of N-isocyanates, for example with alcohols, amines, and thiols as nucleophiles. This encouraged us to investigate the generation and reactivity of N-isocyanate precursors with simple nucleophiles. Gratifyingly, the proceeded efficiently substitution reactions under stoichiometric conditions using both hydrazones<sup>6</sup> hydrazides as blocked N-isocyanates (Scheme 1). A comparison of the conditions below establishes that iminoisocyanates react more readily than amino-isocyanates. This reactivity trend is in line with the observed increased reactivity of aromatic C-isocyanates relative to aliphatic C-isocyanates in related reactions.<sup>2a</sup> Exploring this fundamental reactivity turned our attention to the prevalence of the N-N-C=O motif in complex bioactive molecules, including several marketed agrochemicals and pharmaceuticals (Figure 1). There are various N-N-C=O containing substructures: fully or partially incorporated within a heterocycle, or in acyclic molecules.



**Scheme 1** Synthetic applications of *N*-Isocyanate intermediates.

Therefore, the development of strategies for the incorporation of the N-N-C=O motif in complex molecular scaffolds is highly desirable. However, it is a considerable challenge due to the diversity of motifs present and due to intrinsic chemoselectivity issues associated with hydrazine derivatives: the presence of two nitrogen atoms that can react and lead to different products. Considering the underdevelopment of *N*-isocyanate chemistry and the diversity of N-N-C=O motifs present, we hypothesized that *N*-isocyanates could provide the missing link for a unified approach to N-N-C=O incorporation in heterocyclic chemistry; provided that their reactivity could be controlled enough to allow for new cascade reactions. This article constitutes a detailed account of our work toward this goal.

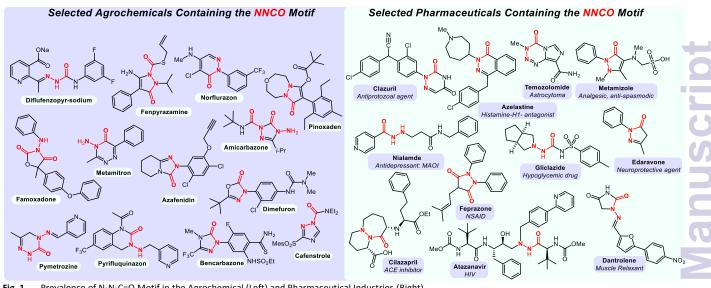


Fig. 1 Prevalence of N-N-C=O Motif in the Agrochemical (Left) and Pharmaceutical Industries (Right).

Herein, we discuss the first cascade reactions developed using amino-, imino- and amido-substituted N-isocyanates for the synthesis of heterocyclic molecules. In addition to previously communicated work toward saturated 5- and 6membered azacycles and nitrogen-substituted hydantoins, 7,8 we report new cascade reactions furnishing important heteroaromatic cores incorporating the N-N-C=O motif in several different orientations. N-Isocyanates were used to assemble 5- and 6-membered aromatic heterocycles including acyl-pyrazoles, acyl-phthalazinones and azauracils. Our novel synthetic approach gives rise to substitution patterns that have otherwise been difficult or impossible to access, and allows the formation of new bicyclic heterocycles. With over 100 new compounds spanning 6 heterocyclic classes assembled using cascade reactions of amphoteric N-isocyanate intermediates, this article highlights that highly controlled reactivity is possible through the use of blocked (masked) N-isocyanate precursors.

#### **Results and discussion**

To acquire proof of concept results to validate that the controlled reactivity of *N*-isocyanate precursors could lead to efficient cascade reactions, we first targeted a reaction sequence in which reaction of the *N*-isocyanate would occur first, followed by cyclization. In addition, we expected that the substitution of nitrogen nucleophiles (e.g. amines) on *N*-isocyanates would be essentially irreversible. Building on our expertise in metal-free hydroamination reactions of hydrazine derivatives, we developed an *N*-isocyanate addition / Copetype hydroamination cascade for the formation of saturated nitrogen heterocycles (Eq 2), illustrated above using blocked *N*-isocyanate 1a.

Pho NH (-PhoH)

Amphoteric

$$R^{2}$$
 $R^{4}$ 
 $R^{4}$ 

Gratifyingly, N-isocyanate precursors allowed formation of several 5- and 6-membered nitrogen heterocycles incorporating one nitrogen atom ( $\beta N$ ) of the amino-isocyanate in the desired heterocycle (Table 1). This reaction sequence involves nucleophilic attack of the amine on the in situ generated N-isocyanate to form the corresponding semicarbazide (A), which then undergoes a Cope-type hydroamination to form the nitrogen heterocycle. Since isocyanate generation / addition occurs rapidly (ca. <10 minutes at 80 °C), the hydroamination reaction is rate limiting and the build-up of the unsaturated semi-carbazide A is observed when monitoring these reactions. However, upon heating at temperatures allowing hydroamination to occur, this cascade allowed the synthesis of semi-carbazide-based pyrrolidines (2a,d,f-h), piperidines (2b,e) and piperazine (2c) using pyrrolidine as the nucleophilic amine. As expected substitution was well tolerated on the alkenyl chain, and incorporation of a Thorpe-Ingold bias was beneficial to achieve cyclization at a lower temperature (2d) or to reduce the time required for reaction completion (2e). Unfortunately, the incorporation of a small chiral centre on the alkenyl chain didn't result in any diasteroselecitivty (2f, d.r: 1:1). The cascade reaction also allowed cyclization via the more challenging hydroamination of an internal alkene (2h). A protected alcohol on the alkene chain was also tolerated (2g) and could allow further functionalization of the desired product. In addition to providing a cascade for the rapid assembly of molecular complexity, this data showed that semicarbazide formation is essentially irreversible at temperatures up to 175 °C, a useful finding for the development of other cascade reactions.

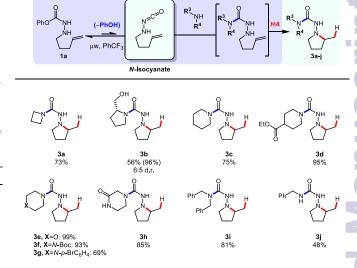
**Journal Name** 

**Table 1** Scope of the *N*-isocyanate addition / hydroamination cascade<sup>a</sup>

 $^{\alpha}$ Conditions: carbazate (1 equiv), amine (1.1 equiv) in PhCF $_3$  (0.3 M) heated in a sealed vial (microwave reactor).

addition Using this N-isocyanate Cope-type hydroamination cascade ten different semi-carbazide-based pyrrolidines were synthesized from the same carbazate precursor (1a, Table 2). Cyclic and acyclic amine nucleophiles were tolerated in this cascade reaction. Azetidine (3a), and piperidine derivatives (3c-g) yielded the desired product in good to excellent yield. (S)-Prolinol was also a competent nucleophile but only showed modest diastereoselectivity. Product 3g bearing a bromine atom was also formed to highlight the potential of this metal-free method. The medicinally relevant 2-oxopiperazine demonstrated chemoselectivity for the most nucleophilic nitrogen, providing the desired heterocycle 3h in 85% yield. While both acyclic and cyclic secondary amines proved competent reaction partners, the result with primary amine 3j led to a modest, but preparatively useful yield. We attribute this difference of reactivity to a more challenging hydroamination step, due to the relative population of the E-and Z-conformers of the semicarbazide.

**Table 2.** Cascade synthesis of multiple hydroamination products from a single N-isocyanate precursor  $^{a}$ 



 $^{o}$ Conditions: carbazate (1 equiv), amine (1.1 equiv) in PhCF<sub>3</sub> (0.3 M) heated in sealed vial (microwave reactor, 120  $^{\circ}$ C, 6 h).

Scheme 2 Impact of the hydrazide conformation on hydroamination reactivity.

The semi-carbazide formed from benzylamine has increased conformational flexibility, and its  $\it E$  hydrazide conformer is thermodynamically favoured. <sup>9b</sup> In contrast, a destabilizing A(1,3) allylic strain interaction is present in the adducts of secondary amines (i.e. destabilizing interaction between R² and  $\it βN$  in the  $\it E$ -conformer). Thus, the  $\it Z$ -conformer of these intermediate is thermodynamically favored. Previous DFT studies suggest that the  $\it Z$ -conformer is the reactive conformer in Cope-type hydrohydrazidations (Scheme 2). <sup>5a</sup>

Overall, this study was the first example of a cascade reaction using amphoteric amino-isocyanates generated in-situ from carbazates. Strategically, this methodology uses an external nucleophile to generate a derivative in which the  $\beta N$ subsequently participates in the cyclization (hydroamination), with an alkene present on the N-isocyanate substrate. To further develop cascade reactions of Nisocyanates, we were drawn to different cascade reactions in which cyclization would occur on a functional group (FG) present on the incoming nucleophile. Recently, we reported such a cascade reaction using α-amino esters to rapidly assemble N-substituted hydantoins (Scheme 3).8 Since encouraging results were obtained for substitution reactions using amino-esters on blocked N-isocyanates (Scheme 3), we rationalized that we could develop a new substitution cyclization reaction cascade. This cascade

investigated with amino-isocyanates since two different products could be formed depending on which nitrogen would cyclize.

**Scheme 3** Comparison of hydantoin synthesis versus hydroamination cascade.

Indeed, cyclization using the proximal nitrogen  $(\alpha N)$  would yield the 5-membered amino-hydantoin, while cyclization using the distal nitrogen  $(\beta N)$  would yield the 6-membered aza-diketopiperazine. We tested the reaction with a proline ester, and were pleased to observe complete selectivity for amino-hydantoin formation  $(\mathbf{Eq} \ \mathbf{3})$ . After this initial result, we decided to further explore this reactivity using N-benzyl carbazate and several amino-esters  $(\mathbf{Table} \ \mathbf{3})$ .

As shown in Table 3, the cascade reaction proved efficient for several N-substituted glycine esters (5a, 5b and 5c). Alanine (5d), leucine (5e) and proline (5f) esters also cyclized in moderate to good yields. However, racemization occurred under these reaction conditions. In addition, we were pleased to observe the formation of a dihydrouracil ring (5g) in moderate yield using a N-benzyl β-aminoester as the reaction partner. Since the reaction was completely selective for the cyclization on the proximal nitrogen ( $\alpha N$ ), we decided to expand this study to include other N-isocyanate precursors. As indicated in the introduction, differences are expected and observed for the formation and reactivity of diverse Nisocyanates. In the context of this cascade reaction we wondered if blocked precursors of other amino-isocyanates (βNsp<sup>3</sup>, carbazate precursors), imino-isocyanates (βNsp<sup>2</sup>,carbazone precursors), and amido-isocyanates would be suitable reaction partners. The results using various Nisocyanate precursors are presented in Table 4. Gratifyingly, a variety of carbazones proved competent reaction partners with N-alkyl glycine esters (Table 4). It should be highlighted that carbazones are typically excellent N-isocyanate precursors: easier to synthesize, stable, often crystalline yet in general more prone than amino-isocyanates to react with nucleophilic amines. Aliphatic carbazones afforded the desired desired hydantoins in excellent yields (7a, 7b). We were also pleased that electron-rich and electron-poor aromatic carbazones both led to efficient product formation (7c-e). We then surveyed the reactivity of bulky keto-carbazones: acetophenone, fluorenone and diisopropyl ketone-derived reagents afforded the cyclized products in good yields (7f-h). A heteroaromatic carbazone also produced the desired heterocycle in good yield (7i). We also investigated the use of several *N*-glycine esters using the aldcarbazone derived from 4-methoxybenzaldehyde as a test substrate. We were pleased to see that the somewhat hindered *N*-isopropyl glycine ester afforded the desired hydantoin 7j in moderate yield.

 Table 3
 Carbazate scope for the cascade synthesis of amino-hydantoins<sup>a</sup>

°Conditions: carbazate (1 equiv), i-Pr $_2$ NEt (1.2 equiv), aminoester hydrochloride (1.1 equiv) in PhCF $_3$  (0.3M) heated in a sealed vial (microwave reactor, 100 °C or 150 °C, 6 h).  $^b$ Reaction at 100 °C.  $^c$ Reaction at 150 °C.

Functional groups such as nitriles (7k) and esters (7l) were tolerated on the nitrogen substituent. To our pleasure, even Naryl glycine esters provided the N-aryl substituted aminohydantoins. This indicates that electron-rich (7n), electronneutral (7m) and even electron-poor (7o) anilines are competent nucleophiles under the reaction conditions. We then used this late-stage functionalization strategy to synthesize 5 azumolene analogues (7s-w), without the use of chromatography (i.e. purified by filtration). Finally, we performed exploratory attempts toward three related cascades. These proved rewarding as we showed that: 1) Imidazolidinone (7p) formation is possible if ring closure is achieved via 1,4-addition (rather than 1,2-addition), using an α,β-unsaturated amino-ester as reagent; 2) An Nisothiocyanate also engaged in a related cascade 14 to form an amino-thiohydantoin (7q); 3) Amide-substituted hydantoin (7r) could be synthesized using an amido-isocyanate precursor Collectively, this data suggests that a variety of N-isocyanate precursors can engage in cascade reactions and display similar reactivity.

 Table 4
 Cascade synthesis of N-substituted-hydantoins using carbazones and other N-isocyanate precursors<sup>a</sup>

<sup>a</sup>Conditions: carbazone (1 equiv), *i*-Pr₂NEt (1.2 equiv), aminoester hydrochloride (1.1 equiv) in PhCF₃ (0.3 M) heated in a sealed vial (microwave reactor, 100-150 °C, 3 6 h). <sup>b</sup>Reaction at 100 °C. <sup>c</sup>Reaction at 150 °C. <sup>d</sup>Reaction at 120 °C.

Considering the encouraging results obtained with the two reaction sequences presented above, we felt confident that we could expand this chemistry to different synthetic targets. The diversity of N-isocyanates that could be used to form N-substituted hydantoins suggested that O-phenyl carbazate itself could be a building block for the incorporation of the N-N-C=O motif: indeed it could serve as the precursor to the simplest possible N-isocyanate,  $NH_2$ -NCO (Eq 4).

Initially we wondered if the lack of steric shielding on the distal nitrogen atom (i.e. NH<sub>2</sub> vs. NHR, previously) would result in a greater propensity to dimerize. We thus became interested in achieving even milder reactivity through the use of base catalysis. Previous studies conducted in the context of our alkene aminocarbonylation work showed that bases (e.g. Et<sub>3</sub>N) lead to imino-isocyanate formation under milder conditions. Felated literature on blocked C-isocyanates also suggested that base catalysis could have broad applicability for other N-isocyanate precursors, which could prove an asset for the development of other cascade reactions. Gratifyingly using

20 mol% of DBU with O-phenyl carbazate proved to be a convenient way of generating  $NH_2$ -NCO at room temperature. This was performed in the presence of a nucleophilic amine (1.1 equiv) and afforded the desired semicarbazide products (**Table 5**).

Using this base catalysis procedure, we studied the reaction of different amines with O-phenyl carbazate: the results are shown in **Table 5**. 15 Several semi-carbazides can be readily formed at room temperature by combining amines and O-phenyl carbazate using base catalysis. The use of hexylamine led to an 83% yield of the corresponding semi-carbazide (entry 1, 9a). Both primary (entry 2, 9b) and secondary (entry 3, 9c) benzylic amines proved competent reactants yielding the desired semi-carbazide in good to excellent yield. Propargylamine underwent the substitution reaction providing the propargylic semi-carbazide in modest yield (entry 5, 9e). In general, both acyclic and cyclic secondary amines were tolerated (entries 4,6-7). An ester functionality was also tolerated to yield the substituted piperidine based semicarbazide (entry 8, 9h). Finally, we were pleased to observe that double substitution could also be achieved using piperazine (entry 9, 9i). Overall, the data shown in Table 5 shows that simple reactions of N-isocyanates can also benefit from base catalysis, with no detectable dimerization or oligomerization occurring under the reaction conditions. This

new reactivity also provides a new route to semi-carbazides that can serve as building blocks for more complex derivatives.  $^{\rm 16}$ 

**Table 5** Base catalyzed synthesis of unprotected semi-carbazides

Entry	Nucleophile	Product	Yield (%)
1 ( <b>9a</b> )	NH <sub>2</sub>	NH2	83
2 ( <b>9b</b> )	Ph∕NH <sub>2</sub>	Ph NH <sub>2</sub>	77
3 ( <b>9c</b> )	Ph N Ph	Ph NH <sub>2</sub>	94
4 ( <b>9d</b> )	$\downarrow \downarrow \downarrow \downarrow \uparrow \uparrow$	/Bu NH₂	76
5 ( <b>9e</b> )	NH <sub>2</sub>	NH <sub>2</sub>	53
6 ( <b>9f</b> )	NH	NH <sub>2</sub>	73
7 ( <b>9g</b> )	NH	NH <sub>2</sub>	83
8 ( <b>9h</b> )	EtO <sub>2</sub> C—NH	EtO, H, NH <sub>2</sub>	85
9 ( <b>9i</b> )	NH HN NH	H <sub>2</sub> N-H <sub>2</sub> N-	91
		H <sub>2</sub> N-N-N-N-N-N-N-N-N-N-N-N-N-N-N-N-N-N-N-	

 $^a$ Conditions: *O*-phenyl carbazate (1 equiv), amine (1.1 equiv), DBU (20 mol%) in THF (0.3 M) stirred at room temperature for 16 h.  $^b$ Reaction with 0.5 equiv amine.

A natural extension was to explore if *O*-phenyl carbazate could also engage in established cascade reactions. The advantage of this strategy is the ability to provide a free NH<sub>2</sub> group for further derivatization reactions. We were quite pleased to see that the reaction with *N*-methyl glycine ethyl ester provided the NH<sub>2</sub>-substituted hydantoin in 91% yield on gram scale (Eq 5). We then used the NH<sub>2</sub> group to form pyrrole-substituted hydantoin 10b in 90% yield (Eq 6). We were also able to synthesize an imidazolidinone derivative through a *N*-isocyanate cascade exploiting addition / cyclization by 1,4-addition (Eq 7).

Having established the potential of *N*-isocyanates to form saturated heterocycles, amino-hydantoins and imidazolidinones, we sought to develop reaction cascades forming aromatic heterocyclic compounds possessing the N-N. C=O motif. One could expect that the aromaticity of the product should prove advantageous by either facilitating the cyclization event or simply by forming stable products that do not interfere with the cascade reaction. However, this strategy also inherently implies the use of precursors at a higher oxidation state, with the unsaturations required for aromatization being present in their structure.

For the first heteroaromatic synthesis, we wanted to build on our work on amino-esters, and explore the formation of carbamoyl-substituted phthalazinones using suitable estercontaining starting materials (**Scheme 4**). Only few syntheses of this biologically-active core<sup>17</sup> have been reported. Indeed, a common method<sup>17d</sup> to synthesize functionalized phthalazinones involves the carbamoylation of the core using isocyanates. In contrast, our envisioned approach involves the formation of the phthalazinone core induced by the addition of amines onto a suitably protected *N*-isocyanate precursor (**Scheme 4**). Our results for this strategy are presented in **Table 6** 

Scheme 4 Comparison of existing method versus *N*-isocyanate synthesis of substituted ohthalazinones.

Pleasingly, optimization provided the desired cascade reaction, and carbamoyl-substituted phthalazinones were formed with several secondary amines at 100 °C. The reaction was tolerant of secondary cyclic amines such as pyrrolidine (entry 1, 12a), morpholine (entry 2, 12b) and an ether-containing proline derivative (entry 6, 12f) yielding the desired heterocycle efficiently after heating for 18 h. Cascade reactions of secondary acyclic amines required prolonged

heating (48 h) but yielded the corresponding phthalazinones in almost quantitative yields (entries 3-5, **12c-e**). Symmetrical and unsymmetrical amines afforded the desired products, but mixtures of semi-carbazide rotamers were observed by <sup>1</sup>H NMR for the adducts of unsymmetrical amines. Unfortunately, all attempts to use primary amine nucleophiles resulted in the free N-H phthalazinone. This observation strongly suggests that the desired product was formed, but then acted as a blocked *C*-isocyanate precursor by forming the isocyanate upon thermal extrusion of N-H phthalazinone. Nevertheless, despite being limited to secondary amines this cascade provided us with the first cascade reaction forming a heteoaromatic core using *N*-isocyanate intermediates. The hydantoin and phthalazinone work showcased the cyclization potential of carbazone-derived *N*-isocyanates on esters.

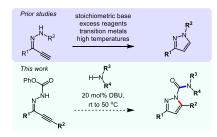
**Table 6** Amine scope for the phthalazinones<sup>a</sup>

Entry	Nucleophile	Product	Yield (%)
1 ( <b>12a</b> )	, r		79
2 ( <b>12b</b> )	, H		87
3 ( <b>12c</b> )	M H		97
4 ( <b>12d</b> )	<u>N</u>		99
5 ( <b>12e</b> )	EtO H Ph	Ph OEt	90
6( <b>12f</b> )	(h)		65

 $^{o}$ Conditions: carbazone ester (1 equiv), amine (1.1 equiv) in PhCF<sub>3</sub> (0.3 M) heated in a sealed vial (oil bath, 100  $^{\circ}$ C, 18 h for cyclic amine or 48 h for acyclic amine).

To continue our studies, we wanted to expand the reactivity of *N*-isocyanates to encompass other types of cyclization reactions. With a variety of cyclization protocols, an array of heteroaromatic cores could easily be accessed. The pyrazole core came as an obvious synthetic target due to its presence in several pharmaceuticals and agrochemicals. <sup>18</sup> Considerable effort has been dedicated to the synthesis of pyrazoles and several efficient strategies exist. For example, intramolecular cyclizations furnishing the pyrazole core from alkynylcarbazones <sup>19</sup> are often carried out in the presence of stoichiometric base. These basic conditions are likely necessary

to access a facile 5-endo-dig anionic cyclization pathway. It was envisioned that we could use milder conditions and assemble a library of carbamoyl-substituted pyrazoles using a cascade reaction. Such acyl pyrazoles are somewhat scarce in the literature, but have shown to be both bioactive compounds<sup>20</sup>, for example in the core of the agrochemical Dimetilan, and useful building blocks<sup>21</sup> (Scheme 5). The conditions and scope of this cascade reaction are presented in Table 7.



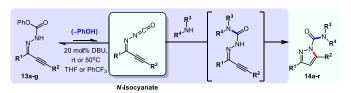
Gratifyingly, the N-isocyanate addition / alkyne annulation cascade allows the formation of a variety of pyrazoles using primary and secondary amines (Table 7)<sup>22</sup>. A wide variety of amines proved to be competent partners in this reaction (Table 7, top). Cyclic amines including pyrrolidine (14a), morpholine (14b) and piperazine derivatives (14c-d) all cyclized in high yield. A halogen substituted aromatic group is tolerated in the reaction (14c), which highlights the possibility of further functionalization. Acyclic amines are also good reaction partners for the synthesis of acyl pyrazoles (14e-I). Secondary amines yield the desired heteroaromatic core in high yield at room temperature. In contrast, primary amines (14f,h,i) required gentle heating at 50 °C but also provided the desired pyrazoles in good yield. Interestingly, benzylamine (14g) and furfurylamine (14j) did not require higher temperature to form the corresponding pyrazoles. Anilines can also be used as nucleophiles (14k). Given the low nucleophilicity of anilines, their use in this cascade reaction at 50 °C again supports the formation of a reactive N-isocyanate intermediate as the participating electrophile. The reaction can also be highly chemoselective for the most nucleophilic amine when using diamines, as demonstrated by the selective formation of adduct 14l. In parallel to efforts using different amines the cascade reaction was also performed with several carbazones, using pyrrolidine as a representative nucleophile (Table 7, bottom). The impact of varying the carbazone (R<sup>1</sup>) substituent on the outcome of the cascade reaction proved minimal. Product containing both small (14m, R<sup>1</sup> = Me) and large (140,  $R^1$  = furyl) substituents were formed in high yield. The result obtained with the methyl-substituted carbazone (84% yield, 50 °C, 24 h) is especially noteworthy. Indeed, both E and Z isomers of the carbazone starting material are present favoring (ca. 9:1 by <sup>1</sup>H NMR) the E isomer which is not the appropriate configuration to cyclize. Thus the high yield supports that carbazone or imino-isocyanate isomerization

**Article** 

Journal Name

occurs under the reaction conditions to form the Z-isomer required for cyclization on the alkyne. Alkyne substitution  $(\mathbf{R}^2)$  is also well tolerated and allows the formation of 1,3,5-trisubsituted pyrazoles under similar conditions (14p-r). Finally, it should be noted that product formation for these 1,3,5-trisubtituted entries was observed at room temperature but that yields were typically higher at 50 °C, and that this cascade reaction is also scalable (Eq 8).

**Table 7.** Scope of a cascade reaction for the formation of acyl-pyrazoles<sup>a</sup>



 $^{o}$ Conditions: alkynyl carbazone (1 equiv), amine (1.1 equiv), DBU (20 mol%) in THF at room temperature or 50  $^{\circ}$ C for 16 h.  $^{b}$ Reaction at room temperature.  $^{c}$ Reaction at 50  $^{\circ}$ C.  $^{d}$ Reaction conducted in PhCF<sub>3</sub>.

It was imperative to use basic conditions for the formation of these acyl pyrazoles due to the labile nature of products formed with primary amines. Indeed, attempts to form acyl pyrazoles upon heating in the absence of base led to formation of free N-H pyrazoles, since the acyl-pyrazoles products 14 (R<sup>4</sup>

= H) are known to be blocked (masked) *C*-isocyanate precursors.<sup>2</sup> Fortuitously, using the DBU-catalyzed procedure the products formed would not subsequently decompose. To ensure stability during product,isolation, Et<sub>3</sub>N-treated silica gel was also needed, suggesting that mildly acidic conditions can promote isocyanate formation. Overall, this data illustrates the usefulness of milder conditions for the development of new reaction cascades.

After showing that N-isocyanates can engage in cascade reactions forming 5-membered and 6-membered aromatic heterocycles, we sought to develop a cascade in which the amine nucleophile would be incorporated within the aromatic heterocycle formed. Strategically, this represented the most difficult cascade reaction targeted with N-isocyanates. After surveying potential scaffolds that could be obtained using this approach, the 6-azauracil ring system stood out as an excellent synthetic target due to reported biological activities<sup>23</sup> as well as a lack of efficient syntheses for several substitution patterns. Interestingly, several 6-azauracil derivatives have been used for decades as pharmaceuticals and agrochemicals, and reports document their use as anticoccidials, 23i-l-n-o-r thyroid hormone receptor agonists, 23b-e-k CTSK inhibitors, 23d GNRHR antagonists, <sup>23c</sup> P2X<sub>7</sub> receptor antagonists, <sup>23f</sup> and 5-HT<sub>1A</sub> receptor agonists. 23a-g-j Despite the importance of this motif, we could not find cascade reactions allowing the facile generation of libraries of complex 6-azauracil compounds. Instead, most syntheses rely on the functionalization of the commercially available core structure, resulting in limitations in the substituents that can be included on the ring system (such as at the 3 position for example). To build on the reactivity previously described and exploit the ability of N. isocyanates to readily form semi-carbazones, we envisioned the use of carbazones derived from  $\alpha$ -keto-esters.

As illustrated in **Equation 9**, using this approach would provide the ability to incorporate the primary amine reagent at the 3 position of the azauracil compounds, upon cyclization of the incoming-nitrogen atom on the ester group of the parent carbazone.

$$\begin{array}{c|c} O & OPh \\ N & NH \\ OMe & MeCN \\ (j,iw) & OMe \\ \end{array}$$

$$\begin{array}{c|c} OPh \\ MeCN \\ (j,iw) & OMe \\ \end{array}$$

$$\begin{array}{c|c} H_2N \\ R^2 & NH \\ OMe \\ \end{array}$$

$$\begin{array}{c|c} OMe \\ R^1 & OMe \\ \end{array}$$

Initially, we were confident about the ability to access semi-carbazone  $\bf A$  under mild conditions. We believed that that both E and Z isomers of  $\bf A$  would be in equilibrium thus allowing for complete conversion to the stable aromatic product. However, we expected a strong conformational preference for this intermediate that would make the cyclization step difficult, noting that related cyclizations ( $\bf R^2$  =  $\bf H$ ) typically only proceed at high temperatures. <sup>24</sup> Indeed, during reaction optimization only N-isocyanate addition products (semi-carbazone  $\bf A$ ) were observed at temperatures below 150 °C. However cyclization was typically observed around 150 °C, and further optimization showed that the desired azauracils formed in good yields upon heating at 175

°C. With these conditions in hand, we explored the scope of this cascade reaction: the results are displayed in **Table 8**.

Fortunately, the cascade reaction forms a variety of substituted 6-azauracils effectively (Table 8). First, the scope of the amine partner was surveyed using pyruvate-derived carbazone 15a  $(R^1 = Me)$ . We were pleased that a variety of primary amines, a hydrazine and a hydroxylamine could form azauracil products in moderate to high yield (35-85%). The reaction tolerates the use of hindered amines such as cyclohexylamine (16g, slower cyclization, 35% yield), of less nucleophilic amines such as anilines (16f), and of primary amines with a proximal electron-withdrawing group (16i, 16k). While conducting the reaction with 4-bromoaniline, a crystalline product (16p) was obtained in 77% yield, and X-ray analysis secured the structural assignment (see supporting information for details). The use of anilines was also encouraging since such products inherently chemoselectivity issues in alternative syntheses relying on the arylation of the azauracil core.<sup>25</sup> Next, we investigated the incorporation of heteroatom substituents at the 3 position. Gratifyingly the reaction with phenylhydrazine resulted in 60% of the cyclized product, along with 30% of the uncyclized adduct. The reaction with O-benzyl hydroxylamine allowed the formation of oxygen-substituted products 16m and 16n; surprisingly such derivatives had not been reported in the azauracil literature. We also tested the ability of the cascade reaction to proceed with different substituents at the R<sup>1</sup> position. This substitution was well tolerated, as shown by the formation of azauracil products possessing a simple hydrogen

(16w), an ester (16v) and a tetrahydrofuryl (16t-u) group at the R<sup>1</sup> position. These substitution patterns have medicinal relevance, for example product 16u is a *C*-linked nucleoside analogue. Finally, this cascade tolerates a diverse set of functional groups, including a free hydroxyl (16h), allyl (16o) and propargyl (16b) groups, a nitrile (16i), ethers (16t and 16u), an ester (16v), heteroaromatic rings such as thiophene (16x) and N-H indole (16j), a free amide (16k), and aromatic bromides (16p) and fluorides (16e). Collectively, these results highlight that this cascade reaction has broad applicability to rapidly assemble 6-azauracil compounds.

While studying the scope of azauracil formation, we speculated what would occur if a diamine was used as a nucleophile. We hypothesized that the second nitrogen atom could participate in the formation of a second heterocycle via an intramolecular condensation, rather than form a bisazauracil through cyclization of each nitrogen atom (**Scheme 6**). To test this hypothesis, we used 2-aminoaniline and were quite pleased to observe formation of tricyclic product **17a** in 67% yield. The structure of **17a** was secured using X-ray analysis (see supporting information for details). Following this encouraging lead result, we explored the scope of this reaction with selected substrates and diamines (**Table 9**).

 Table 8
 Cascade synthesis of 6-azauracil derivatives

<sup>a</sup>Conditions: carbazone ester (1 equiv), amine (1.1 equiv) in MeCN (0.3M) heated in a sealed vial microwave reactor, 175 °C, 6 h).

Scheme 6 Cascade reactions forming 6-azauracils: possible divergent reactivity of diamines.

Encouragingly, several diamines engaged in a cascade reaction forming bicyclic or tricyclic systems. Relatively high yields (55-76%) were obtained considering that product formation involves N-isocyanate formation, addition on the Nisocyanate, cyclization to form the azauracil ring, and a second cyclization to form the bi- or tri-cyclic ring system. In practice, the reaction was experimentally simple since most products (entries 1-2,5) precipitated out of the reaction upon heating in acetonitrile, and cooling at the end of the reaction. In addition to encouraging results to form tricyclic systems using 1,2aminoaniline (entries 1-2), we were pleased that 1,3diaminopropanes yielded the corresponding 6,6-bicyclic compounds in good yields (entries 3-5). Surprisingly, this ring system had not been described in the literature, despite decades of work on the synthesis of purine analogues, 25c further highlighting that cascade reactions of N-isocyanates can provide access to new heterocycles through simple reaction sequences.

#### **Conclusions**

In summary, we have demonstrated that despite their amphotheric nature and reported propensity to dimerize, Nisocyanates are powerful intermediates in heterocyclic chemistry. Our data shows that the use of N-Isocyanates provides a versatile strategy to assemble heterocyclic compounds possessing N-N-C=O motifs, which are common in agrochemicals and pharmaceuticals. Various heterocycles could be assembled by taking advantage of the controlled reactivity provided by the use of blocked (masked) precursors that reversibly form the desired N-isocyanates upon heating or in the presence of catalytic bases such as DBU. This reactivity also demonstrated the ability of different N-isocyanates amino-, imino-, and amido-isocyanates—to engage in cascade reactions and allowed a comparison of their reactivity. We also demonstrated the use of O-phenyl carbazate as a precursor for the simplest N-isocyanate, NH2-NCO. Over 100 new heterocyclic products were formed using new reaction cascades, including new heterocycles and heterocyclic products with substitution patterns that are either difficult to prepare or that have not been reported in the literature. Beyond providing a new tool in heterocyclic chemistry, this work addresses an important void in the isocyanate literature: the lack of reactions exploiting the reactivity of N-isocyanates. This scarcity is surprising considering that the applications of Csubstituted isocyanates are extremely well developed. We hope that this first thorough study on the synthetic uses of N-

isocyanates will encourage others to develop reactions of *N*-isocyanates, also taking advantage of the blocked *N*-isocyanate approach to overcome dimerization. Efforts along these lines are ongoing in our laboratories and will be reported in due course.

 Table 9
 Assembly of bicyclic heterocycles using an N-isocyanate reaction cascade<sup>a</sup>

cleophile Produ

Entry	Nucleophile	Product	Yield (%)
1 ( <b>17a</b> )	$\bigvee_{NH_2}^{NH_2}$	T N N N N N N N N N N N N N N N N N N N	67
2 ( <b>17b</b> )	$NH_2$	N N N N N N N N N N N N N N N N N N N	76
3 ( <b>17c</b> )	H <sub>2</sub> N NH <sub>2</sub>		64
4 ( <b>17d</b> )	$H_2N$ $NH_2$	N N N N N N N N N N N N N N N N N N N	72
5 ( <b>17e</b> )	$H_2N$ $NH_2$	H N OH	55

<sup>o</sup>Conditions: carbazone ester (1 equiv), diamine (1.1 equiv) in MeCN (0.3M) heated in a sealed vial (microwave reactor, 175 °C, 6 h).

## Acknowledgements

We thank the University of Ottawa, NSERC (Discovery grant, DAS and CREATE grants to A. M. B.), CFI, and the Ontario MRI for generous financial support. Support of related work by AstraZeneca Canada and OmegaChem is gratefully acknowledged. J.-F. V.-R., C. C. and J. B. thank NSERC (CREATE on medicinal chemistry and biopharmaceutical development, PGS-D for J.-F.V.-R) and OGS for scholarships. K. L. also thanks NSERC for a USRA scholarship.

#### Notes and references

‡ CCDC 1420522 (**16p**) and 1420523 (**17a**) contains the supplementary crystallographic data for this paper. These data can be obtained free of charge from the Cambridge Crystallographic Data Centre via www.ccdc.cam.ac.uk/data request/cif.

For reviews on isocyanates and their use in industry see: (a,
 C. Six and F. Richter, Ullmann's Encyclopedia of Industrial

Chemistry; Wiley-VCH: 2012; Vol. 20, pp 63-82. (b) Isocyanates, Organic. Kirk-Othmer Encyclopedia of Chemical Technology, 3rd ed.; Wiley: New York, 1982; Vol. 19, pp 28-62. (c) Z. Wang, Comprehensive Organic Name Reactions and Reagents; Wiley: New York, 2009, 1772-1774. For polyurethane application see: (d) H.-W. Engels, H.-G. Pirkl, R. Albers, R. W. Albach, J. Krause, A. Hoffman, H. Casselmann and J. Dormish, Angew. Chem. Int. Ed., 2013, 52, 9422.

- 2 (a) D. A. Wicks and Z. W. Jr. Wicks, Prog. Org. Coat., 1999, 36, 148. (b) D. A. Wicks and Z. W. Jr. Wicks, Prog. Org. Coat., 2001, 41, 1. (c) Z. W. Jr. Wicks, F. N. Jones, S. P. Pappas and D. A. Wicks, Organic Coatings: Science and Technology; Wiley-VCH: 2007, pp 231-245.
- For examples of nitrogen-containing amphoteric reagents, see: (a) R. Hili and A. K. Yudin, J. Am. Chem. Soc., 2006, 128, 14772. (b) X. Li and A. K. Yudin, J. Am. Chem. Soc., 2007, 129, 14152. (c) R. Hili, S. Baktharaman and A. K. Yudin, Eur. J. Org. Chem., 2008, 5201. (d) R. Hili and A. K Yudin, Angew. Chem. Int. Ed., 2008, 47, 4188. (e) R. Hili and A. K. Yudin, J. Am. Chem. Soc., 2009, 131, 16404. (f) B. H. Rotstein, V. Rai, R. Hili and A. K. Yudin, Nature Protocols, 2010, 5, 1813. (g) Z. He, A. Zajdlik, J. D. St. Denis, N. Assem and A. K. Yudin, J. Am. Chem. Soc., 2012, 134, 9926. (h) N. Assem, R. Hili, T. Kasahara, Z. He, B. L. Inman, S. Decker and A. K. Yudin, J. Org. Chem., 2012, 77, 5613. (i) A. Roxin, J. Chen, C. C. G. Scully, B. H. Rotstein, A. K. Yudin and G. Zheng, Bioconjugate Chem., 2012, 23, 1387. (j) B. K. W Chung, J. L. Hickey, C. C. G. Scully, S. Zaretsky and A. K. Yudin, Med. Chem. Commun., 2013, 4, 1124. (k) S. Liew, Z. He, J. D. St. Denis and A. K. Yudin, J. Org. Chem., 2013, 78, 11637. (I) L. Belding, S. Zaretsky, B. H. Rotstein and A. K. Yudin, J. Org. Chem., 2014, 79, 9465. (m) Z. He, A. Zajdlik and A. K. Yudin, Acc. Chem. Res., 2014, 47, 1029. (n) J. D. St. Denis, Z. He and A. K. Yudin ACS Catal., 2015, 5, 5373. (o) S. Zaretsky, J. L. Hickey, J. Tan, D. Pichugin, M. A. St. Denis, S. Ler, B. K. W. Chung, C. C. G. Scully and A. K. Yudin, Chem. Sci., 2015, DOI: 10.1039/c5sc01958c.
- (a) M. Busch, Chem. Centr., 1901, i, 933. (b) S. F. Acree, Ber. Deut. Chem. Ges., 1903, 36, 3154. (c) R. Stollé, J. Prakt. Chem., 1927, 116, 192. (d) R. Stollé, J. Prakt. Chem., 1928, 117, 185. (e) W. Lwowski and R. DeMauriac, Tetrahederon Lett., 1964, 44, 3285. (f) U. Anthoni, C. Larsen and P. H. Nielsen Acta Chem. Scand., 1966, 20, 1714. (g) R. S. McElhinney, J. Chem. Soc., (C) 1966, 951. (h) W. S. Wadsworth and W. D. Emmons, J. Org. Chem., 1967, 32, 1279. (i) U. Anthoni, C. Larsen and P. H. Nielsen, Acta Chem. Scand., 1967, 21, 6. (j) U. Anthoni, C. Larsen and P. H. Nielsen, Acta Chem. Scand., 1967, 21, 2061; k) U. Anthoni, C. Larsen, and P. H. Nielsen, Acta Chem. Scand., 1967, 21, 2571. (I) U. Anthoni, C. Larsen and P.H Nielsen, Acta Chem. Scand., 1967, 21, 2580. (m) U. Anthoni, C. Larsen and P. H. Nielsen, Acta Chem. Scand., 1968, 22, 309. (n) U. Anthoni, C. Larsen and P. H. Nielsen, Acta Chem. Scand., 1968, 22, 1898. (o) J. Moller, U. Anthoni, C. Larsen and P. H. Nielsen, Acta Chem. Scand., 1968, 22, 2493. (p) C. Larsen, U. Anthoni and P.H. Nielsen, Acta Chem. Scand., 1969, 23, 320. (q) C. Larsen, U. Anthoni, C. Christophersen and P. H. Nielsen, Acta Chem. Scand., 1969, 23, 322. (r) C, Larsen, U. Anthoni and P. H. Nielsen, Acta Chem. Scand., 1969, 23, 537. (s) C. Larsen, O. Dahl, U. Anthoni and P. H. Nielsen, Acta Chem. Scand., 1969, 23, 943. (t) C. Larsen, U. Anthoni and P. H. Nielsen, Acta Chem. Scand., 1969, 23, 1439. (u) C. Larsen, U. Anthoni and P. H. Nielsen, Acta Chem. Scand., 1969, 23, 3385. (v) U. Anthoni and C. Berg, Acta Chem. Scand., 1969, 23, 3602. (w) C. Larsen and P. Jakobsen, Acta Chem. Scand., 1970, 24, 324. (x) G. H. Alt and J. P. Chupp, Tetrahedron Lett., 1970, 36, 3155. (y) J. P. Chupp, J. Heterocyclic Chem., 1971, 8, 557. (z) R. C. Kerber and T. J. Ryan, J. Org. Chem., 1971, 36, 1971. (aa)

W. Lwowski, R. A. DeMauriac, R. A. Murray and L. Lunow Tetrahedron Lett., 1971, 5, 1971. (bb) K. Seckinger, Helv. Chim. Acta, 1973, 56, 2061. (cc) W. J. S. Lockley, V. T. Ramakrishnan and W. Lwowski, Tetrahedron Lett., 1974, 30, 2621. (dd) W. J. S. Lockley and W. Lwowski, Tetrahedron Lett., 1974, 48, 4263. (ee) W. Lwowski, R. A. DeMauriac, M. Thompson, R. E. Wilde and S. Y. Chen, J. Org. Chem., 1975. **40**, 2608. (ff) W. Reichen, Helv. Chim. Acta, 1976, **59**, 2601. (gg) K. Ramakrishnan, J. B. Fulton, and J. Warkentin, Tetrahedron, 1976, 32, 2685. (hh) W. Reichen, Helv. Chim. Acta, 1977, 60, 498. (ii) W. Reichen, Chem. Rev., 1978, 78, 569. (jj) M. Kurz and W. Reichen, Tetrahedron Lett., 1978, 19, 1433. (kk) N. Wiberg, and G. Hübler, Z. Naturforsch, 1978, 33b, 575. (II) D. W. Jones, J. Chem. Soc., Chem. Commun., 1982, 766. (mm) W. Theis, W. Bethäuser and M. Regitz, Chem. Ber., 1985, 118, 28. (nn) W. Lwowski, S. Kanemasa, R. A. Murray, V. T. Ramakrishnan, T. K. Thiruvengadam, K. Yoshida and A. Subbaraj, J. Org. Chem., 1986, 51, 1719. (00) H. H. Gibson, K. Weissinger, A. Abashawl, G. Hall, T. Lawshae, K. LeBlanc, J. Moody and W. Lwowski, J. Org. Chem., 1986, 51, 3858. (pp) J.-P. Senet, G. Vergne and G. P. Wooden Tetrahedron Lett., 1986, 27, 6319. (qq) G. Maier and H. Teles, Chem. Ber., 1989, 122, 745 2539. (rr) M. Squillacote and J. De Felippis, J. Org. Chem., 1994, **59**, 3564. (ss) A. Schulz and T. M. Klapötke, Inor. Chem., 1996, 35, 4791. (tt) H. Han, and K. D. Janda, J. Am. Chem. Soc., 1996, 118, 2539. (uu) G. Maier, M. Naumann, H. P. Reisenauer and J. Eckwert, Angew. Chem. Int. Ed., 1996, 1696. (vv) R. Xing and R. P. Hanzlik, J. Med. Chem., 1998, 41, 1344. (ww) A. D. Kirilin, A. A. Dokuchayev, N. B. Sokova and E. A. Chernyshev Russ. Chem. Bull., 1999, 48, 169. (xx) S. N. Shah and N. K. Chudgar *Molecules*, 2000, 5, 657. (yy) S. Kozai, S. Takaoka and T. Maruyama, Tetrahedron Lett., 2002, 43, 2633. (zz) T. Gehrmann, J. L. Fillol, H. Wadepohl and L. H. Gade, Organometallics, 2010, 29, 28. (aaa) C. Wentrup, J. J. Finnerty and R. Koch, Curr. Org. Chem., 2011, 15, 1745. (bbb) P. J. Tiong, A. Nova, L. R. Groom, A. D. Schwarz, J. D. Selby, A. D. Schofield, E. Clot and P. Mountford, Organometallics, 2011, 30, 1182. (ccc) X. Zeng, H. Beckers and H. Willner, Angew. Chem. Int. Ed., 2011, 50, 482. (ddd) T. Pasinszki, M. Krebsz, G. Tarczay, and C. Wentrup, J. Org. Chem., 2013, 78, 11985. (eee) J. Shao, X. Liu, K. Shu, P. Tang, J. Luo, W. Chen and Y. Yu, Org. Lett., 2015, **DOI**: 10.1021/acs.orglett.5b02180.

- 5 (a) J.-G. Roveda, C. Clavette, A. D. Hunt, C. J. Whipp, S. I. Gorelsky and A. M. Beauchemin, J. Am. Chem. Soc., 2009, 131, 8740. (b) C. Clavette, W. Gan, A. Bongers, T. Markiewicz, A. B. Toderian, S. I. Gorelsky and A. M. Beauchemin, J. Am. Chem. Soc., 2012, 134, 16111. (c) W. Gan, P. J. Moon, C. Clavette, N. Das Neves, T. Markiewicz, A. B. Toderian, and A. M. Beauchemin, Org. Lett., 2013, 15, 1890. (d) K. Lavergne, A. Bongers, L. Betit, and A. M. Beauchemin, Org. Lett., 2015, 17, 3612.
- 6 K. Garland, W. Gan, C. Depatie-Sicard and A. M. Beauchemin Org. Lett., 2013, 15, 4074.
- C. Clavette, J.-F. Vincent-Rocan and A. M. Beauchemin, Angew. Chem. Int. Ed., 2013, 52, 12705.
- 8 J.-F. Vincent-Rocan, C. Clavette, K. Leckett, and A. M. Beauchemin, *Chem. Eur. J.*, 2015, **21**, 3886.
- 9 For reviews on complex hydrazine derivatives, see: (a) U. Ragnarsson, *Chem. Soc. Rev.*, 2001, **30**, 205. (b) E. Licandro and D. Perdicchia *Eur. J. Org. Chem.*, 2004, **4**, 665.
- 10 (a) P.H. Cebrowski, J.-G. Roveda, J. Moran, S. I. Gorelsky and A. M. Beauchemin, Chem. Commun., 2008, 492. (b) F. Loiseau, C. Clavette, M. Raymond, J.-G. Roveda, A. Burrell and A. M. Beauchemin, Chem. Comm., 2011, 47, 562. (c) A. D. Hunt, I. Dion, N. Das Neves, S. Taing and A. M. Beauchemin, J. Org. Chem., 2013, 78, 8847. (d) A. M. Beauchemin, Org. Biomol. Chem., 2013, 11, 7039. For a

- detailled report on our synthesis efforts see: (e) I. Dion, J.-F. Vincent-Rocan, L. Zhang, P. H. Cebrowski, M.-E. Lebrun, J. Y. Pfeiffer, A.-C. Bédard and A. M. Beauchemin, *J. Org. Chem.*, 2013, **78**, 12735.
- 11 For selected reviews on hydroaminations, see: (a) T. E. Müller, K. C. Hultzsch, M. Yus, F. Foubelo and M. Tada, Chem. Rev., 2008, 108, 3795. (b) T. E. Müller and M. Beller, Chem. Rev., 1998, 98, 675. (c) E. Bernoud, C. Lepori, M. Mellah, E. Schulz and J. Hannedouche, Catal. Sci. Technol., 2015, 5, 2017.
- 12 For syntheses of N-substituted hydantoins see: (a) A. Novak, J. Bezensek, U. Groselj, A. Golobic, B. Stanovnik and J. Svete, ARKIVOC, 2011, 18. (b) X. He, M. Zhong, T. Zhang, W. Wu, Z. Wu, J. Yang, Y. Xiao, Y. Pan, G. Qiu and X. Hu, Eur. J. Med. Chem., 2010, 45, 5870. (c) C. B. Bourguet, C. Proulx, S. Klocek, S. Sabatino and W. D. Lubell, J. Pept. Sci., 2010, 16, 284. (d) I. A. Hashmi, A. Aslam, S. K. Ali, V.-U. Ahmed and F. I. Ali, Synth. Commun., 2010, 40, 2869. (e) T. Kurz and K. Widyan, Tetrahedron Lett., 2004, 45, 7049. (f) R. V. Hoffman and S. Madan, J. Org. Chem., 2003, 68, 4876. (g) J. A. Sternberg, D. Geffken, J. B. Adams Jr., R. Pçstages, C. G. Stern-berg, C. L. Campbell and W. K. Moberg, Pest Manage. Sci., 2001, 57, 143. (h) S. Wu, J. M. Janusz and J. B. Sheffer, Tetrahedron Lett., 2000, 41, 1159. (i) S. Wu and J. M. Janusz, Tetrahedron Lett., 2000, 41, 1165. (j) R. V. Hoffman, M. M. Reddy and F. Cervantes-Lee, J. Org. Chem., 2000, 65, 2591. (k) J. Yoon, C.-W. Cho, H. Han and K. D. Janda, J. Chem. Soc. Chem. Commun., 1998, 2703. (I) C. Florac, P. Le Grel, M. Baudy-Floc'h and A. Robert, J. Chem. Soc. Perkin Trans 1, 1991, 1143. (m) I. Lalezari J. Heterocycl. Chem., 1985, 22, 741. (n) G. C. Wright, J. G. Michels and C. F. Spencer, J. Med. Chem., 1969, 12, 379. (o) H. B. Milne and W. D. Kilday, J. Org. Chem., 1965, 30, 67. (p) H. B. Milne and D. W. Fish, J. Org. Chem., 1962, 27, 3177. (q) D. Jack, J. Med. Pharm. Chem. 1961, 3, 253. For a review on hydantoin synthesis see: (r) M. Meusel and M. Gütschow, Org. Prep. Proced. Int., 2004, 36,
- 13 For our recent work on aza-diketopiperazine synthesis, see: R. A. Ivanovich, J.-F. Vincent-Rocan, E. B. Elkaeed and A. M. Beauchemin, *Org. Lett.*, 2015, **DOI**: DOI: 10.1021/acs.orglett.5b024642?.
- 14 For divergent reactivity of *N*-isothiocyanates, see: J.-F. Vincent-Rocan, J. Derasp and A. M. Beauchemin, *Chem. Commum.*, 2015, **DOI**: 10.1039/c5cc07212?.
- 15 Under the same reaction conditions without base catalysis, 16% and 23% conversion was observed with hexylamine and pyrrolidine respectively. High yields could be obtained while performing the reaction at reflux in THF.
- 16 A. Bogolubsky, Y. S. Moroz, P. K. Mykhailiuk, Y. V. Dmytriv, S. E. Pipko, L. N. Babichenko, A. I. Konovets and A. Tolmachev, RSC Adv., 2015, 5, 1063. See also references cited therein.
- 17 For synthesis see: (a) F. A. Yassin, M. A. El-Safty, B. E. Bayoumy and A. F. El-Farargy, Rev. Roum. Chim., 1991, 36, 201. (b) P. Ruggli and E. Meyer, Helv. Chim. Acta, 1922, 5, 58. (c) A. C. Desai and C. M. Desai, J. Indian. Chem. Soc., 1980, 57, 757. For sysnthesis and biological propreties see: (d) S. Grasso, G. De Sarro. A. De Sarro, N. Micale, M. Zappala, G. Puja, M. Baraldi and C. De Micheli, J. Med. Chem., 2000, 43, 2851
- 18 For a review on pyrazoles synthesis and their uses see: S. Fustero, M. Sánchez-Roselló, P. Barrio and A. Simóm-Fuentes, Chem. Rev., 2011, 111, 6984.
- 19 For recent syntheses using hydrazones see: (a) G. Ji, W. Wang, S. Zhang, Y. Xu, Y. Ye, M. Li, Y. Zhang and J. Wang, Chem. Commun., 2014, 50, 4361. (b) Q. Sha and Y. Wei, Synthesis, 2013, 45, 413. (c) X. Deng and N. S. Mani, Org. Lett., 2008, 10, 1307. (d) Y. Kong, M. Tang and Y. Wang, Org. Lett., 2014, 16, 576. (e) S. Vijay Kumar, S. K. Yadav, B.

- Raghava, B. Saraiah, H. Ila, K. S. Rangappa and A. Hazra, *J. Org. Chem.*, 2013, **78**, 4960. (f) R. R. Merchant, D. M. Allwood, D. C. Clakemeore and S. V. Ley, *J. Org. Chem.*, 2014, **79**, 8800. (g) M.-T. Hsieh, S.-C. Kuo and H.-C. Lin, *Adv. Synth. Cat.*, 2015, DOI: 10.1002/adsc.201400853. (h) M. Zora, A. Kivrak and C. Yazici, *J. Org. Chem.*, 2011, **76**, 6726. (i) J.-J Wen, H.-T. Tang, K. Xiong, Z.-C. Ding and Z.-P. Zhan, *Org. Lett.*, 2014, **16**, 5940.
- 20 For synthesis and biological activities, see: (a) D. Catarzi, V. Colotta, F. Varano, D. Poli, L. Squarcialupi, G. Filacchioni, K. Varani, F. Vincenzi, P. Andrea Borea, D. Dal Ben, C. Lambertucci and G. Cristalli, *Bioorg. Med. Chem.*, 2013, 21, 283. (b) C. C. Cheng, E. F. Elslager, L. M. Werbel, S. R. Priebe and W. R. Leopold, *J. Med. Chem.*, 1986, 29, 1544. (c) J. B. Wright, W. E. Dulin and J. H. Markillie, *J. Med. Chem.*, 1964, 7, 102. (d) E. Lunt, C. G. Newton, C. Smith, G. P. Stevens, M. F. G. Stevens, C. G. Straw, R. J. A. Walsh, P. J. Warren, C. Fizames, F. Lavelle, S. P. Langdon and L. M. Vickers, *J. Med. Chem.*, 1987, 30, 357. (e) I. A. Schepetkin, A. I. Khlebnikov and M. T. Quinn, *J. Med. Chem.*, 2007, 50, 4928.
- 21 For recent uses in catalysis see: (a) X.-Q. Dong, X. Fang, H.-Y Tao, X. Zhou and C.-J. Wang, Chem. Commun., 2012, 48, 7238. (b) B. Tan, G. Hernández-Torres and C. F. Barbas III. Angew. Chem. Int. Ed., 2012, 51, 5381. (c) M. Hori, A. Sakakura and K. Ishihara, J. Am. Chem. Soc., 2014, 136, 13198. (d) T.-Z. Li, Y. Jiang, Y.-Q. Guan, F. Sha and X.-Y. Wu, Chem. Commun., 2014, 50, 10790. (e) S. Agrawal, N. Molleti and V. K. Singh, Chem. Commun., 2015, 51, 9793.
- 22 For results obtained with other nucleophiles in this system, see Electronic Supplementary Information.
- 23 For recent reports on biological activities see: (a) V. J. Majo, M. S. Milak, J. Prabhakaran, P. Mali, L. Savenkova, N. R. Simpson, J. J. Mann, R. V. Parsey and J. S. Dileep Kumar, Bioorg. Med. Chem., 2013, 21, 5598. (b) L. R. Dow, S. R. Schneider, E. S. Paight, R. F. Hank, P. Chiang, P. Cornelius, E. Lee, W. P. Newsome, A. G. Swick, J. Spitzer, D. M. Hargrove, T. A. Patterson, J. Pandit, B. A. Chrunyk, P. K. LeMotte, D. E. Danley, M. H. Rosner, M. J. Ammirati, S. P. Simons, G. K. Schulte, B. F. Tate and P. DaSilva-Jardine, Bioorg. Med. Chem. Lett., 2003, 13, 379. (c) J. Pontillo, Z. Guo, D. Wu, R. S. Struthers and C. Chen, Bioorg. Med. Chem. Lett., 2005, 15, 4363. (d) Z. Rankovic, J. Cai, X. Fradera, M. Dempster, A. Mistry, A. Mitchell, C. Long, E. Hamilton, A. King, Boucharens, C. Jamieson, J. Gilespie, I. Cumming, J. Uitdehaag and M. Van Zeeland, Bioor. Med. Chem. Lett., 2010, 20, 1488. (e) J. J. Li, L. H. Mitchell and R. L. Dow, Bioorg. Med. Chem., 2010, 20, 306. (f) A. J. Duplantier, M. A. Dombrosky, C. Subramanyam, A. M. Beaulieu, S.-P. Chang, C. A. Gabel, C. Jordan, A. S. Kalgutjar, K. G. Kraus, J. M. Labasi, C. Mussari, D. G. Perregaux, R. Shepard, T. J. Taylor, K. A. Trevena, C. Whitney-Pickett and K. Yoon, Bioorg. Med. Chem. Lett., 2011, 21, 3708. (g) J. Prabhakaran, R. V. Parsey, V. J. Majo. S.-C. Hsiung, M. S. Milak, H. Tamir, N. R. Simpson R. L. Van Heertum, J. J. Mann and J. S. Dileep Kumar, Bioor. Med. Chem. Lett., 2006, 16, 2101. (h) M. Jasamai, J. Balzarini and C. Simons, J. Enzyme Inhib. Med. Chem., 2008, 23, 56. (i) J. W. McFarland, J. Med. Chem., 1992, 35, 2543. (j) J .S. Dileep Kumar, V. J. Majo, S.-C. Hsiung, M. S. Millak, K.-P. Liu H. Tamir, J. Prabhakaran, N. R. Simpson, R. L. Van Heertum, J. J. Mann and R. V. Parsey, J. Med. Chem., 2006, 49, 125. (k) M. J. Kelly, S. Pietranico-Cole, J. D. Larigan, N.-E. Haynes, C. H. Reynolds, N. Scott, J. Vermeulen, M. Dvorozniak, K. Conde-Knape, K.-S. Huang, S.-S. So, K. Thakkar, Y. Qian, B. Banner, F. Mennona, S. Danzi, I. Klein, R. Taub and J. Tilley, J. Med. Chem., 2014, 57, 3912. (I) J. W. McFarland, C. B. Coope and D. M. Newcomb, J. Med. Chem., 1991, 34, 1908. (m) K. Wittine, M. Stipković Babić, M. Košutić, M. Cetina, K. Rissanen, S. Kraljević Pavelić, A. Tomljenović Paravić, M.

Sedić, K. Pavelić and M. Mintas, Eur. J. Med. Chem., 2011, 46, 2770. (n) B. L. Mylari, M. W. Miller, H. L. Howes, S. K. Figdor, J. E. Lynch and R. C. Koch, J. Med. Chem., 1977, 20, 475. (o) M. W. Miller, B. L. Mylari, H. L. Howes, J. E. Lynch, M. J. Lynch and R. C. Koch, J. Med. Chem., 1979, 22, 1483. (p) P. J. Huang and K.-H. Lee, Med. Chem. Res., 2011, 20, 1081. (q) M. Jasami, C. Simons and J. Balzarini, Nucleosides Nucleotides Nucleic Acids, 2010, 29, 535.

- 24 For related cyclizations of semi-carbazone / acids see: (a) C. Grundmann, H. Schroeder and R. Rätz, J. Org. Chem., 1958, 23, 1522. (b) H. L. Maslen, D. Hughes, M. Hursthouse, E. De Clercq, J. Balzarini and C. Simons, J. Med. Chem., 2004, 47, 5482. (c) W. L. Mitchell, P. Ravenscroft, M. L. Hill, L. J. S. Knutsen, B. D. Judkins, R. F. Newton and D. I. C. Scopes, J. Med. Chem., 1986, 29, 809. (d) Y.-L. Chen, S.-J. Chen, K.-H. Lee, B.-R. Huang and C.-C. Tzeng, Nucleoside & Nucleotides, 1993, 12, 925. See also reference 20c.
- 25 To the best of our knowledge, no synthesis using arylation of the unfunctionalized core have been reported. For the synthesis of the biaryl azauracil compounds, see: (a) S. A. El-Bahaie, M. A. Badawy, S. A. L. Abdel-Hady and Y. A. Ibrahim, *Heterocycles*, 1983, **20**, 51. (b) Y. A. Ibrahim, M. M. Eid, M. A. Badawy and S. A. L. Abdel-Hady, *J. Het. Chem.*, 1981, **18**, 953.
- 26 For synthesis and biological activities, see: (a) J. Stýskala, L. Stýskalová, J. Slouka and M. Hajdúch, Eur. J. Med. Chem., 2008, 43, 499. (b) A. Tantaqy, A.-E. Barghash, S. Badr and R. Gomaa, Heterocycl. Commun., 2013, 19, 125. For an entry in the literature on purine (and pyrimidine) analogues, see: (c) W. B. Parker, Chem. Rev., 2009, 109, 2880.