



Enantioselective Reductive Multicomponent Coupling Reactions between Isatins and Aldehydes

Journal:	Chemical Science		
Manuscript ID:	SC-EDG-06-2015-002170.R1		
Article Type:			
Date Submitted by the Author:			
Complete List of Authors:	Johnson, Jeff; University of North Carolina, Ooi, Takashi; Nagoya University, Graduate School of Engineering Uraguchi, Daisuke; Nagoya University, Graduate School of Engineering Tanaka, Naoya; Nagoya University, Graduate School of Engineering Yokosaka, Takuya; UNC Chapel Hill, Horwitz, Matthew; UNC Chapel Hill,		

SCHOLARONE™ Manuscripts

ROYAL SOCIETY OF CHEMISTRY

Chemical Science

EDGE ARTICLE

Enantioselective Reductive Multicomponent Coupling Reactions between Isatins and Aldehydes†

Received 00th January 20xx, Accepted 00th January 20xx

DOI: 10.1039/c1sc00000x

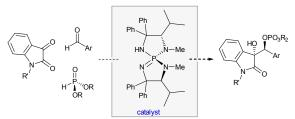
www.rsc.org/chemicalscience

Matthew A. Horwitz, ^{§a} Naoya Tanaka, ^{§b} Takuya Yokosaka, ^a Daisuke Uraguchi, ^b Jeffrey S. Johnson, ^{*a} and Takashi Ooi ^{*bc}

A metal-free stereoselective reductive coupling reaction between isatins and aldehydes is reported. The reaction relies on commercial diethyl phosphite (~€70/kg) as the stoichiometric reductant. Base-catalyzed Pudovik addition and phosphonate/phosphate rearrangement achieved polarity inversion on the isatin, and the derived carbanions were trapped by aldehydes with subsequent dialkoxyphosphinyl migration. Chiral iminophosphoranes were used as basic catalysts to achieve high diastereo- and enantioselectivities with excellent yields.

The reductive coupling of π -unsaturation is one of the powerful methods for the construction of carbon-carbon bonds. When the two coupling partners are prochiral, there exists the opportunity to establish multiple stereogenic centers concurrent with C-C bond formation. In the specific case of two carbonyl reactants, reductive coupling offers an attractive and straightforward method for the synthesis of vicinal diols, valuable building blocks in organic chemistry. A generic carbonyl reductive coupling manifold encompasses many mechanistic subtypes, but the pinacol reaction is preeminent among them. The traditional pinacol coupling entails singleelectron reduction of the carbonyl functionality to generate the corresponding ketyl radical and subsequent dimerization between two radical species. The reaction has been studied extensively using low-valent metals in this single-electron transfer manifold.²⁻⁶ Despite numerous advances, however, challenges remain: a stoichiometric superstoichiometric amount of metal agents is often required and there are sparse examples that use catalytic conditions. [4n-4r] Moreover, the nature of the mechanism can render it difficult to control both chemoselectivity (homo- versus cross coupling) and stereoselectivity, and the lack of differentiation of the nascent alcohols can be nettlesome. These precedents collectively informed our interest in developing an alternative, potentially generalizable reductive coupling strategy that utilizes a polar two-electron reaction mechanism for addressing the aforementioned issues. The purpose of this communication is to detail a new base-catalyzed cross coupling of carbonyls

a. Catalytic enantioselective three-component reductive coupling



b. Mechanistic proposal for asymmetric reductive coupling reaction

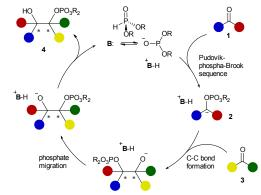


Figure 1. Stereoselective Reductive Coupling Reactions.

mediated by an economical organic reductant, diethyl phosphite; the stereochemical outcome of this multicomponent process is precisely controlled by a chiral triaminoiminophosphorane (Scheme 1a). 7,8

At the outset, we envisaged the possibility of catalytic generation of an α -oxycarbanion from a carbonyl substrate and its rapid and selective trapping with another carbonyl compound to form 1,2-diols. For substantiating this hypothesis, polarity reversal of a particular carbonyl group is of critical importance and we sought to take advantage of the phosphonate-phosphate (phospha-Brook) rearrangement to

^{a.} Department of Chemistry, The University of North Carolina at Chapel Hill, Chapel Hill, NC 27599 (USA). E-mail: jsj@unc.edu.

b. Institute of Transformative Bio-Molecules (WPI-ITbM) and Department of Applied Chemistry, Graduate School of Engineering, Nagoya University, Furo-cho D2-1, Chikusa, Nagoya 464-8602, Japan. E-mail: tooi@apchem.nagoya-u.ac.jp.

^c CREST, Japan Science and Technology Agency (JST), Nagoya University, Nagoya 464-8603, Japan.

 $[\]dagger$ Electronic Supplementary Information (ESI) available: Experimental procedures and characterizations of compounds. See DOI: 10.1039/c1sc00000x

EDGE ARTICLE Chemical Science

achieve this requisite process. Thus, a base-catalyzed sequence of Pudovik addition and phosphonate-phosphate rearrangement between ketone 1 and dialkyl phosphite was projected to lead to carbanion 2. The interception of this keyintermediate by aldehyde 3 would afford mono-protected diol 4 through dialkoxyphosphinyl migration (Scheme 1b).9 A crucial departure from prior art is the fully intermolecular nature of the coupling and the need for the phosphite to exhibit complete selectivity between the two carbonyl reactants. We reasoned that the crucial chemoselectivity issue underlying this mechanistic framework, viz. the selective generation of αoxycarbanion 2 from ketone 1, would be ensured by the inherent reversibility of Pudovik reaction and the reluctance of the aldehyde Pudovik product to undergo phospha-Brook rearrangement. In addition, absolute stereochemical guidance in the C-C bond-forming event could be provided by the conjugate acid of a suitable chiral base. In providing the conceptual blueprint for this scenario, we focused our attention on the exceptional electrophilicity and utility of αdicarbonyls.9d-g,10

Steps were initially taken to assess the feasibility of the proposed reaction in a racemic sense using achiral bases such as potassium tert-butoxide (KO^tBu). Initial trials with diethyl phosphite as the stoichiometric reductant indicated that the reaction proceeds most cleanly and efficiently when a protecting group is used on the isatin. Benzyl, allyl, and methyl protecting groups were examined using 20 mol % KO'Bu in THF at 0 °C (Table 1, (\pm) -4a- (\pm) -4c). Under these conditions, the reactions were complete in minutes with no observable intermediates (if the aldehyde is omitted from the reaction, the Pudovik-phospha-Brook product can be observed, however). 9f These experiments revealed that the benzyl protecting group provided the highest isolated yield and diastereoselectivity. We subsequently verified that para-tolualdehyde is not capable of phospha-Brook rearrangement when treated with diethyl phosphite and 20 mol % KO^tBu: only the Pudovik adduct was observed, implying that it is the isatin that is undergoing polarity reversal as we expected.

We then briefly studied the scope of the racemic reaction. The reaction gives consistently good yields for various aryl aldehydes incorporating substituents of different electronic properties (Table 1, (\pm) -4d- (\pm) -4g). At the current level of optimization, alkyl aldehydes and Boc-protected imine electrophiles were not well tolerated and only provided messy reactions. The substitution pattern of the isatin was also examined; we found that the racemic reaction is reasonably flexible in terms of isatin electronics ((\pm) -4h- (\pm) -4k).

Efforts were next directed to the development of the enantioselective variant. [12] We were encouraged to find that when we used the chiral iminophosphorane (C1), we obtained the secondary phosphate 4a with appreciable enantioenrichment (er 89.5:10.5), although the diastereoselectivity was poor (Table 2, entry 1). Gratifyingly, we found that upon lowering the temperature to -78 °C, phosphate 4a was obtained in 82% yield, 15:1 diastereoselectivity and an er of 96.5:3.5 (entry 2). Using the same temperature, we proceeded to evaluate the effect of the catalyst structure (entries 3 to 6), but ultimately concluded

Table 1 Three Component Reductive Coupling: Racemic.^a

^a All reactions were run on 0.2 mmol scale, using 1.1 equiv of dialkylphosphite and 5.0 equiv of aldehyde. % Yields refer to isolated yields. All d.r. and % yield values are the averages of two trials. Reactions were run until complete as adjudged by TLC. ^b % Yield determined by crude ¹H NMR using mesitylene as an internal standard. Products derived from apparent retro-reaction significantly diminished the isolated yield; therefore, this substrate was not selected for further study.

(±)-4h

(X = F)

(±)-4i

(±)-4j

(±)-4k

Table 2 Optimization of the Asymmetric Catalytic Reductive Coupling.

entry	T (°C)	catalyst	d.r.	e.r.	% conv.
1	0	C1	3.4:1	89.5:10.5	96
2	-78	C1	15:1	96.5:3.5	82
3	-78	C2	n.a.	n.a.	18
4	-78	C3	n.a.	n.a.	15
5	-78	C4	n.a.	n.a.	12
6	-78	C5	7.9:1	86:14	80

^a All reactions were conducted on a 0.1 mmol scale, using 1.1 equiv of dialkylphosphite and 5.0 equiv of 4-tolualdehyde. Argon was used to purge the reaction flasks. All d.r., e.r., and % conversion values are the average of two trials. n.a. = not analyzed.

that α -branching in ligand substituent R is essential for promoting the desired transformations and the valine-derived iminophosphorane C1 was optimal in terms of stereoselectivity and chemical yield.

The disparity between the stereoselectivities at 0 °C and – 78 °C prompted us to investigate the reversibility of the carbon-carbon bond formation via crossover experiments in that

Chemical Science EDGE ARTICLE

Table 3 Crossover Experiments Establish Reversibility.

entry	T (°C)	4a:4a-F
1	0	1.0:1.5
2	-40	1.0:1.1
3	-78	only 4a

 $^{\it a}$ Product distributions were determined by $^{\it l}H$ NMR analysis (800 MHz) of the crude mixture.

temperature range (Table 3). When racemic phosphate (\pm)-4a was subjected to standard conditions in the presence of 4-fluorobenzaldehyde, significant incorporation of that component in the form of phosphate 4a-F was observed at 0 °C and -40 °C, but no crossover was observed at -78 °C. These data support the hypothesis that the increase in enantioselectivity at -78 °C is not only a consequence of more rigorous facial discrimination of both substrates but also shutting down a stereoablative retro-aldol process that is operative at higher temperatures.

Using the optimized conditions, we evaluated the scope of the asymmetric reaction by initially looking at various isatins. While electron-deficient 5-halogenated isatins were well accommodated under the optimized conditions, use of dimethyl phosphite was indispensable for completion of the reactions with 5-methyl and methoxy isatins probably because of the slow phospha-Brook rearrangement (Table 4, **4h–4m**). [13] 6-Chloro and 7-fluoro isatins were also smoothly converted into the reductive coupling products of high stereochemical purity using appropriate phosphite (**4n** and **4o**). The absolute stereochemistry was determined at this stage by an X-ray diffraction study of phosphate **4j** (Fig. 2). [14]

For exploration of aldehyde generality, we selected 5-bromo isatin as a coupling partner in consideration of its high reactivity and advantage of having an additional functional handle at the aromatic nuclei. As included in Table 4, various *para*-substituted aromatic aldehydes were tolerated and relatively electron rich aldehydes exhibited higher reactivity and selectivity (4p-4t). Hetero-substituents at *meta*-position

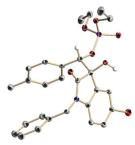


Figure 2. ORTEP diagram of **4j** (Ellipsoids displayed at 50% probability. Calculated hydrogen atoms except for that attached to the stereogenic carbon atom are omitted for clarity. Black: carbon, Red: oxygen, Purple: phosphorous, Blue: nitrogen, Vermilion: bromine, White: hydrogen).

Table 4 Scope of Asymmetric Reaction.^a

^a All reactions were conducted on a 0.1 mmol scale, using 1.1 equiv of dialkylphosphite and 5.0 equiv of ArCHO. Argon was used to purge the reaction flasks. % Yields refer to isolated yields. All d.r., e.r., and % yield values are the average of two trials. ^b 15 mol% of catalyst was used. ^c 2.2 equiv of dialkylphosphite was used.

slightly affected the stereochemical outcome (4u-4w). For sterically demanding *ortho*-substituted aldehydes, dimethyl

EDGE ARTICLE Chemical Science

phosphite was needed to accelerate the reaction and virtually complete stereocontrol could be achieved (4x-4z).

In summary, we have developed a highly stereoselective, fully organic multicomponent coupling reaction between isatins and aldehydes with dialkyl phosphite as an economical reductant. The advantages of extending the reductive coupling into a two-electron manifold are manifest, and the mechanistic framework established herein may be applicable to other stereoselective reductive carbon-carbon bond constructions. Efforts to exploit this reaction paradigm in other systems are ongoing in our laboratories.

Acknowledgements

Financial support to TO, DU, and NT was provided by CREST-JST, a Grant-in-Aid for Scientific Research on Innovative Areas "Advanced Molecular Transformations by Organocatalysts" from MEXT, Program for Leading Graduate Schools "Integrative Graduate Education and Research Program in Green Natural Sciences" in Nagoya University, and Grants of JSPS for Scientific Research. NT acknowledges JSPS for financial support. Financial support to JSJ, MH, and TY was provided by Award R01 GM103855 from the National Institute of General Medical Sciences and a JSPS Research Fellowship for Young Scientists (TY).

Notes and references

- § These authors contributed equally.
- For example: a) F. Ramirez, N. B. Desai, N. Ramanathan, Tetrahedron Lett. 1963, 4, 323-328. b) T. Mukaiyama, H. Sugimura, T. Ohno, S. Kobayashi, Chem. Lett. 1989, 18, 1401-1404. c) S. N. Greszler, J. S. Johnson, Org. Lett. 2009, 11, 827-830
- Reviews: a) B. S. Terra, F. Macedo Jr., Arkivoc 2012, 134-151. b) A. Chatterjee, N. N. Joshi, Tetrahedron 2006, 62, 12137-12158.
- 3 Seminal papers on cross pinacol reactions with low-valent metal reagents: a) J. E. McMurry, L. R. Krepski, *J. Org. Chem.* 1976, **41**, 3929-3930. b) J. E. McMurry, *Chem. Rev.* 1989, **89**, 1513-1524.
- Developments toward using aldehydes as coupling partners in stereoselective reductive coupling reactions: a) P. M. Takahara, J. H. Freudenberger, A. W. Konradi, S. F. Pedersen, Tetrahedron Lett. 1989, 30, 7177-7180. b) J. H. Freudenberger, A. W. Konradi, S. F. Pedersen, J. Am. Chem. Soc. 1989, 111, 8014-8016. c) R. Annunziata, M. Cinquini, F. Cozzi, P. Giaroni, Tetrahedron: Asymmetry 1990, 1, 355-358. d) R. Annunziata, M. Cinquini, F. Cozzi, P. Giaroni, M. Benaglia, Tetrahedron 1991, 47, 5737-5758. e) R. Annunziata, M. Benaglia, M. Cinquini, F. Cozzi, P. Giaroni, J. Org. Chem. 1992, 57, 782-784. f) A. W. Konradi, S. F. Pedersen, J. Org. Chem. 1990, 55, 4506-4508. g) A. W. Konradi, S. J. Kemp, S. F. Pedersen, J. Am. Chem. Soc. 1994, 116, 1316-1323. h) J. Park, S. F. Pedersen, J. Org. Chem. 1990, **55**, 5924-5926. i) F. R. Askham, K. M. Carroll, J. Org. Chem. 1993, 58, 7328-7329. j) H. Yoda, K. Matsuda, H. Nomura, K. Takabe, Tetrahedron Lett. 2000, 41, 1775-1779. k) K. Takai, K. Nitta, K. Utimoto, Tetrahedron Lett. 1988, 29, 5263-5266. l) K. Takai, R. Morita, C. Toratsu, Angew. Chem. Int. Ed. 2001, 40, 1116-1119. m) K. Takai, R. Morita, H. Matsushita, C. Toratsu, *Chirality* 2003, **15**, 17-23. n) R. K.

Boeckman Jr., R. A. Hudack Jr., *J. Org. Chem.* 1998, **63**, 3524-3525. o) M. Jung, U. Groth, *Synlett* 2002, 2015-2018. p) U. Groth, M. Jung, T. Vogel, *Chem. Eur. J.* 2005, **11**, 3127-3135. q) S. Fischer, U. Groth, M. Jung, M. Lindenmaier, T. Vogel, *Tetrahedron Lett.* 2005, **46**, 6679-6682. r) N. Miyoshi, T. Fukuma, M. Wada, *Chem. Lett.* 1995, **24**, 999-1000. s) H. Maekawa, Y. Yamamoto, H. Shimada, K. Yonemura, I. Nishiguchi, *Tetrahedron Lett.* 2004, **45**, 3869-3872. t) V. Nair, S. Ros, C. N. Jayan, N. P. Rath, *Tetrahedron Lett.* 2002, **43**, 8967-8969. u) Y.-S. Yang, Z.-L. Shen, T.-P. Loh, *Org. Lett.* 2009, **11**, 2213-2215. v) N. Kise, Y. Shiozawa, N. Ueda, *Tetrahedron* 2007, **63**, 5415-5426. w) N. Takenaka, G. Xia, H. Yamamoto, *J. Am. Chem. Soc.* 2004, **126**, 13198-13199. x) X.-F. Duan, J.-X. Feng, G.-F. Zi, Z.-B. Zhang, *Synthesis* 2009, 277-282.

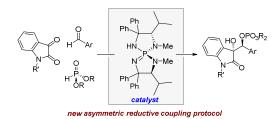
- 5 R. Fittig, Justus Liebigs Ann. Chem. 1859, 110, 23-45.
- Recent developments in using ketones in pinacol reactions: a)
 S. Matsukawa, Y. Hinakubo, *Org. Lett.* 2003, 5, 1221-1223.
 b) L. Shi, C.-A. Fan, Y.-Q. Tu, M. Wang, F.-M. Zhang, *Tetrahedron* 2004, 60, 2851-2855. c) H. C. Aspinall, N. Greeves, C. Valla, *Org. Lett.* 2005, 7, 1919-1922.
- 7 a) D. Uraguchi, T. Ito, T. Ooi, J. Am. Chem. Soc. 2009, 131, 3836-3837. b) D. Uraguchi, T. Ito, S. Nakamura, T. Ooi, Chem. Sci. 2010, 1, 488-490.
- a) D. Uraguchi, T. Ooi, J. Synth. Org. Chem. Jpn. 2010, 68, 1185-1194. b) D. Uraguchi, K. Yoshioka, Y. Ueki, T. Ooi, J. Am. Chem. Soc. 2012, 134, 19370-19373. c) D. Uraguchi, R. Tsutsumi, T. Ooi, J. Am. Chem. Soc. 2013, 135, 8161-8164. d) D. Uraguchi, S. Nakamura, H. Sasaki, Y. Konakade, T. Ooi, Chem. Commun. 2014, 50, 3491-3493. e) H. Krawczyk, M. Dzięgielewski, D. Deredas, A. Albrecht, L. Albrecht, Chem. Eur. J. 2015, 21, 10268-10277.
- Phosphonate-phosphate rearrangement from phosphonates: a) C. C. Bausch, J. S. Johnson, Adv. Synth. Catal. 2005, 347, 1207-1211. b) A. S. Demir, Ö. Reis, A. C. İğdir, İ. Esiringü, S. Eymur, J. Org. Chem. 2005, 70, 10584-10587. Phosphonate-phosphate rearrangements from αhydroxy trialkyl phosphonoacetates: c) M. T. Corbett, D. Uraguchi, T. Ooi, J. S. Johnson, Angew. Chem. Int. Ed. 2012, **51**, 4685-4689. Addition of phosphite to α -keto amides followed by phosphonate-phosphate rearrangement and intramolecular trapping: d) A. Kondoh, T. Aoki, M. Terada, Org. Lett. 2014, 16, 3528-3531. Phosphite addition and rearrangement with protonation: e) M. Hayashi, S. Nakamura, Angew. Chem. Int. Ed. 2011, 50, 2249-2252. f) L. Wang, Z. Yao, F. Xu, Q. Shen, Heteroatom Chem. 2012, 23, 449-456. g) W. Fang, G.-G. Liu, X.-F. Huang, J. Jia, X.-W. Wang, Chin. J. Org. Chem. 2014, 34, 1177-1182.
- For example: a) J. K. Whitesell, A. Bhattacharya, D. A. Aguilar, K. Henke, J. Chem. Soc., Chem. Commun. 1982, 989-990. b) D. A. Evans, C. S. Burgey, M. C. Kozlowski, S. W. Tregay, J. Am. Chem. Soc. 1999, 121, 686-699. c) L. Peng, L.-L. Wang, J.-F. Bai, L.-N. Jia, Q.-C. Yang, Q.-C. Huang, X.-Y. Xu, L.-X. Wang, Tetrahedron Lett. 2011, 52, 1157-1160. d) C. G. Goodman, M. M. Walker, J. S. Johnson, J. Am. Chem. Soc. 2015, 137, 122-125.
- 11 With respect to aldehyde electrophiles, we examined linear and alpha-branched alkyl aldehydes and observed slow conversion affording a mixture of unidentified products, together with a certain amount of the aldehyde Pudovik product and the desired mono-protected diol.
- 12 We studied a number of cinchona alkaloid-derived catalysts, as well as hydrogen-bonding catalysts of other types (ureas, thioureas, cyclopropyl imines) and found low levels of stereoselectivity and unacceptable isolated yields.
- 13 We were able to detect the formation of the Pudovik adduct with larger phosphites, implicating steric effects as being

Chemical Science EDGE ARTICLE

important in determining the rate of phosphonate-phosphate rearrangement.

14 Crystallographic data (excluding structure factors) for phosphate **4j** have been deposited with the Cambridge Crystallographic Data Centre as supplementary publication no. CCDC-1055582. Copies of the data can be obtained free of charge on application to CCDC, 12 Union Road, Cambridge CB2 1EZ, UK (fax: (+44) 1223-336-033; e-mail: deposit@ccdc.cam.ac.uk).

Table of Contents Entry



Enantioselective Reductive Multicomponent Coupling Reactions between Isatins and Aldehydes

Matthew A. Horwitz, Naoya Tanaka, Takuya Yokosaka, Daisuke Uraguchi, Jeffrey S. Johnson,* and Takashi Ooi*

A reductive coupling of two different carbonyls via a polar twoelectron reaction mechanism was develped and the stereochemical outcome of this multicomponent process is precisely controlled by a chiral triaminoiminophosphorane.