Chemical Science

Accepted Manuscript



This is an *Accepted Manuscript*, which has been through the Royal Society of Chemistry peer review process and has been accepted for publication.

Accepted Manuscripts are published online shortly after acceptance, before technical editing, formatting and proof reading. Using this free service, authors can make their results available to the community, in citable form, before we publish the edited article. We will replace this Accepted Manuscript with the edited and formatted Advance Article as soon as it is available.

You can find more information about *Accepted Manuscripts* in the **Information for Authors**.

Please note that technical editing may introduce minor changes to the text and/or graphics, which may alter content. The journal's standard <u>Terms & Conditions</u> and the <u>Ethical guidelines</u> still apply. In no event shall the Royal Society of Chemistry be held responsible for any errors or omissions in this *Accepted Manuscript* or any consequences arising from the use of any information it contains.



www.rsc.org/chemicalscience

ARTICLE TYPE

Asymmetric C–H Functionalization of Cyclopropanes Using Isoleucine-**NH₂ Bidentate Directing Group**

Jinhee Kim,^{a,b} Mikyung Sim,^{a,b} Namhoon Kim,^{a,b} and Sungwoo Hong*^{b,a}

Received (in XXX, XXX) Xth XXXXXXXX 20XX, Accepted Xth XXXXXXXX 20XX 5 DOI: 10.1039/b000000x

Systematic investigation of substrate-bound a-amino acid auxiliaries has resulted in catalytic asymmetric C-H functionalization of cyclopropanes enabled by amino acid amide as chiral bidentate directing groups. The use of an Ile-NH₂

¹⁰ auxiliary embedded in the substrate could provide excellent levels of asymmetric induction (diastereomeric ratio of up to 72:1) in the Pd(II)-catalyzed β -methylene C(sp³)-H bond activation of cyclopropanes and cross-coupling with aryl iodides.

Introduction

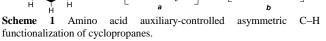
- 15 Transition-metal-catalyzed direct and regioselective C-H bond activation/functionalization is a highly efficient and straightforward tool that is useful in the field of organic synthesis and total synthesis.¹ To achieve highly selective C–H activation, the directing group embedded in the substrate must coordinate to
- 20 a transition-metal center in a configuration that allows for the cleavage of a specific C-H bond, generally via the efficient formation of 5- or 6-membered metallacyclic intermediates.² Since the novel discovery by Daugulis' group, powerful bidentate directing groups, such as 8-aminoquinoline and picolinamide
- 25 auxiliaries have been widely used in the activation of both C(sp²)–H and C(sp³)–H bonds.³ Bidentate directing groups have received considerable attention by granting favorable properties to the metalated complex, thus enabling new types of catalytic transformations that are known to be difficult with conventional
- ³⁰ monodentate systems.⁴ For improving convenience and efficiency, the development of new types of bidentate directing groups has been the subject of intensive research in many groups.⁵ Recently, Chatani's group accomplished ortho-C(sp²)-H activation using α -amino ester moieties as bidentate directing groups.⁶ Moreover,
- 35 Yu and coworkers demonstrated that the amino acid moiety of peptides can promote the functionalization of C(sp³)-H bonds in a number of peptides.⁷

Elegant examples of the diastereoselective functionalization of unactivated $C(sp^3)$ -H in chiral substrates were revealed by 40 Corey,^{3b} Daugulis^{3q} and Chen' groups.^{3d,3m} Moreover, the remarkable achievements in catalytic asymmetric C-H activation have been demonstrated using chiral auxiliary⁸ and chiral ligand.⁹ We hypothesized that an appropriate chiral bidentate directing group embedded in the substrate could induce high levels of

45 stereocontrol during C-H functionalization via a steric repulsion model. As an outgrowth of these studies, we selected α -amino acid moieties as chiral bidentate directing groups in the context of

diastereotopic β-methylene $C(sp^3)-H$ the bonds functionalization/arylation enabling of cyclopropanes, 50 stereoselective installation of an aryl group and construction of new stereogenic centers (Scheme 1). Cyclopropane is a privileged class of structures found in many biologically active molecules.¹⁰ In this regards, transition-metal-catalyzed asymmetric C-H arylation of cyclopropanes has been the focus of great research 55 interest.^{9,11} Moreover, functionalized cyclopropanes bearing amino acid moiety are widely used as a conformational restricting linker in medicinal chemistry.^{10d,e} Herein, we report the first example of chiral bidentate auxiliary-controlled diastereoselective $C(sp^3)$ -H bond activation/cross-coupling of cyclopropanes. From 60 a conceptual viewpoint, the ability of a substrate-bound α -amino acid auxiliary promote diastereoselective C-H to functionalization is intriguing because the amino acid moiety derived from readily available chiral pools plays not only the role as a bidentate directing group, but also as a chiral auxiliary to 65 provide efficient stereocontrol during C(sp³)-H bond functionalization. As a consequence, high levels of asymmetric induction could be expected in the $C(sp^3)$ -H functionalization of cyclopropanes controlled by a chiral bidentate directing group.





Results and discussion

To test these hypotheses, we began our studies by investigating 75 the direct β -methylene C(sp³)–H functionalization of a cyclopropane framework bearing a valine moiety as a potential directing group. Initially, we performed on a diastereoselective C-H arylation with iodobenzene using Pd(OAc)₂ (10 mol%) and K₂CO₃ as a base in *t*-Amyl-OH at 100 °C for 24 h (Table 1). Our 80 early investigations were discouraging because of the lack of reactivity of the L-valine directing group (1a) (entry 1). Subsequently, several other auxiliaries, such as ester (1b), tetrazole (1c), and amino acid amide groups (1d, 1e, 1f), were investigated for feasibility as directing groups on C(sp³)-H 85 arylation. Usage of ester or tetrazole moieties as directing groups

was unsuccessful on C-H activation/C-C bond formation (entries 2, 3). Intriguingly, the $C(sp^3)$ -H bond activation of a substrate containing a Val-NHMe auxiliary (1d) occurred effectively to afford the desired cis-substituted phenylcyclopropane product

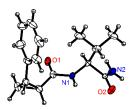
- 5 with a 26% yield and high diastereoselectivity (entry 4, d.r =8.1:1). This preliminary work prompted us to scrutinize additional types of amino acid amides as stereogenic directing groups. Further investigations revealed that having the Val-NH₂ group (1f) was crucial for obtaining higher reactivity and
- ¹⁰ diastereoselectivity (entry 6, 60%, d.r = 8.5:1). The Val–NMe₂ group (1e) attached to the substrate led to a complete loss of reactivity (entry 5), indicating the favorable property of an NH₂ motif on coordination in the active complex. We therefore decided to employ Val–NH₂ (1f) as a directing group for further
- 15 optimization; representative catalytic systems for the crosscoupling are listed in Table 1 (entries 6-11).¹² In general, an approximate 4.3:1 mixture of mono- and diarylated products were obtained with the substrate 1f containing Val-NH₂ at 100 °C. Attempts to improve the conversion in a higher temperature
- 20 (120 °C, entry 7) resulted in an increased proportion of the diarylated product (81%, mono/di = 2.5:1, d.r = 6.3:1) with mixtures of poly arylated by-products¹³ (~10%). Several solvents were also evaluated and the use of t-Amyl-OH as the solvent was necessary to achieve a higher conversion. The use of AgOAc
- 25 (entry 9) which was employed previously in arylation reactions,10d-e provided lower product yield (20%) along with recovery of the remaining starting material (58%). Alternative arylating coupling partners, such as diphenyliodonium salt³⁰ failed to improve reaction efficiency (entry 10). With the use of
- 30 1.5 equiv of iodobenzene, the reaction could reach full conversion to provide mono- and diarylated products in yields of 71 and 16%, respectively with only negligible amount of the undesired by-products. Thus, the best results were obtained with a substrate (1 equiv) with iodobenzene (1.5 equiv), Pd(OAc)₂ (10
- 35 mol%), and K₂CO₃ (2 equiv) in *t*-Amyl-OH (0.5 M) at 100 °C to give the monoarylation product (71%) with high diastereoselectivity (d.r = 8.6:1) (entry 11). The structure of major diastereomer 2a (Val-NH₂ derivative) was unambiguously verified by H NMR and X-ray crystallographic analyses (Figure 40 1).

Table 1 Screening of potential bidentate chiral auxiliary for C-H arylation with iodobenzene.^a

| | `N ^{∠R} + Ph−X H | Pd(OAc) ₂ (10 mol%) base <i>t</i> -Amyl-OH | $- \bigvee_{Ph 2a}^{O} \bigvee_{Ph 2a}^{N}$ | + ^{Ph} | |
|-----------|------------------------------|--|---|-----------------|---------------------------------|
| entr y | R | PhX (equiv) | Base (equiv) | Temp | Yield ^b $(d.r)^c$ |
| 1 | ъ ла ОН 1а О | PhI (3) | K ₂ CO ₃ (2.5) | 100 | trace |
| 2 | OMe 1b ^O | PhI (3) | K ₂ CO ₃ (2.5) | 100 | NR |

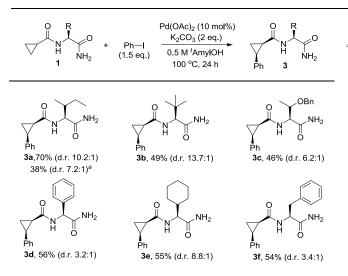
| 3 | HN-N 1c | PhI (3) | K ₂ CO ₃ (2.5) | 100 | NR |
|--------|---|--------------------------|--------------------------------------|-----|----------------|
| 4 | ישלי אין אין אין אין אין אין אין אין אין אי | PhI (3) | K ₂ CO ₃ (2.5) | 100 | 26% (8.1:1) |
| 5 | vyy teO 1eO | PhI (3) | K ₂ CO ₃ (2.5) | 100 | NR |
| 6 | | PhI (3) | K ₂ CO ₃ (2.5) | 100 | 60% (8.5:1) |
| 7 | \checkmark | PhI (3) | K ₂ CO ₃ (2.5) | 120 | 58% (6.3:1) |
| 8 | NH2 | PhI (3) | K ₂ CO ₃ (2.5) | 80 | 12% |
| 9 | 1f ^Ö | PhI (4) | AgOAc (2.5) | 100 | 20% |
| 10 | | Ph ₂ IOTf (2) | K ₂ CO ₃ (3) | 100 | 33% |
| 11^d | | PhI (1.5) | $K_{2}CO_{3}(2)$ | 100 | 71% (8.6:1) |

^aSubstrate (1.0 equiv), Pd(OAc)₂ (10 mol%), K₂CO₃ (2.5 equiv), ArX in t-Amyl-OH (0.5 M). ^bIsolated yields of monoarylation products. ^cThe d.r was determined by HPLC analysis. ^dMono- and diarylation products (4.5:1) were observed by NMR analysis.



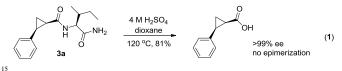
45 Figure 1 X-ray crystal structure for compound 2a (Val–NH₂ derivative).

Having identified that the N-nonsubstituted -CONH₂ moiety was crucial for achieving both high reactivity and diastereoselectivity, we further explored the effect of steric bulk so at the α -position of amino acid amides on the selectivity. For this purpose, substrates bearing a range of R substituents were examined and chiral auxiliaries featuring sterically bulky side chains appear to be essential for achieving high levels of stereoselectivity (Scheme 2). Importantly, the replacement of an 55 isopropyl group (d.r = 8.6:1) at the α -position of the amino acid amide with sterically demanding isobutyl and t-butyl groups produced the corresponding products 3a and 3b with higher diastereoselectivity (d.r = 10.2:1 for **3a**, d.r = 13.7:1 for **3b**). Further studies revealed that the isobutyl and t-butyl groups 60 present on the substrates gave superior results to those with benzyloxy ethyl (3c), phenyl (3d), cyclohexyl (3e), or benzyl (3f) groups. Of the various chiral auxiliaries that were tested, the Ile- NH_2 moiety (3a) was selected as a bidentate directing group considering both yield and diastereoselectivity. In order to gain 65 insight of the influence of diarylation process on diastereoselectivity, a reaction profile was performed by monitoring the conversion to 3a under standard conditions (See Table S4 in the Supporting Information for more details). The increase of d.r. from 7.2:1 (after 1 h) to 10.2:1 (after 24 h) was 70 observed, which suggests that favorable second arylation of the minor stereoisomer may contribute, in part, to the overall diastereoselectivity observed.



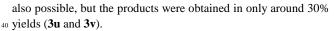
Scheme 2 Influence of side chain on C–H arylation. Substrate (1.0 equiv), Pd(OAc)₂ (10 mol%), K₂CO₃ (2.0 equiv), PhI (1.5 equiv) in *t*-Amyl-OH (0.5 M) at 100 °C for 24 h: isolated yields of monoarylation products after ⁵ purification by silica gel chromatography. The d.r was determined by HPLC analysis. In general, mixtures of mono- and diarylation products (4.0–4.5:1) were observed by NMR analysis. ^aAfter 1 h: NMR yield of monoarylation products (See Table S4 in the Supporting Information for more details).

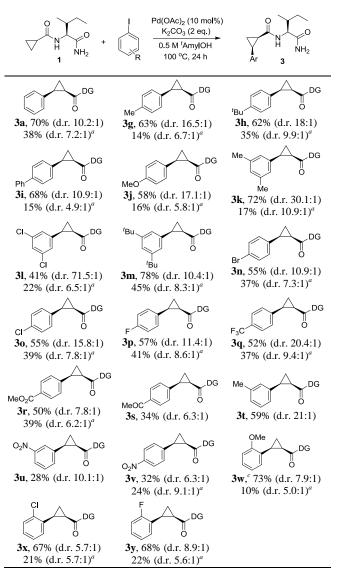
¹⁰ The directing group is removable and the hydrolysis of the amino acid amide group of **3a** occurred smoothly under the acidic conditions to afford arylated cyclopropanecarboxlic acid (81%) with conservation of the stereogenic centers (**eq 1**).^{14,15}



Having established that the Pd(II)-catalyzed highly diastereoselective C–H arylation of cyclopropanes was enabled by the Ile-NH₂ directing group, the scope of aryl iodides was studied with a range of functional groups such as phenyl, ²⁰ methoxy, ketone, ester, alkyl, halides, and trifluoromethyl that could be used as a useful synthetic handle for the further transformations. We were delighted to observe that substitution with both electron-donating- (Me–, 'Bu–, and OMe–) and electron-withdrawing groups (F–, Cl–, Br–, CG₃–, CO₂Me–, and

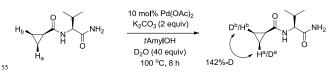
- ²⁵ COMe–) on the aryl iodides were viable under the reaction conditions to afford the corresponding products with high levels of diastereoselectivity summarized in Scheme 3. In addition, the major isomer could be easily isolated by silica gel chromatography. Outstanding diastereoselectivities could be
- ³⁰ achieved in the reactions of 3,5-disubstituted iodobenzenes (d.r = 30.1:1 for **3k**, d.r = 71.5:1 for **3l**). The chemoselective coupling with bromo iodobenzene afforded the synthetically important **3n** for further synthetic elaboration. The position of substituents in iodobenzene did not show much change in the reactivity. Notably,
- ³⁵ aryl iodides with *ortho*-substituents, such as OMe, Cl, and F were also compatible with the reaction conditions to afford the corresponding products (**3w**–**y**) with good yields (67–73%). Expanding the scope to the nitro-substituted iodobenzenes was





Scheme 3 Substrate scope. Substrate (1.0 equiv), Pd(OAc)₂ (10 mol%), K₂CO₃ (2.0-2.5 equiv), Ar-I (1.5-3.0 equiv) in *t*-Amyl-OH (0.5 M) at 100 °C for 24 h: isolated yields of monoarylation products. The d.r was ⁴⁵ determined by HPLC analysis. In general, mixtures of mono- and diarylation products (4.0–4.6:1) were observed by NMR analysis. ^bAfter 1 h: NMR yield of monoarylation products. ^c120 °C.

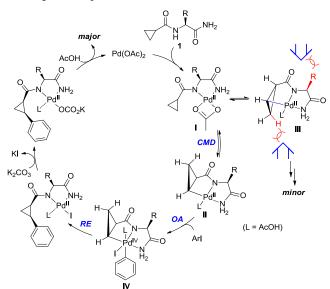
Although severe peak overlap occurs in the NMR spectra of two diastereotopic hydrogens, significant level of di-deuterated ⁵⁰ product (>40%) was observed when the reaction mixture was treated with D₂O under the optimized conditions and in the absence of aryl iodide (Scheme 4).¹² This controlled H/D exchange study implies a facile C–H activation process for both diastereotopic hydrogens of cyclopropanes.



Scheme 4 H/D exchange studies.

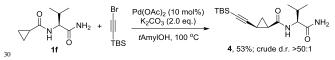
We proposed one of the possible reaction mechanisms involving Ile-NH₂ auxiliary-controlled asymmetric C–H functionalization in which a Pd(II)/Pd(IV)¹⁶ catalytic cycle is invoked (Scheme 5). The coordination of two nitrogen atoms to s the Pd catalyst generates a palladium amide **I**. Subsequently, the

- cleavage of $C(sp^3)$ –H bond on cyclopropane through concerted metalation deprotonation (CMD) process produces the palladacycle complex **II** and **III**, which may exist in equilibrium.¹⁷ The diastereoselectivity of arylation could occur
- ¹⁰ either at the C–H activation step or at the oxidative addition step. At this stage, the diastereoselectivity can be assumed to be established at the oxidative addition step under Curtin–Hammett control¹⁸ because the C–H activation process of both diastereotopic hydrogens is relatively facile (Scheme 4). The
- ¹⁵ oxidative addition of aryl iodide to **II** affords Pd(IV) intermediate **IV**,¹⁹ which then undergoes reductive elimination followed by protonation leading to the formation of the arylated product. On the other hand, the oxidative addition process for insertion of aryl iodide into Pd complex **III** appears to be less feasible because the
- ²⁰ R substituent and the methylene group of cyclopropane cause blocking of the top and bottom faces.



Scheme 5 Mechanistic considerations for Pd-catalyzed diastereoselective C–H activation of cyclopropanes.

²⁵ Furthermore, we preliminarily investigated the diastereoselective C–H alkynylation and observed that **1f** reacted with bromoalkyne under the same reaction conditions,²⁰ resulting in the single diastereomer **4** in 53% yield along with 44% of unreacted starting material (Scheme 6).



Scheme 6 C-H alkynylation.

Conclusions

In summary, we have developed Pd(II)-catalyzed highly diastereoselective β -methylene C(sp³)–H bond activation/C–H

as arylation of cyclopropanes enabled by the Ile-NH₂ directing group. This study represents the first systematic investigation of substrate-bound α -amino acid amides as chiral bidentate directing groups in the asymmetric C(sp³)–H functionalization of cyclopropanes. The present reactions demonstrated a broad range 40 of substrate scope and permitted for selective installation of a variety of substituted on cyclopropanes. Further developments to extend this methodology to other substrates and detailed mechanistic studies are underway.

Acknowledgements

⁴⁵ This research was supported financially by Institute for Basic Science (IBS-R010-G1).

Notes and references

^aDepartment of Chemistry, Korea Advanced Institute of Science and Technology, Daejeon, 305-701, Korea

⁵⁰ ^bCenter for Catalytic Hydrocarbon Functionalization, Institute for Basic Science (IBS), Daejeon, 305-701, Korea E-mail: hongorg@kaist.ac.kr

† Electronic Supplementary Information (ESI) available: See DOI: 10.1039/b000000x/

- For selected recent reviews on C-H activation, see: a) J. Wencel-Delord, T. Dröge, F. Liu, F. Glorius, *Chem. Soc. Rev.* 2011, 40, 4740. b)
 W. Shi, C. Liu, A. Lei, *Chem. Soc. Rev.* 2011, 40, 2761. c) L. McMurray,
 F. O'Hara, M. J. Gaunt, *Chem. Soc. Rev.* 2011, 40, 1885. d) D. A. Colby,
 R. G. Bergman, J. A. Ellman, *Chem. Rev.* 2010, 110, 624. e) L.-M. Xu,
- ⁶⁰ B.-J. Li, Z. Yang, Z.-J. Shi, *Chem. Soc. Rev.* **2010**, *39*, 712. f) C.-J. Li, *Acc. Chem. Res.* **2009**, *42*, 335. g) X. Chen, K. M. Engle, D.-H. Wang, J.-Q. Yu, *Angew. Chem. Int. Ed.* **2009**, *48*, 5094. h) R. Giri, B.-F. Shi, K. M. Engle, N. Maugel, J.-Q. Yu, *Chem. Soc. Rev.* **2009**, *38*, 3242. i) C. S. Yeung, V. M. Dong, *Chem. Rev.* **2011**, *111*, 1215. j) S.-H. Cho, J. Y. Kim,
- ⁶⁵ J. Kwak, S. Chang, *Chem. Soc. Rev.* **2011**, 40, 5068. k) L. Ackermann, R. Vicente, A. R. Kapdi, *Angew. Chem. Int. Ed.* **2009**, 48, 9792. l) J. A. Ashenhurst, *Chem. Soc. Rev.* **2010**, 39, 540. m) P. B. Arockiam, C. Bruneau, P. H. Dixneuf, *Chem. Rev.* **2012**, 112, 5879. n) G. Song, F. Wang, X. Li, *Chem. Soc. Rev.* **2012**, 41, 3651. o) D. Alberico, M. E. Scott, Communication of the statement of the st
- ⁷⁰ M. Lautens, *Chem. Rev.* **2007**, *107*, 174. p) H. M. L. Davies, Y. Lian, *Acc. Chem. Res.* **2012**, *45*, 923. q) J. Mousseau, A. B. Charette, *Acc. Chem. Res.* **2013**, *46*, 412. r) S. I. Kozhushkov, L. Ackermann, *Chem. Sci.* **2013**, *4*, 886.

2. For recent reviews on chelation-assisted C-H functionalization, see: a) 75 T. W. Lyons, M. S. Sanford, *Chem. Rev.* **2010**, *110*, 1147. b) K. M. Engle,

- 75 I. W. Lyons, M. S. Saniord, *Chem. Rev.* **2010**, *110*, 1147. b) K. M. Engle, T.-S. Mei, M. Wasa, J.-Q. Yu, *Acc. Chem. Res.* **2012**, *45*, 788. c) D. A. Colby, A. S. Tsai, R. G. Bergman, J. A. Ellman, *Acc. Chem. Res.* **2012**, *45*, 814.
- Selected recent examples: a) V. G. Zaitsev, D. Shabashov, O. Daugulis,
 J. Am. Chem. Soc. 2005, 127, 13154. b) B. V. S. Reddy, L. R. Reddy, E. J. Corey, Org. Lett. 2006, 8, 3391. c) D. Shabashov, O. Daugulis, J. Am. Chem. Soc. 2010, 132, 3965. d) Y. Feng, G. Chen, Angew. Chem. Int. Ed. 2010, 49, 958. e) G. He, G. Chen, Angew. Chem. Int. Ed. 2011, 50, 5192.
- f) S.-Y. Zhang, G. He, W. A. Nack, Y. Zhao, Q. Li, G. Chen, J. Am. *Schem. Soc.* 2013, 135, 2124. g) Y. Aihara, N. Chatani, J. Am. Chem. Soc.
 2013, 135, 5308. h) M. Nishino, K. Hirano, T. Satoh, M. Miura, Angew. *Chem. Int. Ed.* 2013, 52, 4457. i) R. Shang, L. Ilies, A. Matsumoto, E. Nakamura, J. Am. Chem. Soc. 2013, 135, 6030. j) T. Truong, K. Klimovica, O. Daugulis, J. Am. Chem. Soc. 2013, 135, 9342. k) L. D.
- ⁹⁰ Tran, J. Roane, O. Daugulis, Angew. Chem. Int. Ed. **2013**, 52, 6043. 1) S. Asako, L. Ilies, E. Nakamura, J. Am. Chem. Soc. **2013**, 135, 6030. m) S.-Y. Zhang, Q. Li, G. He, W. A. Nack, G. Chen, J. Am. Chem. Soc. **2013**, 135, 12135. n) T. Matsubara, S. Asako, L. Ilies, E. Nakamura, J. Am. Chem. Soc. **2014**, 136, 646. o) Y. Aihara, N. Chatani, J. Am. Chem. Soc.
- 95 2014, 136, 898. p) F. Pan, P.-X. Shen, L.-S. Zhang, X. Wang, Z.-J. Shi, Org. Lett. 2013, 15, 4758. q) L. D. Tran, O. Daugulis, Angew. Chem. Int. Ed. 2012, 51, 5188.

4. a) G. Rouquet, N. Chatani, *Angew. Chem. Int. Ed.* **2013**, *52*, 11726. b) M. Corbet, F. De Campo, *Angew. Chem. Int. Ed.* **2013**, *52*, 9896.

- a) M. Shang, S.-Z. Sun, H.-X. Dai, J.-Q. Yu, J. Am. Chem. Soc. 2014, 136, 3354. b) M. Shang, H.-L. Wang, S.-Z. Sun, H.-X. Dai, J.-Q. Yu, J.
 Am. Chem. Soc. 2014, 136, 11590. c) R. K. Rit, M. R. Yadav, A. K. Sahoo, Org. Lett. 2012, 14, 3724. d) N. Hasegawa, V. Charra, S. Inoue, Y.
- Fukumoto, N. Chatani, J. Am. Chem. Soc. 2011, 133, 8070. e) H. Shiota,
 Y. Ano, Y. Aihara, Y. Fukumoto, N. Chatani, J. Am. Chem. Soc. 2011, 133, 14952. f) S. Inoue, H. Shiota, Y. Fukumoto, N. Chatani, J. Am.
 ¹⁰ Chem. Soc. 2009, 131, 6898.
- 6. L. C. Misal Castro, N. Chatani, Chem. Eur. J. 2014, 20, 4548.
- 7. W. Gong, G. Zhang, T. Liu, R. Giri, J.-Q. Yu, J. Am. Chem. Soc. 2014, 136, 16940.
- 8. a) R. Giri, X. Chen, J.-Q. Yu, Angew. Chem. Int. Ed. 2005, 44, 2112. b)
 15 R. Giri, J. Liang, J.-G. Lei, J.-J. Li, D.-H. Wang, X. Chen, I. C. Naggar, C. Guo, B. M. Foxman, J.-Q. Yu, Angew. Chem. Int. Ed. 2005, 44, 7420. c)
 R. Giri, Y. Lan, P. Liu, K. N. Houk, J.-Q. Yu, J. Am. Chem. Soc. 2012, 134, 14118. d) J. A. Johnson, N. Li, D. Sames, J. Am. Chem. Soc. 2002, 124, 6900. e) A. Wangweerawong, R. G. Bergman, J. A. Ellman, J. Am.
- ²⁰ Chem. Soc. 2014, 136, 8520. f) C. K. Hazra, Q. Dherbassy, J. Wencel-Delord, F. Colobert, Angew. Chem. Int. Ed. 2014, 53, 13871. g) E. E. Stache, C. A. Seizert, E. M. Ferreira, Chem. Sci. 2012, 3, 1623.
 9. a) M. Wasa, K. M. Engle, D. W. Lin, E. J. Yoo, J.-Q. Yu, J. Am. Chem. Soc. 2011, 133, 19598. b) T. Saget, N. Cramer, Angew. Chem. Int. Ed.
- 25 2012, 51, 12842. c) S. L. Kelvin, H.-Y. Fu, J.-Q. Yu, J. Am. Chem. Soc. 2015, 137, 2042.
 10. a) S. F. Martin, M. P. Dwyer, B. Hartmann, K. S. Knight, J. Org.
- Chem. 2000, 65, 1305. b) A. Gagnon, M. Duplessis, L. Fader, Org. Prep. Proc. Int. 2010, 42, 1. c) K. Cheng, Y. S. Lee, R. B. Rothman, C. M.
 ³⁰ Dersh, R. W. Bittman, A. E. Jacobson, K. Rice, J. Med. Chem. 2011, 54,
- 957. d) S. Yonezawa, T. Yamamoto, H. Yamakawa, C. Muto, M. Hosono, K. Hattori, K. Higashino, T. Yutsudo, H. Iwamoto, Y. Kondo, M. Sakagami, H. Togame, Y. Tanaka, T. Nakano, H. Takemoto, M. Arisawa, S. Shuto, J. Med. Chem. 2012, 55, 8838. e) P. B. Sampson, Y. Liu, N. K.
- ³⁵ Patel, M. Feher, B. Forrest, S.-W. Li, L. Edwards, R. Laufer, Y. Lang, F. Ban, D. E. Awrey, G. Mao, O. Plotnikova, G. Leung, R. Hodgson, J. Mason, X. Wei, R. Kiarash, E. Green, W. Qiu, N. Y. Chirgadze, T. W. Mak, G. Pan, H. W. Pauls, *J. Med. Chem.* **2012**, *55*, 8838. f) A. Reichelt, S. F. Martin, *Acc. Chem. Res.* **2006**, *39*, 433.
- ⁴⁰ 11. a) R. Parella, B. Gopalakrishnan, S. A. Babu, Org. Lett. 2013, 15, 3238. b) N. Hoshiya, T. Kobayashi, M. Arisawa, S. Shuto, Org. Lett. 2013, 15, 6202. c) S. Miyamura, M. Araki, T. Suzuki, J. Yamaguchi, K. Itami, Angew. Chem. Int. Ed. 2015, 54, 846.
- See the Supporting Information for more details.
 As 13. Mixture of unidentified polyarylated by-products.
- 14. The conservation of the stereogenic centers was verified by HPLC analysis: G. R. Elling, R. C. Hahn, G. Schwab, *J. Am. Chem. Soc.* **1973**, *95*, 5659.
- Authentic sample was prepared using known procedures: a) K. Cheng,
 Y. S. Lee, R. B. Rothman, C. M. Dersch, R. W. Bittman, A. E. Jacobson,
 K. C. Rice. J. Med. Chem. 2011, 54, 957. b) M. J. Johansson, D. J. Gorin,
 S. T. Staben, F. D. Toste, J. Am. Chem. Soc. 2005, 127, 18002.
- 16. a) L.-M. Xu, B.-J. Li, Z. Yang, Z.-J. Shi, *Chem. Soc. Rev.* 2010, *39*, 712. b) P. Sehnal, R. J. K. Taylor, I. J. S. Fairlamb, *Chem. Rev.* 2010, *110*, *120*, *121*, *121*, *122*, *123*, *13*
- ⁵⁵ 824. c) K. M. Engle, T.-S. Mei, X. Wang, J.-Q. Yu, *Angew. Chem. Int. Ed.* **2011**, 50, 1478. d) A. J. Hickman, M. S. Sanford, *Nature* **2012**, 484, 177.
 17. a) R. K. Rit, M. R. Yadav, A. K. Sahoo, *Org. Lett.* **2014**, 16, 968. b)
 D. Shabashov, O. Daugulis, *J. Am. Chem. Soc.* **2010**, 132, 3965.
 18. J. I. Seeman, *Chem. Rev.* **1983**, 83, 83.
- 60 19. Complex IV could be the other geometric isomer in which the iodide ligand and the phenyl group switch places.
 20. Unoptimized conditions.
- 65

This journal is © The Royal Society of Chemistry [year]