# Chemical Science

## Accepted Manuscript



This is an *Accepted Manuscript*, which has been through the Royal Society of Chemistry peer review process and has been accepted for publication.

Accepted Manuscripts are published online shortly after acceptance, before technical editing, formatting and proof reading. Using this free service, authors can make their results available to the community, in citable form, before we publish the edited article. We will replace this Accepted Manuscript with the edited and formatted Advance Article as soon as it is available.

You can find more information about *Accepted Manuscripts* in the **Information for Authors**.

Please note that technical editing may introduce minor changes to the text and/or graphics, which may alter content. The journal's standard <u>Terms & Conditions</u> and the <u>Ethical guidelines</u> still apply. In no event shall the Royal Society of Chemistry be held responsible for any errors or omissions in this *Accepted Manuscript* or any consequences arising from the use of any information it contains.



www.rsc.org/chemicalscience

**Alkenes with Hydroxylamines** 

Kun Shen and Qiu Wang\*

## Journal Name

### ARTICLE

Cite this: DOI: 10.1039/x0xx00000x

Received 00th January 2012, Accepted 00th January 2012

DOI: 10.1039/x0xx00000x

www.rsc.org/

A copper-catalyzed regio- and stereoselective diamination of unactivated alkenes has been developed with *O*-acylhydroxylamines as electrophilic nitrogen sources and oxidants. This method provides the first example of metal-catalyzed alkene diamination for directly installing an electron-rich amino group and extends the diamination scope for the synthesis of diverse 1,2-diamines. It offers a rapid and efficient approach to construct a wide range of 1,2-diamines that are an important structural motif in organic synthesis, medicines, catalysts and ligands.

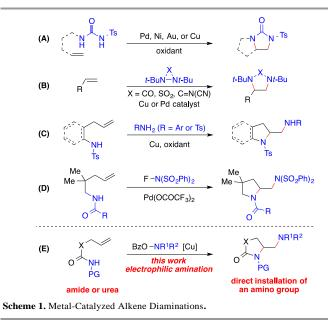
**Copper-Catalyzed Diamination of Unactivated** 

#### Introduction

The 1,2-diamine moiety is widely represented in bioactive compounds, synthetic building blocks, catalysts, ligands, and medicines.<sup>1</sup> Alkene diamination reactions that can directly add two amino groups across a double bond provide a straightforward route to the synthesis of 1,2-diamines and are therefore of great interest.<sup>2</sup> A number of elegant transitionmetal-catalyzed intra- and intermolecular diamination reactions have been reported (Scheme 1).3-5 Oxidative diaminations of alkenes have been developed with Pd, Ni, Au or Cu as a catalyst using N, N'-disubstituted ureas as nitrogen sources (Scheme 1, A).<sup>6</sup> The Shi group employed diaziridines as both nitrogen sources and oxidants and established the Cu- and Pdcatalyzed intermolecular alkene diamination reactions (Scheme 1, **B**).<sup>7</sup> Recently, Chemler reported a copper-catalyzed diamination with free sulfonamides or anilines in the second intermolecular C-N bond-forming step in the presence of an oxidant (Scheme 1, C),<sup>8</sup> and the Michael group reported a Pd(II)-catalyzed alkene diamination using electrophilic Nfluorobenzenesulfonimide in the intermolecular amination step as its nitrogen source and oxidant (Scheme 1,  $\mathbf{D}$ ).<sup>9</sup>

Despite these important advances in alkene diamination, the direct installation of an amino group in metal-catalyzed diamination has not been reported,<sup>5</sup> likely because electron-rich free amines would lead to strong coordination to the metal and subsequent catalyst poisoning.<sup>2-3</sup> So far, the introduction of an amino group has to be derived from nitrogen sources that are compatible with metal-catalyzed diaminations, such as ureas, sulfonamides, and anilines. Thus, the resulting amino group is restricted to primary and secondary amines, in many cases, an NH<sub>2</sub> group.<sup>2-3</sup> Furthermore, most intramolecular diamination reactions provided pyrrolidine-containing diamines. Few examples starting from unsaturated amide precursors were

achieved for the synthesis of lactam-containing diamination products.<sup>8b</sup> Therefore, it is of great value to develop new alkene diaminations that can directly incorporate an amino group for the synthesis of more diverse 1,2-diamine skeletons.



Herein we report a copper-catalyzed alkene diamination that achieves, for the first time, the direct installation of an amino group via an intermolecular electrophilic amination step. Recently, our group reported the direct amination of sp<sup>2</sup> and sp<sup>3</sup> C-H bonds<sup>10</sup> via copper-catalyzed electrophilic amination using hydroxylamine as an amine source.<sup>11-12</sup> We postulated that such an intermolecular electrophilic amination, in conjunction with copper-catalyzed aminocyclization, would offer an attractive alkene diamination strategy to achieve the direct addition of an

Journal Name

amino group (Scheme 1, **E**). Particularly advantageous is the use of *O*-acylhydroxylamines, readily available from diverse amino precursors, with the dual role of an amine source and oxidant in the proposed diamination reaction. It bypasses the poisoning interference of a free amine group with the catalyst, offers a source for diverse amino groups, and eliminates the need of excess external oxidants required in an oxidative diamination reaction. Thus, the development of this new method will provide a rapid and efficient approach to 1,2-diamino skeletons, especially those containing cyclic and acyclic tertiary amines or lactam-based 1,2-diamines that would be inaccessible by other metal-catalyzed diaminations. Furthermore, the wide applicability of this strategy renders it highly valuable for the synthesis of important 1,2-diamines in catalysis, biological studies, and medicinal chemistry.

#### **Results and discussion**

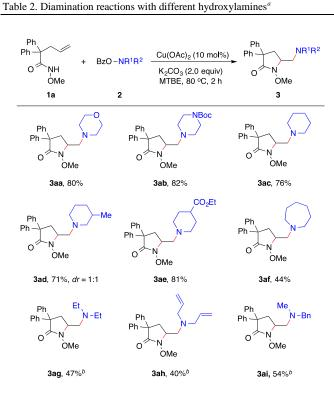
Our studies began with the diamination of unsaturated amide **1a** with *O*-benzoyl hydroxylmorpholine **2a** (Table 1). Preliminary studies found that the desired diamination product was observed in 68% yield in the presence of  $Cu(OAc)_2$  catalyst in toluene at 80 °C (Table 1, entry 1). Among different solvents, MTBE was best for the formation of the desired product **3aa** (entries 2–5). When different copper catalysts were examined,  $Cu(OAc)_2$  remained most effective, providing **3aa** in 80% yield (entries 5–10). The control experiment proved that no product was formed in the absence of a copper catalyst (entry 11). During the studies, we recognized that the protecting group (PG) played an important role in this reaction. Similar to *N*-

Table 1. Condition optimization for copper-catalyzed intra-/inter-molecular alkene diamination of unsaturated amide with hydroxylamine 2a<sup>a</sup> Ph catalyst 0 solvent, 80 °C ΡG ΡG ЫBz 3 1 2a entry catalyst solvent 3, yield [%] 1a, PG = OMe1 Cu(OAc)<sub>2</sub> toluene 3aa. 68 3aa, 74 2 DCE 1a Cu(OAc)<sub>2</sub> 3 1a  $Cu(OAc)_2$ THF 3aa, 48 4 1a  $Cu(OAc)_2$ CH<sub>3</sub>CN 3aa, 70 5 Cu(OAc)<sub>2</sub> MTBE 3aa, 84 (80)<sup>4</sup> 1a 6 1a Cu(CF<sub>3</sub>COO)<sub>2</sub> MTBE 3aa, 60 7 Cu(OTf)<sub>2</sub> MTBE 3aa, 46 1a 8 1a Cu(acac)<sub>2</sub> MTBE 3aa, 24 9  $CuCl_2$ 3aa, 39 1a MTBE 10 CuOAc MTBE 3aa, 60 1a 11 MTBE 3aa. 0<sup>d</sup> 1a **1b**, PG = OBnCu(OAc)2 MTBE 3ba, 81 (74) 12 13 1c, PG = TsCu(OAc)2 MTBE **3ca**, 0<sup>d</sup> 14  $\mathbf{1d}, \mathbf{PG} = \mathbf{Bn}$ 3da, 0<sup>d</sup> Cu(OAc)<sub>2</sub> MTBE 1e, PG = H3ea, 0<sup>d</sup> 15 Cu(OAc)<sub>2</sub> MTBE

<sup>*a*</sup> Reaction conditions: **1a** (0.20 mmol, 1.0 equiv), **2a** (1.2 equiv), catalyst (10 mol%),  $K_2CO_3$  (2.0 equiv), solvent (1 mL), 2 h. <sup>*b*</sup> Yields were determined by <sup>1</sup>H NMR with CH<sub>2</sub>Br<sub>2</sub> as an internal standard. <sup>*c*</sup> The isolation yield was indicated in the parenthesis. <sup>*d*</sup> Not detected by GC/MS or <sup>1</sup>H NMR. PG = Protecting group. DCE = 1,2-Dichloroethane. MTBE = Methyl *tert*-butyl ether.

methoxy amide **1a**, *N*-benzoxy amide **1b** smoothly reacted with hydroxylamine **2a**, giving diamination product **3ba** in 74% yield. However, similar substrates bearing other *N*-protecting groups such as the tosyl, benzyl, or the free amide did not afford the desired products (entries 13–15). These results suggested the critical role of alkoxyl group<sup>13</sup> on the nitrogen, which might coordinate and stabilize the alkyl-copper intermediate resulting from the alkene aminocupration step.

With established diamination conditions, we examined the alkene diamination scope of this using different hydroxylamines (Table 2). O-Benzoylhydroxylamines 2a-2e, derived from 6-membered cyclic amines such as morpholine, *N*-Boc piperazine and piperidines, all readily participated in the diamination reaction and gave corresponding 1,2-diamines 3aa-**3ae** in high yields. Azepane-derived 7-membered O-benzoylhydroxylamine 2f was also a viable substrate and afforded 3af in 44% yield. The reactions with O-benzoylhydroxylamines derived from acyclic amines, such as N,N-diethylamine, N,Ndiallylamine and N-methyl-N-benzylamine, were found more effective under the conditions with a higher catalyst loading and elevated temperature.<sup>14</sup> Nonetheless, all underwent the diamination reaction and successfully formed the corresponding 1,2-diamine products 3ag-3ai. Notably, the compatibility with benzyl and allyl group in these reactions offered opportunities for further transformations. For example, the cleavage of the allyl group or benzyl group can afford either a primary amine or a secondary amine.15

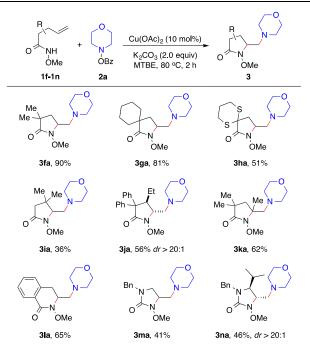


<sup>*a*</sup> Reaction conditions: **1a** (0.30 mmol, 1.0 equiv), **2** (1.2 equiv), Cu(OAc)<sub>2</sub> (10 mol%), K<sub>2</sub>CO<sub>3</sub> (2.0 equiv), MTBE (1.5 mL), 80 °C, 2 h, unless otherwise noted. <sup>*b*</sup> **2** (2.0 equiv), Cu(OAc)<sub>2</sub> (20 mol%), 120 °C, 2 h.

Journal Name

We next examined the alkene scope of the diamination reaction using hydroxylamine 2a (Table 3). Similar to 1a, monosubstituted alkenes 1f-1j bearing different substituents on the alkenyl chain all underwent smooth 5-exo cyclization and afforded the y-substituted amino lactam products 3fa-3ja in modest to high yields. In addition, disubstituted alkene 3k also readily provided 3ka in 62% yield. The formation of 6membered lactam 3la was also effective. Urea-based alkenes 1m-1n proved to be viable substrates for the diamination reaction and successfully provided desired aminoimidazolidinones 3ma-3na. It is important to note that this diamination reaction occurs with high diastereoselectivity, as observed in the formation of major products 3ja and 3na.

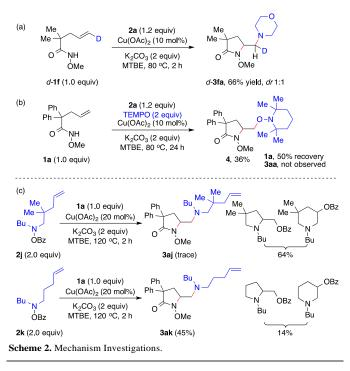
#### Table 3. Alkene Scope of Diamination.<sup>a</sup>



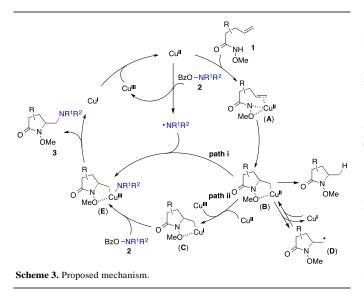
<sup>*a*</sup> Reaction conditions: **1a** (0.30 mmol, 1.0 equiv), **2** (1.2 equiv), Cu(OAc)<sub>2</sub> (10 mol%), K<sub>2</sub>CO<sub>3</sub> (2.0 equiv), MTBE (1.5 mL), 80 °C, 2 h.

To study the nature of the intermolecular C-N bond formation step with hydroxylamines, the *trans*-D-substituted alkenyl amide *d*-1f was subjected to the standard diamination reaction, giving a 1:1 mixture of D-substituted diaminated diastereomers *d*-3fa in 66% yield (Scheme 2, a). The loss of stereochemistry implied the radical nature of the alkyl-Cu complex that results from the intramolecular aminocupration step.<sup>16</sup> Next when the reaction of model substrates 1a and 2a was performed in the presence of a radical scavenger TEMPO (Scheme 2, b), aminooxygenation product 4 was isolated in 36% yield and no diamination product 3aa was observed, indicating the radical intermediate was trapped by TEMPO.

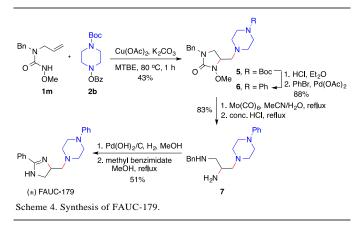
To investigate the involvement of the hydroxylamine-derived amino radical in the diamination reaction, we examined the reactions of alkene **1a** using hydroxylamines **2j** and **2k**, both of which contain a tethered olefin for possible amino-radicalinitiated cyclization (Scheme 2, c). The reaction with 2j only provided a trace amount of desired diamination product 3aj with a significant amount of aminooxygenation products.<sup>11b</sup> Rather, the reaction with 2k was much more effective and offered diamination product 3ak in 45% yield. These results suggested that amino radicals might be generated under the standard diamination conditions and the diamination reaction would be less competitive for those hydroxylamines that might undergo side reactions, such as facile aminocyclization (2j).



Based on these results, Scheme 3 outlines the possible pathways involved in this copper-catalyzed diamination reaction. First, the intramolecular aminocupration of alkene 1 will occur upon activation by a copper catalyst to form alkyl-Cu(II) complex  $\mathbf{B}$ .<sup>17</sup> We propose that the intermediate  $\mathbf{B}$  could associate with the amine radical, which is generated from Obenzoylhydroxylamine 2 in the presence of a copper catalyst, to form Cu(III)-complex E (path i). Alternatively, the intermediate **B** may be reduced to Cu(I)-complex **C**, which can undergo a direct electrophilic amination with hydroxylamine 2 to form the same intermediate E (path ii). In either path, E would readily undergo reductive elimination, providing the diaminated product **3** and regenerating the Cu(II)-catalyst.<sup>18</sup> The alkoxyl group of the amide, which was found to be critical for the diamination reaction (Table 1, entries 5 and 12-15), would contribute to stabilizing the alkyl-copper intermediates **B** and C, therefore facilitating the intermolecular amination. Furthermore, radical intermediate D may form from the intermediate B upon a reversible C-Cu(II) homolysis, thus abolishing the stereochemical control in the intermolecular amination step (Scheme 2, a).<sup>17</sup> Besides the desired intermolecular amination, direct H-abstraction of B may occur to produce the hydroamination byproduct.



The utility of this diamination reaction for the synthesis of valuable diamine-containing agents was demonstrated by the rapid synthesis of FAUC-179, a selective dopamine D4 receptor partial agonist.<sup>19</sup> As shown in Scheme 4, the preparation of FAUC-179 was readily achieved by using the diamination reaction of the simple alkene 1m, followed by groups removal of protecting and subsequent functionalizations. It is noteworthy that the methoxy protecting group on the nitrogen necessary for the diamination reaction can be easily cleaved by Mo(CO)6. This example also highlights the useful applicability of this diamination method in the synthesis of 1,2,3-triamines with distinct substitutions (e.g. 7), which would be challenging for other diamination methods.



#### Conclusions

In summary, a copper-catalyzed intramolecular diamination reaction of unactivated alkenes with *O*-benzoylhydroxylamines has been developed. It is the first metal-catalyzed alkene diamination that enables the direct incorporation of an electronrich amino group. The method offers a rapid and efficient approach to construct diverse 1,2-diamine skeletons, including biologically and medicinally important  $\gamma$ -lactams and imidazolidinones. Further studies of the reaction mechanism

and the development of an enantioselective diamination procedure are currently underway in our laboratory.

#### Acknowledgements

We acknowledge financial support of Duke University to this work.

#### Notes and references

<sup>*a*</sup> Department of Chemistry, Duke University, Durham, NC 27708–0346 (US). E-mail: qiu.wang@duke.edu

† Electronic Supplementary Information (ESI) available: [Characterization data and experimental procedures]. See DOI: 10.1039/b000000x/

- (a) D. Lucet, T. Le Gall and C. Mioskowski, *Angew. Chem. Int. Ed.* 1998, 37, 2581-2627; (b) S. R. S. S. Kotti, C. Timmons and G. G. Li, *Chem. Biol. Drug Des.* 2006, 67, 101-114;
- 2 Recent reviews on olefin diaminations, see: (a) V. G. Aranda, J. Barluenga and F. Aznar, *Synthesis* 1974, 7, 504; (b) J. E. Backvall, *Tetrahedron Lett.* 1978, 19, 163; (c) S. De Jong, D. G. Nosal and D. J. Wardrop, *Tetrahedron* 2012, 68, 4067; (d) K. Muñiz and C. Martínez, J. Org. Chem. 2013, 78, 2168-2174.
- 3 Recent reviews for metal-catalyzed olefin diaminations, see: (a) F. Cardona and A. Goti, *Nat. Chem.* 2009, *1*, 269-275; (b) R. M. de Figueiredo, *Angew. Chem. Int. Ed.* 2009, 48, 1190-1193.
- 4 Recent examples of metal-free diaminations: (a) C. Roben, J. A. Souto, Y. Gonzalez, A. Lishchynskyi and K. Muñiz, Angew. Chem. Int. Ed. 2011, 50, 2729-2731; (b) P. Chávez, J. Kirsch, C. H. Hövelmann, J. Streuff, M. Martínez-Belmonte, E. C. Escudero-Adán, E. Martin and K. Muñiz, Chem. Sci. 2012, 3, 2375-2382; (c) J. A. Souto, Y. González, A. Iglesias, D. Zian, A. Lishchynskyi and K. Muñiz, Chem. Asian J. 2012, 7, 1103-1111; (d) K. Muñiz, Pure Appl. Chem., 2013, 85, 755-761; (e) C. Röben, J. A. Souto, E. C. Escudero-Adán and K. Muñiz, Org. Lett. 2013, 15, 1008-1011; (f) R. M. Romero, T. H. Wöste and K. Muñiz, Chem. Asian J. 2014, 9, 972-983; (g) P. Mizar, A. Laverny, M. El-Sherbini, U. Farid, M. Brown, F. Malmedy and T. Wirth, Chem. Eur J. 2014, 20, 9910-9913; (h) J. Zhang, W. Wu, X. Zhang, G. Zhang, S. Xu and M. Shi, Chem. Asian J. 2015, 10, 544-547; (i) J. Zhang, X. Zhang, W. Wu, G. Zhang, S. Xu and M. Shi, Tetrahedron Lett. 2015, 56, 1505-1509. (j) H. Chen, A. Kaga, S. Chiba, Org. Lett. 2014, 6136-6139.
- 5 Examples for transition-metal-free alkene diaminations involving electron-rich amine groups, see: (a) C. H. Muller, R. Frohlich, C. G. Daniliuc and U. Hennecke, Org. Lett. 2012, 14, 5944-5947; (b) K. B. Hong and J. N. Johnston, Org. Lett. 2014, 16, 3804-3807; (c) G. X. Ortiz, Jr., B. Kang and Q. Wang, J. Org. Chem. 2014, 79, 571-581. Other related synthesis of 1,2-diamines incorporating aliphatic amine groups (d) A. R. Ickes, S. C. Ensign, A. K. Gupta, K. L. Hull, J. Am. Chem. Soc. 2014, 136, 11256-11259. (f) M. J. MacDonald, D. J. Schipper, P. J. Ng, J. Moran, A. M. Beauchemin, J. Am. Chem. Soc. 2011, 133, 20100-20103.
- 6 (a) J. Streuff, C. H. Hövelmann, M. Nieger and K. Muñiz, J. Am. Chem. Soc. 2005, 127, 14586-14587; (b) K. Muñiz, J. Am. Chem. Soc. 2007, 129, 14542-14543; (c) K. Muñiz, J. Streuff, P. Chavez and C. H. Hovelmann, Chem. Asian J. 2008, 3, 1248-1255; (d) K. Muñiz, C. Hövelmann, J. Streuff and E. Campos-Gomez, Pure Appl. Chem. 2008, 80, 1089-1096; (e) K. Muñiz, C. H. Hovelmann and J. Streuff,

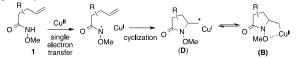
Journal Name

J. Am. Chem. Soc. 2008, 130, 763-773; (f) A. Iglesias, E. G. Perez and K. Muñiz, Angew. Chem. Int. Ed. 2010, 49, 8109-8111; (g) C. Martínez, L. Martínez, J. Kirsch, E. C. Escudero-Adán, E. Martin and K. Muñiz, Eur. J. Org. Chem. 2014, 2014, 2017-2021; (h) H. Li and R. A. Widenhoefer, Org. Lett. 2009, 11, 2671-2674; (i) G. L. J. Bar, G. C. Lloyd-Jones and K. I. Booker-Milburn, J. Am. Chem. Soc. 2005, 127, 7308-7309. (k) S. M. Fu, H. H. Yang, G. Q. Li, Y. F. Deng, H. F. Jiang, W. Zeng, Org. Lett. 2015, 17, 1018-1021.

- 7 (a) B. G. Zhao, W. C. Yuan, H. F. Du and Y. A. Shi, Org. Lett. 2007, 9, 4943-4945; (b) B. G. Zhao, H. F. Du and Y. Shi, J. Am. Chem. Soc. 2008, 130, 7220-7221; (c) B. G. Zhao, X. G. Peng, S. L. Cui and Y. A. Shi, J. Am. Chem. Soc. 2010, 132, 11009-11011; (d) B. G. Zhao, X. G. Peng, Y. G. Zhu, T. A. Ramirez, R. G. Cornwall and Y. Shi, J. Am. Chem. Soc. 2011, 133, 20890-20900; (e) R. G. Cornwall, B. G. Zhao and Y. A. Shi, Org. Lett. 2013, 15, 796-799.
- 8 (a) M. T. Bovino and S. R. Chemler, *Angew. Chem. Int. Ed.* 2012, *51*, 3923-3927; (b) F. C. Sequeira, B. W. Turnpenny and S. R. Chemler, *Angew. Chem. Int. Ed.* 2010, *49*, 6365-6368; (c) B. W. Turnpenny and S. R. Chemler, *Chem. Sci.* 2014, *5*, 1786-1793.
- 9 (a) P. A. Sibbald and F. E. Michael, Org. Lett. 2009, 11, 1147–1149;
  (b) P. A. Sibbald, C. F. Rosewall, R. D. Swartz and F. E. Michael, J. Am. Chem. Soc. 2009, 131, 15945-15951; (c) E. L. Ingalls, P. A. Sibbald, W. Kaminsky and F. E. Michael, J. Am. Chem. Soc. 2013, 135, 8854-8856.
- (a) S. L. McDonald and Q. Wang, Angew. Chem. Int. Ed. 2014, 53, 1867-1871; (b) S. L. McDonald, C. E. Hendrick and Q. Wang, Angew. Chem. Int. Ed. 2014, 53, 4667-4670; (c) S. L. McDonald and Q. Wang, Chem. Commun. 2014, 50, 2535-2538; (d) S. L. McDonald and Q. Wang, Synlett 2014, 25 2233–2238.
- 11 (a) S. Seko and N. Kawamura, J. Org. Chem. 1996, 61, 442-443; (b) M. Noack and R. Göttlich, Chem. Commun. 2002, 536-537; (c) A. M. Berman and J. S. Johnson, J. Am. Chem. Soc. 2004, 126, 5680-5681; (d) A. M. Berman and J. S. Johnson, J. Org. Chem. 2005, 70, 364-366; (e) A. M. Berman and J. S. Johnson, J. Org. Chem. 2006, 71, 219-224; (f) K. Hirano, T. Satoh and M. Miura, Org. Lett. 2011, 13, 2395-2397; (g) N. Matsuda, K. Hirano, T. Satoh and M. Miura, Org. Lett. 2011, 13, 2860-2863; (h) N. Matsuda, K. Hirano, T. Satoh and M. Miura, Angew. Chem. Int. Ed. 2012, 51, 11827-11831; (i) S. L. Zhu, N. Niljianskul and S. L. Buchwald, J. Am. Chem. Soc. 2013, 135, 15746-15749; (j) Y. Miki, K. Hirano, T. Satoh and M. Miura, Org. Lett. 2014, 16, 1498-1501; (k) R. P. Rucker, A. M. Whittaker, H. Dang and G. Lalic, J. Am. Chem. Soc. 2012, 134, 6571-6574; (1) R. P. Rucker, A. M. Whittaker, H. Dang and G. Lalic, Angew. Chem. Int. Ed. 2012, 51, 3953-3956; (m) M. H. Nguyen and A. B. Smith, Org. Lett. 2013, 15, 4872-4875.
- (a) E. J. Yoo, S. Ma, T.-S. Mei, K. S. L. Chan and J.-Q. Yu, J. Am. Chem. Soc. 2011, 133, 7652-7655; (b) Z. Dong and G. B. Dong, J. Am. Chem. Soc. 2013, 135, 18350-18353; (c) C. Grohmann, H. Wang and F. Glorius, Org. Lett. 2013, 15, 3014-3017; (d) A. M. Berman and J. S. Johnson, Synthesis 2005, 11, 1799–1801; (e) T. J. Barker and E. R. Jarvo, Angew. Chem. Int. Ed. 2011, 50, 8325-8328; (f) T. J. Barker and E. R. Jarvo, Synthesis 2011, 3954-3964; (g) C. Grohmann, H. G. Wang and F. Glorius, Org. Lett. 2012, 14, 656-659; (h) K.-H. Ng, Z. Zhou and W.-Y. Yu, Org. Lett. 2012, 14, 272-275; (i) M. Shang, S. H. Zeng, S. Z. Sun, H. X. Dai and J. Q. Yu, Org.

Lett. 2013, 15, 5286-5289; (j) C. B. Huehls, A. J. Lin and J. Yang, Org. Lett. 2014, 16, 3620-3623.

- 13 The *O*-alkyl protecting group of amides is readily cleaved. See the Supporting Information for deprotection conditions.
- 14 See the Supporting Information for more details.
- 15 When *O*-benzoyl-*N*-n-butylhydroxylamine was used in this reaction, hydroamination product was isoalted in 61% yield, suggesting that in this case the protonolysis occurred faster than the desired intermolecular amination and this hydroxylamine might become the sources for the protonolysis.
- 16 M. C. Paderes, L. Belding, B. Fanovic, T. Dudding, J. B. Keister and S. R. Chemler, *Chem. Eur. J.* **2012**, *18*, 1711-1726.
- 17 The amidyl radical cyclization catalyzed by copper is another possible pathway for the formation of the intermediate **B**.



- 18 The direct trapping of radical **D** can't be excluded for the intermolecular C-N bond forming step.
- 19 J. Einsiedel, H. Hubner and P. Gmeiner, *Bioorg. Med. Chem. Lett.* 2001, 11, 2533-2536.