RSC Advances



This is an *Accepted Manuscript*, which has been through the Royal Society of Chemistry peer review process and has been accepted for publication.

Accepted Manuscripts are published online shortly after acceptance, before technical editing, formatting and proof reading. Using this free service, authors can make their results available to the community, in citable form, before we publish the edited article. This Accepted Manuscript will be replaced by the edited, formatted and paginated article as soon as this is available.

You can find more information about *Accepted Manuscripts* in the **Information for Authors**.

Please note that technical editing may introduce minor changes to the text and/or graphics, which may alter content. The journal's standard <u>Terms & Conditions</u> and the <u>Ethical guidelines</u> still apply. In no event shall the Royal Society of Chemistry be held responsible for any errors or omissions in this *Accepted Manuscript* or any consequences arising from the use of any information it contains.

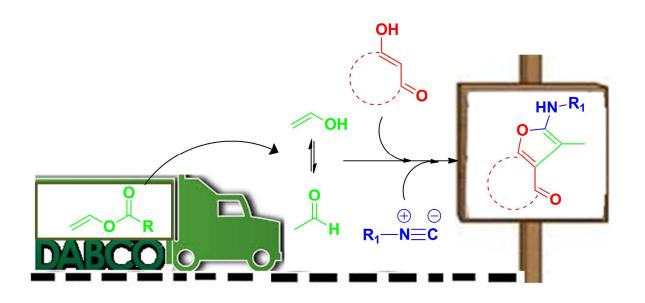


www.rsc.org/advances

Vinyl esters as effective acetaldehyde surrogates in [4+1] cycloaddition based multicomponent cascade

Manoj Kumar, Sourav Bagchi and Anuj Sharma*

Graphical abstract



ARTICLE

Vinyl esters as effective acetaldehyde surrogates in [4+1] cycloaddition based multicomponent cascade

Manoj Kumar^a, Sourav Bagchi^a and Anuj Sharma^{a,*}

Received 00th January 20xx, Accepted 00th January 20xx DOI: 10.1039/x0xx00000x

A new multicomponent cascade has been designed by utilizing vinyl esters as effective acetaldehyde surrogate. While most of the cyclic α -ketoenols underwent a facile three component conversion to annulated furans, phenols such as naphthol and sesamol got simply acylated under the same reaction conditions. This microwave assisted method provides clean access to a wide range of functionalised furans in a short span of time.

www.rsc.org/

Introduction

Having both "ester" and "olefinic" functionalities, the chemistry of vinyl esters looks quite impressive.^{1,2} As an ester, it has been utilized as an innocuous and mild acylating agent for several important transformations and this indeed is the most explored area of its known chemistry (Figure 1).¹ By contrast, there are only few reports concerning its use as an activated olefinic input which have remained limited to Povarov and Markovnikov type additions (Figure 1).²

Interestingly, another very important yet scarcely explored use of vinyl acetate is through its cleavage into an enolate and its subsequent role in synthesis. In fact, nearly all it's acylation reactions are accompanied by simultaneous generation of this "enolate half".¹ Except a couple of reports, the chemistry of this enolate functionality and ensuing aldehyde has remained largely unexplored (Figure 1).³

^aDepartment of Chemistry, Indian Institute of Technology Roorkee, Roorkee-247667, India * Corresponding author Phone: +9113 3228 4751 Fax: +9113 3227 3560 e-mail: <u>anuisharma.mcl@amail.com</u>, <u>anuisfcy@iitr.ac.in</u>

Electronic Supplementary Information (ESI) available: [General Experimental detail, Microwave Irradiation Experiment, General Procedure, ¹H, ¹³C NMR and HRMS Spectral Data and recorded Spectra]. See DOI: 10.1039/x0xx00000x

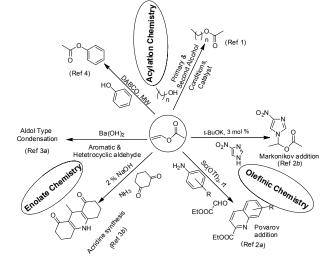


Figure 1 Reported functional Chemistry of vinyl acetate.

We recently devised a general method for vinyl ester mediated transesterification of phenols under organocatalytic conditions (Figure 2, Scheme A).⁴ During this investigation, we found that this otherwise very clean and successful reaction didn't work well with cyclic α -ketoenols and an unidentifiable mixture was obtained in all the cases (Figure 2, Scheme B). We speculated that unlike phenols, acylation was not privileged with cyclic enols and latent "enolate" rather than "acyl component" might prefer to react with α -acidic ketoenols. Hence, in this case, there were chances to use vinyl ester as an acetaldehyde surrogate rather than an acylating agent. To test this possibility and as a continuation to our previous work, we herein present the first report of organocatalysed 4+1 cycloaddition involving α -ketoenols, isocyanides and vinyl acetate as acetaldehyde equivalent under microwave irradiation (Figure 2, Scheme C).^{5a-5e}

(AL SOCIETY **Chemistry**

Same conditions on phenols provided transesterification product without any intervention from the isocyanide component (Figure 2, Scheme D).

Moreover, this work can be posed as an example of "Single Reactant Replacement (SRR)" as suggested by Ganem.⁶

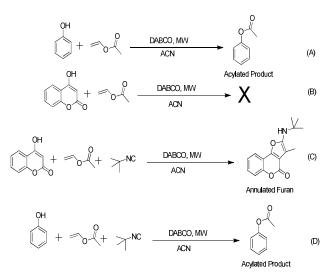


Figure 2 Effect of Substrate on the reaction profile.

Results and discussion

To confirm the feasibility of the above three component condensation, 4-Hydroxycoumarin (1a), vinyl acetate (2a) and *t*-butylisonitrile (3a) were selected as model substrates and reacted together. In preliminary investigation, all the three reactants were resorted to either simple grinding without a solvent, stirring in acetonitrile or heating at varied temperatures, unfortunately, all these methods failed to provide the desired product 4a and mostly the starting material was recovered (Table 1, entries 1-3) in addition to formation of the respective enaminone 5a⁷ (formed via direct addition of 1a and 3a) upon heating (Table 1, entry 3).

From these initial failures, it was obvious that a catalyst was necessary to assist cleavage of the enol ester and subsequent generation of the enolate. DABCO was picked up as a catalyst of choice based on our recent experience of it being effective for the cleavage of vinyl acetates.

Introduction of DABCO in catalytic amount (10 mol %) in acetonitrile created a marked change in the reaction profile with the formation of a fluorescent compound at a higher R_f alongside

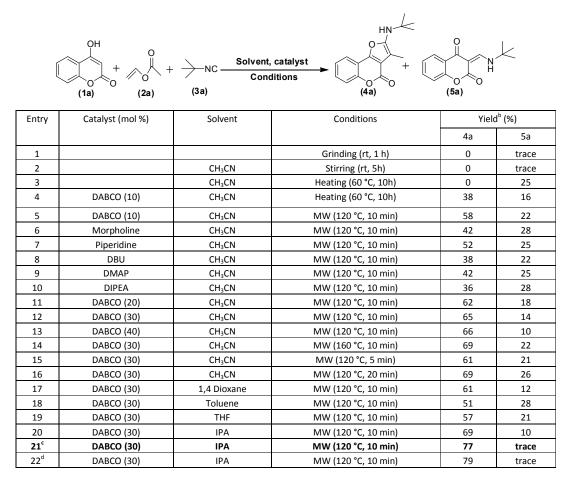
enaminone 5a and some un-reacted starting material (Table 1, entry 4).⁷ To our delight, this fluorescent compound turned out to be the desired furan 4a by spectroscopic analysis. The same reaction worked even better at a higher temperature under microwave conditions (Table 1, entry 5). Not only did the yield improve under microwave irradiation, the compound got crystallized in the reaction vial after cooling, which did not happen under conventional heating. Replacing DABCO with other catalysts like morpholine, piperidine, DBU, DMAP and DIPEA resulted in lower yields of the product 4a (Table 1, entries 6-10). Some further sets of experiments helped realize the fact that sub-stoichiometric loading of DABCO upto 30% and a temperature of 120 °C under microwave irradiation was better than other conditions (Table 1, entries 11-16). While most of the other solvents were found comparable or inferior to acetonitrile, use of isopropanol as solvent further improved the yield of 4a (Table 1, entries 17-20). Finally, an additional amount of vinyl acetate seemed to not only improve the yield, but also suppress the competitive formation of enaminone 5a (Table 1, entries 13 and 21, 22). Hence the optimized condition for the above reaction involved microwave heating of 4-Hydroxycoumarin (1a, 1 mmol), vinyl acetate (2a, 1.5 mmol) and tbutylisonitrile (3a, 1 mmol) at 120 °C for 10 minutes in isopropanol using DABCO (30 mol %) as a catalyst.

Journal Name



ARTICLE

Table 1 Optimization of three component condensation.



h = hours, min = minutes, MW = Microwave conditions

DIPEA = N,N-Diisopropylethylamine, DMAP = 4-Dimethylaminopyridine, DBU = 1,8-Diazabicyclo[5.4.0]undec-7-ene, DABCO = 1,4-diazabicyclo[2.2.2]octane

THF = Tetrahydrofuran, IPA = 2-Propanol

^aGeneral condition: 4-hydroxycoumarine 1a (1 mmol), vinyl acetate 2a (1 mmol), *tert*-butyl isocyanide 3a (1 mmol). Anton Paar Monowave 300 Microwave reactor, Irradiation Power: 850 W, Ramp time: 1 min. 60 °C

^bIsolated yield; ^c 1.5 mmol of vinyl acetate was used; ^d 2.5 mmol of vinyl acetate was used.

Having achieved optimized conditions, we next decided to investigate the scope and limitations of the reaction (Table 2). A number of C-H acids such as 4-hydroxycoumarins (1a), 1-hydroxy-3H-benzo[f]chromen-3-ones (1b), 2-hydroxy-1,4-naphthoquinone

(Lawsone, 1c), 4-hydroxy-6-methylpyrone (1d), 2,5dihydroxycyclohexa-2,5-diene-1,4-dione (1e), 4-hydroxyquinolin-2-(1H)-one (1f), 5,5-Dimethylcyclohexane-1,3-dione (Dimedone, 1g), cyclohexane-1,3-dione (1h) and vinyl esters (2a to 2d) and





ARTICLE

were taken which resulted in a diverse range of products (4a to 4s) as shown in Table 2.

The method seemed to be well tolerant to all the reactants. While vinyl pivalate (2b), Vinyl benzoate (2c) were found comparable to vinyl acetate (2a), vinyl chloroacetate (2d) provided higher yield probably because of higher electrophilicity of ester carbonyl.

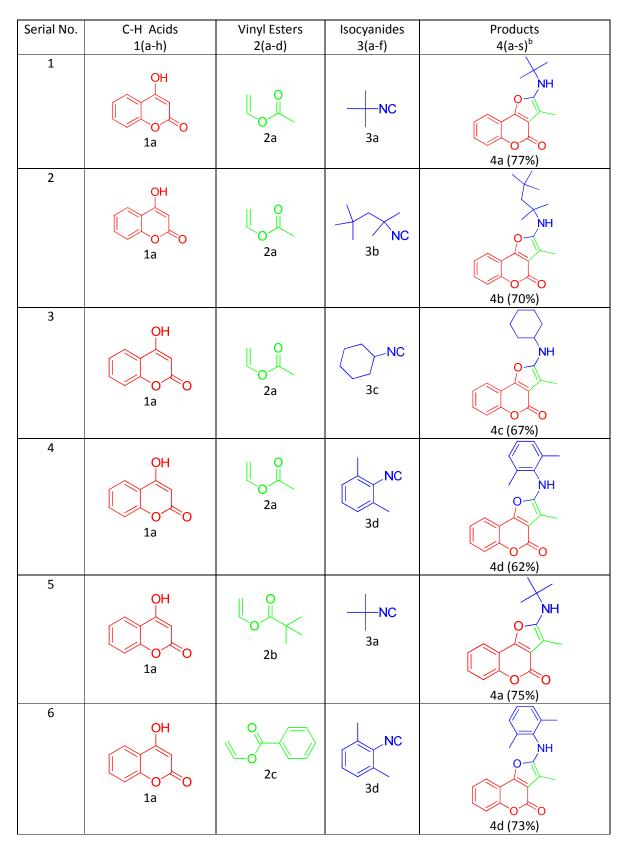
Both cyclic and branched isonitriles such as *tert*-butylisonitrile (3a), 1,1,3,3-tetramethylbutylisonitrile (3b) and cyclohexylisonitrile (3c) afforded the desired products in moderate to good yield. Aromatic isonitrile such as 2,6-dimethylphenylisocyanide (3d), aralkyl

isonitrile such as Benzylisonitrile (3e) and $\,\alpha\text{-isocyano}$ ester such as ethyl isocyanoacetate (3f) were also successfully tested.

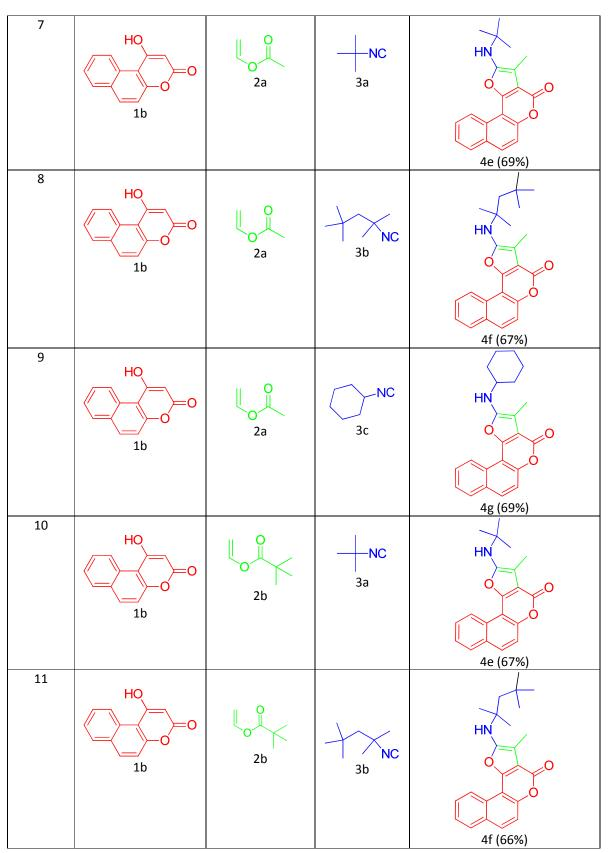
Unfortunately, in the case of 5,5-Dimethylcyclohexane-1,3-dione (Dimedone, 1g) and cyclohexane-1,3-dione (1h), the reaction resulted in failures and each time a prospective product spot degraded into an unidentifiable mixture before it was purified (4q to 4s). There are reports of some electron-rich furans to be sensitive towards atmospheric oxidation and it may have happened in our case.⁸

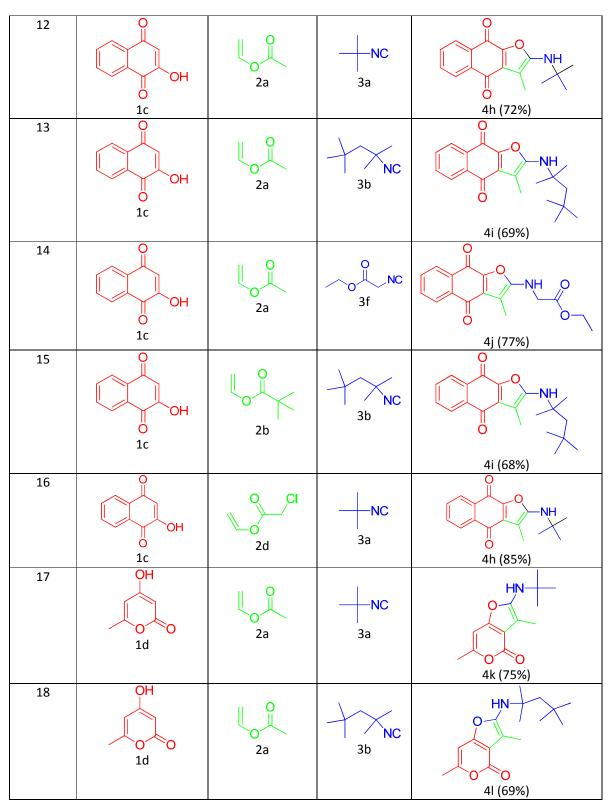
Journal Name

Table 2 Scope of the reaction^a

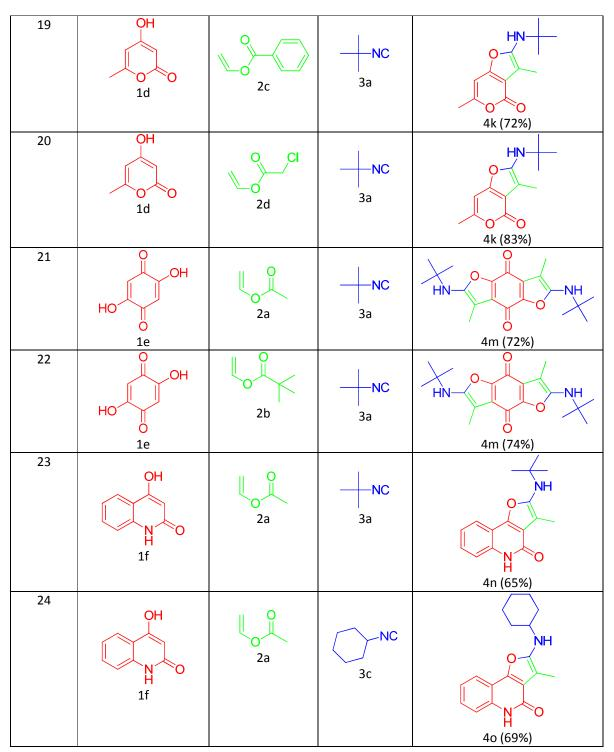


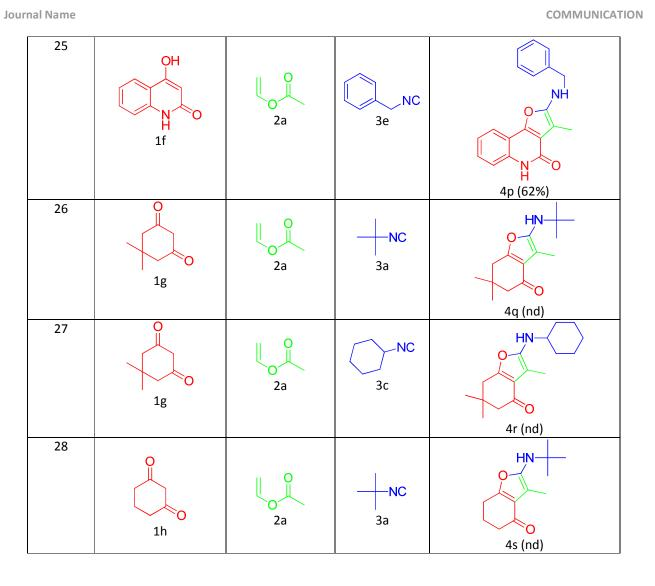
Journal Name





Journal Name





^aGeneral condition: C-H acid (1 mmol), vinyl ester (1.5 mmol), isocyanide (1 mmol), DABCO (30 mol%), IPA (2 ml) as a solvent. Anton PaarMonowave 300 Microwave reactor, Irradiation Power: 850 W, Ramp time: 1 min. 60 °C, holding time: 10min. 120 °C.

^bIsolated yield. nd = not determined



ARTICLE

In order to examine the effectiveness of vinyl acetates as aldehyde component, a comparative experiment was carried out using 4-hydroxycoumarins (1a), acetaldehyde (2a') and *tert*-butylisonitrile (3a) under similar set of conditions. The respective product (4a) got formed in relatively smaller amount (55 %) after column purification. This result is in contrast to vinyl acetate, where direct deposition of solid product was observed in reaction vial after microwave heating (Figure 3). The result indicates the advantage of vinyl ester over acetaldehyde for this particular transformation.

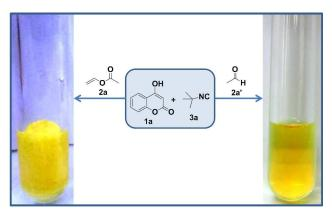


Figure 3 Difference in reaction outcome using acetaldehyde and vinyl ester.

A plausible mechanism that is also consistent with the previous literature^{3b} is depicted in Figure 4. Initial nucleophilic attack from DABCO leads to the cleavage of vinyl acetate to intermediate A and enolate B. Hydrolysis of intermediate results in conversion of B into enol and subsequently to corresponding aldehyde regenerating DABCO in the process. Aldehyde, thus generated undergoes a subsequent three component condensation to an iminolactone D, by a well known [4+1] cycloaddition route. This N-substituted iminolactone, by [1,3] proton shift yield the desired product.

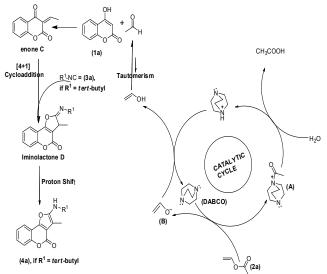


Figure 4 Proposed mechanism of vinyl acetate mediate three component reaction.

We finally explored some other useful transformation to broaden the utility and scope of this interesting chemistry (Figure 5). After modulating several conditions, in two examples [multicomponent synthesis of 1,8-dioxodecahydroacridines (6a and 6b) and bis(3hydroxycyclohex-2-enone) 7a], vinyl esters were found equally effective. These results points to the fact that the usefulness of vinyl esters as acetaldehyde surrogate is quite general in nature.

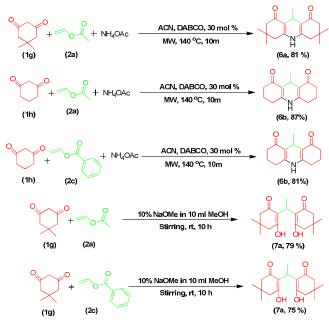


Figure 5 Utilization of vinyl esters in other useful transformations.

Conclusions

In summary, a new multicomponent cascade has been devised, which depends on enolate functionality arising from vinyl esters. The utility of this reaction was demonstrated by synthesizing a diverse array of functionalized furans. Additional benefits of this microwave assisted method include, direct accumulation of pure product, no need of laborious and time consuming columns, short reaction time and preparative simplicity. The underlying chemistry looks impressive and may have potential applicability in number of other useful transformations.

Experimental Section

General Experimental Detail

NMR spectra were recorded on a Jeol Resonance ECX-400II. Chemical shifts are reported in parts per million and are referenced to TMS. Spectra were processed using MestReNova⁶ software. Mass spectrometry (HRMS) was performed using a Bruker daltronics microTOF-QII[®] spectrometer using ESI ionization, with less than 5 ppm error for all HRMS analyses. Analytical Thin layer chromatography (TLC) was performed on a silica gel plate (Merck[®] 60F₂₅₄). IR spectra were done on Perkin Elmer FT-IR spectrometer

COMMUNICATION

(Spectrun Two). Melting points were performed with Ambassador[®] and Digital Melting point apparatus (Nutronics), Popular India. All chemicals were purchased from sigma-Aldrich[®] and used without further purification.

Microwave Irradiation Experiment

All microwave experiments were carried out in a dedicated Anton Paar Monowave 300 reactor^{*}, operating at a frequency of 2.455 GHz with continuous irradiation power of 0 to 300 W. The reactions were performed in a G10 Borosilicate glass vial sealed with Teflon septum and placed in a microwave cavity. Initially, microwave of required power was used and temperature was being ramped from room temperature to a desired temperature. Once this temperature was attained, the process vial was held at this temperature for required time. The reactions were continuously stirred. Temperature was measured by an IR sensor. After the experiments a cooling jet cooled the reaction vessel to ambient temperature.

General procedure for the microwave-assisted three component reaction

4-hydroxycoumarins 1a (1.0 mmol), vinyl acetate 2a (1.5 mmol), isonitrile 3a (1.0 mmol), DABCO (30 mol %) in isopropanol was taken in G10 process vial capped with Teflon septum. After a prestirring of 1 or 2 minutes, the vial was subjected to microwave irradiation with the initial ramp time of 1 minute at 70 °C. The temperature was then raised to 120 °C with the holding time of 10 minutes. The reaction mixture was cooled down to 0-5 °C by a cooling air jet. The product got crystallized in the reaction vial, which was then filtered off, in most of the cases, was pure enough for spectral elucidation by ¹H NMR, ¹³C NMR and HRMS.

²⁻⁽tert-Butylamino)-3-methyl-4H- *furo*[**3**,**2**-*c*]*chromen-4-one* (**4a**). Yield: 77% (using vinyl acetate), 75% (using vinyl pivalate); crystalline yellow solid; mp: 143-145 °C; IR (KBr) v: 3311, 2975, 1716, 1641, 1412, 1223, 980, 763 cm⁻¹. ¹H NMR (400 MHz, DMSO*d*₆): δ (ppm) 1.22 (s, 9H), 2.12 (s, 3H), 5.23 (s, 1H), 7.32-7.37 (m, 1H), 7.39-7.45 (m, 1H), 7.45-7.52 (m, 1H), 7.65-7.80 (m, 1H). ¹³C NMR: (100 MHz, DMSO-*d*₆): δ (ppm) 8.3, 29.9, 53.3, 102.5, 110.8, 112.4, 116.6, 119.8, 124.4, 129.3, 150.4, 151.2, 154.8, 157.7. HRMS (ESI) m/z calcd. for C₁₆H₁₇NO₃ [M+Na]⁺: 294.1106, found: 294.1102.

3-methyl-2-(2,4,4-trimethylpentan-2-ylamino)-4H-furo[3,2-

COMMUNICATION

c]chromen-4-one (4b). Yield: 70% (using vinyl acetate); crystalline yellow solid; mp: 178-180 °C; IR (KBr) v: 3332, 2925, 1721, 1640, 1422, 1235, 992, 784 cm⁻¹. ¹H NMR (400 MHz, DMSO- d_6): δ (ppm) 1.08 (s, 9H), 1.26 (s, 2H), 1.42 (s, 6H), 2.02 (s, 3H), 5.23 (s, 1H), 7.19-7.27 (m, 2H), 7.31 (td, 1H, J = 6.0 & 1.1 Hz), 7.60 (dd, 1H, J = 5.9 & 1.3 Hz). ¹³C NMR: (100 MHz, DMSO- d_6): δ (ppm) 10.6, 28.8, 31.6, 31.9, 54.0, 57.1, 85.5, 113.2, 114.8, 117.1, 124.4, 125.0, 132.8, 146.3, 152.6, 156.0, 161.8. HRMS (ESI) m/z calcd. for C₂₀H₂₅NO₃ [M+Na]⁺: 350.1732, found: 350.1724.

2-(cyclohexylamino)-3-methyl-4H-furo[3,2-c]chromen-4-one (4c). Yield: 67% (using vinyl acetate); crystalline yellow solid; mp: 145-147 °C; IR (KBr) v: 3320, 2928, 2853, 1725, 1613, 1413, 1193, 1013, 801, 751 cm⁻¹. ¹H NMR (400 MHz, DMSO-*d*₆): δ (ppm) 1.08-1.19 (m, 1H), 1.21-1.35 (m, 4H), 1.52-1.63 (m, 1H), 1.69-1.77 (m, 2H), 1.85-1.95 (m, 2H), 2.10 (s, 3H), 3.29-3.33 (m, 1H), 5.89 (d, 1H, *J* = 8.0 Hz), 7.30-7.35 (m, 1H), 7.36-7.46 (m, 2H), 7.69 (d, 1H, *J* = 7.8 Hz). ¹³C NMR: (100 MHz, DMSO-*d*₆): δ (ppm) 7.3, 24.6, 25.3, 33.4, 53.5, 91.9, 112.1, 112.4, 116.4, 119.1, 124.5, 128.3, 148.0, 150.4, 155.5, 157.8. HRMS (ESI) m/z calcd. for C₁₈H₁₉NO₃ [M+Na]⁺: 320.1263, found: 320.1255.

2-(2,6-dimethylphenylamino)-3-methyl-4H- furo[3,2-c]chromen-4one (4d). Yield: 62% (using vinyl acetate), 73% (using vinyl benzoate); crystalline yellow solid; mp: 195-196 °C; IR (KBr) v: 3443, 2999, 1704, 1653, 1563, 1412, 1249, 1206, 807, 755 cm⁻¹. ¹H NMR (400 MHz, DMSO-d₆): δ (ppm) 1.76 (s, 3H), 2.05 (s, 6H), 5.34 (s, 1H), 6.61 (t, 1H, J = 5.9 Hz), 6.76 (d, 2H, J = 5.9 Hz), 6.96-7.04 (m, 2H), 7.19 (td, 1H, J = 6.0 & 1.2 Hz), 7.41 (dd, 1H, J = 6.0 & 1.2 Hz). ¹³C NMR: (100 MHz, DMSO-d₆): δ (ppm) 10.6, 18.2, 95.0, 113.2, 114.8, 117.1, 124.4, 125.0, 126.6, 128.9, 132.8, 133.6, 140.9, 146.3, 152.6, 156.0, 157.4. HRMS (ESI) m/z calcd. for C₂₀H₁₇NO₃ [M+Na]^{*}: 342.1106, found: 342.1101.

2-(tert-Butylamino)-3-(4'-methyl)-4H-benzo[f]furo[3,2-c]chromen-

4-one (4e). Yield: 69% (using vinyl acetate), 67% (using vinyl pivalate); crystalline yellow solid; mp: 208-210 °C; IR (KBr) v: 3443, 2963, 1716, 1563, 1413, 1222, 1018, 817 cm^{-1.} ¹H NMR (400 MHz, DMSO-*d*₆): δ (ppm) 1.31 (s, 9H), 2.20 (s, 3H), 5.40 (s, 1H), 7.58-7.66 (m, 2H), 7.77 (t, 1H, *J* = 7.1 Hz), 8.06 (dd, 2H, *J* = 8.5 & 3.6 Hz), 8.92

(d, 1H, J = 8.2 Hz). ¹³C NMR: (100 MHz, DMSO- d_6): δ (ppm) 8.2, 29.9, 53.7, 102.2, 106.6, 111.5, 117.2, 124.3, 126.0, 126.1, 128.3, 128.9, 130.0, 130.2, 150.7, 151.8, 154.9, 157.7. HRMS (ESI) m/z calcd. for C₂₀H₁₉NO₃ [M+Na]⁺: 344.1263, found: 344.1259.

3-(4'-Methyl)-2-((2",4",4"-trimethylpentan-2-yl)amino)-4H-

benzo[f]furo[3,2-c]chromen-4-one (4f). Yield: 67% (using vinyl acetate), 66% (using vinyl pivalate); crystalline yellow solid; mp: 128-130 °C; IR (KBr) v: 3445, 2954, 1715, 1639, 1561, 1413, 1220, 1009, 811 cm⁻¹. ¹H NMR (400 MHz, DMSO-*d*₆): δ (ppm) 1.06 (s, 9H), 1.33 (s, 6H), 1.74 (s, 2H), 2.18 (s, 3H), 5.34 (s, 1H), 7.53-7.63 (m, 2H), 7.69 (t, 1H, *J* = 8.4 Hz), 8.00 (d, 1H, *J* = 9.0 Hz), 8.03 (d, 1H, *J* = 7.9 Hz), 8.90 (d, 1H, *J* = 8.4 Hz). ¹³C NMR: (100 MHz, DMSO-*d*₆): δ (ppm) 8.2, 29.8, 31.4, 31.5, 54.0, 56.9, 100.1, 106.6, 111.7, 117.1, 124.3, 125.9, 126.0, 127.9, 128.8, 129.8, 130.0, 150.4, 151.0, 154.9, 157.7. HRMS (ESI) m/z calcd. for C₂₄H₂₇NO₃ [M+Na]⁺: 400.1889, found: 400.1881.

2-(Cyclohexylamino)-3-(4'-methyl)-4H-benzo[f]furo[3,2-c]chromen-4-one (4g). Yield: 69% (using vinyl acetate); crystalline yellow solid; mp: 166-168 °C; IR (KBr) v: 3442, 2930, 1708, 1637, 1558, 1413, 1232, 1018, 804 cm^{-1.} ¹H NMR (400 MHz, DMSO-*d*₆): δ (ppm) 1.37-1.45 (m, 5H), 1.68-1.75 (m, 3H), 2.03 (s, 3H), 2.10-2.15 (m, 2H), 3.57 (quint, 1H, *J* = 5.9 Hz), 5.4 (s, 1H), 7.38-7.43 (m, 2H), 7.65-7.72 (m, 2H), 7.78-7.83 (m, 1H), 7.95-7.99 (m, 1H). ¹³C NMR: (100 MHz, DMSO-*d*₆): δ (ppm) 10.6, 24.7, 25.9, 33.5, 51.3, 90.8, 105.6, 108.0, 117.3, 123.7, 126.3, 126.7, 126.8, 130.4, 130.8, 131.3, 154.3, 154.6, 156.0, 156.4. HRMS (ESI) m/z calcd. for C₂₂H₂₁NO₃ [M+Na]⁺: 370.1419, found: 370.1411.

2-(tert-butylamino)-3-methylnaptho[2,3-b]furan-4,9-dione (4h). Yield: 72% (using vinyl acetate), 85% (using vinyl chloroacetate); crystalline purple solid; mp: 164-166 °C; IR (KBr) v: 3433, 2972, 1671, 1641, 1563, 1413, 1268, 1207, 1017, 818, 720 cm⁻¹. ¹H NMR (400 MHz, DMSO-*d*₆): δ (ppm) 1.46 (s, 9H), 2.15 (s, 3H), 4.21 (s, 1H), 7.58 (td, 1H, *J* = 7.5 & 1.4 Hz), 7.66 (td, 1H, *J* = 7.5 & 1.4 Hz), 8.04 (dd, 1H, *J* = 7.5 & 1.3 Hz), 8.13 (dd, 1H, *J* = 7.8 & 1.4 Hz). ¹³C NMR: (100 MHz, CDCl₃): δ (ppm) 7.9, 30.2, 54.1, 126.2, 132.1, 132.2, 133.1, 133.8, 133.9, 159.8, 168.8, 183.3. HRMS (ESI) m/z calcd. for C₁₇H₁₇NO₃ [M+Na]⁺: 306.1106, found: 306.1101.

3-methyl-2-(2,4,4-trimethylpentan-2-ylamino)naphtho[2,3-

b]*furan-4,9-dione* (4i). Yield: 69% (using vinyl acetate), 68% (using vinyl pivalate); crystalline purple solid; mp: 176-177 °C; IR (KBr) v: 3439, 2969, 1674, 1641, 1563, 1413, 1211, 1018, 781 cm⁻¹. ¹H NMR (400 MHz, DMSO-*d*₆): δ (ppm) 1.01 (s, 9H), 1.52 (s, 6H), 1.78 (s, 2H), 2.14 (s, 3H), 4.32 (s, 1H), 7.57 (td, 1H, *J* = 7.5 & 1.4 Hz), 7.66 (td, 1H, *J* = 7.5 & 1.4 Hz), 8.03 (dd, 1H, *J* = 7.6 & 1.3 Hz), 8.13 (dd, 1H, *J* = 7.5 & 1.4 Hz), 8.03 (dd, 1H, *J* = 7.6 & 1.3 Hz), 8.13 (dd, 1H, *J* = 7.5 & 1.3 Hz). ¹³C NMR: (100 MHz, CDCl₃): δ (ppm) 7.7, 30.5, 31.6, 31.9, 53.5, 57.7, 126.1, 131.9, 132.2, 133.0, 133.8, 134.0, 159.8, 168.4, 183.5. HRMS (ESI) m/z calcd. for C₂₁H₂₅NO₃ [M+Na]^{*}: 362.1732, found: 362.1726.

Ethyl **2-(3-methyl-4,9-dioxo-4,9-dihydronaptho [2,3-b]furan-2-ylamino)acetate (4j).** Yield: 77% (using vinyl acetate); crystalline purple solid; mp: 193-194 °C; IR (KBr) v: 3311, 2978, 1719, 1648, 1558, 1412, 1223, 1031, 894, 763 cm^{-1.} ¹H NMR (400 MHz, DMSO- d_6): δ (ppm) 1.39 (t, 3H, *J* = 4.7 Hz), 2.09 (s, 3H), 4.24 (q, 2H, *J* = 4.7 Hz), 4.32 (s, 1H), 4.75 (s, 1H), 7.73 (td, 1H, *J* = 6.0 & 1.3 Hz), 7.77 (td, 1H, *J* = 5.9 & 1.4 Hz), 8.22 (dd, 1H, *J* = 5.8 & 1.4 Hz), 8.25 (dd, 1H, *J* = 5.8 & 1.4 Hz), 9.51 (s, 1H). ¹³C NMR: (100 MHz, CDCl₃): δ (ppm) 5.2, 14.7, 46.1, 61.2, 86.3, 126.6, 132.2, 133.7, 136.0, 143.2, 159.3, 170.5, 174.9, 178.5. HRMS (ESI) m/z calcd. for C₁₇H₁₅NO₅ [M+Na]⁺: 336.0848, found: 336.0842.

2-(tert-butylamino)-3-methyl-4H-furo[3,2-c]pyran-4-one (4k). Yield: 75% (using vinyl acetate), 72% (using vinyl benzoate), 83% (using vinyl chloroacetate); crystalline yellow solid; mp: 146-148 °C; IR (KBr) v: 3310, 2976, 1712, 1642, 1553, 1412, 1223, 979, 763 cm⁻¹. ¹H NMR (400 MHz, DMSO- d_6): δ (ppm) 1.33 (s, 9H), 1.97 (s, 3H), 2.18 (s, 3H), 4.33 (s, 1H), 5.98 (s, 1H). ¹³C NMR: (100 MHz, DMSO- d_6): δ (ppm) 8.23, 16.7, 27.3, 51.2, 76.9, 89.8, 104.9, 153.9, 154.0, 158.2, 158.3. HRMS (ESI) m/z calcd. for C₁₂H₁₅NO₃ [M+Na]⁺: 244.0950, found: 244.0941.

3,6-dimethyl-2-(2,4,4-trimethylpentan-2-ylamino)-4H-furo[3,2-

c]pyran-4-one **(41).** Yield: 69% (using vinyl acetate); crystalline yellow solid; mp: 178-180 °C; IR (KBr) v: 3428, 2949, 1639, 1555, 1414, 1221, 1014, 925, 757 cm⁻¹. ¹H NMR (400 MHz, DMSO- d_6): δ (ppm) 1.09 (s, 9H), 1.28 (s, 2H), 1.41 (s, 6H), 2.01 (s, 3H), 2.22 (s, 3H), 5.40 (s, 1H), 6.04 (s, 1H). ¹³C NMR: (100 MHz, DMSO- d_6): δ (ppm) 11.3, 19.8, 29.6, 32.4, 32.7, 54.8, 57.8, 82.3, 92.9, 108.0,

157.0, 157.1, 161.3, 161.5. HRMS (ESI) m/z calcd. for C₁₇H₂₅NO₃

COMMUNICATION

2,6-bis(tert-butylamino)-benzofuro[5,6-b]furan-4-8-diones (4m). Yield: 72% (using vinyl acetate), 74% (using vinyl pivalate); black solid; mp: >300 °C; IR (KBr) v: 3438, 2969, 1698, 1639, 1567, 1412, 1207, 1020, 795 cm⁻¹. ¹H NMR (400 MHz, DMSO- d_6): δ (ppm) 1.43 (s, 18H), 2.24 (s, 6H), 5.40 (s, 2H). ¹³C NMR: (100 MHz, DMSO- d_6): δ (ppm) 4.5, 29.0, 52.9, 94.3, 119.2, 151.1, 153.1, 166.5. HRMS (ESI)

m/z calcd. for $C_{20}H_{26}N_2O_4$ [M+Na]⁺: 381.1791, found: 381.1785.

[M+Na]⁺: 314.1732, found: 314.1728.

2-(tert-butylamino)-3-methylfuro[3,2-c]quinolin-4-(5H)-one (4n). Yield: 65% (using vinyl acetate); yellow solid; mp: 145-147 °C; IR (KBr) v: 3437, 3311, 2975, 1715, 1641, 1412, 1223, 979, 763 cm⁻¹. ¹H NMR (400 MHz, DMSO-*d₆*): δ (ppm) 1.22 (s, 9H), 1.90 (s, 3H), 5.72 (s, 1H), 7.17 (td, 1H, *J* = 6.0 & 1.3 Hz), 7.25 (td, 1H, *J* = 5.9 & 1.1 Hz), 7.31 (dd, 1H, *J* = 6.0 & 1.1 Hz), 7.58 (dd, 1H, *J* = 5.8 & 1.1 Hz), 9.25 (s, 1H). ¹³C NMR: (100 MHz, DMSO-*d₆*): δ (ppm) 10.6, 29.7, 53.6, 100.3, 110.7, 118.1, 119.1, 123.0, 123.7, 131.8, 137.1, 156.7, 157.0, 169.2. HRMS (ESI) m/z calcd. for C₁₆H₁₈N₂O₂ [M+Na]⁺: 293.1266, found: 293.1260.

2-(cyclohexylamino)-3-methylfuro[3,2-c]quinolin-4-(5H)-one (40). Yield: 69% (using vinyl acetate); yellow solid; mp: 147-149 °C; IR (KBr) v: 3320, 2929, 2852, 1725, 1638, 1412, 1192, 1016, 751 cm⁻¹. ¹H NMR (400 MHz, DMSO-*d*₆): δ (ppm) 1.30-1.42 (m, 5H), 1.66-1.74 (m, 3H), 1.89-1.99 (m, 2H), 2.13 (s, 3H), 3.43 (quint, 1H, *J* = 5.8 Hz), 5.87 (s, 1H), 7.30 (td, 1H, *J* = 6.0 & 1.3 Hz), 7.38 (td, 1H, *J* = 5.9 & 1.1 Hz), 7.45 (dd, 1H, *J* = 6.0 & 1.1 Hz), 7.73 (dd, 1H, *J* = 5.9 & 1.1 Hz), 9.22 (s, 1H). ¹³C NMR: (100 MHz, DMSO-*d*₆): δ (ppm) 10.6, 24.7, 25.9, 33.5, 51.3, 102.2, 110.7, 118.1, 119.1, 123.0, 123.7, 131.8, 137.1, 156.7, 161.4. HRMS (ESI) m/z calcd. for C₁₈H₂₀N₂O₂ [M+Na]⁺: 319.1423, found: 319.1418.

2-(benzylamino)-3-methylfuro[3,2-c]quinolin-4-(5H)-one (4p). Yield: 65% (using vinyl acetate); yellow solid; mp: 173-175 °C; IR

(KBr) v: 3442, 3305, 2928, 2853, 1707, 1413, 1207, 1018, 840 cm⁻¹. ¹H NMR (400 MHz, DMSO- d_6): δ (ppm) 1.17 (s, 3H), 3.70 (d, 2H, J =10.4 Hz), 4.86 (s, 1H), 6.15-6.20 (m, 1H), 6.21- 6.26 (m, 4H), 6.28 (td, 1H, J = 5.9 & 1.3 Hz), 6.36 (td, 1H, J = 5.9 & 1.3 Hz), 6.43 (dd, 1H, J =6.0 & 1.3 Hz), 6.70 (dd, 1H, J = 6.0 & 1.1 Hz), 8.65 (s, 1H). ¹³C NMR:

COMMUNICATION

123.0, 123.7, 126.9, 128.4, 131.8, 137.1, 139.8, 156.7, 157.0, 157.9. HRMS (ESI) m/z calcd. for $C_{19}H_{16}N_2O_2$ [M+Na]⁺: 327.1110, found: 327.1107.

3-((tert-Butylamino)methylene)-3H-chromene-2,4-dione (5a). Yield: 25%; Yellow orange solid; mp: 182-184°C; IR (KBr) v: 3449, 3240, 2977, 1696, 1635, 1619, 1568 cm⁻¹. ¹H NMR (400 MHz, DMSO-d₆): δ (ppm) 1.33 (s, 9H), 7.21 (td, 1H, J = 6.0 & 1.3 Hz), 7.25 (dd, 1H, J = 6.0 & 1.1 Hz), 7.48 (td, 1H, J = 6.0 & 1.1 Hz), 7.89 (dd, 1H, J = 6.0 & 1.1 Hz), 8.99 (s, 1H). ¹³C NMR: (100 MHz, DMSO-d₆): δ (ppm) 28.8, 53.2, 101.5, 119.1, 123.8, 127.6, 136.2, 156.9, 161.6, 167.3, 176.2. HRMS (ESI) m/z calcd. for $C_{14}H_{15}NO_3$ [M+Na]⁺: 268.0950, found: 268.0942.

3,3,6,6,9-pentamethyl-3,4,6,7,9,10-hexahydroacridine-1,8-(2H,5H)-

dione (6a). Yield: 81% (using vinyl acetate); greenish yellow solid; mp: 269-271 °C; IR (KBr) v: 3443, 3272, 2956, 2869, 1641, 1412, 1727, 1144, 1020, 802 cm⁻¹. ¹H NMR (400 MHz, DMSO-d₆): δ (ppm) 0.79 (d, 3H, J = 6.4 Hz), 0.98 (dd, 12H, J = 10.1 & 4.6 Hz), 2.05 (dd, 2H, J = 15.9 & 3.5 Hz), 2.18 (td, 4H, J = 16.7 & 4.4 Hz), 2.33 (dd, 2H, J = 17.0 & 4.2 Hz), 3.68 (q, 1H, J = 6.4 Hz), 9.05 (s, 1H). ¹³C NMR: (100 MHz, DMSO-d₆): δ (ppm) 22.0, 22.3, 26.9, 29.6, 32.6, 50.6, 112.5, 150.3, 195.0. HRMS (ESI) m/z calcd. for C₁₈H₂₅NO₂ [M+Na]⁺: 310.1783, found: 310.1779.

9-methyl-3,4,6,7,9,10-hexahydroacridine-1,8-(2H,5H)-dione (6b). Yield: 87% (using vinyl acetate), 81% (using vinyl benzoate); yellow solid; mp: 298-299 °C; IR (KBr) v: 3442, 3276, 2953, 1632, 1413, 1242, 1138, 1020, 801 cm⁻¹. ¹H NMR (400 MHz, DMSO-d₆): δ (ppm) 0.76 (d, 3H, J = 6.5 Hz), 1.75-1.94 (m, 4H), 2.12-2.28 (m, 4H), 2.34-2.45 (m, 4H), 3.71 (q, 1H, J = 6.5 Hz), 9.17 (s, 1H). 13 C NMR: (100 MHz, DMSO-d₆): δ (ppm) 21.5, 22.3, 22.8, 26.7, 37.3, 114.1, 151.8, 195.5. HRMS (ESI) m/z calcd. for $C_{14}H_{17}NO_2$ [M+Na]⁺: 254.1157, found: 254.1149.

2,2'-(ethane-1,1-diyl)bis(3-hydroxy-5,5-dimethylcyclohex-2-enone) (7a). Yield: 79% (using vinyl acetate), 75% (using vinyl benzoate); yellow solid; mp: 127-129 °C; IR (KBr) v: 3441, 3272, 2961, 1642, 1572, 1411, 1021, 804 cm⁻¹. ¹H NMR (400 MHz, DMSO-d₆): δ (ppm) 1.01 (s, 12H), 1.40 (d, 3H, J = 5.1 Hz), 2.11 (s, 4H), 2.65 (s, 4H), 3.1

(100 MHz, DMSO- d_6): δ (ppm) 10.6, 46.9, 97.3, 110.7, 118.1, 119.1, (q, 1H, J = 5.1 Hz), 13.12 (br s, 1H), 13.95 (br s, 1H). ¹³C NMR: (100 MHz, DMSO- d_6): δ (ppm) 10.6, 46.9, 97.3, 110.7, 118.1, 119.1, (q, 1H, J = 5.1 Hz), 13.12 (br s, 1H), 13.95 (br s, 1H). MHz, DMSO-d₆): δ (ppm) 24.7, 28.8, 33.2, 33.5, 45.0, 51.5, 116.9, 185.2, 192.7. HRMS (ESI) m/z calcd. for $C_{18}H_{26}O_4$ [M+Na]⁺: 329.1729, found: 329.1723.

Acknowledgements

This work was financially supported by Department of Science and Technology (DST), New Delhi, Govt. of India (Grant No. SR/FT/CS-55/2011). M. K. and S. B. would like to thank CSIR and MHRD for the award of research fellowship.

Notes and references

- 1 (a) J. Otera, Chem. Rev., 1993, 93, 1449; (b) Y. Ishii, M. Takeno, Y. Kawasaki, A. Muromachi, Y. Nishiyama and S. Sakaguchi, J. Org. Chem., 1996, 61, 3088; (c) Orita, A. Mitsutome and J. Otera, J. Org. Chem., 1998, 63, 2420; (d) Y. Shirae, T. Mino, T. Hasegawa, M. Sakamotoa and T. Fujitab, Terahedron Lett., 2005, 46, 5877; (e) M. Trost and T. Mino, J. Am. Chem. Soc., 2003, 125, 2410; (f) P. Ilankumaran and J. G. Verkade, J. Org. Chem., 1999, 64, 9063; (g) J. W. J. Bosco and A. K. Saikia, Chem. Commun., 2004, 1116; (h) A. Kamal, M. Naseer, A. Khan, K. Srinivasa Reddy, Y. V. V. Srikanth and T. Krishnaji, Terahedron Lett., 2007, 48, 3813; (i) M.-H. Lin and T. V. R. Babu, Org. Lett., 2000, 2, 997; (j) Y. Kita, H. Maeda, K. Omori, T. Okuno and Y. Tamura, Synlett, 1993, 4, 273; (k) T. Itoh, S. Han, Y. Matsushita and S. Hayase, Green Chem., 2004, 6, 437; (I) V. Framis, F. Camps and P. Clapés, Tetrahedron Lett., 2004, 45, 5031; (m) P. M Dinh, J. A Howarth, A. R Hudnott, J. M. J. Williams and W. Harris, Tetrahedron Lett., 1996, 37, 7623.
- (a) N. Isambert, M. Cruz, M. J.Are'valo, E.Go' mez, and R. Lavilla, Org. Lett., 2007, 21, 4200; (b) M. Kidwai, N. K. Mishra and A. Jahan, Chin. Chem. Lett., 2011, 22, 417.
- 3 (a) P. K. Mahata, O. Barun, H. Ila and H. Junjappa, Synlett, 2000, 9, 1345; (b) V. Nadaraj, S. Kalaivani and S. T. Selvi, Indian J. Chem., 2007, 46B, 1703.
- 4 M. Kumar, S. Bagchi and A. Sharma, Org. Biomol. Chem., Submitted.

- 5 (a) M. Kumar, T. Kaur, V. K. Gupta and A. Sharma, *RSC Adv.*, 2015, 5, 17087. (b) V. Nair, R. S. Menon, A. U. Vinod and S. Vijji, *Tetrahedron Lett.*, 2002, 43, 2293; (c) A. Shaabani, M. B. Teimouri, S. Samadi and K. Soleimani, *Synth. Commun.*, 2005, 35, 535; (d) J. Wu, *Chem. Lett.*, 2006, 35, 118; (e) M. Adib, M. Mahdavi, S. Bagherzadeh and H. R. Bijanzadeh, *Synlett*, 2009, 15, 2542.
- 6 B. Ganem, Acc. Chem. Res., 2009, 42, 463.
- 7 M. T. Maghsoodlou, N. Hazeri, Habibi-Khorassani, M. Sayyed,
 V. Solimani, G. Marandi and Z. Razmjoo, *J. Chem. Res.*, 2008,
 4, 198.
- 8 M. N. Pennell, R. W. Foster, P. G. Turner, H. C. Hailes, C. J. Tameband and T. D. Sheppard, *Chem. Commun.*, 2014, **50**, 1302.
- 9 B. Baghernejad, M. M. Heravi, H. A. Oskooie, N. Poormohammad, M. Khorshidi and Y. S. Beheshtiha, *Mol Divers.*, 2011, **15**, 245.

Page 16 of 16