

This is an *Accepted Manuscript*, which has been through the Royal Society of Chemistry peer review process and has been accepted for publication.

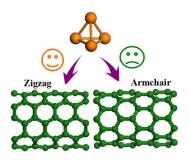
Accepted Manuscripts are published online shortly after acceptance, before technical editing, formatting and proof reading. Using this free service, authors can make their results available to the community, in citable form, before we publish the edited article. This Accepted Manuscript will be replaced by the edited, formatted and paginated article as soon as this is available.

You can find more information about *Accepted Manuscripts* in the **Information for Authors**.

Please note that technical editing may introduce minor changes to the text and/or graphics, which may alter content. The journal's standard <u>Terms & Conditions</u> and the <u>Ethical guidelines</u> still apply. In no event shall the Royal Society of Chemistry be held responsible for any errors or omissions in this *Accepted Manuscript* or any consequences arising from the use of any information it contains.



www.rsc.org/advances



The zigzag-type SWNTs not only stablize the Ir clusters but also enhance their catalytic performance.

Adsorption of Ir₄ cluster on single-well carbon nanotubes: the zigzag types are more suitable

Jiguang Du, *,† Xiyuan Sun, ‡ and Gang Jiang $^{\P,\$}$

College of Physical Science and Technology, Sichuan University, Chengdu 610064, China, College of Sciences, Sichuan Agricultural University, Ya'an 625014, China, Institutes of Atomic and Molecular Physics, Sichuan University, Chengdu 610065, China, and The Key Laboratory of High Energy Density Physics and Technology, Ministry of Educatuon, Chengdu 610065, China

> E-mail: dujg@scu.edu.cn Fax: +86 (0)28 85405155

^{*}To whom correspondence should be addressed

[†]Sichuan University

[‡]Sichuan Agricultural University

[¶]Institutes of Atomic and Molecular Physics

[§]The Key Laboratory of High Energy Density Physics and Technology

Abstract

The density functional calculations have been performed to investigate the adsorption of the Ir_4 cluster on different SWNTs. We find that the tetrahedral isomer adsorbed on the studied tubes with triangular face on SWNT are predominantly favored. The metal-SWNT interaction in zigzag tubes supported Ir_4 systems are significantly stronger than that in armchair supported systems. A strong hybridization between p orbital of SWNT and d orbital of Ir atoms is formed when Ir_4 cluster adsorbed on the SWNT surface. Charge density difference also shows that the substantial concentration of electrons accumulates as Ir-C bonds. The CO/NO adsorption on SWNT-supported Ir_4 cluster is also investigated. All zigzag tubes supported Ir_4 clusters possess the lower adsorption energies relative to the free and armchair supported Ir_4 clusters. Our investigation indicates that the zigzag-type SWNTs not only stablize the Ir clusters but also enhance their catalytic performance.

Introduction

Several 5*d* transition metal (TM) clusters, such as Pt, Au, Ir possess effective catalysts and present interesting cluster size effects on catalytic reactivity.^{1–5} The studies on Iridium as a catalyst were limited to little reactivity in experiments, ^{6–11} due to high cost of Ir resource. In experiment, the shape and stability of Ir_n clusters with n = 18 - 39 on the closepacked Ir (111) plane were studied using a low-temperature field ion microscope by Wang *et al*¹² to characterize the energetics of surface clusters. They reported that the high coordination hexagonal clusters, like Ir₁₉ and Ir₃₇, are far more stable than the less compact ones. The extended X-ray absorption fine structure (EX-AFS) measurements of fully decarbonylated systems show that the Ir-Ir coordination number is three, suggesting that the tetrahedral Ir₄ frame of the precursor is preserved. The catalytic behaviors of tetrairidium clusters on the solid supports (MgO) were investigated by Xiao *et al*¹³ with infrared spectroscopy and chemisorption measurements, and they found that more O₂ molecules were chemisorbed on solid supported Ir₄ than on metallic iridium. The low uptake of hydrogen and of CO on nearly uniform Ir₄ clusters in comparison with those for adsorption on metallic irid-

RSC Advances Accepted Manuscript

ium show that chemisorption properties of the extremely small clusters are different from those of highly dispersed metal particles. Structural and catalytic characterization of oxide-supported (γ -Al₂O₃, MgO and La₂O₃) iridium nanoclusters was studied by extended X-ray absorption fine structure (EXAFS) spectra.¹⁴ The EXAFS data indicate that the metal clusters, while remaining intact and maintaining their bonding to the supports during catalysis, underwent slight rearrangements to accommodate reactive intermediates.

Adsorption and activation properties of small Pt, Au and Ir clusters toward to NO molecule are investigated by Endou et al.¹⁵ with DFT approach. They found that the order of the energetic stability of the adsorption states of NO is Ir >Pt >Au and dependent on the neither the geometries of pentamers nor the cluster sizes considered in the reference. The CO, O₂ and NO molecules and the cubooctahedral model of Ir_{13} cluster were selected as the adsorbates and model cluster, respectively, to investigate the catalytic reactivity of Ir₁₃ clusters.¹⁶ The charge transfers between the surface atoms of cubooctahedral Ir₁₃ cluster and the adsorbates indicated the strong interaction between them. Bussai et al¹⁷ investigated the structures and binding energies of various isomers of Ir₄ cluster and its complexes with one H atom based on the relativistic density functional theory. Recently, Stevanović et al^{18} using DFT based on ultrasoft pseudopotentials to investigate the structural properties of the gaseous and MgO(100) supported Ir₄ clusters. They also investigated the effect of several adsorbates, including H, C, O, CO and OH, on the equilibrium atomic structure of the clusters. The C or CO adsorption significantly influences the relative stability of Ir₄ isomers. For MgO(100)-supported Ir₄, atomic carbon is able to change the isomer preference from the square to the tetrahedral geometry. As we know, carbon nanotube (CNT) has high surface area and high chemical stability. Recently, it has been found to be an ideal support material for metal clusters.¹⁹

In the present paper, we have employed *ab initio* calculations to investigate the structural and electronic characteristics of Ir_4 cluster on two types of single well carbontube (SWNT) with chiral angle either 0° or 30° . The geometric and electric structures of Ir_4 cluster on these two types of SWNT were compared and discussed in detail. Also the CO/NO adsorption on SWNT supported

3

Ir₄ cluster is investigated to understand the catalytic properties of support metal clusters.

Computational details

All spin-unrestricted calculations are carried out utilizing density functional theory (DFT) in Dmol³ package.²⁰ The exchange correction energies were evaluated with generalized gradient approximation Perdew-Burke-Ernzerhof (PBE)²¹ functional. Iridium atom has as many as 77 electrons, the all-electron relativistic calculations is time consuming. Therefore, the DFT-based semi-core pseudopotential (DSPP)²² including scalar relativistic effects, which is generated by fitting all-electron relativistic DFT results, is employed in our calculations. With the double numerical basis set augmented with polarization p-function (DNP), which has a computational precision being comparable with split-valence basis set $6-31g^{**}$, ²³ the decent description for valence electrons of Ir $(5s^25p^65d^76s^2)$ could be obtained. All electron DNP treatments were used for C, N and O atoms. In the generation of the numerical basis sets, a global orbital real-space cutoff of 4.5Å is used. The geometry optimizations are performed with the convergence criterion as follows: 10^{-5} a.u. for the total energy, 10^{-6} for electron density, 2×10^{-3} and 5×10^{-3} a.u. for gradient of force and atomic displacement, respectively. We choose the octupole scheme for multipolar expansion of charge density. The thermal smearing (0.002 a.u) was applied to the orbital occupation to speed up self-consistent field (SCF) convergence. The Brillouin-zone sampling was restricted to the Γ -point in the geometry optimization, and $1 \times 1 \times 28$ k-points mesh was used in property calculations.

Six single-well carbon nanotubes (SWNT), including zigzag tubes, (7, 0), (8, 0), and (10, 0) and armchair types, (7, 7), (8, 8), and (10, 10) are considered in our calculations to discuss the differences on adsorption of Ir₄ tetramer. The studied tubes which were placed in a rhombic supercell with dimensions of a = b = 30Å, $c = 4c_0$ (c_0 is the lattice parameter of SWNT studied) were large enough to avoid the interaction between Ir₄ tetramer and its periodic images. In the NO, CO adsorption cases, the supercell dimensions perpendicular to the tube axes are extended to a = b = 35 Å for (10, 10) tube.

RSC Advances Accepted Manuscript

The relaxed isomers of Ir₄ tetramer adsorbed on the tubes considered have been optimized without any symmetry constrains. Different adsorbed sites were considered in the geometry optimization. The initial adsorptions sites of NO and CO molecules on supported Ir_4 were determined based on the Fukui function, and then the molecules adsorbed systems are full relaxed without symmetry constrain. The formation energy of SWNT-support Ir₄ system was calculated as the energy difference between SWNT-support Ir₄ and isolated SWNT and Ir₄ cluster. As for adsorption energy of CO, NO on SWNT-supported Ir₄ system, it is defined as the energy difference between molecule-adsorbed SWNT-Ir₄ and free molecules and SWNT-Ir₄.

Results and discussion

Absorbed structures and stability

For free Ir₄ clusters, there are three isomers found in the geometry optimization, and the square (S) structure with Ir-Ir bond length of 2.40 Å is most favored in energy. This favorable isomer corresponds to spin magnetic moment of $2.0\mu_b$ per atom. The nonmagnetic tetrahedron (T) isomer with bond length of 2.53 Å, corresponding to relative energy of 0.17eV comes next in energy (the relative energy designed as the energy difference relative to the lowest energy isomer). One butterfly-like structure was found to be less stable than square and tetrahedron isomers. Our calculated geometry parameters and energy orders for these three isomers are in excellent agreement with previous relativistic DFT calculations.¹⁷ By considering the low stability of butterfly-like structure, only square (S) and tetrahedron (T) isomers adsorbed on SWNT are investigated in the present work. Three different adsorbed modes depicted in Fig 1 are considered for every type SWNT in the geometry optimizations of SWNT-support Ir₄ system: i) one Ir atom directly bonding to tubes labeled as T-1 for tetrahedron and S-1 for square in Fig 1, ii) two Ir atoms directly bonding to tubes labeled as T-2/S-2, iii) three or four Ir atoms directly bonding to tubes labeled as T-3, S-4 respectively. Therefore, there are as many as 36 structures are relaxed in the optimization. Among these structures, the relaxed structures with corresponding coordinations of the

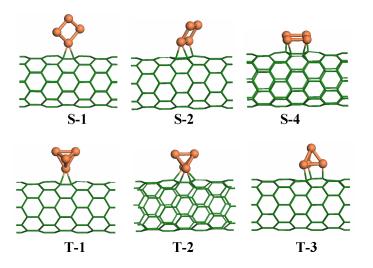


Figure 1: The scheme representation of the different absorption modes for the square (S) and tetrahedron (T) isomers of Ir_4 cluster on SWNT.

supported tetrahedron isomer in T-3 are given in the Fig S1 of the supporting information. The relative energies calculated for all 36 SWNT supported Ir_4 systems are depicted in Fig 2, from which one can clearly see that the tetrahedron isomer adsorbed on the studied tubes with T-3 mode are predominantly favored in energy. This result is in line with experimental conclusion in which the tetrahedron shape corresponding to coordination of 3 was suggested to exhibit in supported environment.²⁴ On the other hand, the stability of square structure which is most stable in free condition is significant decreased. Except for T-3 isomer, other isomers of SWNT-supported Ir₄ system exists great competition in stability. The existence of many energetically competitive isomers implies that the structural fluxionality of Ir_4 cluster might be in a degree occured on SWNT support. The armchair-supported tetrahedron structure with T-2 adsorption mode also possesses considerable stability. To further investigate the adsorption dependence of Ir_4 cluster on two types of SWNTs, the formation energies (E_f) of supported SWNT-Ir₄ systems are evaluated using the expression $E_f = E_{Pt_4} + E_{SWNT} - E_{SWNT-Pt_4}$, where E_{Pt_4} and E_{SWNT} represent the total energy of isolated Pt_4 cluster and SWNT, respectively, and $E_{SWNT-Pt_4}$ represents the total energy of supported systems. The calculated formation energies were depicted in Fig 3. The detailed data can be found in Table S1 in supporting information. The formation energies of square isomer deposited

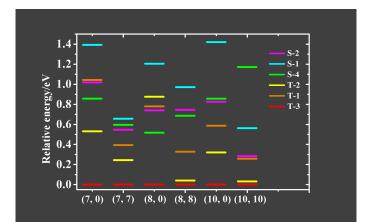


Figure 2: The relative energies of different SWNT supported square (S) and tetrahedron (T) isomers.

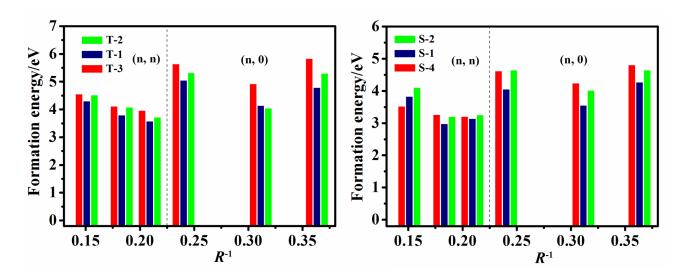


Figure 3: The formation energies of studied SWNT supported square (S) and tetrahedron (T) isomers versus curvatures of SWNT.

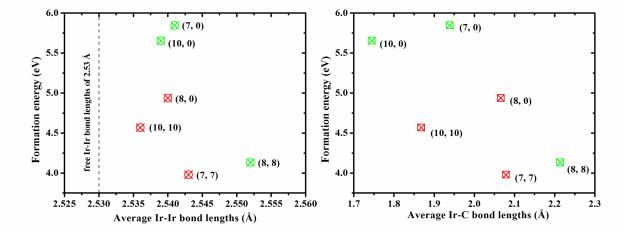


Figure 4: The average Ir-Ir and Ir-C bond lengths in SWNT-support tetrahedron structure (T-3) versus formation energy.

SWNT are in the range of 2.99-4.82eV, much lower than those of supported tetrahedron structure ranging from 3.58-5.85eV, identifying the weaker interaction between SWNT and square structure. This result is consistent with the prediction of relative energy discussed above. As Fig 3 shows, it is important to note that the formation energies show obvious different for two types of SWNTs studied. The zigzag supported Ir_4 systems (for the two isomers studied) correspond to significantly larger formation energies relative to armchair supported systems. Take T-3 structures as an example, the formation energy of zigzag (10,0) supported tetrahedron is 5.85eV, about 1.3eV larger than the largest value for armchair supported one (4.57eV for (7,0) supported tetrahedron). This means that the interaction between Ir_4 and zigzag SWNT is much stronger than that in armchair tubes. Moreover, the interaction energies between tetrahedron isomer and zigzag tubes in T-3 mode are larger by 1-2eV than that of 3.82eV in MgO (100)-supported tetrahedron system studied previously at DFT level of theory.¹⁸ In this sense, these zigzag SWNTs are more suitable used as substrates for the Ir cluster assembly. To quantify the structural deformation of Ir₄ cluster after being deposited on SWNT substrates, we depicted in Fig 4 the formation energy versus average Ir-Ir (left in Fig 4) and Ir-C (right in Fig 4) bond lengths. The average Ir-Ir bond lengths in the most stable isomer of SWNT-supported tetrahedron structure (T-3) are in the range of 2.536 Å (10,

10) to 2.552 Å (8, 8). Comparing with the Ir-Ir bond distance of isolated tetrahedron isomer also displayed in Fig 4, the structure is slightly deformed after being deposited on SWNT. Also the structural deformation is found for supported square isomers, take S-4 isomer as an example, the Ir-Ir bond lengths ranging from 2.428 Å (10, 10) to 2.449 Å (7, 0) are slightly elongated relative to that of 2.40 Å for isolated square isomer. We attribute this structural deformation to the formation of Ir-C bonds, which decreases the degree of undercoordination of the three Ir atoms bonded to neighboring carbon atoms of SWNT. From Fig 4, one can also find that the average Ir-C bonds in zigzag supported tetrahedron isomers (T-3) are in general slightly shorter than those in corresponding armchair supported isomers, reflecting the stronger cluster-SWNT interaction in zigzag supported isomer.

Interaction natures between Ir₄ cluster and SWNT.

Electronic structure analyses based on projected density of states (PDOS) and charge-density difference were carried out to facilitate a deeply understanding of the interaction characters between SWNT and Ir₄ cluster. For the reason of comparison, we will take (8, 0)-supported tetrahedron and square isomers as an example to identify the bonding nature in SWNT-Ir₄ system. The total density of states (DOS) was projected on to the p orbitals of C atoms in SWNT and d orbitals of Ir atoms. The summed *p* DOS of C atoms and *d* DOS of Ir atoms are depicted in Fig 5, the *p* and *d* DOS for the same atoms in isolated SWNT substrates and clusters are also shown in this figure to facilitate an understanding of how the *p* and *d* states are modified after cluster being adsorbed. For isolated Ir₄ cluster, tetrahedron (T) and square (S) isomers show significantly different band peaks. The DOS peaks are evidently discrete for the tetrahedron structure as compare to those of square isomer, this difference stems from the higher T_d symmetry of tetrahedron structure. We also note that the Fermi energy level of isolated square structure is much lower than that of tetrahedron isomer, this is responsible for the higher stability of square structure. By comparing PDOS of isolated and supported Ir₄ cluster in Fig 5, it is immediately appeared that the d states of Ir atoms undergoes

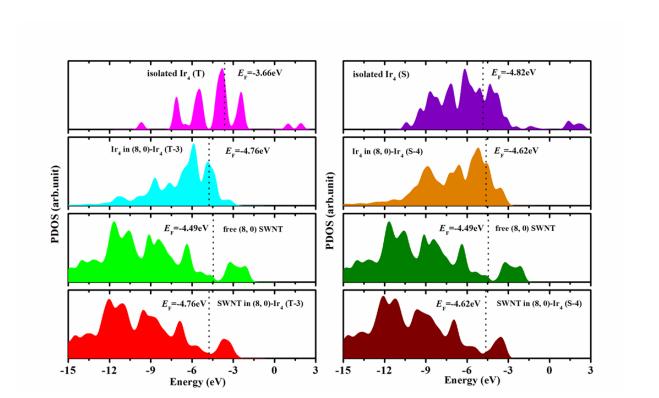


Figure 5: The projected density of states (PDOS) of isolated (8, 0) SWNT and Ir₄ and (8, 0)-supported two isomers (tetrahedron and square) of Ir₄ cluster

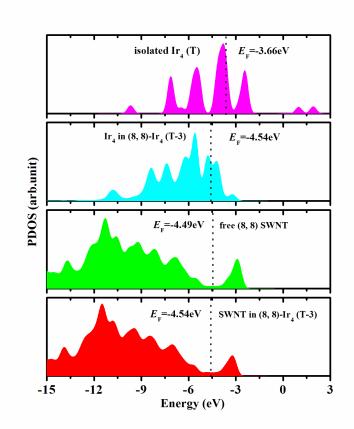


Figure 6: The projected density of states (PDOS) of isolated (8, 8) SWNT and Ir_4 tetrahedron isomer and (8, 8)-supported tetrahedron isomer.

significant broadening upon cluster adsorption. The newly hybrid orbitals in a wide range from -7.5eV to Fermi level can be found, this indicate that a strong hybridization between p orbital of SWNT and d orbital of Ir atoms is formed. This hybridization gives rise to the delocalization and broadening of d states of the Ir₄ cluster. The d states of Ir atoms are not only involved in Ir-Ir metal bonds but also in Ir-C interactions. We also note that the p DOS peaks of SWNT in supported tetrahedron structure are clearly shifted by 0.27eV toward to the low energy level by comparing with free SWNT. The energy shift is much great in supported tetrahedron structure relative to that in supported square system (0.13eV) indicating to some degree the higher stability of supported tetrahedron system. The PDOS of armchair-supported (8, 8) tetrahedron isomer shown in Fig 6 are also analyzed for comparison. As expect, the d states of Ir atoms are also broadened due to the for-

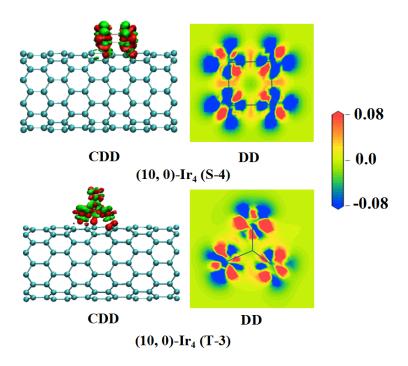


Figure 7: Charge-density difference in Ir_4 isomers deposited on (10, 0) SWNT (left) and deformation density mapped on total density on cutoff plane of Ir-Ir bonds.

mation of p(C)-d(Ir) hybrid orbitals. However, the d broadening is less wide than zigzag-support system (8, 0). Moreover, the energy level shift of p DOS peaks of (8, 8)-SWNT system toward to the low energy region is less significant than that in (8, 0)-support system.

The electron deformation density (DD) which is calculated as the density difference between (10, 0)-Ir₄ system and isolated C and Ir atoms to investigate the bonding changes of Ir-Ir chemical bonds after being deposited on SWNT. The charge-density difference (CDD) is also calculated to probe into the interaction nature between SWNT and metal cluster. The CDD is defined as the difference between the charge density of the (10, 0)-Ir₄ and sum of the charge density of isolated Ir₄ isomers (tetrahedron and square) and (10, 0) SWNT, $\Delta \rho = \rho_{SWNT-Ir_4} - (\rho_{SWNT} + \rho_{Ir_4})$. Two types of density difference are depicted in Fig 7 for (10, 0)-supported tetrahedron and square isomers. From deformation density (right in Fig 7) mapped on total density, it is appeared that the electron accumulation is obviously shown between two Ir atoms. Therefore covalent nature of Ir-Ir bonds is still maintained after deposited on the SWNT. We also note that the electron accumulation among Ir atoms in square isomer is more significant than that in tetrahedron structure, indicating

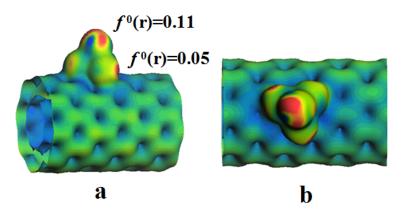


Figure 8: The radial Fukui function mapped on total electron density of (8, 0) SWNT supported Ir₄ tetrahedron isomer, the condensed radial Fukui index is also shown.

the stronger Ir-Ir bond strength. From charge density difference (left in Fig 7), one can find that the electron density is significantly modified for both isomers of Ir_4 cluster when adsorbed on SWNT. On the other hand, the C atoms which is not bonded with metal cluster show unchanged density distribution. Changes in the electron densities occur mainly at interface region between the Ir_4 clusters and the SWNT, where a substantial concentration of electrons accumulates as Ir-C bonds.

CO and NO adsorption on SWNT support tetrahedron isomer.

CO and NO molecules are important reactive intermediates in many processes, we have investigated the behavior of CO and NO molecules adsorbed on SWNT-support Ir₄ cluster. In the present work, only the SWNT supported tetrahedron isomer in T-3 model is considered due to its high stability. We first calculated the Fukui index²⁵ to predict the local adsorption sites of CO, NO molecules on SWNT-Ir₄ system. Many previous reports have shown that the Fukui index is successful in predicting local reactive sites of metal clusters. The radial Fukui index mapped on total electron density is shown in Fig 8, as expect the top Ir atom which is only bonded to metal atoms corresponds to large $f^0(r)$ value of 0.11, is significant larger than other metal atoms ($f^0(r)=0.05$), therefore the top Ir atom shows the higher chemical reactivity than other rest Ir atoms bonded to C atoms of SWNT. The structures of SWNT supported tetrahedron (T-3) with CO, NO molecules

Table 1: Geometry parameters, average distances between Ir and Ir atoms, Ir and C atoms
of SWNT, Ir and adsorbed molecules in different SWNT supported tetrahedron isomers with
and without CO/NO adsorbed, ^a SWNT-Ir ₄ system, ^b SWNT-Ir ₄ -CO system, ^c SWNT-Ir ₄ -NO
system

substrates	Ir-Ir ^a	$\operatorname{Ir-C}_{G}^{a}$	Ir-Ir ^b	$\operatorname{Ir-C}_G^b$	Ir-C _{CO}	C-0	Ir-Ir ^c	$\operatorname{Ir-C}_G^c$	Ir-N _{NO}	N-O
free	2.530		2.540		1.866	1.172	2.542		1.785	1.183
(7, 0)	2.541	1.939	2.558	2.013	2.195	1.166	2.571	2.058	2.155	1.179
(8, 0)	2.540	2.066	2.545	2.050	2.179	1.155	2.568	2.125	2.058	1.173
(10, 0)	2.539	1.745	2.552	1.752	1.712	1.168	2.566	1.841	1.737	1.183
(7,7)	2.543	2.079	2.556	2.113	2.176	1.175	2.564	2.106	2.115	1.175
(8, 8)	2.552	2.214	2.557	2.222	2.095	1.176	2.572	2.151	1.775	1.179
(10, 10)	2.536	1.868	2.603	2.155	1.821	1.179	2.601	2.175	1.810	1.180

bonded to the top Ir atom are completely relaxed without any constrains. The key structural parameters are listed in Table 1. The relaxed geometry structures and corresponding coordinations of CO, NO molecules attached systems are depicted in Fig S2 and Fig S3 of supporting information, the corresponding coordinations are also listed in supporting information.

In CO and NO environment, the Ir-Ir bond distances of supported cluster are more or less elongated as compare to the free supported counterparts. Also the elongation of the distance between Ir and neighboring C atoms in SWNT is found when CO, NO molecules attached. The C-O bond lengths are significantly stretched by 0.03 Å after being adsorbed on the cluster. There is however no obvious bond stretch found for NO molecule, this may arise from the strong N-O bond which can not be easily broken. It is worth noting that the Ir-N_{NO} bond lengths are generally smaller than those of Ir-C_{CO} bond lengths in the same substrates systems. This indicates that the interaction between NO molecule and supported cluster would be stronger than Ir-C_{CO} interaction. The adsorption energies (E_{ads}) which were evaluated as the difference between total energy of SWNT-Ir₄-CO (NO) system and SWNT-Ir₄ and CO (NO) molecule are summarized in Table S2 of supporting information. We depicted the E_{ads} values versus curvature of studied tubes in Fig 9. By comparing the E_{ads} of CO

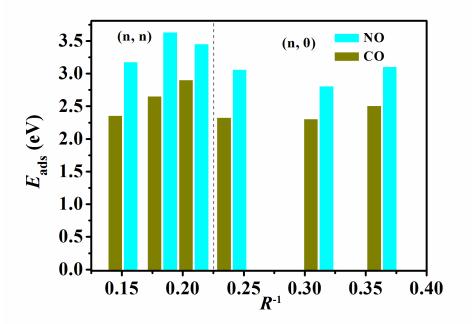


Figure 9: The CO and NO adsorption energies on different curvature SWNT supported Ir₄ tetrahedron isomer in T-3 model.

and NO molecules, it is immediately apparent that the adsorption energies of NO in all studied tubes ranging from 2.82-3.47eV are much larger than CO counterparts which are in the rang of 2.31-2.91eV. The high adsorption energy of NO is in line with the shorter $Ir-N_{NO}$ bond length. It is very interesting that the adsorption energy for both CO and NO shows clearly differences for two types of SWNTs studied. All zigzag tubes supported Ir_4 clusters possess the lower adsorption energies relative to free and armchair supported Ir_4 clusters. Specifically, the adsorption energies of CO on zigzag SWNT-supported Ir_4 ranging from 2.31-2.52eV are significantly lower than the value of 2.83eV in free Ir_4 -CO system. For NO molecule, the zigzag SWNT-supported Ir_4 possess adsorption energies of 2.82-3.11eV, also being lower than the value of 3.15eV in free Ir_4 -NO system. This result indicate that the catalytic performance of zigzag SWNT-supported Ir cluster can be enhanced, especially for CO molecule. More importantly, the Ir_4 clusters are more favored to be deposited on zigzag tubes from the formation energy analyses above. Therefore, we obtain one important information that the zigzag SWNTs will be more excellent substrates in the catalytic **RSC Advances Accepted Manuscrip**

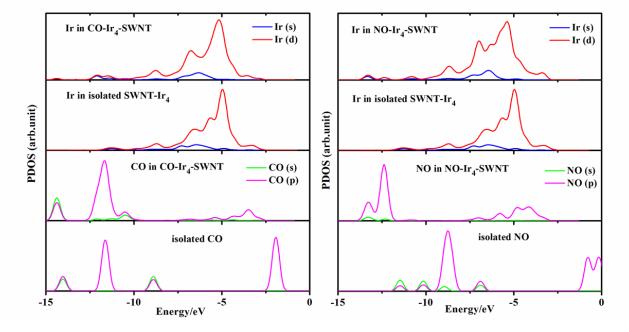


Figure 10: The projected density of states (PDOS) of CO/NO molecule and supported Ir atoms with and without CO/NO adsorption.

application of Ir clusters. We now perform electronic structure analyses based on projected density of states (PDOS) to gain insights into the interaction between supported Ir₄ cluster and adsorbed CO/NO molecules. The s/p PDOS of CO/NO molecules and s/d PDOS of bonding Ir atom in (8, 0)-supported Ir₄ cluster (T-3) are shown in Fig 10. Under CO/NO environment, the d orbital of metal atoms undergoes broadening to be involved in meta-CO/NO bondings. The electronic states of adsorbed molecules are also significantly modified after being bonded to metal atoms. There are significant overlaps between *d* orbitals of Ir atoms and *p* orbitals (mainly $2\pi^*$ antibonding state), *s* orbitals (5σ bonding state) of CO molecule. Similar overlaps are also formed for *p* and *s* orbitals of NO molecule and d bands of Ir atoms. We also note the orbital coupling between *p*/*s* orbitals of NO molecule and d states of Ir atoms is much stronger than that in CO adsorbed system. This can be to some extent used to explain the higher adsorption energy of NO in SWNT supported Ir₄ cluster.

Conclusion

We have systemically investigated Ir₄ cluster on armchair and zigzag types of SWNT using ab *initio* calcualtions. The relative energies show that the tetrahedron isomer adsorbed on the studied tubes with triangular face on SWNT (T-3 mode) are predominantly favored in energy. The zigzag supported Ir₄ systems (for the two isomers studied) correspond to significantly larger formation energies relative to armchair supported systems. Therefore, the zigzag type SWNTs are more appropriate used as substrate for the Ir cluster assembly. The d states of Ir atoms undergoes significant broadening upon cluster adsorption. The newly hybrid orbitals in a wide range from -7.5eV to Fermi level can be found, this indicate that a strong hybridization between p orbital of SWNT and d orbital of Ir atoms is formed. Covalent nature of Ir-Ir bonds of Ir₄ cluster are maintained after deposited on SWNT. Charge-density difference shows that the substantial concentration of electrons accumulates as Ir-C bonds from the machanism of charge transfer from metal atom to bonding C atoms. The CO/NO adsorption on SWNT-supported Ir₄ cluster is also investigated. All zigzag SWNT supported Ir_4 clusters possess the lower adsorption energies relative to free cluster and armchair supported tubes. This suggests that these zigzag-type SWNTs not only stablize the Ir clusters but also enhance their catalytic performance to a certain extent. The analyses of PDOS indicate that there are significant overlaps between d orbitals of Ir atoms and p orbitals of CO or NO molecule.

Acknowledge

This work is supported by the National Natural Science Foundation of China (no. 11204193). The author Gang. Jiang acknowledges the funding supporting from the National Natural Science Foundation of China (no. 11174213).

References

References

- (1) M. C. Daniel, D. Astruc, Chem. Rev, 104, 293 (2004).
- (2) W. Eberhardt, Surface Science, 500, 242 (2002).
- (3) M. Valden, X. Lai, D. M. Goodman, Science, 281, 1647 (1998).
- (4) R. Ferrando, L. Jellinek, R. L. Johnston, Chem. Rev, 108, 845 (2008).
- (5) S. A. Mitchell, D. M. Rayner, T. Bartlett, and P. A. Hackett, J. Chem. Phys. 104, 4012 (1996).
- (6) A. Berkó, F. Solymosi, Surface Science, 411, L900 (1998)
- (7) D. C. Seets, M. C. Wheeler, C. B. Mullins, Chem. Phys. Lett, 266, 431 (1997).
- (8) F. S. Lai, B. C. Gates, Nano Lett, 1, 583 (2001).
- (9) J. Dupont, G. S. Fonseca, A. P. Umpierre, P. F. P. Fichtner, S. R. Teixeira, J. Am. Chem. Soc, 124, 4228 (2002).
- (10) G. S. Fonseca, A. P. Umpierre, P. F. P. Fichtner, S. R. Teixeira, J. Dupont, Chem. Eur. J, 9, 3263 (2003).
- (11) K. Hayek, H. Goller, S. Penner, G. Rupprechter, C. Zimmermann, Catalysis. Letters, 92, 1 (2004).
- (12) S. C. Wang, G. Ehrlich, Surface Science, 391, 89 (1997).
- (13) F. S. Xiao, Z. T. Xu, O. Alexeev, B. C. Gates, J. Phys. Chem, 99, 1548 (1995).
- (14) A. M. Argo, J. F. Odzak, J. F. Goellner, F. S. Lai, F.-S. Xiao, and B. C. Gates, J. Phys. Chem. B, 110, 1775 (2006).

- (15) A. Endou, N. Ohashi, S. Takami, M. Kubo, A. Miyamoto, E. Broclawik, Topics in catalysis, 11, 271 (2000).
- (16) M. Okumura, Y. Irie, Y. Kitagawa, T. Fujitani, Y. Maeda, T. Kasai, K. Yamaguchi, Catalysis Today, 111, 311 (2006).
- (17) C. Bussai, S. Krĺźger, G. N. Vayssilov, N. Rösch, Phys. Chem. Chem. Phys, 7, 2656 (2005).
- (18) V.Stevanović, Ž. Šljivancanin, A. Baldereschi, J. Phys. Chem. C, 114 (37), 15653 (2010).
- (19) X. Sun and M. S. Saha, in PEM Fuel Cell Electrocatalysts and Catalyst Layers: Fundamentals and Applications, 1st ed., edited by J. Zhang Springer, New York, 2008, pp. 655-714.
- (20) B. Delley, J. Chem. Phys, 92, 508 (1990); B. Delley, J. Chem. Phys, 113, 7756 (2000). DMol3 is available as part of Materials Studio.
- (21) Perdew, J. P.; Burke, K.; Ernzerhof, M. Phys. Rev. Lett., 77, 3865 (1996).
- (22) B.Delly, Phys. Rev. B 66, 155125 (2002)
- (23) W. J. Hehre, L. Radon, P. R. Schleyer, J. A. Pople, Ab Initio Molecular Orbital Theory, Wiley, New York, 1986.
- (24) S. E. Deutsch, G. Mestl, H. Kn?zinger, B. C. Gates, J. Phys. Chem. B, 101, 1374 (1997).
- (25) R. G. Parr, W. Yang, J. Am. Chem. Soc, 106, 4049 (1984).