Organic & Biomolecular Chemistry

Accepted Manuscript



This is an *Accepted Manuscript*, which has been through the Royal Society of Chemistry peer review process and has been accepted for publication.

Accepted Manuscripts are published online shortly after acceptance, before technical editing, formatting and proof reading. Using this free service, authors can make their results available to the community, in citable form, before we publish the edited article. We will replace this Accepted Manuscript with the edited and formatted Advance Article as soon as it is available.

You can find more information about *Accepted Manuscripts* in the **Information for Authors**.

Please note that technical editing may introduce minor changes to the text and/or graphics, which may alter content. The journal's standard <u>Terms & Conditions</u> and the <u>Ethical guidelines</u> still apply. In no event shall the Royal Society of Chemistry be held responsible for any errors or omissions in this *Accepted Manuscript* or any consequences arising from the use of any information it contains.



www.rsc.org/obc

Journal Name

RSCPublishing

COMMUNICATION

Efficient Methods for Enol Phosphate Synthesis Using Carbon-centred Magnesium Bases

William J. Kerr,*^{*a*} David M. Lindsay,^{*a*} Vipulkumar K. Patel,^{*b*} and Muralikrishnan Rajamanickam^{*a*}

Received ooth January 2012, Accepted ooth January 2012

Cite this: DOI: 10.1039/x0xx00000x

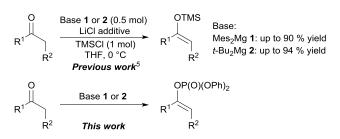
DOI: 10.1039/x0xx00000x

www.rsc.org/

Efficient conversion of ketones into kinetic enol phosphates under mild and accessible conditions has been realised using the developed methods with di-*tert*-butylmagnesium and bismesitylmagnesium. Optimisation of the quench protocol resulted in high yields of enol phosphates from a range of cyclohexanones and aryl methyl ketones, with tolerance of a range of additional functional units.

Introduction

Versatile functional handles - groups which may be transformed into a range of different products - are highly prized, both in complex molecule synthesis in particular and synthetic organic chemistry in general. To this end, enol phosphates have often played a key role in the synthesis of natural products and biologically active compounds.¹ The high stability of enol phosphates, in conjunction with their wideranging portfolio of derivatisations,² such as within cross coupling processes,³ are key aspects of their preparative popularity. Although various synthetic methodologies have been developed to allow access to enol phosphates,⁴ the most convenient strategy consists of the deprotonation of an enolisable ketone using a strong base, followed by reaction of the subsequent metal enolate with a phosphoryl chloride. 1a-1d Specifically, this procedure usually employs strong organolithium bases, such as lithium di-iso-propyl amide (LDA) at low temperature (-78 °C), with the obvious attendant drawbacks in terms of functional group compatibility, energy efficiency, and competing side-reactions.⁵ Recently, however, we have reported the use of diaryl- and dialkylmagnesium bases 1 and 2, respectively, for the efficient formation of silyl enol ethers under mild conditions (Scheme 1).⁶ These diorganomagnesium species, readily prepared from their corresponding Grignard reagents, were found to function effectively as bases without presenting any nucleophilic reactivity towards the ketone substrates. Diaryl- and dialkylmagnesium bases 1 and 2 also displayed high levels of chemo- and regioselectivity in the deprotonation of a broad range of ketones, establishing an efficient process for the formation of silyl enol ethers under readily accessible conditions. In terms of reaction time, the use of $Mes_2Mg 1$ afforded high yields of the silyl enol ether products in



Scheme 1 Synthesis of silyl enol ethers using carbon-centred magnesium bases and proposed extension to enol phosphates.

8 h,^{6a,b} whereas the use of *t*-Bu₂Mg **2**, a more reactive base, resulted in the same same levels of reactivity in only 1 h.^{6c} Encouraged by the efficacy of these carbon-centred magnesium bases in the preparation of silyl enol ethers, we proposed to extended their application to the synthesis of the related, but more versatile, enol phosphates under similarly mild conditions. Herein we report our studies on the use of diorganomagnesium bases **1** and **2** in the formation of enol phosphates.⁷

Results and discussion

The active magnesium bases were readily prepared from commercially available reagents. As shown in Scheme 2, dimesitylmagnesium 1 was prepared in a one-pot process involving the formation of the Grignard reagent from bromomesitylene, followed by disproportionation towards the diarylmagnesium species 1, induced by addition of 1,4-dioxane. The dialkylmagnesium base, di-*tert*-butylmagnesium 2, was readily prepared from the commercial Grignard reagent *tert*-butylmagnesium chloride in a similar manner. The two newly-formed bases were stored

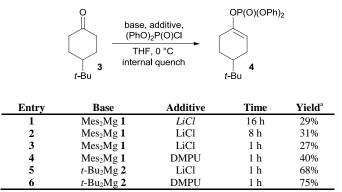
$$\begin{array}{c} \text{MesBr} & \begin{array}{c} \text{i) Mg, 3 h, THF, 40 °C} \\ \hline \text{ii) 1,4-dioxane (1.05 eq.)} \\ \text{t-BuMgCl} & \begin{array}{c} 1.4\text{-dioxane (1.05 eq.)} \\ \hline \text{THF} \end{array} \begin{array}{c} \text{Mes}_2\text{Mg} + \text{MgBr}_2 \cdot 1, 4\text{-dioxane } \\ 1 \\ t\text{-Bu}_2\text{Mg} + \text{MgCl}_2 \cdot 1, 4\text{-dioxane } \\ 1 \\ \hline 1 \\ t\text{-Bu}_2\text{Mg} \end{array}$$

Scheme 2 Formation of carbon-centred bases.

at room temperature under an argon atmosphere and were standardised $^{\rm 8}$ prior to use.

With these bases in hand, we applied our previously optimised conditions for the formation of silvl enol ethers, using base 1^{6b} with model substrate 3, and employing diphenylphosphoryl chloride as the phosphorus source. Lithium chloride was used as an additive, since this had previously been found to be beneficial in our studies on the formation of silyl enol ethers.^{6a,c} Under these conditions (Entry 1, Table 1), the deprotonation of 4-tert-butylcyclohexanone 3 with base 1 afforded a disappointingly low 29% yield of the enol phosphate product 4 after a reaction time of 16 h. Given the enhanced reactivity of the phosphoryl electrophile, shorter reaction times were also investigated. However, when the reactions were quenched after either 8 h (Entry 2, Table 1) or 1 h (Entry 3, Table 1), similar outcomes were observed. In continuing these optimisation studies, it was noted that, in the formation of silvl enol ethers, base 2 had exhibited a higher reactivity than base 1, allowing the transformation to be completed in only 1 h.6c In turn, applying the conditions used in Entry 3, Table 1 but with base 2 were rewarded with a much improved yield of 68% (Entry 5, Table 1) of the enol phosphate product 4. To further increase the reactivity of our diorganomagnesium bases, we investigated the use of N,N'dimethylpropyleneurea (DMPU) as an inexpensive and non-toxic additive which, more importantly, is known to be an excellent disaggregating agent for several organometallic species.⁹ Indeed, the use of this additive resulted in a higher level of conversion when combined with base 1 (Entry 4, Table 1), and, when subsequently applied to our more reactive base 2, afforded a 75% yield of enol phosphate 4 (Entry 6, Table 1). Thus, this brief screening process allowed us to rapidly identify base 2 as being optimal for enol phosphate formation, and, more importantly, revealed that, as an additive, DMPU was more suitable than lithium chloride.

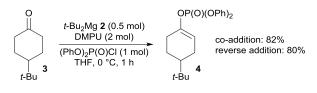
 Table 1 Preliminary studies on enol phosphate formation using carboncentred magnesium bases



Reaction conditions: 4-*tert*-butylcyclohexanone **3** (1 mmol), base **1** or **2** (0.5 mmol), additive (2 mmol), diphenylphosphoryl chloride (1 mmol), THF (11 mL), internal quench. ^aAverage isolated yield over two runs.

Optimisation of enol phosphate formation using *t*-Bu₂Mg 2

With both additive and base optimised to deliver a good isolated yield of enol phosphate **4**, our attention turned to the other tuneable aspects of the reaction, and, in particular, the quench protocol, which is an extremely important parameter in reactions involving organometallic bases. So far we had employed an internal quench protocol (*i.e.* the ketone is slowly added to a solution of base and electrophile), as this was the optimised process in our previous studies on the formation of silvl enol ethers.⁶ However, this internal quench procedure requires the presence of the electrophile and the base together in the reaction vessel, and can increase the potential for by-product formation when used with reactive electrophiles. We thus opted to interrogate alternative quench procedures, starting with an exploration of a co-addition protocol (i.e. a solution of the ketone and electrophile is added to a solution of the base). In contrast to the internal quench, the co-addition protocol supplies an equimolar amount of ketone and electrophile to the reaction mixture, thus potentially reducing side reactions involving base and electrophile. As depicted in Scheme 3, use of this co-addition protocol afforded an improved 82% yield of enol phosphate 4. Encouraged by this improvement, we extended these studies to the more practicallyconvenient reverse addition protocol, whereby base 2 was added dropwise into the reaction mixture already containing the electrophile, ketone, and additive. Pleasingly, under these revised conditions, we were able to isolate the enol phosphate product 4 in a high yield of 80%. Although compared to the co-addition protocol the isolated yield was slightly lower, in terms of overall process time and ease of application, the reverse addition proved to be the most effective approach, and was utilised in subsequent optimisations.



Scheme 3 Studies on the quench protocol using dialkylmagnesium base 2.

Next, our attention turned towards exploring more accessible, room temperature conditions. While higher reactivity of the base was expected at room temperature, the importance of the DMPU additive was also investigated at various loadings. Firstly, however, the deprotonation reaction was carried out at room temperature without any DMPU additive, and as observed in Entry 1, Table 2, the reaction afforded a good 84% yield of enol phosphate **4**. Addition of DMPU to the reaction mixture resulted in an increase in reactivity, as observed in

Table 2 DMPU loading study at room temperature using base 2			
	O t-Bu	$\begin{array}{c} O \\ \hline \\ \\ \\ \\ \\ \\ \\ \\ \\ \\ \\ \\ \\ \\ \\ \\ \\$	
	Entry	DMPU eq.	Yield ^a
	1	0	84%
	2	0.5	86%
	3	1	88%
	4	1.5	90%
	5	2	91%
	6	3	94%
	7	4	95%
_	8	5	93%

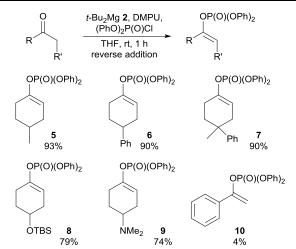
Reaction conditions: 4-*tert*-butylcyclohexanone **3** (1 mmol), base **2** (0.5 mmol), diphenylphosphoryl chloride (1 mmol), THF (11 mL), reverse addition. ^aAverage isolated yield over two runs.

Entries 2-7, Table 2, where, starting from 86% yield with 0.5 eq. of DMPU (Entry 2, Table 2), an excellent 95% isolated yield of enol phosphate **4** was obtained when 4 eq. of the additive was employed (Entry 7, Table 2). In contrast to these accessible, room temperature conditions, use of more conventional lithium amide bases in the formation of **4** generally involves the use of a slight excess (1.1-1.3 eq) of base at -78 °C.¹⁰ Increasing the amount of DMPU additive beyond 4 eq. did not result in further improvements (Entry 8, Table 2). Thus, with an optimal set of reaction conditions in hand, the efficacy of our developed carbon-centred magnesium base protocol was explored across a range of substrates.

Substrate scope with *t*-Bu₂Mg 2

We first investigated the reactivity of 2 with various 4-substituted cyclohexanones, as presented in Table 3. The steric impact of the substituent at the 4-position of the cyclohexanone was explored initially with the relatively small methyl unit and the planar phenyl group, with the corresponding enol phosphates 5 and 6 being isolated in excellent 93% and 90% yields, respectively. When a substrate bearing a more hindered, all-carbon quaternary centre at the 4-position was employed, the corresponding enol phosphate 7 was still delivered in an excellent 90% yield. In relation to the presence of heteroatoms in the substrate, the bulky 4-(tert-butyldimethyl)silyloxy substituent was compatible with our developed conditions, with enol phosphate 8 delivered in a good 79% yield. The presence of the potentially coordinating dimethylamino unit also proved to be applicable, allowing isolation of the corresponding enol phosphate 9 in 74% yield. Having observed excellent reactivity across a range of 4-substituted cyclohexanones, we then extended the scope to include acyclic aryl methyl ketones, starting with the parent acetophenone. Surprisingly, in this case only a trace amount (4%) of product 10 was isolated. Instead, a large number of side reactions were observed. Among the various by-products, the product resulting from addition reaction of the base with the electrophile, and the aldol product were detected.

Table 3 Substrate scope under optimised conditions using base 2

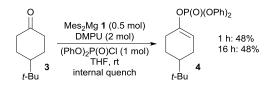


Reaction conditions: ketone (1 mmol), base 2 (0.5 mmol), DMPU (4 mmol), diphenylphosphoryl chloride (1 mmol), THF (11 mL), reverse addition. Average isolated yield over two runs.

Further attempts to optimise the yield of product 10 using base 2 were unsuccessful. The high reactivity of this base was proposed to be responsible for the various side reactions; therefore, we turned our attention to dimesitylmagnesium 1, which we had already established as being less reactive than 2, and, in turn, a potentially more selective bases species.


Optimisation of enol phosphate formation using Mes₂Mg 1

As with our initial studies with di-*tert*-butylmagnesium **2**, upon switching to dimesitylmagnesium **1**, we first focused on optimising the enol phosphate formation with benchmark ketone **3**. Bearing in mind the improvements observed when base **2** was employed at room temperature, we first examined this variable. As depicted in Scheme 4, the deprotonation reaction afforded an improved yield of 48% when base **1** was employed at room temperature, and, as before, quenching the reaction after 16 h instead of 1 h afforded the same yield of product.



Scheme 4 Room temperature enol phosphate formation using base 1.

Although various quench protocols were again explored (*see Supporting Information*), the more classical internal quench protocol delivered the best results in this case with dimesitylmagnesium **1**. We continued the optimisation by exploring the additive loading, and, as with base **2**, a loading of 4 eq. of DMPU delivered the most favourable outcome (*see Supporting Information*), improving the yield to a moderate 57%. We next examined the quantity of base used in the reaction. As shown in Scheme 5, employing only a relatively modest excess of base afforded an excellent 90% yield of enol phosphate product **4**. The electrophile stoichiometry was also explored (using 0.5 mol bas), but no appreciable overall improvement was observed (*see Supporting Information*).



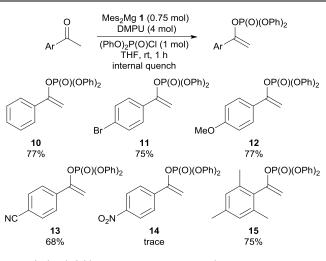
Scheme 5 Enol phosphate formation with a modest excess of base.

Pleased by this overall enhancement, we then returned to the aryl methyl ketones, to explore the reactivity of base **1** with a range of these more challenging substrates.

Substrate scope with Mes₂Mg 1

As shown in Table 4, and under the optimised conditions defined using base 1 in Scheme 5, the enol phosphate product 10, derived from acetophenone, was isolated in 77% yield; this constitutes a dramatic improvement from the trace amounts obtained using base 2. We then explored various acetophenone derivatives to further expand the scope of this process (Table 4). The 4-bromo derivative of acetophenone afforded a good 75% yield of product 11. Notably, the halogen group

Table 4 Aryl methyl ketone substrate scope using base 1



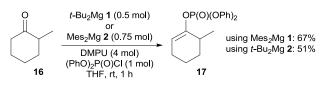
Average isolated yields over two runs are presented.

remained intact, as observed previously with the use of carbon-centred magnesium bases, 6a,b and no products derived from Br-Mg exchange were observed. Electron-rich enol phosphate **12**, bearing a 4-methoxy group, was obtained in a good 77% yield. Interestingly, with the 4-cyano-substituted analogue, a 68% yield of product **13** was obtained, and, notably, no addition of the mesitylene group onto the cyano unit was observed under the room temperature reaction conditions.

Disappointingly, however, the presence of a nitro group in the substrate resulted in only trace quantities of product 14 (3%) being obtained. We attribute this result to reaction of the nitro unit with the magnesium base.

Having investigated functional group compatibility, our attention then turned to a more sterically demanding substrate. The bulky mesityl methyl ketone afforded the corresponding enol phosphate product **15** in 75% yield. Overall and by way of contrasting with the accessible room temperature conditions developed here for the ready application of these more sensitive acyclic ketone substrates, the lithium amide basemediated formation of enol phosphates **10**,^{10a,b,11} **12** and **13**¹² all employ the considerably lower temperature of -78 °C.

Finally, having explored the reactivity and substrate scope of our bases, we turned our attention to the regioselectivity exhibited under our developed reaction conditions. Previous studies have shown that carbon-centred bases 1 and 2 allowed access to kinetic enolate products, ^{6b} but this selectivity was only studied at low temperatures. We therefore applied our optimised room temperature conditions to unsymmetrical ketone 16 (Scheme 6), and, pleasingly, both bases afforded the kinetic enol phosphate 17 in good yields (51-67%) with no thermodynamic enol phosphate isomer detected. However, the increased bulk in the vicinity of the ketone would have appeared to have influenced the reactivity, as the overall efficiency of the



Scheme 6 Kinetic selectivity of the carbon-centred magnesium base system.

transformation is slightly lower when compared to the yields for enol phosphates **4-9**.

Conclusions

We have successfully developed an efficient and practically straightforward protocol for the synthesis of enol phosphates using carbon-centred magnesium bases. The process is characterised by short reaction times, ambient temperature conditions, and high reaction selectivities. The use of t-Bu₂Mg, **2**, under a reverse addition protocol, delivered high reactivity in the case of 4-substituted cyclohexanone substrates. In contrast, Mes₂Mg, **1**, a less reactive base, allowed the formation of enol phosphates from more sensitive ketones, bearing a variety of functional units. The stability of the products, and the facile process developed herein using carbon-centred bases **1** and **2**, enables the enol phosphate products to be utilised as more readily accessible substrates for future synthetic challenges, which we will report on in due course.

Acknowledgements

We would like to thank the EPSRC and GlaxoSmithKline for financial support, and the EPSRC Mass Spectrometry Service, University of Wales, Swansea for analyses.

Notes and references

^{*a*} Department of Pure and Applied Chemistry, WestCHEM, University of Strathclyde, 295 Cathedral Street, Glasgow, G1 1XL, UK, Tel: +44 1415482959 mail: w.kerr@strath.ac.uk

^b GlaxoSmithKline, Medicines Research Centre, Gunnels Wood Road, Stevenage, Hertfordshire, SG1 2NY, UK

Electronic Supplementary Information (ESI) available: [details of any supplementary information available should be included here]. See DOI: 10.1039/c000000x/

- 1. (a) L. Sernissi, M. Petrovic, D. Scarpi, A. Guarna, A. Trabocchi, F. Bianchini, and E. G. Occhiato, Chem. Eur. J., 2014, 20, 11187; (b) D. Scarpi, L. Bartali, A. Casini, and E. G. Occhiato, Eur. J. Org. Chem., 2013, 2013, 1306; (c) N. Moinizadeh, R. Klemme, M. Kansy, R. Zimmer, and H.-U. Reissig, Synthesis, 2013, 45, 2752; (d) X. Jusseau, P. Retailleau, L. Chabaud, and C. Guillou, J. Org. Chem., 2013, 78, 2289; (e) S. Lebrun, A. Couture, E. Deniau, and P. Grandclaudona, Synthesis, 2012, 44, 1410; (f) M. Ebine, H. Fuwa, and M. Sasaki, Chem. Eur. J., 2011, 17, 13754; (g) C. Grison, N. Barthes, C. Finance, and R. E. Duval, Bioorg. Chem., 2010, 38, 218; (h) H. Fuwa, Bull. Chem. Soc. Jpn., 2010, 83, 1401; (i) Y. Nishino, M. Kobayashi, T. Shinno, K. Izumi, H. Yonezawa, Y. Masui, and M. Takahira, Org. Proc. Res. Dev., 2003, 7, 846; (j) R. J. Barney, R. M. Richardson, and D. F. Wiemer, J. Org. Chem., 2011, 76, 2875; (k) A. J. Wiemer, D. F. Wiemer, and R.J. Hohl, Clin. Pharmacol. Ther., 2011, 90, 805.
- (a) E. Krawczyk, G. Mielniczak, K. Owsianik, and J. Luczak, *Tetrahedron: Asymmetry*, 2012, 23, 1480; (b) P. H. Lee, D. Kang, S. Choi, and S. Kim, Org. Lett., 2011, 13, 3470; (c) F. M. Piller, T. Bresser, M. K. R. Fischer, and P. Knochel, J. Org. Chem., 2010, 75, 4365; (d) R. Knorr, E. C. Rossmann, and M. Knittl, Synthesis, 2010, 2124.

Journal Name

- (a) M. Cieslikiewicz, A. Bouet, S. Jugé, M. Toffano, J. Bayardon, C. West, K. Lewinski, and I. Gillaizeau, *Eur. J. Org. Chem.*, 2012, 1101; (b) B.-J. Li, D.-G. Yu, C.-L. Sun, and Z.-J. Shi, *Chem. Eur. J.*, 2011, **17**, 1728; (c) H. Fuwa, *Synlett*, 2011, 6; (d) J. D. Sellars and P. G. Steel, *Chem. Soc. Rev.*, 2011, **40**, 5170.
- (a) X.-Y. Zhu, J.-R. Chen, L.-Q. Lu, and W.-J Xiao, *Tetrahedron*, 2012, 68, 6032; (b) R.-J. Song, Y.-Y. Liu, J.-C. Wu, Y.-X. Xie, G.-B. Deng, X.-H. Yang, Y. Liu, and J.-H. Li, *Synthesis*, 2012, 44, 1119; (c) B. C. Chary, S. Kim, D. Shin, and P. H. Lee, *Chem. Commun.*, 2011, 47, 7851; (d) N. Barthes and C. Grison, *Bioorg. Chem.*, 2012, 40, 48; (e) P. H. Lee, S. Kim, A. Park, B. C. Chary, and S. Kim, *Angew. Chem. Int. Ed.*, 2010, 49, 6806; (f) R. E. Barrientos-Astigarraga, P. Castelani, C. Y. Sumida, J. Zukerman-Schpector, and J. V. Comasseto, *Tetrahedron*, 2002, 58, 1051; (g) F. W. Lichtenthaler, *Chem. Rev.*, 1961, 61, 607.
- For examples where enol phosphates react with strong lithium amide bases to give vinyl anions, which then undergo *O*- to *C*-phosphate transfer, see: (a) G. B. Hammond, T. Calogeropoulou, and D. F. Wiemer, *Tetrahedron Lett.*, 1986, **27**, 4265; (b) T. Calogeropoulou, G. B. Hammond, and D. F. Wiemer, *J. Org. Chem.*, 1987, **52**, 4185.
- (a) W. J. Kerr, A. J. B. Watson, and D. Hayes, *Org. Biomol. Chem.*, 2008, 6, 1238; (b) W. J. Kerr, A. J. B. Watson, and D. Hayes, *Chem. Commun.*, 2007, 5049; (c) W. J. Kerr, A. J. B. Watson, and D. Hayes, *Synlett*, 2008, 1386.
- The synthesis of enol phosphates from ketones has been the subject of a single report, where hindered Grignard reagents, as opposed to dialkylmagnesium species, were employed against a limited scope of ketone substrates: see, J. A. Miller, *Tetrahedron Lett.*, 2002, 43, 7111.
- 8. B. E. Love and E. G. Jones, J. Org. Chem., 1999, 64, 3755.
- (a) W. Clegg, F. J. Craig, K. W. Henderson, A. R. Kennedy, R. E. Mulvey, P. A. O'Neil, and D. Reed, *Inorg. Chem.*, 1997, 36, 6238;
 (b) X. Sun and D. B. Collum, *J. Am. Chem. Soc.*, 2000, 122, 2459;
 (c) K. W. Henderson, W. J. Kerr, and J. H. Moir, *Tetrahedron*, 2002, 58, 4573.
- (a) K. Takai, K. Oshima, and H. Nozaki, *Tetrahedron Lett.*, 1980, 21, 2531; (b) K. Takai, M. Sato, K. Oshima, and H. Nozaki, *Bull. Chem. Soc. Jpn.*, 1984, 57, 108; (c) D. Gauthier, S. Beckendorf, T. M. Gøgsig, A. T. Lindhardt, and T. Skrydstrup, *J. Org. Chem.*, 2009, 74, 3536.
- (a) A. L. Hansen, J.-P. Ebran, M. Ahlquist, P.-O. Norrby, and T. Skrydstrup, *Angew. Chem. Int. Ed.*, 2006, 45, 3349.
- A. L. Hansen, J.-P. Ebran, T. M. Gøgsig, and T. Skrydstrup, *Chem. Commun.*, 2006, 4137.