
# Energy & Environmental Science

Accepted Manuscript



This is an *Accepted Manuscript*, which has been through the Royal Society of Chemistry peer review process and has been accepted for publication.

Accepted Manuscripts are published online shortly after acceptance, before technical editing, formatting and proof reading. Using this free service, authors can make their results available to the community, in citable form, before we publish the edited article. We will replace this Accepted Manuscript with the edited and formatted Advance Article as soon as it is available.

You can find more information about *Accepted Manuscripts* in the **Information for Authors**.

Please note that technical editing may introduce minor changes to the text and/or graphics, which may alter content. The journal's standard <u>Terms & Conditions</u> and the <u>Ethical guidelines</u> still apply. In no event shall the Royal Society of Chemistry be held responsible for any errors or omissions in this *Accepted Manuscript* or any consequences arising from the use of any information it contains.



# Journal Name

**RSCPublishing** 

## **COMMUNICATION**

# Monolithic device for CO<sub>2</sub> photoreduction to generate liquid organic substances in a single-compartment reactor

Cite this: DOI: 10.1039/x0xx00000x

Received ooth January 2012, Accepted ooth January 2012

DOI: 10.1039/x0xx00000x

www.rsc.org/

Takeo Arai, a.b Shunsuke Sato a.b and Takeshi Morikawa a.b

Solar to chemical energy conversion efficiency of 4.6% was demonstrated for  $CO_2$  photoreduction to formate utilizing water as an electron donor under simulated solar light irradiation to a monolithic tablet-shaped device. The simple  $CO_2$  photoreduction system was realized by exploiting the effect of the carbon substrate on selective  $CO_2$  reduction in the presence of oxygen and selective  $H_2O$  oxidation over  $IrO_x$  catalysts in the presence of formate.

The development of clean energy sources and CO2 recycling are crucial approaches to the depletion of fossil resources and climate change induced by an increase in CO<sub>2</sub> emissions; solar energy is an ideal and realistic way to achieve these goals. Direct photoconversion from CO<sub>2</sub> to chemical fuels or organic raw materials for chemical products using water is an ultimate way to realize a sustainable carbon-neutral society. Interest in the direct solar reduction of CO<sub>2</sub> to liquid organic substances has grown due to the higher energy density and accessible storage advantages compared with hydrogen energy. However, direct solar reduction of CO<sub>2</sub> to liquid organics by electrons and protons extracted from water molecules, similar to photosynthesis in plants, has been considered much more difficult than the hydrogen generation reaction. The CO<sub>2</sub> molecule is highly stable, so that challenges to the realization of photoinduced CO<sub>2</sub> recycling using water include the higher potential required for CO<sub>2</sub> reduction than that of hydrogen generation and the low product selectivity in the presence of water. For example, the potentials for CO2 reduction to CO and formic acid were calculated from the Gibbs free energy change to be -0.10 V (vs. SHE) and -0.17 V (vs. SHE). There have been several reports on highly efficient catalysts for selective CO<sub>2</sub> photoreduction<sup>1-4</sup>; however, they required

a sacrificial reagent as an electron donor to facilitate CO<sub>2</sub> reduction. More importantly, electrical coupling of reactions in a closed system, in which selective water oxidation to extract electrons and selective CO<sub>2</sub> reduction are functionally coupled, is extremely difficult. Few studies on CO2 photoreduction utilizing water as an electron donor have been reported for semiconductor photocatalysts<sup>5-8</sup>; however, some of them were conducted with an external electrical or chemical bias to assist the reaction, and others were active only under ultraviolet light irradiation. While in the case of complex catalysts, other molecules as sacrificial electron donors are required in place of H<sub>2</sub>O to facilitate the reaction. Recently, we reported a solar-to-chemical conversion efficiency of 0.14% for formate generation without an external electrical bias through the combination of a photocathode consisting of a p-type semiconductor, zinc-doped indium phosphide (InP), coated with a [Ru{4,4'-di(1Hpyrrolyl-3-propylcarbonate)2,2'-bipyridine}(CO)<sub>2</sub>]<sub>n</sub> (RuCP)9 catalyst for CO2 reduction and a SrTiO3 photoanode for water oxidation in a two-compartment reactor separated by a proton exchange membrane, in which water is utilized as both an electron donor and a proton source. 10,11 However, this system should be improved further for practical application. Solar CO<sub>2</sub> recycling requires not only high efficiency and selectivity, but also consideration of the design of simplified low-cost systems. The reduction of CO<sub>2</sub> to formate using a CO<sub>2</sub> electrolyzer equipped with an indium electrode and a Si photovoltaic cell has also been reported. 12 However, an applied voltage of 4-5 V is necessary to operate the CO<sub>2</sub> electrolyzer due to the substantial negative potential for CO<sub>2</sub> reduction over the indium electrode. 12,13 The solar-tochemical energy conversion efficiency of the system was less than 2%, while the solar power conversion efficiency was 8-9% because

the combination of the CO<sub>2</sub> electrolyzer and photovoltaic cell is accompanied by a potential drop due to various resistances (resistances in the solar cell, between the solar cell and the electrode, and permeance at the proton exchange membrane) and also requires a complicated potential transformer for impedance matching. These issues could be overcome with a monolithic tablet-shaped device, which composed of a light absorber, a cathode for CO<sub>2</sub> reduction and an anode for H<sub>2</sub>O oxidation. The device is an independent standalone system immersed in a single-compartment reactor filled with water and CO<sub>2</sub>. Furthermore, this device is applicable on a large scale by simply setting the devices in an array configuration because the impedance loss caused by scale-up is very small and determined by the direction of tablet thickness. It is also advantageous that replacement of the catalytic components is easier and cheaper.

COMMUNICATION

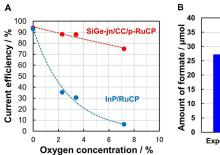
In the present study, we demonstrate a simple CO<sub>2</sub> photoreduction reaction that utilizes a monolithic tablet-shaped device. The device is composed of a porous ruthenium complex polymer (p-RuCP) as a CO<sub>2</sub> reduction catalyst, iridium oxide (IrO<sub>x</sub>) as a water oxidation catalyst, and a triple-junction of amorphous silicon-germanium (SiGe-in, Fig. S1) as a light absorber. p-RuCP was developed by chemical polymerization of RuCP on a porous carbon substrate (see Supplementary Information) and connected to the stainless steel side (lower bandgap side of the junction) of the SiGe-in. An IrO<sub>x</sub> nanocolloid containing no organic substances was synthesized according to a previously reported method<sup>14</sup> and coated on the indium tin oxide (ITO) surface of the SiGe-jn (see Supplementary Information). These components were functionally coupled to realize CO<sub>2</sub> photoreduction with a high solar-to-chemical conversion efficiency in a single-compartment reactor. Two essential technologies were developed to realize the monolithic tablet-shaped device for CO<sub>2</sub> photoreduction; selective CO<sub>2</sub> reduction, even in the presence of H<sub>2</sub>O and O<sub>2</sub>, and selective H<sub>2</sub>O oxidation, even in the presence of organic substances. Without separation functions, such as in the photosynthesis of plants, the organic substances produced from CO<sub>2</sub> in a liquid phase can be re-oxidized and competes with the H<sub>2</sub>O oxidation to O<sub>2</sub> reaction. This is also the case for the other side reaction, in which H<sup>+</sup> and O<sub>2</sub> produced from H<sub>2</sub>O can be reduced and compete with the CO<sub>2</sub> reduction reaction in a single compartment reactor. Both these reactions cancel the products generated at both sides; therefore, selective CO<sub>2</sub> reduction and H<sub>2</sub>O oxidation are necessary for the artificial photosynthesis system to produce liquid chemicals from CO<sub>2</sub> and H<sub>2</sub>O in a single-compartment reactor.

The first key technology is the selective CO2 photoreduction in aqueous media, which was established using semiconductor/metal-complex hybrid system. We have previously reported the combination of a band-controlled semiconductor for visible-light excitation with a metal-complex to catalyze selective CO<sub>2</sub> reduction, in which photoexcited electrons are transferred from the conduction band of the semiconductor to the lowest unoccupied molecular orbital (LUMO) of the metal-complex catalyst within tens of picoseconds, which resulted in highly selective CO<sub>2</sub> photoreduction. 15,16 Because the concept of semiconductor/metalcomplex hybrid catalyst is highly versatile, we have constructed the InP/RuCP photocathode catalyst for CO<sub>2</sub> reduction. 17

The CO<sub>2</sub> reduction potential ( $E_{CR}$ ) of p-RuCP was estimated to be -0.18 V (vs. RHE) (Fig. S2, Table S1), which is substantially lower

than that of metal electrodes. For example, the  $CO_2$  reduction potential for formate generation over an indium electrode was reported to be -0.90 V (vs. RHE). This is the advantage of using a metal-complex catalyst, but there still remain issues such as the competing reduction reaction of  $O_2$  evolved simultaneously over the water-oxidation site with the  $CO_2$  reduction reaction over InP/RuCP.  $O_2$  is more easily reduced than  $CO_2$  and the elimination of  $O_2$  is thus necessary for  $CO_2$  reduction with a metal complex catalyst.

As evidence, the current efficiency  $\eta_{\rm C}$ , for formate formation over InP/RuCP in the presence of O<sub>2</sub> is shown in Fig. 1A (see Table S2 for detail). The InP/RuCP photocathode was used as the working electrode in a three-electrode configuration. Pt wire and a Hg/Hg<sub>2</sub>SO<sub>4</sub> electrode were used as counter and reference electrodes, respectively. 0.1M phosphate buffer was used as the electrolyte. Gaseous CO2 containing various concentrations of oxygen was continuously bubbled into the reactor during the reaction, and the CO<sub>2</sub> photoreduction reaction was conducted at +0.21 V (vs. RHE) for 1 h.  $\eta_C$  was significantly decreased from 93% (at 0%  $O_2$ ) to 6% (at 7% O<sub>2</sub>) with an increase in the oxygen concentration due to selective  $O_2$  reduction  $(O_2 \rightarrow O_2^-)$  competing with  $CO_2$  reduction. Therefore, a system was developed to enhance the CO<sub>2</sub> reduction selectivity over RuCP, even in the presence of O2. A porous carbon cloth (CC) sheet made of carbon fiber was applied, which possesses a low activity for hydrogen generation (Fig. S3) and a surface area that is two orders of magnitude larger than that of the flat and smooth surface of a conventional semiconductor film.  $\eta_C$  for formate formation over RuCP coated onto CC (CC/p-RuCP) is also shown in Fig. 1A. CO<sub>2</sub> photoreduction reaction was conducted at +1.41 V (vs. RHE). An  $\eta_C$  of 76% was observed, even in the presence of 7% O<sub>2</sub>. Comparison of the current-potential characteristics of CC under Ar and CO2 atmospheres suggested preferential adsorption of CO2 on the CC (Fig. S4). It was thus assumed that gaseous CO<sub>2</sub> in aqueous solution was concentrated adjacent to the CC on which RuCP was polymerized. When the RuCP was applied onto the surface of the stainless-steel side (lower bandgap side) of the SiGe-in, where H<sub>2</sub> generation is preferential (Fig. S3),  $\eta_C$  for formate generation was only 0.3%, while it significantly improved to 94±5% when using CC/p-RuCP (Table S3).



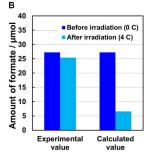


Figure 1. (A) Current efficiency for formate formation as a function of oxygen concentration in  $CO_2$  flow over SiGe-jn/CC/p-RuCP and InP/RuCP photocathodes under light irradiation for 1 h in 0.1M phosphate buffer electrolyte. (B) Amount of formate observed before and after photodegradation over  $IrO_x/SiGe$ -jn photoanode.

Journal Name

The second key technology is highly selective H<sub>2</sub>O oxidation, even in the presence of formate. Photoreduction of CO<sub>2</sub> to liquid organic products in a single-compartment cell is difficult because the products accumulated in the liquid phase can be re-oxidized to CO2 on the surface of water oxidation catalysts such as TiO2, as previously reported. 11 Iridium oxide, an excellent catalyst for H2O oxidation, 18 is reported to oxidize formic acid on Ti/IrO2 electrodes in perchloric acid. 19 In the present study, formate was not decomposed in the oxidation reaction over the IrOx catalyst in a phosphate buffer solution. Figure 1B shows the photodegradation of formate over IrO<sub>x</sub>/SiGe-in photoanode performed in 0.1M phosphate buffer electrolyte containing ca. 27 µmol (ca. 1.4 mM) of formate with a three-electrode configuration at -0.25 V (vs. RHE). The bias voltage was set at the operation point of the present device estimated with a two-electrode configuration (details are described later). Even though the total charge of 4 C observed during the photoanodic reaction over the IrOx/SiGe-jn photoanode was sufficient to decompose ca. 21 µmol formate (calculated value in Fig. 1B), the amount of formate decreased was negligible, which indicates that the IrO<sub>x</sub> catalyst has very low activity for the photodegradation of formate. It was also reported that the current efficiency for formate degradation over Ti/IrO2 in a perchloric acid electrolyte was decreased from over 90% to less than 10%, according to the decrease in concentration of formate from ca. 550 mM to ca. 30 mM, which indicates that the applied current exceeds the mass transport limit of formate. 17 Therefore, it is supposed that the anodic photocurrent over the IrOx/SiGe-jn photoanode also exceeded the mass transport of formate on the surface of the IrO<sub>x</sub> catalyst and generated oxygen from water. The negligible photodegradation of formate over the IrO<sub>x</sub>/SiGe-jn photoanode was also observed in sulfate, borate and

SiGe-jn was selected as the semiconductor for photoexcitation, as employed in the previous report.<sup>20</sup> SiGe-jn has an open circuit voltage  $(V_{OC})$  of 2.1 V, which is thermodynamically adequate to oxidize water and extract electrons (approximately 1.4 V), and the pi-n and tunnel junctions in SiGe-jn facilitate the charge separation and transfer of photoexcited electrons and holes.<sup>21</sup> The conduction band minimum ( $E_{CBM}$ ) of SiGe-jn was estimated to be -0.52 V (vs. RHE) from the current-potential characteristics (Fig. S6). The  $E_{CBM}$ of SiGe-jn is more negative than the  $E_{CR}$  of -0.18 V (vs. RHE, see Fig. S2) over p-RuCP; therefore, electron transfer from SiGe-jn in a photoexcited state to p-RuCP is thermodynamically possible. Furthermore, the valence band maximum  $(E_{VBM})$  of SiGe-jn was estimated to be 1.58 V (vs. RHE) by subtracting  $V_{OC}$  from  $E_{CBM}$ . The onset potential estimated from the current-potential curve for water oxidation ( $E_{WO}$ ) over IrO<sub>x</sub> was also estimated to be 1.5 V (vs. RHE) (Fig. S7). Thus, the  $E_{VBM}$  of SiGe-jn is also more positive than the  $E_{WO}$  over  $IrO_x$ , so that  $IrO_x/SiGe$ -jn can facilitate  $H_2O$  oxidation. The semiconductor/metal-complex hybrid system employs a technical advantage of the Ru-complex catalyst, i.e., a low potential required for CO<sub>2</sub> reduction; therefore, the system using the SiGe-in can demonstrate CO<sub>2</sub> reduction to formate coupled with water oxidation reaction with a very low voltage of less than 2.1 V.

carbonate solutions (Fig. S5).

Based on these two key technologies, the IrO<sub>x</sub>/SiGe-jn/CC/p-RuCP monolithic tablet-shaped device was constructed. A schematic illustration of the device is shown in Fig. 2A. The CO<sub>2</sub>

photoreduction reaction was conducted by immersing the device into an aqueous phosphate buffer solution saturated with gaseous CO<sub>2</sub> (pH 6.4) in a single-compartment reactor under irradiation with solar simulated light (1 sun, AM 1.5, Fig. S8). Formate as a liquid organic substance was generated from only CO<sub>2</sub> and H<sub>2</sub>O raw materials using sunlight as an energy source. The time course for the generation of formate during the CO<sub>2</sub> photoreduction reaction using the monolithic device with best performance under simulated solar light irradiation (through square-shaped slit of 0.25 cm<sup>2</sup>) is shown in Fig. 2B. Formate was generated continuously during irradiation for 6 h and the solar-to-chemical conversion efficiency was calculated to be 4.6% from the rate of formic acid generation (μmol HCOOH s<sup>-1</sup>) multiplied by the change in Gibbs free energy per mole of formic acid formation from CO<sub>2</sub> and water (at 298 K,  $\Delta G = 270 \text{ kJ mol}^{-1}$ ) according to a previous report.<sup>22</sup> This result is supported by the photocurrent observed at the operation point shown in the currentpotential characteristics of IrO<sub>x</sub>/SiGe-in photoanode and CC/p-RuCP cathode in the three-electrode configuration (Fig. S9). A similar photocurrent was also observed at zero bias (vs. counter electrode) with the two-electrode configuration using the IrO<sub>x</sub>/SiGe-in and CC/p-RuCP electrodes (Fig. S10). The solar-to-chemical conversion efficiency for the present CO<sub>2</sub> reduction is comparable to that observed for solar hydrogen production utilizing a similar light absorber<sup>20</sup> and also reached a level comparable to the theoretical

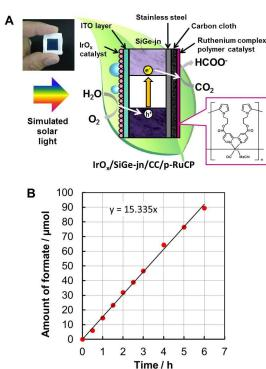
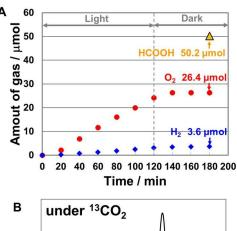


Figure 2. (A) Schematic illustration of the IrO<sub>x</sub>/SiGe-jn/CC/p-RuCP monolithic tablet-shaped device for CO<sub>2</sub> photoreduction. (B) Time course for the generation of formate during the CO<sub>2</sub> photoreduction reaction using IrO<sub>x</sub>/SiGe-jn/CC/p-RuCP under simulated solar light irradiation (1 sun, AM1.5, 0.25 cm<sup>2</sup>). The IrO<sub>x</sub>/SiGe-jn/CC/p-RuCP monolith was immersed in a single-compartment quartz reactor filled with CO<sub>2</sub>-saturated phosphate buffer solution (pH 6.4).

maximal photosynthetic energy conversion efficiency for C3 crops (e.g., rice and wheat), estimated to be 4.6%.<sup>23</sup> This reaction was also confirmed to be reproducible. The mean value of solar-to-chemical conversion efficiency utilizing three monolithic devices was 4.3%.

COMMUNICATION

To verify a stoichiometric reaction, the quantity of oxygen molecules generated over IrOx/SiGe-jn/CC/p-RuCP during CO2 photoreduction was determined from in situ measurements. The experiment was conducted in a flow reactor equipped with a singlecompartment Pyrex glass cell and a gas chromatograph. The IrO<sub>x</sub>/SiGe-jn/CC/p-RuCP monolithic device was immersed in 0.1M phosphate buffer saturated with gaseous CO<sub>2</sub> (flow rate 20 mL/min). A solar simulator equipped with an AM1.5 filter was also used as the light source. The irradiation conditions were different from that used for Fig. 2B due to the experimental setup (see Supplementary Information for details). During light irradiation, oxygen bubbles were clearly observed at the IrOx surface. The total amount of oxygen generated after 2 h irradiation was 26.4 µmol (Fig. 3A), which corresponds to 105.6 µmol of photoexcited holes, while 50.2 μmol of formate in the liquid phase and 3.6 μmol of hydrogen in the gas phase were generated simultaneously after 2 h irradiation, which accounts for 107.6 µmol of photoexcited electrons. The amount of electrons was approximately equal to that of photoexcited holes, which strongly suggest that stoichiometric CO<sub>2</sub> reduction is achieved using electrons extracted from water molecules. Furthermore, the ratio of the number of electrons consumed to generate formate to



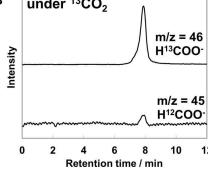


Figure 3. (A) Experimental verification for formate production from  $CO_2$  and water molecules; time course for oxygen and hydrogen generation during  $CO_2$  photoreduction using a tablet-shaped wireless configuration. The amount of formate was determined at the end of the photoreaction. (B) IC-TOFMS spectra from a tracer experiment utilizing  $^{13}CO_2$ .

that for the total reduction products was 93%, which is in good agreement with the current efficiency for formate production observed in a half reaction over the SiGe-jn/CC/p-RuCP photocathode (Table S3).

In addition, isotope tracer analysis was conducted with the IrO<sub>x</sub>/SiGe-jn/CC/p-RuCP device in 0.1M phosphate buffer saturated with gaseous <sup>13</sup>CO<sub>2</sub> (flow rate 20 mL/min) to avoid the possibility of experimental error warned by Mul and colleagues.<sup>22</sup> Ion chromatography interfaced with time-of-flight mass spectrometry (IC-TOFMS) was used to clarify the formation of H<sup>13</sup>COO (m/z=46) (Fig. 3B, mass spectra are shown in Fig. S11), which confirmed that the carbon source for formate was the CO<sub>2</sub> molecules. Thus, formate was generated from only CO<sub>2</sub>, H<sub>2</sub>O and solar energy over the monolithic device.

### **Conclusions**

A monolithic tablet-shaped device was developed for CO<sub>2</sub> photoreduction to liquid organics in a single-compartment cell. CO<sub>2</sub> photoreduction reaction in almost neutral pH aqueous media containing gaseous CO2 under irradiation of simulated solar light (1 sun, AM 1.5) was successfully demonstrated by immersing the monolithic tablet-shaped device composed of semiconductor/metal-complex hybrid system in a singlecompartment reactor. The solar-to-chemical energy conversion efficiency for formate generation reached 4.6% without external electrical and chemical bias voltages, or a membrane for the separation of products. CO<sub>2</sub> photoreduction to formate utilizing H<sub>2</sub>O as an electron donor and a proton source was confirmed by the stoichiometry of reduction/oxidation products and isotope tracer analysis. Highly selective CO<sub>2</sub> reduction and water oxidation in the presence of competitive substrates were identified as the primary technological keys that enable the total reaction to occur in a single-compartment reactor. The secondary key is to facilitate electron transfer from the H<sub>2</sub>O oxidation catalyst to the CO<sub>2</sub> reduction catalyst by overcoming the slow CO<sub>2</sub> reduction rate over the metal-complex catalyst. These technologies provide a general and paradigm-changing concept for standalone artificial photosynthesis. The efficiency of the present system can be improved by further optimizing the materials composition and band engineering of semiconductors complexes because the and concept semiconductor/metal-complex hybrid system is highly versatile. Therefore, the development of new semiconductor materials and metal-complex catalysts is crucial for further improvement. Furthermore, since costly iridium oxide catalyst is impractical, development of water oxidation catalyst is still important. Formic acid, which was generated in present system, is an industrially useful organic substance<sup>29</sup> that has the potential to function as a liquid energy carrier with a high density for CO or H2, and as a chemical form for CO2 fixation with high density. Direct formic acid fuel cells<sup>30</sup> and the utilization of formic acid as a hydrogen carrier for fuel cells<sup>31</sup> have been investigated. A recent report indicated that methanol can be synthesized via disproportionation of formic acid catalyzed by a molecular iridium species. 32 As an extension,

appropriate replacement of the catalysts in the present system could lead to the direct generation of alcohol. <sup>33</sup>

**Journal Name** 

## Acknowledgements

The authors thank Dr. R. Asahi for useful discussion. The authors also thank M. Asaoka, H. Uchiyama, N. Kawahara, and M. Kondo for technical assistance.

## Notes and references

- <sup>a</sup> Toyota Central R&D Labs., Inc., 41-1 Yokomichi, Nagakute, Aichi 480-1192, Japan. E-mail: takeo-arai@mosk.tytlabs.co.jp
- <sup>b</sup> JST, ACT-C, 4-1-8 Honcho, Kawaguchi, Saitama 332-0012, Japan.
- † Electronic Supplementary Information (ESI) available: Experimental procedure, current-potential characteristics for various measurements, current efficiency for formate production and simulated solar light spectrum. See DOI: 10.1039/c000000x/
- J. Hawecker, J.-M. Lehn and R. Ziessel, J. Chem. Soc., Chem. Commun. 1983, 536-538.
- Y. Tamaki, K. Koike, T. Morimoto and O. Ishitani, *J. Catal.*, 2013, 304, 22-28.
- T. Morimoto, C. Nishiura, M. Tanaka, J. Rohacova, Y. Nakagawa, Y. Funada, K. Koike, Y. Yamamoto, S. Shishido, T. Kojima, T. Saeki, T. Ozeki and O. Ishitani, *J. Am. Chem. Soc.* 2013, 135, 13266-13269.
- 4 S. Sato, T. Morikawa, T. Kajino and O. Ishitani, *Angew. Chem. Int. Ed.* 2013, **52**, 988-992.
- 5 M. Halmann, Nature, 1978, 275, 115-116.
- T. Inoue, A. Fujishima, S. Konishi and K. Honda, *Nature*, 1979, 277, 637-638
- K. Iizuka, T. Wato, Y. Miseki, K. Saito and A. Kudo, *J. Am. Chem. Soc.*, 2011, 133, 20863-20868.
- S. Yotsuhashi, H. Hashiba, M. Deguchi, Y. Zenitani, R. Hinogami,
  Y. Yamada, M. Deura and K. Ohkawa, *AIP Advances*, 2012, 2,
  042160.
- S. Chardon-Noblat, A. Deronzier, R. Ziessel, and D. Zsoldos, J. Electroanal. Chem., 1998, 444, 253-260.
- 10 S. Sato, T. Arai, T. Morikawa, K. Uemura, T. M. Suzuki, H. Tanaka and T. Kajino, J. Am. Chem. Soc., 2011, 133, 15240-15243.
- 11 T. Arai, S. Sato, T. Kajino and T. Morikawa, Energy Environ. Sci., 2013, 6, 1274-1282.
- 12 J. L. White, J. T. Herb, J. J. Kaczur, P. W. Majsztrik and A. B. Bocarsly, *J. CO<sub>2</sub> Util.*, 2014, 7, 1-5.
- 13 Z. M. Detweiler, J. L. White, S. L. Bernasek and A. B. Bocarsly, *Langmuir*, 2014, **30**, 7593-7600.
- 14 Y. Zhao, E. A. Hernandez-Pagan, N. M. Vargas-Barbosa, J. L. Dysart, and T. E. Mallouk, *J. Phys. Chem. Lett.*, 2011, **2**, 402-406.
- S. Sato, T. Morikawa, S. Saeki, T. Kajino and T. Motohiro, *Angew. Chem., Int. Ed.*, 2010, 49, 5101-5105.
- 16 K. Yamanaka, S. Sato, M. Iwaki, T. Kajino and T. Morikawa, J. Phys. Chem. C, 2011, 115, 18348-18353.
- 17 T. Arai, S. Sato, K. Uemura, T. Morikawa, T. Kajino and T. Motohiro, *Chem. Commun.*, 2010, **46**, 6944-6946.

- 18 S. Trasatti, *Electrochim. Acta*, 1984, **29**, 1503-1512.
- 19 S. Fierro, L. Ouattara, E. H. Calderon, E. Passas-Lagos, H. Baltruschat and C. Comninelis, *Electrochim. Acta*, 2009, 54, 2053-2061.
- S. Y. Reece, J. A. Hamel, K. Sung, T. D. Jarvi, A. J. Esswein, J. J. H. Pijpers and D. G. Nocera, *Science*, 2011, 334, 645-648.
- 21 X. Deng and E. A. Schiff, Handbook of Photovoltaic Science and Engineering, Luque, A. & Hegedus, S. Eds. (Wiley, Chichester, England, 2003), pp. 505-565.
- 22 Z. Chen, T. F. Jaramillo, T. G. Deutsch, A. Kleiman-Shwarsctein, A. J. Forman, N. Gaillard, R. Garland, K. Takanabe, C. Heske, M. Sunkara, E. W. McFarland, K. Domen, E. L. Miller, J. A. Turner and H. N. Dinh, *J. Mater. Res.*, 2010, 25, 3-16.
- 23 X.-G. Zhu, S. P. Long and D. R. Ort, Curr. Opin. Biotechnol., 2008, 19, 153-159.
- 24 C.-C. Yang, Y.-H. Yu, B. van der Linden, J. C. S. Wu and G. Mul, J. Am. Chem. Soc., 2010, 132, 8398-8406.
- 25 K. Sekizawa, K. Maeda, K. Koike, K. Domen and O. Ishitani, *J. Am. Chem. Soc.*, 2013, **135**, 4596-4599.
- 26 K. Maeda, K. Sekizawa and O. Ishitani, *Chem. Commun.*, 2013, 49, 10127-10129.
- 27 M. Schreier, P. Gao, M. T. Mayer, J. Luo, T. Moehl, M. K. Nazeeruddin, S. D. Tilley and M. Grätzel, *Energy Environ. Sci.*, 2015, 8, 855-861.
- 28 B. Kumar, J. M. Smieja, A. F. Sasayama, and C. P. Kubiak, *Chem. Commun.*, 2012, 48, 272-274
- 29 W. Leitner, Angew. Chem., Int. Ed. Engl., 1995, 34, 2207-2221.
- 30 J. Jiang and A. Wieckowski, *Electrochem. Commun.*, 2012, **18**, 41-43.
- 31 J. F. Hull, Y. Himeda, W.-H. Wang, B. Hashiguchi, R. Periana, D. J. Szalda, J. T. Muckerman and E. Fujita, *Nature Chem.*, 2012, 4, 383-388.
- 32 A. J. M. Miller, D. M. Heinekey, J. M. Mayer and K. I. Goldberg, *Angew. Chem. Int. Ed.*, 2013, **52**, 3981-3984.
- 33 D. J. Boston, C. Xu, D. W. Armstrong and F. M. MacDonnell, *J. Am. Chem. Soc.*, 2013, **135**, 16252-16255.