ChemComm

Accepted Manuscript



This is an *Accepted Manuscript*, which has been through the Royal Society of Chemistry peer review process and has been accepted for publication.

Accepted Manuscripts are published online shortly after acceptance, before technical editing, formatting and proof reading. Using this free service, authors can make their results available to the community, in citable form, before we publish the edited article. We will replace this Accepted Manuscript with the edited and formatted Advance Article as soon as it is available.

You can find more information about *Accepted Manuscripts* in the **Information for Authors**.

Please note that technical editing may introduce minor changes to the text and/or graphics, which may alter content. The journal's standard <u>Terms & Conditions</u> and the <u>Ethical guidelines</u> still apply. In no event shall the Royal Society of Chemistry be held responsible for any errors or omissions in this *Accepted Manuscript* or any consequences arising from the use of any information it contains.



www.rsc.org/chemcomm

Journal Name

COYAL SOCIETY OF CHEMISTRY

COMMUNICATION

Synthesis of highly strained bicyclic[3.*n*.1]alkenes by metal-catalyzed Conia-ene reaction

Received 00th January 20xx, Accepted 00th January 20xx

Shivakrishna Kallepu,^a Krishna Kumar Gollapelli,^a Jagadeesh Babu Nanubolu,^b and Rambabu Chegondi*^a

DOI: 10.1039/x0xx00000x

www.rsc.org/

A high yielding metal-catalysed Conia-ene reaction of 2-acetylenic ketones for the synthesis of bicyclo[3.*n*.1]alkenes has been developed. This simple and efficient 6-*endo-dig*-cyclization protocol enables the synthesis of a wide variety of bicyclic systems, present in many natural products.

The construction of a highly strained bicyclic[3.*n*.1] systems is still an important target to the synthetic organic community till to date, due to its presence in many biologically active natural products¹ such as enaimeone A,² hyperforing,³ platensimycin⁴ (Fig. 1). Although many approaches have been reported for the synthesis of such cyclic systems,¹ synthesis of bicyclo[3.*n*.1]alkanes from cycloalkane-1,3-diones are extremely rare.

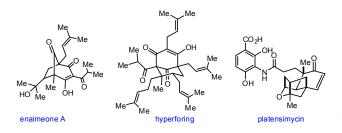
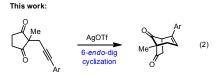


Fig. 1 Bicyclo[3.*n*.1] system containing bioactive natural products.

The first synthesis of bicyclo[3.2.1] skeleton was achieved by Kompa and Hirn in 1903 using an intramolecular Piria reaction.⁵ In 1974, Hajos *et al.* reported the synthesis of bicyclo[3.2.1]octanedione derivatives starting from methyl-2-cyclopentane-1,3-dione and

acrolein or methyl vinyl ketone using well known Michael reaction.⁶ Dixon and co-workers recently exploited acid-catalyzed synthesis of bicyclo[3.*n*.1]alkenediones.⁷ In recent elegant reports, synthesis of enantioselective bicyclo[3.*n*.1]octane derivatives also demonstrated.⁸ More recently, Lam and co-workers disclosed an enantioselective synthesis of bicyclo[3.*n*.1]alkanes by chiral phosphoric acid-catalysed Michael cyclization of 2,2-disubstituted cyclic 1,3-diketones.⁹





Scheme 1 Metal catalyzed Conia-ene reaction.

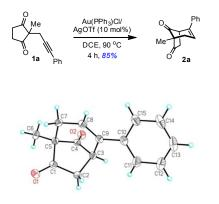
In 2004, Toste and co-workers reported the gold(I)-catalyzed 5endo-dig carbocyclization of easily enolizable acetylenic dicarbonyl compounds.¹⁰ Recently, Barriault also reported gold(I)-catalyzed carbocyclization of cyclic enol ethers.¹¹ During a program aimed at the desymmetrization of C₂-symmetric molecules,¹² we envisioned that cyclic 1,3-diketone can undergo an atom-economical Coniaene reaction¹³ to form bicyclo[3.2.1]alkene *via* 6-endo-digcyclization (Scheme 1).¹⁴ The study is initiated with the cyclization of 2-acetylenic 1,3-diketone **1a** in presence of 10 mol% Au(PPh₃)Cl/AgOTf in DCE at 90 °C for 4 h to get the desired bicyclo[3.2.1]octene **2a** in 85% yield (Scheme 2). The structure of **2a** was fully characterized by NMR spectroscopy, IR, and HRMS data. Single-crystal X-ray analysis of compound **2a** also unambiguously established its bicyclic[3.2.1] structure.¹⁵

^a Division of Natural Product Chemistry, CSIR-Indian Institute of Chemical

Technology, Hyderabad 500007, India. E-mail: rchegondi@iict.res.in ^{b.} Centre for X-ray Crystallography, CSIR-Indian Institute of Chemical Technology,

Hyderabad 500007, India.

⁺ Electronic supplementary information (ESI) available: General experimental procedures, NMR data, and single crystal X-ray data. CCDC 1412029. For ESI and crystallographic data in CIF or other electronic format see DOI: 10.1039/x0xx00000x

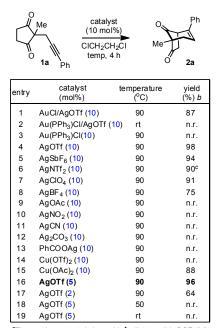


Compound 2a

Scheme 2 Initial attempt for reaction development and ORTEP diagram of compound 2a.

With this initial result in hand, we decided to do an elaborated screening using various suitable catalysts and conditions shown in table 1. At the beginning, the desired bicyclic product 2a was obtained in presence of AuCl/AgOTf catalytic system in almost similar amount of yield (table 1, entry 1). However, the reaction in presence of Au(PPh₃)Cl/AgOTf at room temperature did not provide any product (table 1, entry 2). Meanwhile, we performed two simultaneous reactions with Au(PPh₃)Cl and AgOTf as independent catalysts at 90 °C (table 1, entries 3-4). Interestingly, the desired product 2a was not detected in case of gold catalyst whereas AgOTf catalyst gave

Table 1 Evaluation of Reaction Conditions for 6-endo-dig-Cyclization^a



^aThe reaction was carried out with **1a** (0.1 mmol) in DCE (0.2 M) for 4 h. ^bDetermined by ¹H NMR analysis with an internal standard, 1,1,2,2-tetrachloroethane. ^c Reaction carried out for 12 h

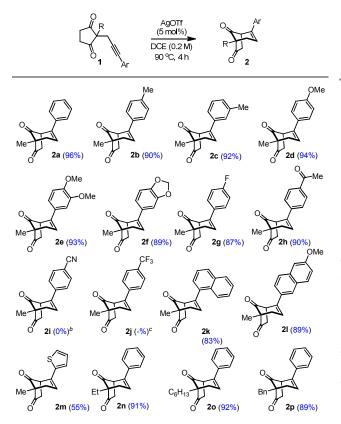
bicyclo[3.2.1]alkene 2a in 98% yield. According to the previous reports,¹³ cationic metal catalyzed Conia-ene reaction proceeded via the formation of a metal-alkyne complex and subsequent enolization of the ketone. Even though Au(PPh₃)Cl is an alkyne activator,¹⁶ the reaction of **1a** did not produce the desired bicyclic adduct 2a, presumably due to its inability to enolize the ketone. Next, various silver catalysts such as AgSbF₆, AgNTf₂, AgClO₄, AgBF₄, AgOAc, AgNO₂, AgCN, Ag₂CO₃, PhCOOAg were screened to further optimize the reaction conditions (table 1, entries 5-13). The reaction was successful in presence of AgSbF₆, AgNTf₂, AgClO₄, and AgBF₄ as catalysts where product was obtained in good to excellent yields, although AgNTf₂ took longer reaction time (12 h) for completion (table 1, entries 5-8). The formation of product 2a was not observed using AgOAc AgNO₂, AgCN, Ag₂CO₃, PhCOOAg as catalysts where starting material 1a was recovered as such (table 1, entries 9-13). In case of copper catalysts, Cu(OTf)₂ afforded the product 2a in 88% yield, but the carbocyclization with Cu(OAc)₂ did not yield any desired product (table 1, entries 14-15). Overall, 10 mol% of AgOTf gave the best yield among all other catalysts screened. Similar result was also obtained with 5 mol% of AgOTf catalyst loading and did not show any significant variation on reaction yield, but 2 mol% of AgOTf gave only 64% of yield of 2a in 4 hours (table 1, entries 16-17). However, the reaction did not proceed further at 50 °C as well as at room temperature (table 1, entries 18-19).

With the optimal reaction condition in hand, the substrate was explored in this AgOTf-catalyzed 6-endo-dig scope carbocyclization. The reaction was carried out with the starting material bearing electron-donating and electronwithdrawing groups on the aromatic ring in addition to electron rich naphthalenes as well as hetroaromatic ring systems. The reaction of the electron-rich aryl alkynones afforded the corresponding products 2a-f in good to excellent yields (Table 2). Weakly deactivating flouro- and acetylsubstituted alkynone also furnished bicyclo[3.2.1]alkenes 2g and 2h, respectively in similar yields. In case of the strong electron-withdrawing substituents, formation of 4-CN substituted bicyclo[3.2.1]alkene 2i was not observed and starting material was recovered without any significant loss. However, the carbocyclization of CF₃-substituted alkynone gave a complex mixture (Table 2, 2j). With naphthalene substituents, the reactions proceeded smoothly providing the products in high yields (Table 2, 2k-l). In addition, hetroaromatic substituent such as thiophine gave product 2m in moderate yield. The carbocyclization of 1 with different substituents (ethyl, hexyl and benzyl) on the cyclopentadione ring furnished corresponding products (2n-p) in excellent yields.

Page 2 of 4

Journal Name

 Table 2 Evaluation of cyclopentane-1,3-dione substrate scope^a



^{*a*} Reaction conditions: AgOTf (5 mol %), DCE (0.2 M), 90 °C, 4 h; Yields of products isolated after column chromatography. ^{*b*} Starting material was recovered. ^{*c*} Complex reaction mixture.

The 6-*endo-dig*-carbocyclization was also successful using fiveto seven-membered substituted cycloalkanones in which one carbonyl group was part of the ring (table 3). Intramolecular cyclization of five-membered cyclic θ -keto esters to give bicyclo[3.2.1]alkenes **4a** and **4b** in 91% and 89% yields, respectively. Six-membered alkynones **3** were easily underwent carbocyclization to afford bicyclo[3.3.1]alkenes **4c** and **4d** in good yields. Similarly, 7-membered akynones **3e** could also be readily converted to the desired bicyclo[3.4.1]decenes **4e** in 72% yields (table 3).

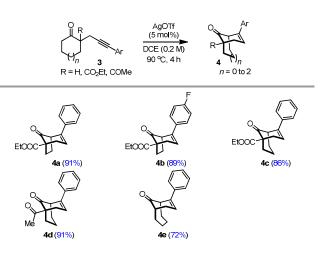
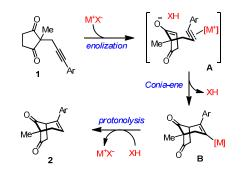


Table 3 Evaluation of substrate ring size scope^a

COMMUNICATION

^a Reaction conditions: AgOTf (5 mol %), DCE (0.2 M), 90 °C, 4 h; Yields of products isolated after column chromatography.

We envisioned that the mechanism would involve in the activation of alkyne group followed by nucleophilic attack on metal-alkyne complex **A** by the enol form of the 1,3-diketone to give vinyl-metal intermediate **B** which on subsequent protonolysis forms the product **2**.^{13b} Here, counteranion (X[°]) facilitate the formation of enol to drive in the Conia-ene reaction (Scheme 3).



Scheme 3 Plausible 6-endo-dig carbocyclization mechanism

Next, we investigated the cyclization of acyclic diketone **5** (Scheme 4). Surprisingly, the cyclohex-2-enone **6** was formed through a 6-*endo-dig* cyclization followed by olefin migration and subsequent removal of acetyl group *via* C-C bond cleavage in 89% yield.



Scheme 4 6-endo-dig-Cyclyzation of acyclic diketone

Journal Name

Conclusions

In summary, the synthesis of highly strained bicyclic[3.*n*.1]alkenes has been achieved by a metal-catalyzed Conia-ene reaction of 2-acetylenic ketones. The utility of this 6-*endo-dig*-cyclization reaction allows the synthesis of a variety of bicyclic [3.*n*.1] systems that are present in many natural products. Application of this method, including an asymmetric version, are currently underway in our laboratory and will be reported in due course.

The Department of Science and Technology (DST), New Delhi, India, is acknowledged for the award of a Start-up Research Grant (young scientists) to RC. SK thanks the Council of Scientific and Industrial Research (CSIR), New Delhi, and KKG thanks DST, New Delhi, for a research fellowship. The authors thank Dr. S. Chandrasekhar for valuable discussions.

Notes and references

- (a) M. Presset, Y. Coquerel and J. Rodriguez, *Chem. Rev.*, 2013, 113, 525; (b) M. Ruiz, P. Lopez-Alvarado, G. Giorgi and J. C. Menendez, *Chem. Soc. Rev.*, 2011, 40, 3445; (c) E. Butkus, *Synlett*, 2001, 1827; (d) M.-H. Filippini and J. Rodriguez, *Chem. Rev.*, 1999, 99, 27.
- 2 K. Winkelmann, J. Heilmann, O. Zerbe, T. Rali and O. Sticher, Helv. Chim. Acta, 2001, 84, 3380.
- 3 (a) A. I. Gurevich, V. N. Dobrynin, M. N. Kolosov, S. A. Popravko, I. D. Ryabova, B. K. Chernov, N. A. Derbentseva, B. E. Aizenman and A. D. Garagulya, *Antibiotiki*, **1971**, *16*, 510; (b) L. Beerhues, *Phytochem.*, **2006**, *67*, 2201; (c) B. A. Sparling, D. C. Moebius and M. D. Shair, J. Am. Chem. Soc., **2013**, *135*, 644.
- 4 (a) J. Wang, S. M. Soisson, K. Young, W. Shoop, S. Kodali, A. Galgoci, R. Painter, G. Parthasarathy, Y. Tang, R. Cummings, S. Ha, K. Dorso, M. Motyl, H. Jayasuriya, J. Ondeyka, K. Herath, C. Zhang, L. Hernandez, J. Alloco, J. R. A'BasilioTormo, O. Genilloud, F. Vicente, F. Pelaez, L. Colwell, S. H. Lee, B. Michael, T. Felcetto, C. Gill, L. L. Silver, J. Hermes, K. Bartizal, J. Barrett, D. J. Schmatz, W. Becker, D. Cully and S. B. Singh, *Nature*, 2006, 441, 358; (b) K. C. Nicolaou, A. Li and D. J. Edmonds, *Angew. Chem., Int. Ed.*, 2006, 45, 7086.
- 5 (a) G. Kompa and T. Hirn, *Chem. Ber.*, **1903**, *36*, 3610; (b) G. Kompa, T. Hirn, W. Rohrmann and S. Beckmann, *Justus Liebigs Ann. Chem.*, **1936**, *521*, 242.
- 6 (a) Z. G. Hajos and D. R. Parrish, J. Org. Chem., 1974, 39, 1612; (b) D. J. Crispin, A. E. Vanstone and J. S. Whitehurst, J. Chem. Soc. C, 1970, 10; (c) H. Schick, B. Roatsch, H. Schwarz, H. Hauser and S. Schwarz, Liebigs Ann. Chem., 1992, 419.
- 7 I. N. Michaelides, B. Darses and D. J. Dixon, Org. Lett. 2011, 13, 664.
- 8 For selected examples, see: (a) N. Itagaki, M. Kimura, T. Sugahara and Y. Iwabuchi, Org. Lett., 2005, 7, 4185; (b) M. Movassaghi and B. Chen, Angew. Chem., Int. Ed., 2007, 46, 565; (c) M. L. Grachan, M. T. Tudge and E. N. Jacobsen, Angew. Chem., Int. Ed., 2008, 47, 1469; (d) B. M. Trost, P. J. McDougall, O. Hartmann and P. T. Wathen, J. Am. Chem. Soc., 2008, 130, 14960; (e) M. Rueping, A. Kuenkel, F. Tato and J. W. Bats, Angew. Chem., Int. Ed., 2009, 48, 3699; (f) C.-L. Cao, Y.-Y. Zhou, J. Zhou, X.-L. Sun, Y. Tang, Y.-X. Li, G.-Y. Li and J. Sun, Chem.-Eur. J., 2009, 15, 11384; (g) C. Zhang, X.-H. Hu, Y.-H. Wang, Z. Zheng, J. Xu and X.-P. Hu, J. Am. Chem.

Soc., 2012, 134, 9585; (h) C.-H. Wei, S. Mannathan and C.-H. Cheng, Angew. Chem., Int. Ed., 2012, 51, 10592; (i) M. Presset, Y. Coquerel and J. Rodriguez, ChemCatChem, 2012, 4, 172; (j) M. Tsakos, M. R. J. Elsegood and C. G. Kokotos, Chem. Commun., 2013, 49, 2219; (k) A. Lefranc, L. Gremaud and A. Alexakis, Org. Lett., 2014, 16, 5242; (l) A. D. Gammack Yamagata, S. Datta, K. E. Jackson, L. Stegbauer, R. S. Paton and D. J. Dixon, Angew. Chem., Int. Ed., 2015, 54, 4899.

- 9 A. R. Burns, A. G. E. Madec, D. W. Low, L. D. Roy and H. W. Lam, *Chem. Sci.*, **2015**, *6*, 3550.
- 10 S. T. Staben, J. J. Kennedy-Smith and F. D. Toste, Angew. Chem., Int. Ed., 2004, 43, 5350.
- 11 F. Barabé, P. Levesque, B. Sow, G. Bellavance, G. Bétournay, L. Barriault, *Pure Appl. Chem.*, **2013**, *85*, 1161.
- 12 A. S. Murthy, S. Donikela, C. S. Reddy and R. Chegondi, J. Org. Chem., 2015, 80, 5566.
- 13 (a) J. M. Conia and P. Le Perchec, Synthesis, 1975, 1; (b) J. J. Kennedy-Smith, S. T. Staben and F. D. Toste, J. Am. Chem. Soc., 2004, 126, 4526; (c) B. K. Corkey and F. D. Toste, J. Am. Chem. Soc., 2005, 127, 17168; (d) Q. Gao, B.-F. Zheng, J.-H. Li and D. Yang, Org. Lett., 2005, 7, 2185; (e) Y. Kuninobu, A. Kawata, K. Takai, Org. Lett. 2005, 7, 4823; (f) S. T. Staben, J. J. Kennedy-Smith, D. Huang, B. K. Corkey, R. L. LaLonde and F. D. Toste, Angew. Chem., Int. Ed., 2006, 45, 5991; (g) C.-L. Deng, R.-J. Song, S.-M. Guo, Z.-Q. Wang, J.-H. Li, Org. Lett., 2007, 9, 5111; (h) C.-L. Deng, R.-J. Song, Y.-L. Liu, J.-H. Li, Adv. Synth. Catal., 2009, 351, 3096; (i) C.-L. Deng, T. Zou, Z.-Q. Wang, R.-J. Song, J.-H. Li, J. Org. Chem. 2009, 74, 412; (j) S. Hatakeyama, Pure Appl. Chem. 2009, 81, 217; (k) Y. Liu, R.-J. Song, J.-H. Li, Synthesis, 2010, 3663; For recent reviews (I) F. Dénès, A. Pérez-Luna, F. Chemla Chem. Rev., 2010, 110, 2366; (m) D. Hack, M. Blümel, P. Chauhan, A. R. Philipps, D. Enders, Chem. Soc. Rev., 2015, 44, 6059.
- 14 During the preparation of this manuscript, a report of 6endo-dig-cyclization appeared; for reference, see: S. Zhu, Q. Zhang, K. Chen and H. Jiang, *Angew. Chem., Int. Ed.*, **2015**, DOI: 10.1002/anie.201504964.
- 15 CCDC-1412029 (2a) contains the supplementary crystallographic data for this paper⁺. This data can be obtained free of charge at www.ccdc.cam.ac.uk/conts/retrieving.html or from the Cambridge Crystallographic Data Centre (CCDC), 12 Union Road, Cambridge CB2 1EZ, UK; fax: +44(0) 1223 336 033; email: deposit@ccdc.cam.ac.uk.
- 16 For selected reviews: (a) A. Fürstner and P. W. Davies, Angew. Chem., Int. Ed., 2007, 46, 3410; (b) A. Fürstner, Chem. Soc. Rev. 2009, 38, 3208; (c) R. Dorel, A. M. Echavareen, Chem. Rev, 2015, DOI: 10.1021/cr500691k.