ChemComm

Accepted Manuscript



This is an *Accepted Manuscript*, which has been through the Royal Society of Chemistry peer review process and has been accepted for publication.

Accepted Manuscripts are published online shortly after acceptance, before technical editing, formatting and proof reading. Using this free service, authors can make their results available to the community, in citable form, before we publish the edited article. We will replace this Accepted Manuscript with the edited and formatted Advance Article as soon as it is available.

You can find more information about *Accepted Manuscripts* in the **Information for Authors**.

Please note that technical editing may introduce minor changes to the text and/or graphics, which may alter content. The journal's standard <u>Terms & Conditions</u> and the <u>Ethical guidelines</u> still apply. In no event shall the Royal Society of Chemistry be held responsible for any errors or omissions in this *Accepted Manuscript* or any consequences arising from the use of any information it contains.



ChemComm

RSCPublishing

COMMUNICATION

Conversion of Metal-Organic Framework to N-doped Porous Carbon Incorporating Co and CoO Nanoparticles: Direct Oxidation of Alcohols to Esters

Cite this: DOI: 10.1039/x0xx00000x

Received 00th January 2012, Accepted 00th January 2012 Yu-Xiao Zhou, Yu-Zhen Chen, Lina Cao, Junling Lu and Hai-Long Jiang*

DOI: 10.1039/x0xx00000x

www.rsc.org/

A Co-based metal-organic framework, ZIF-67, has been exploited as a self-template to afford N-doped porous carbon incorporating Co NPs with surface-oxidized CoO species, which exhibit excellent catalytic activity, selectivity and magnetic recyclability toward the direct oxidation of alcohols to esters with O₂ as benign oxidant under mild conditions.

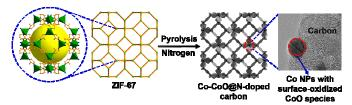
Esterification represents one of the most important and fundamental transformations in organic synthesis, as esters are very important moieties and hold broad applications in bulk synthesis, fine chemicals, natural products, and polymers. Esters are traditionally prepared by a two-step synthetic procedure from alcohols, involving the synthesis of the carboxylic acids or activated acid derivatives, and subsequent reaction with alcohols. As we all know, multistep reaction process usually results in the waste of reagents and produces unwanted by-products that are environmentally and economically undesired. Given the wide availability of alcohols, the direct oxidation of alcohols to esters in a single step, avoiding the use of the corresponding acids or acid-derivatives, is green, economic and very attractive. However, the relevant reports for this reaction are limited to precious metal-based catalysts, mostly in homogeneous systems, which are economically unfavorable.2 To the best of our knowledge, extremely rare non-precious metal catalysts have been reported for direct oxidative esterification of alcohols thus far.³ Therefore, the development of cost-effective, highly efficient and recyclable heterogeneous catalysts for such transformation under mild conditions is of great interest and pivotal importance.

As a relatively new class of crystalline porous materials, metalorganic frameworks (MOFs) have received growing interest. Currently, MOFs have been found potential applications in many fields, such as gas storage and separation, catalysis, sensing, drug delivery, proton conductivity, etc. Sensing, drug delivery, proton conductivity, etc. Sensing drug delivery, proton conductivity, etc. Sensing drug delivery, proton conductivity, etc. Sensing drug delivery, mother are well organized in the framework, MOFs with superb structural tunability offer congenital conditions as precursors for constructing nanostructured metal (oxide)/carbon and their nanocomposites, primarily via pyrolysis. In the solid-solid transformation process, MOFs behave as ideal sacrificial templates and their long-range ordering and porosity can be partially preserved. Although in its infancy, it is highly possible and expected that, upon thermal decomposition of MOF hard templates, the resultant metal

(oxide) nanoparticles (NPs), distributing throughout the porous carbonaceous matrix with preserved MOF morphology, could be well accessible and very effective for heterogeneous catalysis. 10,11

Herein, a zeolite-type MOF, Co(2-Methylimidazole)₂ (ZIF-67), ¹² as a hard template, has been thermally converted to Co-CoO@N-doped porous carbon nanocomposite with regular shape, in which crystalline Co NPs with surface-oxidized CoO species are well dispersed throughout the N-doped porous carbon. Remarkably, the nanocomposite presents excellent catalytic activity and is magnetically recyclable toward selective and direct oxidation of alcohols to esters with molecular oxygen as an oxidant under mild conditions. It is proposed that the special structure of the catalyst and the synergistic effect between Co and CoO account for the superb catalytic performance. To the best of our knowledge, this is the first MOF-derived catalyst and extremely rare non-precious metal-based heterogeneous catalyst for such reaction to date.

An aqueous solution of $Co(NO_3)_2$ and 2-methylimidazole being stirred at room-temperature yielded ZIF-67 nanocrystals, ¹² which underwent pyrolysis at different temperatures under N_2 to afford Co-CoO@N-doped porous carbon nanocomposites with regular shape (Scheme 1), hereafter denoted as NC-T-t (NC, T and t represent nanocomposite, pyrolysis temperature and time, respectively).



Scheme 1 Schematic illustration of the synthesis of Co-CoO@N-doped porous carbon nanocomposites via the pyrolysis of ZIF-67.

The pure phase of ZIF-67 has been approved by powder X-ray diffraction (PXRD) (Fig. S1a). Upon thermal treatment at different temperatures, all PXRD patterns show weak broad peak at ~26° assigned to the typical (002) diffraction of graphitic carbon from the organic moiety and three sharp peaks characteristic for metallic β -Co (Fig. S2, S3a), the intensity of which gradually increases along with elevated annealing temperature, revealing the improved crystallinity of metallic Co and its significant effect with annealing temperature.

Journal Name ChemComm Page 2 of 4

COMMUNICATION

Raman spectra exhibit two dominant peaks at about 1350 and 1600 cm $^{-1}$, corresponding to D and G bands, respectively (Fig. S3b). The intensity of the peaks gradually increases along with elevated annealing temperature, indicating the formation of abundant defects and disordered carbon during the pyrolysis. The contents of Co element are 21.6%, 29%, 32.9% and 39.7%, respectively for NC-500-3h, NC-600-3h, NC-700-3h and NC-800-3h based on the inductively coupled plasma-atomic emission spectrometry (ICP-AES) data (Table S1). N2 sorption measurements show the typical type I isotherms for ZIF-67, matching to its microporous character (Fig. S1b). Upon pyrolysis, all N2 sorption isotherms are close to type-IV with a hysteresis loop and the NC-700-3h possesses the highest $S_{\rm BET}$ (291 m²/g) and its pore sizes fall into 1-2.5 nm (Fig. S4).

The structure and morphology of ZIF-67 and its pyrolysis product NC-700-3h as a representative have been investigated by scanning electron microscopy (SEM) and transmission electron microscopy (TEM) observation. Comparing with polyhedral ZIF-67 nanocrystals in 200-500 nm (Fig. S5), the pyrolysis product NC-700-3h evolves to uniform concave nanocubes with size shrinkage to some extent (~150 nm, Fig. 1a). Many NPs in 5-20 nm with high contrast are uniformly distributed in a porous matrix assigned to carbon (Fig. 1b, Fig. S6). The high-resolution TEM (HRTEM) image unambiguously shows the presence of graphitic layer domains and the crystalline Co with clear lattice spacings of 0.2 nm (Fig. 1c). The selected area electronic diffraction (SAED) pattern further supports the presence of polycrystalline Co (Fig. 1b inset). The elemental mapping for NC-700-3h demonstrates the co-existence and homogenous dispersion of Co, C, N and a small amount of O species (Fig. 1d), while energy dispersive spectrometer (EDS) analysis verifies the crystalline particle is composed by Co only and very few O even it is there (Fig. S7). It is assumed that the trace oxygen may be contributed from surface oxidation of cobalt in air, 9f which cannot be detected by EDS as a bulk phase characterization tool.




Fig. 1 Microstructure observation for NC-700-3h. (a) SEM image (Inset: enlarged particle). (b) TEM image with inset SAED pattern. (c) HRTEM image showing lattice fringes of the crystalline Co NPs and the graphitic layer domains. (d) Elemental mapping showing the uniform dispersion of Co, C, N and a small amount of O elements.

The X-ray photoelectron spectroscopy (XPS) results show that Co, C, N and O are detectable on the surface of NC-700-3h and the Co is composed by Co⁰, Co²⁺ and Co-OH species (Fig. S8).¹³ In addition, the N 1s spectrum presents four distinct peaks with binding energies of 398.8 eV, 399.8 eV, 401.1 eV and 403 eV, which are assignable to pyridinic, pyrrolic, graphitic and oxidized nitrogen, respectively.¹⁴ To gain the structure information in more detail, Ar⁺ sputtering has been applied for NC-700-3h. Remarkably, the signals of Co 2p and O 1s present significant changes, where the peak assigned to Co⁰

becomes much stronger while the peaks from Co²⁺ and O 1s almost disappear upon 15 s or longer Ar⁺ sputtering. The results imply that Co⁰ on the external surface is partially oxidized to Co²⁺ while the inner Co⁰ well remains in NC-700-3h, which is in agreement with the elemental mapping and EDS results as well as our assumption above. To further understand the existing form of Co species in NC-700-3h, temperature programmed reduction (TPR) has been conducted and it displays the only peak at ~472 °C (Fig. S9), which is assigned to the reduction of Co²⁺ ions to metallic cobalt¹⁵ and supports the XPS results above. All these characterizations suggest that the direct pyrolysis of ZIF-67 leads to N-doped porous carbon incorporating well-dispersed crystalline Co NPs, the outer surface of which are partially oxidized to CoO species.

Given that the cobalt with variable chemical valences is able to transfer electron and act as the active site for oxygen transfer, ¹¹ the obtained Co and CoO NPs could be effective in catalytic oxidation. The high-density Co and CoO sites in ZIF-67-derived nanocomposites are uniformly distributed throughout the porous carbon matrix and well accessible, and the pore structure not only greatly facilitates the transfer of substrates/products but also limit the migration and aggregation of the active NPs, which would render the nanocomposites excellent in catalytic oxidation.

Table 1 Methyl esterification of benzyl alcohol and methanol over different Co-CoO@N-doped carbon catalysts.^a

| Entry | Catalyst | Conversion | Selectivity (%) ^b | |
|-----------------|--------------------------|------------------|------------------------------|----|
| | | (%) ^b | 1b | 1c |
| 1 | NC-500-3h | 51 | 36 | 64 |
| 2 | NC-600-3h | 79 | 73 | 27 |
| 3 | NC-700-1h | 71 | 82 | 18 |
| 4 | NC-700-2h | 78 | 87 | 13 |
| 5 | NC-700-3h | 100 | 100 | 0 |
| 6 | NC-700-4h | 98 | 99 | 1 |
| 7 | NC-800-3h | 95 | 95 | 5 |
| 8 | NC-700-3h-250-3h | 48 | 56 | 44 |
| 9 | Co/AC | 4 | 28 | 72 |
| 10 | CoO/SiO ₂ | 0.8 | 49 | 51 |
| 11 | NC-700-3h-N ^c | 65 | 100 | 0 |
| 12 ^d | NC-700-3h | 6 | 4 | 96 |
| 13 ^e | NC-700-3h | 40 | 15 | 85 |
| $14^{\rm f}$ | NC-700-3h | 16 | 7 | 93 |

^aReaction conditions: 1 mmol benzyl alcohol (**1a**), 8 mL CH₃OH, 25 mg catalyst, 0.2 mmol K_2CO_3 otherwise mentioned, 1 mmol dodecane was added as an internal standard. ^bDetermined by GC or GC-MS. ^cNC-700-3h with increased N contents. ^dWithout base and O_2 . ^eWithout base. ^f Without O_2 .

Encouraged by the above considerations, the as-prepared Co-CoO@N-doped carbon nanocomposites were employed for the cross-esterified oxidative reaction between benzyl alcohol and methanol with O_2 as the oxidant and K_2CO_3 as a base (ESI \dagger , Section 2). As shown in Table 1, the NC-700-3h performed the best activity and selectivity to the only targeted product within 12 hours (entry 5). For comparison, the nanocomposites obtained with other pyrolysis temperature and time showed lower activity or/and selectivity to various extents (entries 1-7). Given that Co_3O_4 NPs were reported to be the active for the reaction, 3a intuitively we attempted to convert both Co and CoO in NC-700-3h into Co_3O_4 by oxidation at 250 $^{\circ}C$ in air for 3 h after 700 $^{\circ}C$ calcination to produce NC-700-3h-250-3h (Fig. S2b). Unfortunately, the conversion lowered to 48% and the

Page 3 of 4 ChemComm

selectivity to methyl benzoate was 56% (entry 8), revealing that Co_3O_4 is not very active in our case. Unexpectedly, both Co/AC and CoO/SiO_2 offered very low catalytic activity and selectivity (entries 9, 10). Increasing N contents in the NC-700-3h was found to be even harmful to the conversion (entry 11, ESI†, Section 2). The presence of base and O_2 was demonstrated to be necessary for the conversion (entries 12-14). These results suggest that the special structure of NC-700-3h and the synergistic effect between Co and CoO could

play crucial roles in the high catalytic activity and selectivity.

Journal Name

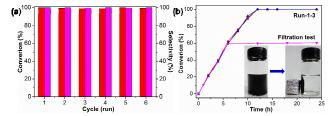


Fig. 2 (a) Conversion and selectivity of six runs of reaction and (b) catalytic recyclability and filtration test of esterification reaction between benzyl alcohol and methanol over NC-700-3h. Inset of (b): the photographs demonstrate the facile separation of the catalyst by a magnet.

To demonstrate the stability and reusability of NC-700-3h, five more recycles were conducted. As shown in Fig. 2a, both catalytic activity and selectivity remained very well in the six consecutive runs. TEM observation clearly demonstrated the maintained NP size and shape of the catalyst after recycling (Fig. S10), suggesting its great stability and recyclability. After 6 h of reaction, the catalyst was filtered out and the results showed that no further product was formed even after 24 h under the same conditions (Fig. 2b), inferring that no leaching occurred to the catalyst and the process should be truly heterogeneous. Therefore, the NC-700-3h nanocomposite presents superb catalytic activity and selectivity and possesses truly heterogeneous catalytic nature with excellent catalytic stability and recyclability for the esterification reaction. In addition, taking advantage of the strong magnetic properties, the catalyst can be easily separated from reaction solution and the cloudy suspended solution turns transparent within a few seconds with an external magnet (Fig. 2b, inset).

 $\begin{tabular}{ll} \textbf{Table 2} & Methyl & esterification of benzyl & alcohol & derivatives & and \\ methanol & over NC-700-3h & catalyst. \end{tabular}^a$

| R ₁ -9a | OH + CH ₃ OH NC-700-3h, 1 K ₂ CO ₃ , 80 °C | Q | .CH ₃ + R ₁ 1-5 | |
|--------------------|---|-----------------------------|---------------------------------------|-------------------------|
| Entry | R_1 | Conversion (%) ^b | Selectivi 1d | ity (%) ^b 1e |
| 1 | OH 1a | 100 | 100 | 0 |
| 2 | ОН 2а | 98 | 97.8 | 2.2 |
| 3 | он За | 100 | 100 | 0 |
| 4 | _{Вт} ОН 4а | 91 | 92 | 8 |
| 5 | _{О2} N | 95.6 | 99 | 1 |
| 6° | но ба | 100 | 89 | 11 |
| 7 | ОН 7а | 90 | 88 | 12 |
| 8 | он 8а | 98 | 90 | 10 |
| 9 | S 9a | 85 | 89 | 11 |

^aReaction conditions: 1 mmol benzyl alcohols (**1a-9a**), 8 mL CH₃OH, N-700-3h (25mg), 0.2 mmol K_2CO_3 otherwise mentioned, 1 mmol dodecane was added as an internal standard. ^bDetermined by GC or GC-MS. ^cNC-700-3h (50 mg) and 0.4 mmol K_2CO_3 , and the product was dimethyl terephthalate.

Upon the optimization of reaction conditions with MeOH using benzyl alcohol as a probe substrate, different derivatives of benzylic alcohol have been examined over NC-700-3h catalyst (Table 2). The reaction of diverse derivatives of benzene methanol in the presence of MeOH afforded the corresponding methyl esters in excellent conversions (entries 2-7). In addition, the oxidative esterification of heterocyclic alcohols with methanol has also been examined, where 2-furanemethanol and 2-thiophenemethanol were obtained with 98% and 85% conversions, respectively (entries 8-9).

COMMUNICATION

To further demonstrate the general applicability of the NC-700-3h catalyst, diverse benzyl alcohols were investigated in cross-esterification reactions with other aliphatic alcohols (Table S2). Not surprisingly, all these cross-esterifications for both benzyl and heterocyclic alcohols have shown excellent conversion and selectivity. The benzyl alcohol reacts with other aliphatic alcohols to give their target products in high yields (entries 1-3) and the direct self-esterification of benzyl alcohol also displays high conversion up to 77% and provides only one product (entry 4). Next, the oxidative esterification of both benzyl and heterocyclic alcohols with ethanol has also been investigated. To our delight, ethyl esters of both benzyl and heterocyclic alcohols were obtained in up to 98% conversion (entries 5-12).

Moreover, the oxidative homocoupling reactions with aliphatic alcohols (Table S3), although seldom studied, 2c,d have been demonstrated to be feasible over ZIF-67-derived catalyst. In the presence of NC-700-3h, ethanol is able to undergo oxidative esterification and affords ethyl acetate with 54.2% yield under mild conditions (entry 1). Propanol and butanol also exhibit good reactivity to the corresponding aliphatic esters in 57.6% and 59.8% conversion (entries 2-3).

Based on the above results, a possible reaction mechanism for the oxidative esterification of alcohols over Co-CoO@N-doped carbon nanocomposites could be illustrated in Scheme 2. The direct synthesis of methyl esters from primary alcohols can be divided to three steps: First of all, alcohols are converted to aldehydes with O_2 as the oxidant and this is considered to be the rate-determining step, probably caused by the abstraction of β -H from alcohols. lie Secondly, aldehydes and methanol are able to undergo condensation reaction to give hemiacetal species in the absence of catalyst, mainly due to the electrophilic properties of aldehydes and nucleophilic properties of methanol. Finally, intermediate transforms directly to ester products over Co-CoO@N-doped carbon using O_2 as an oxidant. In this sense, the catalyst can be used for both cross- and homo-coupling esterifications in only one procedure under mild conditions and the use of harmful oxidants is avoided.

$$\begin{array}{c} R \nearrow OH \xrightarrow{Co\text{-CoO@N-doped Carbon}} R - CHO \\ \hline O_{2s} \xrightarrow{\text{Step 1}} R - CHO \\ \hline Step 2 \not CH_3OH \\ O \xrightarrow{Co\text{-CoO@N-doped Carbon}} OH \\ R \xrightarrow{OCH_3} O_{2s} \xrightarrow{\text{Step 3}} R \xrightarrow{OCH_3} OCH_3 \end{array}$$

Scheme 2 Proposed mechanism for direct oxidative esterification of alcohols over Co-CoO@N-doped porous carbon.

In summary, a facile route has been developed to generate Co NPs with surface-oxidized CoO species uniformly incorporated in N-doped porous carbon by one-step pyrolysis of monodispersed and structurally well-organized MOF, ZIF-67, as a hard template. The approach effectively avoids the aggregation of incorporated high-density NPs. The resultant nanocomposites as inexpensive, stable and magnetically recyclable catalysts exhibit excellent catalytic performance for direct homo- and cross-coupling esterifications of primary alcohols under mild conditions, with 1 bar of $\rm O_2$ as an

ChemComm Page 4 of 4

Journal Name COMMUNICATION

environmentally friendly oxidant. The special structure of the nanocomposite and the synergistic effect between Co and CoO NPs are proposed to be responsible for the superior activity to other related catalysts. The N-doped porous carbon scaffold not only stabilizes the NPs but also greatly facilitates the accessibility and adsorption of substrates to the active sites and the diffusion of products. The current direct pyrolysis of MOF-based template approach is facile and versatile and thus paves a way to diverse metal or metal oxide NPs thoroughly distributed porous carbon nanocomposites, which might find broad applications in many fields, especially in catalysis.

Notes and references

Hefei National Laboratory for Physical Sciences at the Microscale, Key Laboratory of Soft Matter Chemistry, Chinese Academy of Sciences, Collaborative Innovation Center of Suzhou Nano Science and Technology, School of Chemistry and Materials Science, University of Science and Technology of China, Hefei, Anhui 230026, P.R. China Fax: +86-551-63607861; Tel: +86-551-63607861; E-mail: jianglab@ustc.edu.cn

- † Electronic Supplementary Information (ESI) available. See DOI: 10.1039/c000000x/
- (a) R. C. Larock, Comprehensive Organic Transformations; VCH: New York, 1989, p. 966; (b) J. Otera, Esterification: Methods, Reaction and Applications; Wiley-VCH: Weinheim, Germany, 2003.
- (a) C. Liu, J. Wang, L. Meng, Y. Deng, Y. Li and A. Lei, Angew. Chem. Int. Ed., 2011, 50, 5144; (b) R. L. Oliveira, P. K. Kiyohara and L. M. Rossi, Green Chem., 2009, 11, 1366; (c) C. Gunanathan, L. J. W. Shimon and D. Milstein, J. Am. Chem. Soc., 2009, 131, 3146; (d) M. Nielsen, H. Junge, A. Kammer, M. Beller, Angew. Chem. Int. Ed., 2012, 51, 5711; (e) T. Ishida, Y. Ogihara, H. Ohashi, T. Akita, T. Honma, H. Oji and M. Haruta, ChemSusChem, 2012, 5, 2243; (f) P. Zhang, Y. Gong, H. Li, Z. Chen and Y. Wang, Nat. Commun., 2013, 4, 1593.
- (a) R. V. Jagadeesh, H. Junge, M.-M. Pohl, J. Radnik, A. Brückner and M. Beller, *J. Am. Chem. Soc.*, 2013, 135, 10776; (b) R. Ray, R. D. Jana, M. Bhadra, D. Maiti and G. K. Lahiri, *Chem. Eur. J.*, 2014, 20, 15618.
- 4 (a) J. R. Long and O. M. Yaghi, *Chem. Soc. Rev.*, 2009, 38, 1213; (b) H.-C. Zhou and S. Kitagawa, *Chem. Soc. Rev.*, 2014, 43, 5415.
- (a) J. Liu, P. K. Thallapally, B. P. McGrail, D. R. Brown and J. Liu, *Chem. Soc. Rev.*, 2012, 41, 2308; (b) M. P. Suh, H. J. Park, T. K. Prasad and D.-W. Lim, *Chem. Rev.*, 2012, 112, 782; (c) P. Nugent, S. Ma, M. Eddaoudi, M. J. Zaworotko, et al. *Nature*, 2013, 495, 80; (d) Y. He, W. Zhou, G. Qian and B. Chen, *Chem. Soc. Rev.*, 2014, 43, 5657; (e) Z. Hu, K. Zhang, M. Zhang, Z. Guo, J. Jiang and D. Zhao, *ChemSusChem*, 2014, 7, 2791; (f) F. Wang, H. Fu, Y. Kang and J. Zhang, *Chem. Commun.*, 2014, 50, 12065.
- 6 (a) D. Farrusseng, S. Aguado and C. Pinel, Angew. Chem. Int. Ed., 2009, 48, 7502; (b) A. Corma, H. García and F. X. Llabrés i Xamena, Chem. Rev., 2010, 110, 4606; (c) H.-L. Jiang and Q. Xu, Chem. Commun., 2011, 47, 3351; (d) J. Gascon, A. Corma, F. Kapteijn and F. X. Llabrés i Xamena, ACS Catal., 2014, 4, 361; (e) T. Zhang and W. Lin, Chem. Soc. Rev., 2014, 43, 5982; (f) J. Liu, L. Chen, H. Cui, J. Zhang, L. Zhang and C.-Y. Su, Chem. Soc. Rev., 2014, 43, 6011.
- (a) B. Chen, S. Xiang and G. Qian, Acc. Chem. Res., 2010, 43, 1115;
 (b) Y. Takashima, V. Martinez, S. Furukawa, M. Kondo, S.

- Shimomura, H. Uehara, M. Nakahama, K. Sugimoto and S. Kitagawa, *Nat. Commun.*, 2011, **2**, 168; (c) L. E. Kreno, K. Leong, O. K. Farha, M. Allendorf, R. P. Van Duyne and J. T. Hupp, *Chem. Rev.*, 2012, **112**, 1105; (d) R.-B. Lin, F. Li, S.-Y. Liu, X.-L. Qi, J.-P. Zhang and X.-M. Chen, *Angew. Chem. Int. Ed.*, 2013, **52**, 13429; (e) Z. Hu, B. J. Deibert and J. Li, *Chem. Soc. Rev.*, 2014, **43**, 5815.
- (a) Z. Wang and S. M. Cohen, *Chem. Soc. Rev.*, 2009, 38, 1315; (b)
 J. An, S. J. Geib and N. L. Rosi, *J. Am. Chem. Soc.*, 2009, 131, 8376;
 (c) P. Horcajada, R. Gref, T. Baati, P. K. Allan, G. Maurin, P. Couvreur, G. Férey, R. E. Morris and C. Serre, *Chem. Rev.*, 2012, 112, 1232; (d) A. Mallick, B. Garai, D. D. Díaz and R. Banerjee, *Angew. Chem. Int. Ed.*, 2013, 52, 13755; (e) H. Kitagawa, *Nat. Chem.*, 2009, 1, 689.
- (a) H.-L. Jiang, B. Liu, Y.-Q. Lan, K. Kuratani, T. Akita, H. Shioyama, F. Zong and Q. Xu, J. Am. Chem. Soc., 2011, 133, 11854;
 (b) B. Liu, X. Zhang, H. Shioyama, T. Mukai, T.Sakai, Q. Xu, J. Power Sources, 2010, 195, 857;
 (c) W. Cho, S. Park and M. Oh, Chem. Commun., 2011, 47, 4138;
 (d) X. Xu, R. Cao, S. Jeong and J. Cho, Nano Lett., 2012, 12, 4988;
 (e) M. Y. Masoomi and A. Morsali, Coord. Chem. Rev., 2012, 256, 2921;
 (f) N. L. Torad, M. Hu, S. Ishihara, H. Sukegawa, A. Belik, M. Imura, K. Ariga, Y. Sakka and Y. Yamauchi, Small, 2014, 10, 2096;
 (g) Y. Lü, W. Zhan, Y. He, Y. Wang, X. Kong, Q. Kuang, Z. Xie and L. Zheng. ACS Appl. Mater. Interfaces, 2014, 6, 4186;
 (h) T. K. Kim, K. J. Lee, J. Y. Cheon, J. H. Lee, S. H. Joo and H. R. Moon, J. Am. Chem. Soc., 2013, 135, 8940;
 (i) J.-K. Sun and Q. Xu, Energy Environ. Sci., 2014, 7, 2071;
 (j) H. Jin, J. Wang, D. Su, Z. Wei, Z. Pang and Y Wang, J. Am. Chem. Soc., 2015, 137, 2688.
- (a) S. Ma, G. A. Goenaga, A. V. Call and D. Liu, *Chem. Eur. J.*, 2011, 17, 2063; (b) P. Zhang, F. Sun, Z. Xiang, Z. Shen, J. Yun and D. Cao, *Energy Environ. Sci.*, 2014, 7, 442; (c) P. Su, H. Xiao, J. Zhao, Y. Yao, Z. Shao, C. Li and Q. Yang, *Chem. Sci.*, 2013, 4, 2941; (d) W. Zhang, Z.-Y. Wu, H.-L. Jiang and S.-H. Yu, *J. Am. Chem. Soc.*, 2014, 136, 14385; (e) S. Zhao, H. Yin, L. Du, L. He, K. Zhao, L. Chang, G. Yin, H. Zhao, S. Liu and Z. Tang, *ACS Nano*, 2014, 8, 12660.
- 11 (a) C. Bai, X. Yao and Y. Li, ACS Catal., 2015, 5, 884; (b) G. Yu, J. Sun, F. Muhammad, P. Wang and G. Zhu, RSC Adv., 2014, 4, 38804.
- 12 (a) R. Banerjee, A. Phan, B. Wang, C. Knobler, H. Furukawa, M. O'Keeffe and O. M. Yaghi, *Science*, 2008, 319, 939; (b) J. Qian, F. Sun and L. Qin, *Mater. Lett.*, 2012, 82, 220.
- 13 (a) M. C. Biesinger, B. P. Payne, A. P. Grosvenor, L. W. M. Lau, A. R. Gerson and R. St.C. Smart, *Appl. Surf. Sci.*, 2011, **257**, 2717; (b) J. Zhu, K. Kailasam, A. Fischer and A. Thomas, *ACS Catal.*, 2011, **1**, 342
- 14 S. Chen, J. Bi, Y. Zhao, L. Yang, C. Zhang, Y. Ma, Q. Wu, X. Wang and Z. Hu, Adv. Mater., 2012, 24, 5593.
- 15 C. Tang, C. Wang and S.-H. Chien, *Thermochim. Acta*, 2008, 473, 68
- 16 (a) P. Haide and A. Baiker, J. Catal., 2007, 248, 175; (b) F.-Z. Su, Y.-M. Liu, L.-C. Wang, Y. Cao, H.-Y. He and K.-N. Fan Angew. Chem. Int. Ed., 2008, 47, 334.