
Accepted Manuscript



This is an *Accepted Manuscript*, which has been through the Royal Society of Chemistry peer review process and has been accepted for publication.

Accepted Manuscripts are published online shortly after acceptance, before technical editing, formatting and proof reading. Using this free service, authors can make their results available to the community, in citable form, before we publish the edited article. We will replace this Accepted Manuscript with the edited and formatted Advance Article as soon as it is available.

You can find more information about *Accepted Manuscripts* in the **Information for Authors**.

Please note that technical editing may introduce minor changes to the text and/or graphics, which may alter content. The journal's standard <u>Terms & Conditions</u> and the <u>Ethical guidelines</u> still apply. In no event shall the Royal Society of Chemistry be held responsible for any errors or omissions in this *Accepted Manuscript* or any consequences arising from the use of any information it contains.



www.rsc.org/softmatter

How soft repulsion enhances the depletion mechanism

Lorenzo Rovigatti,^{1,2} Nicoletta Gnan,³ Alberto Parola,⁴ and Emanuela Zaccarelli^{3,2}

¹Faculty of Physics, University of Vienna, Boltzmanngasse 5, A-1090 Vienna, Austria
²Dipartimento di Fisica, Sapienza Università di Roma, Piazzale A. Moro 2, 00185 Roma, Italy
³CNR-ISC, Uos Sapienza, Piazzale A. Moro 2, 00185 Roma, Italy
⁴Dipartimento di Scienza e Alta Tecnologia, Università dell'Insubria, Via Valleggio 11, 22100 Como, Italy

Abstract

We investigate binary mixtures of large colloids interacting through soft potentials with small, ideal depletants. We show that softness has a dramatic effect on the resulting colloid-colloid effective potential when the depletant-to-colloid size ratio q is small, with significant consequences on the colloidal phase behaviour. We also provide an exact relation that allows us to obtain the effective pair potential for *any* type of colloid-depletant interactions in the case of ideal depletants, without having to rely on complicated and expensive full-mixture simulations. We also show that soft repulsion among depletants further enhances the tendency of colloids to aggregate. Our theoretical and numerical results demonstrate that — in the limit of small q — soft mixtures cannot be mapped onto hard systems and hence soft depletion is not a mere extension of the widely used Asakura-Oosawa potential.

Colloidal particles can be considered as super-atoms [1], moving in a background fluid, and are usually described in terms of effective interactions [2]. The latter are not fixed by chemistry but can be tuned almost arbitrarily by a careful design of the suspension [3], making soft matter systems display states and phases that have no counterpart in atomic and molecular systems [4–9]. As an example, the polymeric nature [10–12] of some colloidal systems allows for a fine tuning of their molecular architecture as well as their softness. Indeed, while hard-sphere (HS) colloids such as PMMA particles have become a favourite model system to study phase transitions and dynamics [13], more recently soft colloids have gained increasing attention. Among these, microgel PNIPAM particles have emerged as a prototype for soft repulsive colloids [14–16]. While a consensus has not been reached yet about microgel effective interactions, comparisons with experiments have shown that they can be described by soft potentials [17–20].

In addition to the possibility of changing the nature of colloidal particles themselves, a well-established way to tune colloidal interactions is to add a co-solute to the suspension, often in the form of non-adsorbing polymers [21] or surfactants [22]. The resulting depletion forces, controlled by the size and the concentration of the additives (also called depletants), give rise to an effective colloid-colloid attraction. Depletion interactions have been known for about sixty years since the pioneering works of Asakura and Oosawa (AO) [23] and Vrij [24]. In the case of a mixture of HS colloids and ideal polymers, with polymer-colloid HS interactions, the effective colloid-colloid potential can be derived analytically. This AO formulation has become the reference model system for depletion interactions [2] and its use is widespread [25-30]. For small depletant-to-colloid size ratio q the most unusual features of colloidal behaviour arise. Among these, we mention the metastability of the gas-liquid spinodal [4], which enhances nucleation [31] and gelation [27], and the appearance of two different glasses separated by a reentrant liquid at packing fractions larger than a simple HS glass [32]. On top of this, depletion plays an important role also in biological systems, from the folding of single biopolymers [33–35] to systems where macromolecular crowding can significantly impact both structure and kinetics [33, 36–38].

In the last decade, considerable efforts have been devoted to the study of non-ideal colloid-polymer mixtures, building on the simple AO model with the aim of improving the description of polymer-polymer and polymer-colloid interactions. Obtaining reliable effective potentials under these conditions requires sophisticated theoretical and numerical

calculations [39–45]. Recent work has also been devoted to the effects induced by interactions between depletant molecules, such as the investigation of the phase behaviour of non-ideal mixtures of hard spheres with very short-range Yukawa tails [46] and a few studies on the effect of attractive interactions on depletion forces [47–49]. Moreover, when colloiddepletants interactions are not hard, as in all these systems, it has been shown that the depletion mechanism, which in the AO model is controlled solely by entropy, can become dominated by enthalpy [38, 50, 51].

Even though a qualitative difference between the AO model and depletion effects in nonhard systems has already been noted [38, 42, 46, 52], the generalisation of the AO mixture to the case of soft colloid-depletant interactions has not been thoroughly tested, except for the work of Zausch and coworkers [43], who have shown that for q = 0.8 the system can be assimilated to a HS mixture with an effective particle diameter. In this work we take a step forward and investigate the effects of softness in colloid-depletant interactions. Treating the depletant molecules as ideal, we show that even a small amount of softness produces a dramatic effect on the resulting depletion attraction at small q-values. By focusing on representative model systems for soft potentials, such as inverse power-law and hertzian potential, we calculate numerically and theoretically the effective interaction between soft colloids immersed in ideal depletants, in the case of colloid-depletant soft repulsion. We find that the resulting depletion attraction is strongly enhanced with respect to the AO case both in range and in depth, a feature that is generic for any kind of soft interaction. By comparing soft depletion with the corresponding AO case in terms of second virial coefficients, we show that, unlike one-component systems [53, 54], soft mixtures cannot be mapped onto hard ones. These results hold true also when interactions between depletant particles in the form of soft repulsion are considered. Our results have, thus, profound consequences on the phase behaviour of depletion-interacting soft colloids, which have not been really appreciated so far, except for few sporadic studies [42, 45].

Soft Matter Accepted Manuscript

I. METHODS

A. Theory

Without loss of generality, the solvent-mediated effective pair potential can be formally expressed in terms of grand canonical averages in a pure depletant reservoir at fixed temperature T, volume \mathcal{V} and activity z_d [55]. In the special case of *ideal* depletants (but arbitrary colloid-depletant interaction), this expression can be written in closed form as

$$\beta V_{\text{depl}}(R) = \rho_d \int d\mathbf{r} \left[1 - e^{-\beta v_{cd}(r)} \right] \left[e^{-\beta v_{cd}(|\mathbf{R} - \mathbf{r}|)} - 1 \right] \tag{1}$$

where ρ_d is the reservoir depletant number density, $v_{cd}(r)$ is the colloid-depletant potential, $\beta = 1/k_B T$ and k_B is the Boltzmann constant. Equation 1 reduces to the well-known AO potential between two colloids whose centres are at distance R when v_{cd} is a pure hard-core interaction. By use of the convolution theorem in Eq. (1), V_{depl} can be easily evaluated numerically by Fourier transform and added to the direct colloid-colloid interaction V_{cc} , to yield the total colloid-colloid potential $V_{tot} = V_{cc} + V_{depl}$.

As representative models of soft spheres, we focus on interactions (both for colloid-colloid and for colloid-depletant) given by (i) an inverse power-law potential with exponent n, $V_n(r) = \epsilon (\sigma_\mu/r)^n$, where $\epsilon = 1$ is the energy strength in units of $k_B T$ and (ii) a hertzian potential, $V_{HZ} = \lambda (1 - r/\sigma_\mu)^{5/2} \Theta(\sigma - r)$, where Θ is the Heaviside step function and $\lambda =$ $500k_B T$ is the strength of the interaction (fixed by recent comparison with experiments[14]). Here the subscript μ refers to the three length-scales of the problem σ_c , σ_d and σ_{cd} , where $\sigma_{cd} = \frac{\sigma_c + \sigma_d}{2}$. A key role is played by the depletant-to-colloid size ratio, formally defined as $q = \sigma_d/\sigma_c$. As shown in the Appendix, for a steep power-law colloid-depletant interaction $(n \gg 1)$, the resulting effective interaction between two colloids can be approximated as

$$\beta V_{\text{depl},n}(R) \approx -\frac{2\pi\rho_d}{R} \begin{cases} Q_1 & \text{for } R < 2\sigma_{cd} \\ Q_2 e^{-\alpha R} & \text{for } R > 2\sigma_{cd} \end{cases}$$
(2)

where $\alpha = \frac{n}{\sigma_{cd}}$ and Q_i are fourth degree polynomials in $R - 2\sigma_{cd}$. This analytical result shows that an approximately exponential tail, absent in the celebrated AO expression, is generated by the softness of the direct interaction.

B. Soft-to-hard mapping

In order to compare V_{depl} with the AO expression for hard colloid-depletant interactions, it is convenient to first map the colloid-colloid interaction into an effective hard-sphere potential. As usual, we define an effective colloidal hard-core diameter $\sigma_{eff}^c = h\sigma_c$ by imposing the equality of second virial coefficients [53, 54]. Such an equivalence is known to faithfully reproduce the properties of the pure colloidal particle suspension at low density. We now ask whether an analogous mapping can be carried out for the colloid-depletant interaction, thereby reducing the system to the well studied AO model.

The second virial coefficient

$$B_2(V) = -2\pi \int_0^\infty [\exp(-\beta V(r)) - 1] r^2 dr$$

allows to compare different potentials V by means of a single parameter, which provides a measure of the two-body potential strength. It normally depends on temperature or, in the case of depletion interactions, on depletant density. It is now well established, thanks to the work of Noro and Frenkel [56], that the thermodynamic and static properties of a wide class of different potentials, including a hard-core repulsion plus a short-range attraction, are identical when different systems are compared at the same normalized second virial coefficient $B_2^*(V) = B_2/B_2^{HS}(\sigma)$, where $B_2^{HS}(\sigma) = 2\pi\sigma^3/3$ and σ the HS diameter. Thus, we map the soft repulsion onto the HS system through the definition of an effective hard sphere diameter σ_{eff} such that

$$B_2(V) = B_2^{HS}(\sigma_{\text{eff}}).$$

The use of this formula yields $\sigma_{\text{eff}} = h\sigma$, where h = 1.01818 for V_{36} and h = 0.9272 for V_{HZ} with $\lambda = 500k_BT$. In order to avoid the introduction of too many length scales, we adopt throughout the manuscript the convention that, $\sigma_c, \sigma_d, \sigma_{cd}$ identify the characteristic lengths defining the soft particles. These are indeed the quantities directly accessible experimentally, e.g. for hertzian particles they correspond to the experimentally determined diameters (by means, for example, of dynamic light scattering [19]). When we compare to the AO case we then use the corresponding rescaled effective diameters, multiplying them by the factor h, which is potential-dependent. In the case of hard particles (and thus for the AO case) h = 1, by definition. Note that mapping V_{cc} onto an effective hard-core potential requires a rescaling of σ_c , while to map the depletant density or the AO range we need to rescale σ_d .

C. Simulations

To evaluate effective potentials we perform parallel runs of Monte Carlo (MC) simulations in the canonical ensemble of two large colloids of diameter σ_c in solution with small particles of size σ_d . We use umbrella sampling to constrain the distance between the two colloids [57]: in each run, the two large particles can explore only a limited range Δ_i of reciprocal distances, and the probability $P(x, \Delta_i)$ to find the colloids at a given surface-to-surface distance xwithin such interval is computed. Since different runs are allowed to have a small overlap in the probed Δ_i , we obtain the total P(x) by merging together all the $P(x, \Delta_i)$ by means of a least-squares-based algorithm. Finally, we extract the effective potential from the relation $\beta V_{depl} = -\ln(P(x)) + C$, where C is a constant that is set by imposing $V_{depl}(\infty) = 0$. We explore different cases in which the colloids interact between them and with the co-solute particles with different interaction potentials.

To test the validity of the calculated effective two-body potentials, we also perform MC simulations of a monodisperse system of colloids interacting with V_{tot} (thereby neglecting many body interactions) and compare them with the corresponding full binary mixture. Due to the large number of depletant particles, especially at the small *q*-values studied here, we use brownian dynamics on GPUs to simulate the full mixture.

For the one-component system we simulate $N_c = 10000$ colloids at a density $\rho \sigma_c^3 h^3 = 0.1$, interacting through $V_{\text{tot}} = V_{36} + V_{\text{depl}}$, with V_{depl} obtained from Eq. 1. For comparison, we also simulate the same system interacting with the AO potential given by

$$\beta V_{AO}(r) = -\rho_d \frac{4\pi}{3} \sigma_{cd}^3 h^3 \left[1 - \frac{3}{4} \frac{r}{h\sigma_{cd}} + \frac{1}{16} \left(\frac{r}{h\sigma_{cd}} \right)^3 \right]$$
(3)

in the range $h\sigma_c < r \leq 2h\sigma_{cd}$ and 0 for $r > 2h\sigma_{cd}$. We perform both one-component simulations at $\rho_d \sigma_d^3 h^3 = 0.27$. We recall that ρ_d is the depletant number density of a reservoir at fixed temperature T, volume \mathcal{V} and activity z_d .

In the full mixture case, the system is in thermal equilibrium with the depletant reservoir, and thus the two share the same activity z_d . However, the presence of the colloids makes it so that the resulting depletant density of the system is not ρ_d but $\rho_d^r = \alpha \rho_d$, where the factor $\alpha = \alpha(q, \rho_c)$ depends solely on the size ratio q and the colloid density ρ_c . We compute α by means of the free-volume theory [58], obtaining the value $\alpha = 0.93$. We confirm this value by explicitly computing the excess chemical potential μ_{ex} of the full mixture with the Widom

insertion method, since $\alpha = \exp(-\mu_{\rm ex}/k_BT)$. Therefore, we simulate a system composed by $N_c = 100$ colloids and $N_d = 250000$ depletants with size ratio q = 0.1. The colloid number density is $\rho \sigma_c^3 h^3 = 0.1$ and the depletant number density is $\rho_d^r \sigma_d^3 h^3 = \alpha \rho_d \sigma_d^3 h^3 = 0.25$.

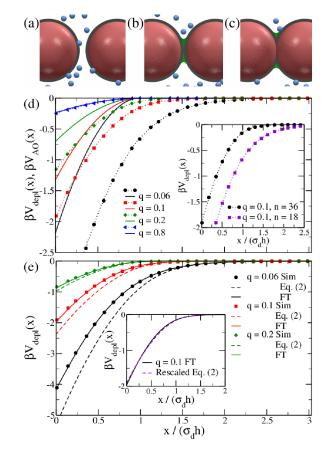


FIG. 1: (a)-(c): Cartoon of the system. (a) When two colloids (in red) are far apart, depletants (in blue) do not induce any interaction. (b) In the case of hard interactions, if the depletion layers (in black) do not overlap, the resulting effective interaction is null. In the case of soft interactions there is still a depletion area (in green) inducing a non-zero effective attraction. (c) Depletion is enhanced even when the two colloids are very close. (d): Numerical data for V_{depl} between two large colloids interacting via V_{36} both between themselves and with the depletants, as a function of the surface-to-surface colloid distance x and for various values of the size ratio q (dashed lines with points). Full lines show the AO interaction. Inset: Numerical data for q = 0.1 at two different values of n. (e): q-dependence of V_{depl} for n = 36 calculated with Eq. 1 (full lines), Eq. 2 (dashed lines) and numerical data (points). Inset: V_{depl} from Eq. 2 rescaled onto the exact one of Eq. 1 using the ratio between contact energies.

Soft Matter Accepted Manuscript

II. RESULTS

A. Effective potentials from soft depletion

Fig. 1(d) reports V_{depl} between two soft colloids for several values of q and fixed depletant density $\rho_d \sigma_d^3 h^3 = 0.158$. The two colloids interact through V_n , both between themselves and with the depletants. The latter behave as ideal among themselves. As clearly shown, particularly for small q, the potential is much more attractive than its AO counterpart. Not only the contact energy decreases, e.g. by more than 30% in the case q = 0.1, but, most importantly, it develops a long-distance contribution which grows dramatically upon decreasing q. Indeed, while for an AO mixture the range of the interaction is exactly $\sigma_d = q\sigma_c$, the corresponding soft version has as exponential tail with a range roughly twice as large in the low-q limit. The AO behaviour is recovered only at large q [43]. Finally, decreasing n leads to an even larger discrepancy with AO (inset).

To provide a physical interpretation of these findings, we refer to the cartoons shown in Fig. 1(a)-(c). Within the standard AO picture, small particles are excluded from the large particles volume plus the volume of a corona of size $\sigma_d/2$ around them. When the surfaceto-surface distance x between large particles is smaller than σ_d (and up to contact), the two coronas overlap, giving rise to a larger available volume for the small particles. In the case of soft interactions particles can (i) partially interpenetrate paying a small energy penalty and (ii) feel a residual repulsion from a colloid even when the latter is relatively distant, due to the potential tail. It is precisely this tail that causes the effect of increasing the effective attraction among larger soft spheres. Indeed, when large particles are found at $x = h\sigma_d$ as in Fig. 1(b), the depletants that are in the region between the two colloids feel roughly twice the long-tail soft repulsion than those closer to one colloid only. As a result, depletants prefer to stay outside the region between the two colloids, thus producing a residual imbalance in the osmotic pressure that generates an attractive force even when colloids are located at a relative distance $x > h\sigma_d$. The range and strength of the tail are controlled by the functional form of the potential, making this effect more pronounced for softer particles, while naturally recovering AO for hard particles, i.e. for $n \to \infty$ (see Appendix). Since this enhanced depletion depends entirely on the behaviour of the soft tail of the interaction potential, it is expected to be generic for any soft system. In addition, this effect is important

only for small q-values, because the range of the tail must effectively compete with the range of the effective potential. Thus, for larger q the potential is typically negligible even at a surface-to-surface distance σ_d , so that one still recovers the AO behaviour even for small n. This explains the findings of Zausch *et al* [43], who showed the equivalence between a soft and the AO mixture for q = 0.8. For small q values, on the other hand, our results show that a mapping between AO and soft depletion is not possible. We believe that this large effect of softness on the interaction potential between colloids could be experimentally observed through different experimental approaches. For instance, a direct way to obtain the potential mean-force can be achieved through the use of holographic microscopy [59], which allows to compute the histogram of distances (or, equivalently, the radial distribution function), of a diluted colloidal system in the presence of soft depletants. Also, a possible way to establish the effective depletion potential is by using confocal microscopy even in more dense colloidal systems, to compare the measured radial distribution function with theoretical/numerical predictions [19].

We now show that Eq. 1 quantitatively describes the numerical results. The comparison between the theoretical and simulation data is reported in Fig. 1(e), showing that the two sets fall on top of each other. In addition, we also plot the predictions obtained by the asymptotic formula in Eq. 2, which applies to the case of inverse power-law pair potentials. Despite a systematic overestimation of the contact energy, the description of the data is qualitatively correct. Moreover, scaling the predictions to the contact energy of the exact results provides a very good agreement (inset of Fig. 1(e)), thus proving that soft depletion in this case has a ~ $\exp(-n x/\sigma_{cd})$ tail for $x/\sigma_d > 1$ which is essentially controlled by n(and to a smaller extent by q). Therefore, this contribution is always present for finite n, and one can never recover the AO result, e.g. by a simple rescaling of ρ_d .

B. Consequences on colloidal phase behaviour

As we mentioned before, potentials of different shape behave in an identical way when compared using B_2^* as a control parameter [56]. Indeed, it was shown that such systems exhibit a gas-liquid phase separation at $B_2^* \sim -1.2$ [22, 27, 56, 60–63].

We calculate B_2^* for the total potential among colloids, $V_{\text{tot}} = V_n + V_{\text{depl}}$, for different q values as a function of ρ_d . The results, reported in Fig. 2, clearly show the dramatic

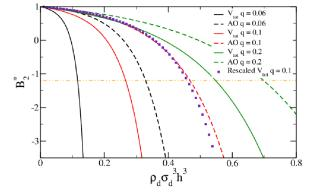


FIG. 2: Normalized second virial coefficient B_2^* as a function of $\rho_d \sigma_d^3 h^3$ for $V_{\text{tot}} = V_{36} + V_{\text{depl}}$ (full lines) and for the AO case (dashed lines). The dashed-dotted horizontal line indicates where colloids should phase separate according to the extended law of corresponding states. Filled squares are data for V_{tot} at q = 0.1 as a function of the depletant density, rescaled by a factor ≈ 1.72 that best fits the AO case, to highlight the different ρ_d dependence between the two. For n = 36, h = 1.01818[54].

consequences of softness, which leads to a significant decrease of the critical ρ_d with respect to the AO case. For small q, this decrease is of the order of a factor 2. Only for large n the AO behaviour is recovered (see Appendix). However, for small and intermediate n, a simple rescaling of the density or of the size ratio is not sufficient to reproduce the AO behaviour in the whole ρ_d range. Indeed, leaving ρ_d as a free parameter is not sufficient to rescale the soft and AO curves on top of each other, as shown by the purple squares in Fig. 2. A perfect curve collapse is unattainable even for different soft potential, i.e. inverse power law interactions with distinct n exhibit different $B_2^* \rho_d$ -dependences owning to the peculiar functional forms of the resulting V_{tot} .

The knowledge of the ρ_d -dependence of B_2^* becomes crucial in order to simulate the full mixture, a practice that is becoming more and more common thanks to the increasing usage of GPU computing [64–67]. While the thermodynamics and structure of the depletants can be investigated *via* MC simulations by employing non-local update algorithms [68, 69], brownian dynamics simulations also allow to assess the dynamics of depletants and colloids. To this aim, we consider an effective one-component colloidal system interacting with V_{tot} and compare it with the corresponding soft binary mixture. We find perfect agreement between the two, as shown in Fig. 3(a), where the two colloidal structure factors fall on top

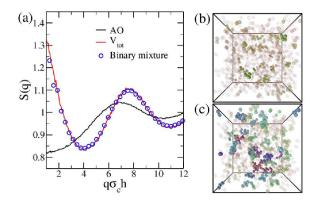


FIG. 3: (a) Static structure factor S(q) computed for a system of colloids at density $\rho_c \sigma_c^3 h^3 = 0.1$, interacting via AO (black) and V_{tot} (red) with n = 36 at $\rho_d \sigma_d^3 h^3 = 0.27$ ($B_2^* \sim -1$). The corresponding full mixture (blue) is simulated at a depletant density $\rho_d^r \sigma_d^3 h^3 = 0.25$ in order to account for the diminished free-volume fraction available to the depletants [58]. Panels (b) and (c) show snapshots of the AO (b) and soft (c) one-component systems. Particles are coloured according to the size of the cluster they are part of. Monomers and small clusters are transparent to make larger clusters stand out.

of each other. Incidentally, this comparison also shows that many-body forces are negligible and the two body effective potential given by Eq. (1) suffices for the study of the equilibrium properties of the suspension at small q. On the other hand, for the AO potential at the same $\rho_d \sigma_d^3 h^3$ the system lives at a much higher B_2^* , as also shown by the representative snapshots in Figs. 3(b)-(c).

C. Generality of the results: the case of hertzian particles

To show that the above results hold for any type of soft particles, we also consider particles interacting with a Hertzian potential V_{HZ} . Such a potential well describes the fluid structure of microgel suspensions [19]. We use V_{HZ} for both colloid-colloid and colloiddepletant interactions, while depletants are ideal among themselves. In Fig. 4 we show V_{tot} , calculated from simulations and using Eq. 1 for V_{depl} , at q = 0.1 and for various values of ρ_d . The agreement is quantitative. As in the case of V_n , we find that the range of the total resulting potential, defined as the width of the attractive part of the potential, is larger than q and grows considerably as ρ_d increases, with the attractive minimum moving to smaller

and smaller distances as particles start to interpenetrate. The inset of Fig. 4 also shows B_2^* calculated for V_{HZ} in comparison to that for V_{36} and for the AO case at the same value of q, confirming the very different nature of soft depletion with respect to the AO model.

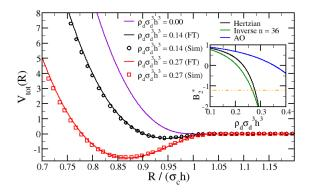


FIG. 4: V_{tot} for two hertzian particles at a center-to-center distance R immersed in a sea of ideal depletants with q = 0.1 at different depletant densities. Colloid-colloid and colloid-depletant interactions are hertzian with strength $\lambda = 500 \ k_B T$. Lines are theoretical results from Eq.1 and points are simulation data. Inset: second virial coefficient B_2^* as a function of depletant density for the hertzian mixture and comparison with the AO (blue line) and n = 36 (green line) cases at q = 0.1. For the studied V_{HZ} h = 0.9272. The horizontal line marks the phase separation threshold.

D. Effect of soft repulsion among depletants

At this point, it appears important to address the role of depletant-depletant interactions on the results presented in the previous sections. In particular, it would be desirable to get some insights as to whether soft repulsions, naturally arising between the depletant themselves, can act against the enhancement of attraction induced by softness with respect to the AO case, and thus reduce the practical importance of our results for real systems. The most used depletants are polymers, which can be modelled in a coarse-grained treatment as weakly repulsive gaussian particles [70]. Therefore, one would expect that their mutual interactions do not significantly modify our findings with respect to the ideal case. On the other hand, it is well known that, in the case of hard sphere depletants, the effective potential develops oscillations, modulated by the depletant size, causing on top of the attraction a

repulsion among colloids at certain distances[2]. One may then be inclined to think that a repulsion among depletants may weaken the total effective attraction among colloids. To investigate whether this is the case, we have performed additional simulations to calculate the effective potential in the case of two soft colloids, modelled with V_{36} , immersed in a sea of (i) polymers, interacting with a gaussian potential following Bolhuis and Louis [40], and (ii) soft particles, also interacting with V_{36} . In both cases, the cross interactions between colloids and polymers are also modelled with V_{36} and the size ratio has been fixed to q = 0.1.

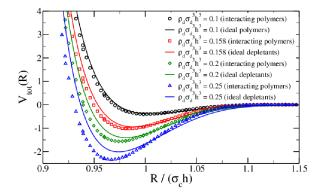


FIG. 5: V_{tot} in the presence of ideal depletants (solid lines) and interacting polymers (symbols) for different values of depletant density and for q = 0.1. The potential among polymers is fixed following Ref.[40], amounting to a Gaussian potential with amplitude $2k_BT$ and variance $0.6\sigma_p$.

Fig. 5 shows V_{tot} among colloids in solution with interacting polymers, compared to the case where depletants are ideal for different depletant density. As expected, the deviations from ideal behaviour are more evident as ρ_d increases. More specifically, the attraction reduces at large distances, but the effect appears to be compensated by a deeper minimum in the potential, which moves at shorter distances with respect to the ideal case. Such an effect is generated by the softness of the colloids, which allows for a deeper interpenetration. To quantify the effect of the polymer-polymer interaction on the colloidal phase behaviour, we numerically compute the normalised second virial coefficient for the investigated state points. This is shown in Fig. 6. We can thus conclude that, while deviations in the potential are observed also for not so high values of the depletant density, B_2^* does not change much due to the compensation between increased attraction at contact and increased repulsion at distances $R/(\sigma_c h) \sim 1 + q$.

In the case of depletants that are not as soft as polymers, more significant deviations

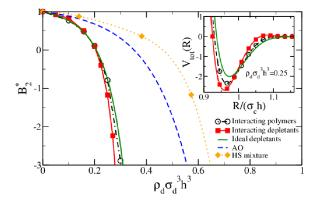


FIG. 6: B_2^* as a function of depletant density in the presence of ideal depletants (solid lines), interacting polymers (open circles) and interacting soft depletants (full squares) compared with the AO model (dashed line) and the HS mixture (full diamonds) for q = 0.1. The lines connecting symbols are guides for the eye. Regarding the HS mixture data, the data point at $\rho_d \sigma_d^3 h^3 = 0.14$ is obtained from the effective potential evaluated in Ref.[71], while the rest of the points are obtained by data in Ref.[72]. Inset: V_{tot} for the ideal, polymer-like and soft depletant cases at fixed $\rho_d \sigma_d^3 h^3 = 0.25$.

from the ideal case are observed. This is shown in the inset of Fig. 6. Here, we compare $V_{\rm tot}$ for the ideal case both with Gaussian polymers and with soft depletants interacting with V_{36} . The effects already noticed for polymers are still present, being actually amplified by a stronger depletant-depletant repulsion. Thus, a (repulsive) peak develops at large distances, while the minimum at contact becomes larger and moves to smaller distances. The resulting B_2^* , also shown in Fig. 6, tells us that the increased attraction is dominant, further lowering the second virial coefficient with respect to the ideal case. Thus, even in the presence of depletant interactions in the form of soft repulsion, we find that the AO model remains very far from what observed in soft mixtures and depletion is always enhanced by softness. However, one may argue that a system composed of small and large soft spheres (with all interactions modelled as V_{36}) should be naturally compared to a mixture of hard spheres, rather than to the AO model. To this aim we complement Fig. 6 with calculations of B_2^* for a q = 0.1 HS mixture. We find that in this case the second virial coefficient becomes negative at a much larger depletant density not only with respect to the soft mixture case, but also with respect to the AO mixture [72, 73][79]. Therefore, we conclude that the enhanced attraction seen in the systems under study comes unequivocally from the soft

nature of the colloid-polymer (and colloid-colloid) interaction.

III. CONCLUSIONS

In this work we have established that, for small depletant-to-colloid size ratio, soft depletion cannot be described by a suitable rescaling of the AO potential. Indeed, the tail of soft interactions enhances, both in depth and in range, the effective colloid-colloid attraction induced by soft depletants of small sizes. We have also provided a simple theoretical expression which allows us to evaluate the effective potential among colloids and ideal depletants of any mutual interaction. These findings hold for different models of repulsive soft particles, having consequences on the phase behaviour of colloidal systems, which is usually established by means of effective one-component potentials. When these take into account the softness of the particles, phase separation requires a much lower density of depletants with respect to the AO case. This makes it unfeasible to neglect softness when mapping the full mixture of colloids and co-solutes onto the effective one-component system. Corrections arising for non-ideal depletants do not qualitatively alter our findings, confirming the enhancement of attraction among colloids also when depletants interact among themselves with soft repulsion. Finally, we stress that our representation of "soft" spheres interacting through a n = 36 inverse power-law potential is often used as a "hard" approximation [74–76] and, most importantly, that real colloidal particles are typically at least as soft. In addition, depletion forces are not only relevant for colloidal science, but also play an important role in biological and cellular organisation, typically involving soft particles [37, 77]. Thus, our results have a broad generality and call for the need to go beyond the AO model when dealing with more realistic depletion effects due to repulsive forces.

Acknowledgments LR acknowledges support from the Austrian Research Fund (FWF) through his Lise-Meitner Fellowship M 1650-N27. NG, EZ acknowledge support from MIUR ("Futuro in Ricerca" ANISOFT/RBFR125H0M). We thank I. Coluzza, C. Likos and P. Schurtenberger for helpful discussions.

^[1] W. Poon, Science **304**, 830 (2004).

^[2] C. N. Likos, Physics Reports **348**, 267 (2001).

- [3] S. C. Glotzer and M. J. Solomon, Nat. Mat. 6, 557 (2007).
- [4] V. J. Anderson and H. N. W. Lekkerkerker, Nature 416, 811 (2002).
- [5] Q. Chen, S. C. Bae, and S. Granick, Nature 469, 381 (2011).
- [6] D. A. Lenz, R. Blaak, C. N. Likos, and B. M. Mladek, Phys. Rev. Lett. 109, 228301 (2012).
- [7] L. Rovigatti, J. M. Tavares, and F. Sciortino, Phys. Rev. Lett. 111, 168302 (2013).
- [8] S. Biffi, R. Cerbino, F. Bomboi, E. M. Paraboschi, R. Asselta, F. Sciortino, and T. Bellini, Proc. Natl. Acad. Sci. 110, 15633 (2013).
- [9] L. Rovigatti, F. Smallenburg, F. Romano, and F. Sciortino, ACS Nano 8, 3567 (2014).
- [10] C. N. Likos, H. Löwen, M. Watzlawek, B. Abbas, O. Jucknischke, J. Allgaier, and D. Richter, Phys. Rev. Lett. 80, 4450 (1998).
- [11] B. Capone, I. Coluzza, F. LoVerso, C. N. Likos, and R. Blaak, Phys. Rev. Lett. 109, 238301 (2012).
- [12] M. Kapnistos, M. Lang, D. Vlassopoulos, W. Pyckhout-Hintzen, D. Richter, D. Cho, T. Chang, and M. Rubinstein, Nat Mater 7, 997 (2008).
- [13] P. N. Pusey and W. van Megen, Nature **320**, 340 (1986).
- [14] D. Paloli, P. S. Mohanty, J. J. Crassous, E. Zaccarelli, and P. Schurtenberger, Soft Matter 9, 3000 (2013).
- [15] A. Koniger, N. Plack, W. Kohler, M. Siebenburger, and M. Ballauff, Soft Matter 9, 1418 (2013).
- [16] Z. Zhou, J. Hollingsworth, S. Hong, G. Wei, Y. Shi, X. Lu, H. Cheng, and C. C. Han, Soft Matter pp. 6286–6293 (2014).
- [17] D. M. Heyes and A. C. Branka, Soft Matter 5, 2681 (2009).
- [18] H. Senff and W. Richtering, J. Chem. Phys. 111, 1705 (1999).
- [19] P. S. Mohanty, D. Paloli, J. J. Crassous, E. Zaccarelli, and P. Schurtenberger, J. Chem. Phys. 140, 094901 (2014).
- [20] J. Riest, P. Mohanty, P. Schurtenberger, and C. N. Likos, Z. Phys. Chem. 226, 711 (2012).
- [21] W. C. K. Poon, J. S. Selfe, M. B. Robertson, S. M. Ilett, A. D. Pirie, and P. N. Pusey, J. Phys. II (Paris) 3, 1075 (1993).
- [22] S. Buzzaccaro, R. Rusconi, and R. Piazza, Phys. Rev. Lett. 99, 098301 (2007).
- [23] S. Asakura and F. Oosawa, J. Pol. Sci. 33, 183 (1958).
- [24] A. Vrij et al., Pure Appl. Chem. 48, 471 (1976).

- [25] Y. Mao, M. Cates, and H. Lekkerkerker, Physica A **222**, 10 (1995).
- [26] M. Dijkstra, R. van Roij, and R. Evans, Phys. Rev. E 59, 5744 (1999).
- [27] P. J. Lu, E. Zaccarelli, F. Ciulla, A. B. Schofield, F. Sciortino, and D. A. Weitz, Nature 453, 499 (2008).
- [28] S. Buzzaccaro, J. Colombo, A. Parola, and R. Piazza, Phys. Rev. Lett. 105, 198301 (2010).
- [29] N. Gnan, E. Zaccarelli, and F. Sciortino, Nat. Comm. 5, 3267 (2014).
- [30] K. Binder, P. Virnau, and A. Statt, J. Chem. Phys. 141, 140901 (2014).
- [31] P. R. ten Wolde and D. Frenkel, Science **277**, 1975 (1997).
- [32] K. N. Pham, A. M. Puertas, J. Bergenholtz, S. U. Egelhaaf, A. Moussad, P. N. Pusey, A. B. Schofield, M. E. Cates, M. Fuchs, and W. C. K. Poon, Science 296, 104 (2002).
- [33] A. P. Minton, Biopolymers **20**, 2093 (1981), ISSN 1097-0282.
- [34] Y. Snir and R. D. Kamien, Science **307**, 1067 (2005).
- [35] H. Hansen-Goos, R. Roth, K. Mecke, and S. Dietrich, Phys. Rev. Lett. 99, 128101 (2007).
- [36] R. J. Ellis and A. P. Minton, Biological chemistry **387**, 485 (2006).
- [37] M. Sarkar, C. Li, and G. Pielak, Biophysical Reviews 5, 187 (2013), ISSN 1867-2450.
- [38] L. Sapir and D. Harries, J. Phys. Chem. Lett. 5, 1061 (2014).
- [39] P. G. Bolhuis, A. A. Louis, and J.-P. Hansen, Phys. Rev. Lett. 89, 128302 (2002).
- [40] P. G. Bolhuis and A. A. Louis, Macromolecules **35**, 1860 (2002).
- [41] A. A. Louis, P. G. Bolhuis, E. J. Meijer, and J. P. Hansen, J. Chem. Phys. 117, 1893 (2002).
- [42] G. Cinacchi, Y. Martńez-Ratón, L. Mederos, G. Navascus, A. Tani, and E. Velasco, J. Chem. Phys. 127, 214501 (2007).
- [43] J. Zausch, P. Virnau, K. Binder, J. Horbach, and R. L. Vink, J. Chem. Phys. 130, 064906 (2009).
- [44] D. J. Ashton and N. B. Wilding, Mol. Phys. **109**, 999 (2011).
- [45] M. Majka and P. F. Góra, ArXiv e-prints (2013), 1307.5886.
- [46] P. Germain, J. G. Malherbe, and S. Amokrane, Phys. Rev. E 70, 041409 (2004).
- [47] S. Amokrane, J. Chem. Phys. 108, 7459 (1998).
- [48] J. G. Malherbe, C. Regnaut, and S. Amokrane, Phys. Rev. E 66, 061404 (2002).
- [49] G. S. Grest, Q. Wang, P. i. Veld, and D. J. Keffer, J. Chem. Phys. 134, 144902 (2011).
- [50] S. Sukenik, L. Sapir, and D. Harries, Current Opinion in Colloid & Interface Science 18, 495 (2013), ISSN 1359-0294.

Soft Matter Accepted Manuscript

- [51] Y. C. Kim and J. Mittal, Phys. Rev. Lett. **110**, 208102 (2013).
- [52] M. Camargo and C. N. Likos, Phys. Rev. Lett. 104, 078301 (2010).
- [53] H. C. Andersen, J. D. Weeks, and D. Chandler, Phys. Rev. A 4, 1597 (1971).
- [54] R. J. Wheatley, J. Phys. Chem. B **109**, 7463 (2005).
- [55] M. Dijkstra, R. van Roij, and R. Evans, Phys. Rev. E 59, 5744 (1999).
- [56] M. Noro and D. Frenkel, J. Chem. Phys. 113, 2941 (2000).
- [57] G. M. Torrie and J. P. Valleau, J. Comp. Phys. 23, 187 (1977).
- [58] H. N. W. Lekkerkerker, W. C.-K. Poon, P. N. Pusey, A. Stroobants, and P. B. Warren, Europhys. Lett. 20, 559 (1992).
- [59] J. Fung, K. E. Martin, R. W. Perry, D. M. Kaz, R. McGorty, and V. N. Manoharan, Opt. Express 19, 8051 (2011).
- [60] M. A. Miller and D. Frenkel, Phys. Rev. Lett. 90, 135702 (2003).
- [61] E. Zaccarelli, P. J. Lu, F. Ciulla, D. A. Weitz, and F. Sciortino, J. Phys.: Condens. Matter 20, 494242 (2008).
- [62] T. Gibaud, F. Cardinaux, J. Bergenholtz, A. Stradner, and P. Schurtenberger, Soft Matter 7, 857 (2011).
- [63] E. Secchi, S. Buzzaccaro, and R. Piazza, Soft Matter 10, 5296 (2014).
- [64] J. D. Owens, M. Houston, D. Luebke, S. Green, J. E. Stone, and J. C. Phillips, Proc. IEEE 96, 879 (2008).
- [65] J. Nickolls and W. J. Dally, IEEE micro **30**, 56 (2010).
- [66] P. H. Colberg and F. Höffing, Comput. Phys. Commun. **182**, 1120 (2011).
- [67] L. Rovigatti, P. Šulc, I. Z. Reguly, and F. Romano, J. Comput. Chem. (2014), ISSN 1096-987X.
- [68] J. Liu and E. Luijten, Phys. Rev. Lett. **92**, 035504 (2004).
- [69] D. J. Ashton, J. Liu, E. Luijten, and N. B. Wilding, J. Chem. Phys. 133, 194102 (2010).
- [70] A. A. Louis, P. G. A. A. Bolhuis, J.-P. Hansen, and E. J. Meijer, Phys. Rev. Lett. 85, 2522 (2000).
- [71] P. T. N. Gnan, E. Zaccarelli and F. Sciortino, Soft Matter 8, 1991 (2012).
- [72] R. Roth, R. Evans, and S. Dietrich, Phys. Rev. E 62, 5360 (2000).
- [73] R. Roth and R. Evans, Europhys. Lett.) 53, 271 (2001).
- [74] A. M. Puertas, C. D. Michele, F. Sciortino, P. Tartaglia, and E. Zaccarelli, J. Chem. Phys. 127, 144906 (2007).

- [75] A. M. Puertas, M. Fuchs, and M. E. Cates, Phys. Rev. E 67, 031406 (2003).
- [76] J. Melrose, Europhys. Lett. 19, 51 (1992).
- [77] D. Marenduzzo, K. Finan, and P. R. Cool, J. Cell. Biol. 175, 681 (2006).
- [78] B. Gotzelmann, R. Evans, and S. Dietrich, Phys. Rev. E 57, 6785 (1998).
- [79] We note that the use of the simple formula for the effective depletion potential in HS mixtures proposed by Gotzelmann *et al* [26, 78] gives results for the second virial coefficient in between the AO mixture and the ones for data from Roth and coworkers [72].

IV. APPENDIX

A. Analytical approximation

Here we derive the approximate expression, given by Eq. 2, of the effective interaction for an inverse power-law potential. We obtain an analytical form when n is large, q is small and $nq \gtrsim 1$. By use of the convolution theorem, the Fourier transform of the effective interaction reads

$$-\beta V_{\text{depl}}(k) = \rho_d \left[\int d\mathbf{r} \left(e^{-\beta v_{cd}(r)} - 1 \right) e^{i\mathbf{k}\cdot\mathbf{r}} \right]^2$$
(4)

We first note that for $|r - \sigma_{cd}| \ll \sigma_{cd}$ (i.e. $q \ll 1$)

$$v_{cd}(r) = \left(\frac{1}{1 + \frac{r - \sigma_{cd}}{\sigma_{cd}}}\right)^n \sim e^{-n\frac{r - \sigma_{cd}}{\sigma_{cd}}}$$
(5)

In the regime of interest, the Mayer function can be roughly approximated as

$$e^{-\beta v_{cd}(r)} - 1 \sim \begin{cases} -1 & \text{for } r < \sigma_{cd} \\ -\beta v_{cd}(r) & \text{for } r > \sigma_{cd} \end{cases}$$
(6)

In this limit, which becomes exact for $n \to \infty$, the Fourier transforms can be evaluated analytically and the effective potential is given by Eq. (2) with

$$Q_1 = A + Bx + Cx^2 + \frac{\sigma_{cd}}{3}x^3 + \frac{x^4}{24}$$
(7)

$$Q_2 = A + B' x + C' x^2 + \frac{x^3}{6\alpha}$$
(8)

Soft Matter Accepted Manuscript

Soft Matter

$$A = \frac{3}{\alpha^2} \sigma_{cd}^2 + \frac{4}{\alpha^3} \sigma_{cd} - \frac{5}{\alpha^4}$$
(9)

$$B = \frac{4}{\alpha^3} - \frac{2}{\alpha} \sigma_{cd}^2 \tag{10}$$

$$C = \frac{\sigma_{cd}^2}{2} - \frac{\sigma_{cd}}{\alpha} - \frac{1}{\alpha^2}$$
(11)

$$B' = \frac{\sigma_{cd}^2}{\alpha} + \frac{4}{\alpha^2} \sigma_{cd} - \frac{1}{\alpha^3}$$
(12)

$$C' = \frac{\sigma_{cd}}{\alpha} + \frac{1}{2\alpha^2} \tag{13}$$

This effective interaction tends to the Asakura-Oosawa form in the limit $n \to \infty$.

B. Inverse-power-law V_{tot} as a function of q and as $n \to \infty$

Here we show how the AO limit is recovered as $n \to \infty$. Fig. 7 shows the q-dependence (top) and n-dependence (bottom) of $V_{\text{tot}}(r) = V_n(r) + V_{\text{depl}}(r)$. Fig. 8 reports the ndependence of the normalised second virial coefficient B_2^* as a function of the depletant density ρ_d . The AO limit can be strictly recovered only for $n \to \infty$. For small n, at large q, the AO behaviour is also recovered (except for the soft core) and the range of V_{tot} and V_{AO} become the same, so that the two can be mapped onto each other[43]. However, in this limit, a one-component picture becomes questionable and many-body forces become important.

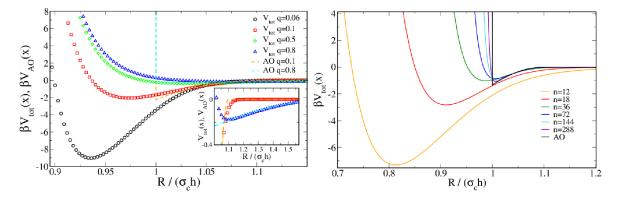


FIG. 7: $V_{\text{tot}} = V_n + V_{\text{depl}}$ for a mixture of soft colloids and depletants for $\rho_d \sigma_d^3 h^3 = 0.158$ and for (top) different values of q and n = 36. In the inset a zoom of the data is provided to see that at large q, the AO behaviour is recovered; (bottom) q = 0.1 and different values of n. Here, as $n \to \infty$, $V_{\text{tot}} \to V_{HS} + V_{AO}$ (black line). The dependence of h on n is described in Ref.[54].

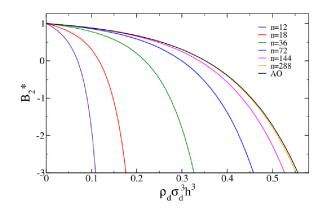


FIG. 8: B_2^* for different *n* for V_{tot} (small and large particles behaving as inverse power-law pair potentials) and V_{AO} as a function of depletant density and q = 0.1.