### Accepted Manuscript



This is an *Accepted Manuscript*, which has been through the Royal Society of Chemistry peer review process and has been accepted for publication.

Accepted Manuscripts are published online shortly after acceptance, before technical editing, formatting and proof reading. Using this free service, authors can make their results available to the community, in citable form, before we publish the edited article. We will replace this Accepted Manuscript with the edited and formatted Advance Article as soon as it is available.

You can find more information about *Accepted Manuscripts* in the **Information for Authors**.

Please note that technical editing may introduce minor changes to the text and/or graphics, which may alter content. The journal's standard <u>Terms & Conditions</u> and the <u>Ethical guidelines</u> still apply. In no event shall the Royal Society of Chemistry be held responsible for any errors or omissions in this *Accepted Manuscript* or any consequences arising from the use of any information it contains.



www.rsc.org/chemicalscience

## Asymmetric Lewis Acid Catalysis Directed by Octahedral Rhodium Centrochirality

Chuanyong Wang,<sup>a§</sup> Liang-An Chen,<sup>b§</sup> Haohua Huo,<sup>a</sup> Xiaodong Shen,<sup>a</sup> Klaus Harms,<sup>a</sup> Lei Gong<sup>b</sup> and Eric Meggers<sup>\*ab</sup>

<sup>a</sup> Fachbereich Chemie, Philipps-Universität Marburg, Hans-Meerwein-Straße, 35043 Marburg, Germany. E-mail: meggers@chemie.uni-marburg.de

<sup>b</sup> Department of Chemical Biology and Key Laboratory for Chemical Biology of Fujian Province, College of Chemistry and Chemical Engineering, Xiamen University, Xiamen 361005, People's Republic of China

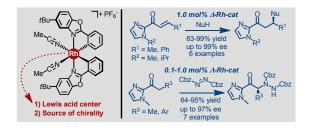
\* Electronic supplementary information (ESI) available: Experimental details and analytical data, including chiral HPLC traces and X-ray crystallographic data. See DOI: 10.1039/c000000x/

<sup>§</sup> Both authors contributed equally.

#### Abstract:

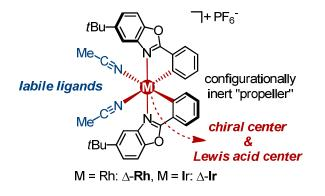
A rhodium-based asymmetric catalyst is introduced which derives its optical activity from octahedral centrochirality. Besides providing the exclusive source of chirality, the rhodium center serves as a Lewis acid by activating 2-acyl imidazoles through two point binding and enabling a very effective asymmetric induction mediated by the propeller-like  $C_2$ -symmetrical ligand sphere. Applications to asymmetric Michael additions (electrophile activation) as well as asymmetric  $\alpha$ -aminations (nucleophile activation) are disclosed, for which the rhodium catalyst is found to be overall superior to its iridium congener. Due to its straightforward proline-mediated synthesis, high catalytic activity (catalyst loadings down to 0.1 mol%), and tolerance towards moisture and air, this novel class of chiral-at-rhodium catalysts will likely to become of widespread use as chiral Lewis acid catalysts for a large variety of asymmetric transformations.

#### **Graphical Abstract:**



Lewis acids are capable of activating a large variety of carbon-heteroatom and carbon-carbon bond forming reactions and chiral Lewis acids have therefore become indispensable tools for asymmetric catalysis.<sup>1</sup> Their canonical design consists of a central metal ion coordinated to chiral organic ligands so that one-point or two-point binding of a substrate to the Lewis acidic metal ion activates the substrate towards nucleophilic or electrophilic attack by a co-substrate or reagent and at the same time provides the mode of asymmetric induction by transfering chirality from the organic ligands to the product, typically through shielding one face of a prochiral center. However, such chiral Lewis acids, although proven extremely useful and often prepared in a straightforward fashion by *in situ* combining a chiral ligand with an inorganic salt, have some intrinsic limitations resulting from possible background reactions of the non-coordinated metal salt combined with the phenomenon of ligand decelerated catalysis.<sup>2</sup>

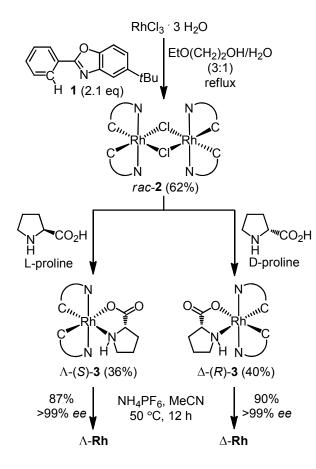
Recently, we introduced a chiral-at-metal iridium(III) complex as novel type of chiral Lewis acid in which the octahedral iridium center is irreversibly cyclometalated by two achiral bidentate ligands in a propeller type fashion and thereby provides the sole source of chirality ( $\Delta$ -**Ir** in Figure 1).<sup>3,4</sup> We here now wish to report for the first time that rhodium can also serve as the combined source of centrochirality and Lewis acidity in substitutionally labile octahedral metal complexes. Unexpectedly, despite the well established significantly higher coordinative lability of rhodium(III) over iridium(III), the substitutionally labile, reactive rhodium catalyst retains its absolute and relative configuration in solution over many days without any signs of isomerisation. Importantly, for most of the investigated transformations, the rhodium catalyst is superior to its isostructural iridium congener, which can at least in parts be attributed to the faster ligand exchange kinetic of the rhodium complex, permitting higher turnover frequencies and turnover numbers.



**Figure 1.** Substitutionally labile yet configurationally stable chiral-at-metal Rh<sup>III</sup> (this study) and Ir<sup>III</sup> (previous work) Lewis acid catalyst congeners.

We started our study by developing a synthesis of the complex  $\Delta$ -**Rh**, the lighter congener of  $\Delta$ -Ir, in which rhodium(III) is cyclometalated in a propeller-like  $C_2$ -symmetrical fashion by two tertbutyl-2-phenylbenzoxazoles in addition to two labile acetonitrile ligands. Despite all ligands being achiral, metal-centered chirality leads to a  $\Delta$ - (right-handed propeller) and  $\Lambda$ -enantiomer (left-handed propeller). Accordingly, RhCl<sub>3</sub> hydrate was reacted with 5-tert-butyl-2-phenylbenzoxazole (1) in 2ethoxyethanol/water 3:1 under reflux to provide the rhodium dimer complex rac-2 (62%) (Scheme 1). The subsequent reaction with D-proline afforded the rhodium(III) prolinato complexes  $\Delta$ -(R)-3 and  $\Lambda$ -(R)-3 as a mixture of diastereomers, which in our hands could not be separated by chromatography due to a limited stability of the complexes. However, fortuitously, we found that  $\Delta$ -(R)-3 is isolable in a straightforward fashion in a yield of 40% with high purity by just washing the mixture of diastereomers with CH<sub>2</sub>Cl<sub>2</sub>/diethyl ether. A crystal structure of  $\Delta$ -(*R*)-**3** is shown in the ESI.<sup>5-7</sup> Exposure of  $\Delta$ -(*R*)-**3** to NH<sub>4</sub>PF<sub>6</sub> in acetonitrile at 50 °C for 12 hours resulted in a substitution of D-proline with two acetonitrile ligands under complete retention of configuration to afford  $\Delta$ -**Rh** in a yield of 90%.  $\Delta$ -**Rh** is air stable. moisture tolerant and can be purified by standard flash silica gel chromatography. The mirror-imaged complex  $\Lambda$ -**Rh** is accessible in an analogous fashion by using the chiral auxiliary L-proline instead. Thus, following this convenient proline-mediated synthesis,  $\Delta$ - and  $\Lambda$ -**Rh** can be accessed in a non-

racemic fashion as verified by CD-spectroscopy (Figure 2a).<sup>8</sup> HPLC on a chiral stationary phase demonstrates that the chiral-at-rhodium complexes are virtually enantiopure (Figure 2b). Furthermore, time dependent stability tests by <sup>1</sup>H-NMR and HPLC confirm that the relative and absolute metal-centered configuration is completely retained in solution over many days (see ESI).



Scheme 1. Proline-mediated synthesis of the enantiomerically pure rhodium(III) complexes  $\Lambda$ -Rh and  $\Delta$ -Rh.

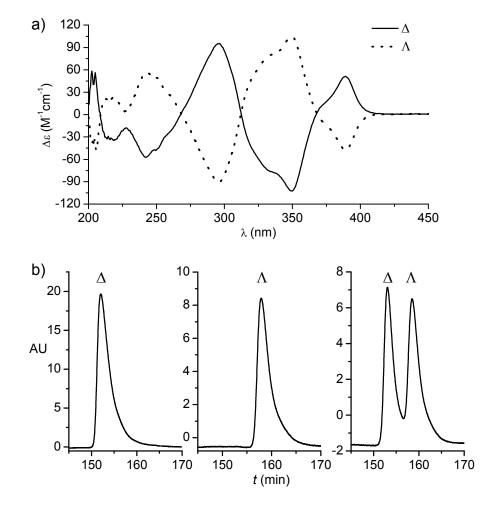
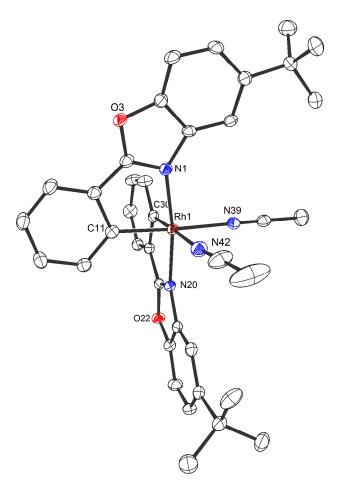


Figure 2. HPLC traces and CD spectra (0.2 mM in CH<sub>3</sub>OH) of  $\Delta$ - and  $\Lambda$ -Rh.

A structure of  $\Delta$ -**Rh** was obtained by single crystal X-ray diffraction and verifies the  $\Delta$ configuration at the rhodium center (Figure 3). As expected, affected by the lanthanide contraction, the period 5 transition metal complex  $\Delta$ -**Rh** and its period 6 congener  $\Delta$ -**Ir** possess almost identical structures. For example, the lengths of the bonds between the transition metals and the cyclometalating benzoxazoles differ just in the range of 0.009 and 0.022 Å. However, the bonds to the coordinated acetonitrile ligands are notably longer in  $\Delta$ -**Rh** compared to  $\Delta$ -**Ir** by 0.041-0.043 Å, thereby indicating more exchange labile acetonitrile ligands in  $\Delta$ -**Rh**.



**Figure 3.** Crystal structure of the propeller-shaped catalyst  $\Delta$ -**Rh**. The hexafluorophosphate counteranion is omitted for clarity. ORTEP drawing with 50% probability thermal ellipsoids.

We recently reported that  $\Delta$ -**Ir** effectively catalyzes the enantioselective Friedel-Crafts addition of indoles to  $\alpha,\beta$ -unsaturated 2-acyl imidazoles and we therefore used this reaction for an initial comparison of the homologous catalysts  $\Delta$ -**Ir** and  $\Delta$ -**Rh**.<sup>3,9,10</sup> As shown in Table 1 (entry 1), although 1 mol%  $\Delta$ -**Rh** catalyzes the addition of indole to enoyl imidazole **4** affording the Friedel-Crafts product (*R*)-**5a** with 94% yield and respectable 95% *ee*, reaction times, yields, and enantioselectivies cannot quite match the performance of the homolog  $\Delta$ -**Ir**. However, to our surprise, we found that  $\Delta$ -**Rh** is a superior asymmetric catalyst for the addition of CH-acidic carbonyl compounds to  $\alpha,\beta$ -unsaturated 2acyl imidazoles.<sup>11</sup> For example, the addition of malodinitrile to alkene **4** catalyzed by 1 mol%  $\Delta$ -**Rh** at

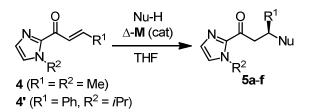
**Chemical Science Accepted Manuscript** 

room temperature afforded the Michael addition product (R)-5b with a significantly higher *ee* value of 92% compared to 89% using  $\Delta$ -Ir (entry 2). Even more pronounced is the effect with Meldrum's acid as the nucleophile, providing (R)-5d with 85% ee using  $\Delta$ -Rh compared to just 68% ee with  $\Delta$ -Ir (entry 4). The enantioselectivity for the  $\Delta$ -**Rh**-catalyzed reaction can be further improved significantly by either reducing the temperature to 5 °C (94% ee) or by increasing the catalyst loading to 2 mol% (95% *ee*).  $\Delta$ -**Rh** (1 mol%) is even capable of catalyzing the formation of an all-carbon quaternary stereocenter<sup>12</sup> as the reaction of *tert*-butyl 2-oxocyclopentane-1-carboxylate with acyl imidazole 4 yields (*R*,*R*)-5e with 99% ee and 4:1 dr (entry 5). Under the same conditions,  $\Delta$ -Ir displays inferior performance with 97% ee and 3:1 dr and a low yield of just 41% while requiring a longer reaction time. Δ-Rh (1 mol%) also catalyzes the addition of 2,3-dihydro-1-oxo-1H-indene-2-carboxylic acid tertbutyl ester to acyl imidazole 4 providing the addition product (R,R)-5f in 92% yield with 96% ee and 14:1 dr.  $\Delta$ -Ir performs similar for this transformation although the catalysis rate is somewhat sluggish and requires an elongated reaction time (72 h) for a complete conversion (entry 6). It is worth noting that the rhodium catalyst is tolerant towards moisture and air, as demonstrated for the conversion  $4 \rightarrow (R)$ -5b in which the presence of 1% H<sub>2</sub>O and air atmosphere did neither affect the yield nor the enantioselectivity (Table 1, entry 2).

Mechanistically,  $\Delta$ -**Rh**, analogous to  $\Delta$ -**Ir**, apparently serves as a chiral Lewis acid which coordinates in a bidentate fashion to the  $\alpha$ , $\beta$ -unsaturated 2-acyl imidazole, thereby shielding one prochiral face of the alkene and raising its electrophilicity, so that an asymmetric induction is provided in the course of the addition of the deprotonated carbon nucleophiles to the prochiral  $\beta$ -carbon. This mode of action is supported by a crystal structure, which was obtained upon mixing of the rhodium catalyst with an  $\alpha$ , $\beta$ -unsaturated 2-acyl imidazole substrate at room temperature, confirming the anticipated two-point coordination of the 2-acyl imidazole to the rhodium center upon replacement of the two labile acetonitrile ligands (Figure 4). It is quite intriguing that the congeners  $\Delta$ -**Rh** and  $\Delta$ -**Ir** differ in their catalytic performance despite their isostructural nature, with the iridium catalyst being

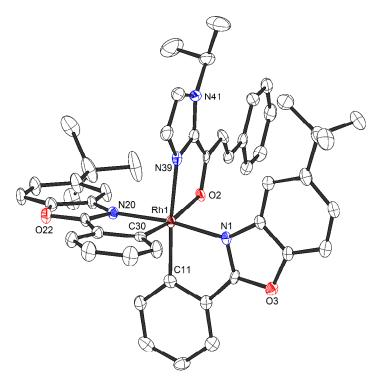
superior for the asymmetric Friedel-Crafts reaction, whereas the rhodium congener providing higher turnover frequencies and, in most cases, higher enantioselectivities for the shown Michael additions of  $\beta$ -dicarbonyl compounds. <sup>1</sup>H-NMR experiments reveal that the acetonitrile exchange rates are by around an order of magnitude faster in  $\Delta$ -**Rh** compared to  $\Delta$ -**Ir** which is consistent with longer coordinative bonds of the metal-coordinated acetonitrile ligands in  $\Delta$ -**Rh** compared to  $\Delta$ -**Ir** (Figure 3). It is therefore plausible that the superior catalytic activity of the more coordinatively labile  $\Delta$ -**Rh** over the more inert  $\Delta$ -Ir for the Michael additions with  $\beta$ -dicarbonyl compounds is due to substrate coordination and/or release being the rate limiting steps in the catalytic cycle, while it is the nucleophile addition step for the Friedel-Crafts reaction in which the aromaticity of the pyrrole ring is lost temporary in the course of the addition. The observed higher turnover frequencies for the Rh-catalyzed Michael additions also contribute to the observed higher enantioselectivities since a higher turnover frequency suppresses the undesired, uncatalyzed background reaction. That the uncatalyzed background reaction poses a problem and thereby affects the enantioselectivity is demonstrated for the Michael addition of Meldrum's acid (entry 4) for which we determined a significant background product formation in the absence of added catalyst (8.5% at room temperature over 16 hours). However, the additional influence of electronic effects on the stereoselectivity of asymmetric catalytic reactions is well established and may also contribute to the observed differences.<sup>13,14</sup>

**Table 1.** Asymmetric addition of nucleophiles to  $\alpha,\beta$ -unsaturated 2-acyl imidazoles catalyzed by the congeners  $\Delta$ -Ir and  $\Delta$ -Rh.<sup>a</sup>



Entry	Nucleophile	Product	Catalyst <sup>b</sup>	$T(^{\circ}C)^{c}$	yield (%)	<i>ee</i> (%) <sup>d,e</sup>
1		N, CH <sub>3</sub> N, CH <sub>3</sub> N, NH	Δ- <b>Ir</b> (1.0) Δ- <b>Rh</b> (1.0)	rt (20 h) rt (40 h)	97 94	96 95
2	NC <sup>^</sup> CN	N, CN N, CN (R)- <b>5b</b>	Δ- <b>Ir</b> (1.0) Δ- <b>Rh</b> (1.0)	rt (16 h) rt (16 h)	96 96	89 92 <sup>f</sup>
3	NC <sup>C</sup> N	$N \rightarrow CN$ $R \rightarrow \mathbf{5c}$	Δ- <b>Ir</b> (1.0) Δ- <b>Rh</b> (1.0)	rt (96 h) rt (28 h)	40 91	88 95
4		(R)-5d	$\Delta$ - <b>Ir</b> (1.0) $\Delta$ - <b>Rh</b> (1.0) none $\Delta$ - <b>Rh</b> (1.0) $\Delta$ - <b>Rh</b> (2.0)	rt (16 h) rt (16 h) rt (16 h) 5 (16 h) rt (6 h)	99 99 8.5 97 96	68 85 n.d. <sup>g</sup> 94 95
5	Of Bu	CH <sub>3</sub> O CH <sub>3</sub> O O O O D D D D D D D D D D D D D	Δ-Ir (1.0) Δ-Rh (1.0)	rt (96 h) rt (48 h)	41 83	97 (3:1 <i>dr</i> ) <sup>h</sup> 99 (4:1 <i>dr</i> )

<sup>a</sup>Reaction conditions: To a Schlenk tube with the catalyst  $\Delta$ -**Ir** or  $\Delta$ -**Rh** (1.0 or 2.0 mol%) in distilled, anhydrous THF (entries 1 and 4: 0.20 mL, 1.0 M; entries 2, 3, 5 and 6: 0.40 mL, 0.5 M) was added acyl imidazole **4** or **4'** (0.20 mmol). After being stirred at room temperature for 20 min, the corresponding nucleophile was added at the indicated temperature and stirred at this temperature for the indicated time (monitored by TLC) under nitrogen atmosphere, and afterwards purified by flash chromatography on silica gel. <sup>b</sup>Catalyst loadings in brackets given in mol%. <sup>c</sup>Reaction times are given in brackets. <sup>d</sup>Enantioselectivities were determined by HPLC chromatography on a chiral stationary phase of the purified products. Diastereoselectivities were determined by <sup>1</sup>H-NMR analysis of the crude products. <sup>e</sup>Absolute configurations were assigned in analogy to product (*R*)-**5a** (ref. 3). <sup>f</sup>Identical yield and *ee* when the reaction was performed under air and in the presence of 1% H<sub>2</sub>O. <sup>g</sup>Not determined. <sup>h</sup>The relative configuration of the main diastereomers of **5e** and **5f** were assigned from a crystal structure of racemic **5f**.



**Figure 4.** Crystal structure of  $\alpha$ , $\beta$ -unsaturated 2-acyl imidazole **4'** coordinated to the racemic rhodium catalyst upon release of the acetonitrile ligands. The hexafluorophosphate counteranion is omitted for clarity. ORTEP drawing with 50% probability thermal ellipsoids. Single crystals suitable for X-ray diffraction were obtained by reacting **4'** (0.060 mmol) with  $\Delta/\Lambda$ -**Rh** (0.060 mmol) overnight at room temperature in CH<sub>2</sub>Cl<sub>2</sub> (2.0 mL). Upon slow addition of hexane (5.0 mL), crystals were collected after several days (70% yield).

The usability and impact of a chiral Lewis acid scaffold correlates with its generality for asymmetric catalysis in more than one reaction family. Next, we therefore decided to investigate transformations that proceed through the activation of the  $\alpha$ -position of carbonyl compounds and –instead of  $\alpha$ , $\beta$ -unsaturated 2-acyl imidazoles– we chose saturated 2-acyl imidazoles **6a-g** as our  $\alpha$ -CH-acidic substrates and dibenzyl azodicarboxylate as a model electrophile.<sup>15,16</sup> Interestingly, whereas the reaction of **6a** with dibenzyl azodicarboxylate in the presence of 2 mol%  $\Lambda$ -Ir afforded the  $\alpha$ -

amination product 7a in 86% yield and 92% ee after 3 hours at room temperature, the rhodium catalyst A-Rh provided a higher yield (88%) and higher enantioselectivity (96% ee) with a 10-fold reduced catalyst loading of merely 0.2 mol% (Table 2, entry 1). Even with a catalyst loading of just 0.1 mol%, the yield (83%) and enantioselectivity (94% ee) remain satisfactory. For practical reasons, it is worth noting that the *ee* values can be improved to virtually complete enantiopurity by just washing the product with Et<sub>2</sub>O/*n*-hexane (1:4). The remaining substrate scope shown in Table 2 (entries 2-7) reveals that the rhodium catalyst is far superior to its iridium congener, providing higher enantioselectivities at lower catalyst loadings. Mechanistically, the rhodium(III) and iridium(III) catalysts apparently serve as a chiral Lewis acid by coordinating to the imidazole and carbonyl group of 2-acyl imidazoles in a bidentate fashion, thereby triggering its deprotonation to an intermediate enolate complex, which subsequently reacts with the protonated azodicarboxylate to form the coordinated  $\alpha$ -amination product. To strengthen our mechanistic proposal, a crystal structure of the proposed intermediate metal enolate complex was obtained by reacting the iridium catalyst with 2-acyl imidazole 6a under slightly basic conditions. The structure shown in Figure 5 also visualizes that the Si-face of the enolate  $\alpha$ -carbon is shielded by one *tert*-butyl group and thus provides an effective asymmetric induction. The much higher catalytic activity of the rhodium catalyst over its iridium congener can be attributed to the significantly higher lability of the coordinative bonds to rhodium which allows a much faster turnover. This is further supported by determined initial rates for the  $\alpha$ -amination  $6a \rightarrow 7a$  which are by a factor of 21 higher for  $\Lambda$ -**Rh** compared to  $\Lambda$ -**Ir**.

$ \begin{array}{c}                                     $										
Entry	Starting Cpds	Product	Catalyst (mol%)	time (h)	yield (%) <sup>b</sup>	<i>ee</i> (%) <sup>c</sup>				
1	$\mathbf{R}=\mathrm{Ph}\left(\mathbf{6a}\right)$	(R)-7a	Λ-Ir (2.0) Λ-Rh (0.2) Λ-Rh (0.1) none	3 4 15 11	86 88 83 4	92 (>99.5) 96 (>99.5) 94 (>99.5) n.d. <sup>d</sup>				
2	R = 2-MePh (6b)	( <i>R</i> )-7b	Λ-Ir (2.0) Λ-Rh (0.2)	5 4	81 84	91 (>99.5) 94 (>99.5)				
3	R = 4-MeOPh (6c)	(R)-7c	Λ- <b>Ir</b> (2.0) Λ- <b>Rh</b> (0.2)	4 6	87 85	95 (99) 97 (99)				
4	$\mathbf{R} = 4\text{-}\mathrm{ClPh}\left(\mathbf{6d}\right)$	( <i>R</i> )-7d	Λ-Ir (2.0) Λ-Rh (0.5)	5 8	82 83	79 (84) 95 (97)				
5	$\mathbf{R} = 2\text{-Naph}\left(\mathbf{6e}\right)$	( <i>R</i> )-7e	Λ-Ir (2.0) Λ-Rh (0.2)	4 6	83 86	90 (>99.5) 96 (99)				
6	R = 3-Thienyl ( <b>6f</b> )	( <i>R</i> )-7f	Λ-Ir (2.0) Λ-Rh (0.2)	8 12	71 64	80 (94) 90 (97)				
7	$\mathbf{R} = \mathbf{Me} \ (\mathbf{6g})$	( <i>R</i> )-7g	А- <b>Ir</b> (2.0) А- <b>Rh</b> (1.0)	16 22	85 95	91 92				

**Table 2.** Asymmetric  $\alpha$ -amination of 2-acyl imidazoles catalyzed by the congeners  $\Lambda$ -Ir and  $\Lambda$ -Rh.<sup>a</sup>

<sup>a</sup>Reaction conditions: To **6a-g** (0.20 mmol) in anhydrous *i*PrOH (0.10 mL, 2.0 M) was added the catalyst, stirred at room temperature for 30 min, before dibenzyl azodicarboxylate (0.40 mmol) was added and the reaction was stirred for the indicated time at 20 °C. <sup>b</sup>Isolated yields. <sup>c</sup>Enantiomeric excess determined by HPLC on chiral stationary phase. Enantiomeric purities after washing with Et<sub>2</sub>O/*n*-hexane (1:4) is provided in brackets. <sup>d</sup>Not determined.

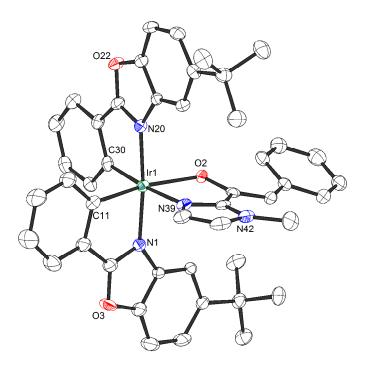


Figure 5. Crystal structure of an iridium enolate complex as a proposed catalytic intermediate in the  $\alpha$ -amination of 2-acyl imidazole **6a** catalyzed by the iridium(III) catalyst. Only one enantiomer is shown and solvent molecules are omitted for clarity.

In conclusion, we here reported the first example of an asymmetric catalyst which derives both its optical activity and Lewis acidity from an octahedral rhodium stereocenter. This novel, configurationally surprisingly stable chiral Lewis acid is conceptually very simple, as it just contains achiral mono- and bidentate ligands, and it can be accessed conveniently in an enantiomerically pure fashion through a proline-mediated synthesis. Interestingly, although isostructural to its iridium congener, the two homologs differ significantly in their catalytic Lewis acid activity, with the rhodium complex demonstrating advantages as catalyst for the Michael addition of CH-acidic  $\beta$ -dicarbonyl compounds to  $\alpha$ , $\beta$ -unsaturated 2-acyl imidazoles and for the  $\alpha$ -functionalization of saturated 2-acyl imidazoles. The superiority of the rhodium catalyst over its iridium coordination sites which allow higher turnover frequencies and turnover numbers. We believe that the here introduced class of chiralat-rhodium(III) complexes will be of widespread use as chiral Lewis acid catalysts for a large variety of asymmetric transformations. Investigations along these lines are undergoing in our laboratory.

#### Acknowledgements

We gratefully acknowledge funding from the German Research Foundation (ME 1805/4-1).

#### References

 For reviews and accounts covering aspects of chiral Lewis acid catalysis, see: a.) K. Narasaka, Synthesis 1991, 1-11; b.) S. Saito, H. Yamamoto, Chem. Commun. 1997, 1585-1592; c.) K. A. Jørgensen, M. Johannsen, S. Yao, H. Audrain, J. Thorhauge, Acc. Chem. Res. 1999, 32, 605-613; d.) J.
 S. Johnson, D. A. Evans, Acc. Chem. Res. 2000, 33, 325-335; e.) G. Desimoni, G. Faita, K. A. Jørgensen, Chem. Rev. 2006, 106, 3561-3651; f.) S. Kobayashi, C. Ogawa, Chem. Eur. J. 2006, 12, 5954-5960; g.) S. Kanemasa, M. Hasegawa, F. Ono, Chem. Record 2007, 7, 137-149; h.) J.
 Christoffers, G. Koripelly, A. Rosiak, M. Rössle, Synthesis 2007, 1279-1300; i.) M. North, D. L.
 Usanov, C. Young, Chem. Rev. 2008, 108, 5146-5226; j.) P. Li, H. Yamamoto, Top. Organomet. Chem. 2011, 37, 161-183; k.) J. Zhou, Y. Tang, Top. Organomet. Chem. Soc. 2012, 23, 2137-2158; m.) H.
 Yamamoto, Top. Organomet. Chem. 2013, 44, 315-334; n.) S. Liao, X.-L. Sun, Y. Tang, Acc. Chem. Res. 2014, 47, 2260-2272.

2. P. J. Walsh, M. C. Kozlowski, *Fundamentals of Asymmetric Catalysis*; University Science Books, Sausalito, California, 2009.

3. H. Huo, C. Fu, K. Harms, E. Meggers, J. Am. Chem. Soc. 2014, 136, 2990-2993.

4. For pioneering work on using coordinatively labile but stereochemically stable octahedral chiral-atmetal complexes for asymmetric catalysis, see: M. Chavarot, S. Ménage O. Hamelin, F. Charnay, J. Pécaut, M. Fontecave, *Inorg. Chem.* **2003**, *42*, 4810-4816.

For reports on non-racemic, chiral octahedral rhodium(III) complexes, see: a.) A. H. Krotz, L. Y. Kuo, T. P. Shields, J. K. Barton, J. Am. Chem. Soc. 1993, 115, 3877-3882; b.) A. Sitlani, C. M. Dupureur, J. K. Barton, J. Am. Chem. Soc. 1993, 115, 12589-12590; c.) L. Ghizdavu, B. Kolp, A. von Zelewsky, H. Stoeckli-Evans, Eur. J. Inorg. Chem. 1999, 1271-1279; d.) L. Ghizdavu, A. von Zelewsky, H. Stoeckli-Evans, Eur. J. Inorg. Chem. 2001, 993-1003; e.) L. Ghizdavu, O. Lentzen, S. Schumm, A. Brodkorb, C. Moucheron, A. Kirsch-De Mesmaeker, Inorg. Chem. 2003, 42, 1935-1944; f.) N. Yoshinari, T. Konno, Inorg. Chem. 2008, 47, 7450-7452; g.) S. Mollin, S. Blanck, K. Harms, E. Meggers, Inorg. Chim. Acta 2012, 393, 261-268.

For N,O-chelating rhodium(III) prolinato complexes, see: a.) D. Carmona, A. Mendoza, F. J. Lahoz, L. A. Oro, M. P. Lamata, E. San Jose, J. Organomet. Chem. 1990, 396, C17-C21; b.) R. Krämer, K. Polborn, H. Wanjek, I. Zahn, W. Beck, Chem. Ber. 1990, 123, 767-778; c.) D. Carmona, F. J. Lahoz, R. Atencio, L. A. Oro, M. P. Lamata, F. Viguri, E. San José, C. Vega, J. Reyes, F. Joó, Á. Kathó, Chem. Eur. J. 1999, 5, 1544-1564; d.) D. Carmona, C. Vega, F. J. Lahoz, R. Atencio, L. A. Oro, M. P. Lamata, F. Viguri, E. San José, Organometallics 2000, 19, 2273-2280; e.) D. Carmona, M. P. Lamata, L. A. Oro, Eur. J. Inorg. Chem. 2002, 2239-2251; f.) M. Graf, K. Sünkel, Inorg. Chim. Acta 2011, 371, 42-46; g.) D. Carmona, M. P. Lamata, F. Viguri, E. San José, A. Mendoza, F. J. Lahoz, P. García-Orduña, R. Atencio, L. A. Oro, J. Organomet. Chem. 2012, 717, 152-163.

7. For stereochemical aspects of octahedral N,O-chelated aminoacidato metal complexes, see for example: J. R. Aldrich-Wright, R. S. Vagg, P. A. Williams, *Coord. Chem. Rev.* **1997**, *166*, 361-389.

8. For a proline-mediated asymmetric synthesis of polypyridyl ruthenium(II) complexes, see: C. Fu, M. Wenzel, E. Treutlein, K. Harms, E. Meggers, *Inorg. Chem.* **2012**, *51*, 10004-10011.

For asymmetric catalysis with octahedral rhodium(III) complexes, see: a.) H. Nishiyama, H. Sakaguchi, T. Nakamura, M. Horihata, M. Kondo, K. Itoh, *Organometallics* 1989, *8*, 846-848; b.) Y. Motoyama, H. Narusawa, H. Nishiyama, *Chem. Commun.* 1999, 131-132; c.) Y. Motoyama, Y. Koga, H. Nishiyama, *Tetrahedron* 2001, *57*, 853-860; d.) D. Cuervo, M. P. Gamasa, J. Gimeno, *J. Mol. Cat. A*

Chemical Science Accepted Manuscript

2006, 249, 60-64; e.) J. Ito, H. Nishiyama, Top. Organomet. Chem. 2011, 37, 185-205; f.) T. Wang, J.-

L. Niu, S.-L. Liu, J.-J. Huang, J.-F. Gong, M.-P. Song, Adv. Synth. Catal. 2013, 355, 927-937.

For reviews on chiral-at-metal complexes in catalysis, see: a.) H. Brunner, *Angew. Chem. Int. Ed.* **1999**, *38*, 1194-1208; b.) M. Fontecave, O. Hamelin, S. Ménage, *Top. Organomet. Chem.* **2005**, *15*, 271-288; c.) E. B. Bauer, *Chem. Soc. Rev.* **2012**, *41*, 3153-3167.

For catalytic, asymmetric conjugate additions to α,β-unsaturated 2-acyl imidazoles, see: a.) M. C.
 Myers, A. R. Bharadwaj, B. C. Milgram, K. A. Scheidt, *J. Am. Chem. Soc.* 2005, *127*, 14675-14680; b.)
 D. A. Evans, K. R. Fandrick, H.-J. Song, *J. Am. Chem. Soc.* 2005, *127*, 8942-8943; c.) D. A. Evans, K.
 R. Fandrick, *Org. Lett.* 2006, *8*, 2249-2252; d.) D. Coquière, B. L. Feringa, G. Roelfes, *Angew. Chem. Int. Ed.* 2007, *46*, 9308-9311; e.) D. Coquière, J. Bos, J. Beld, G. Roelfes, *Angew. Chem. Int. Ed.* 2009, *48*, 5159–5162; f.) H. Ohmiya, M. Yoshida, M. Sawamura, *Org. Lett.* 2011, *13*, 482-485; g.) Y. Li, C.
 Wang, G. Jia, S. Lu, C. Li, *Tetrahedron* 2013, *69*, 6585-6590; h.) J. Wang, E. Benedetti, L. Bethge, S.
 Vonhoff, S. Klussmann, J.-J. Vasseur, J. Cossy, M. Smietana, S. Arseniyadis, *Angew. Chem. Int. Ed.* 2013, *52*, 11546-11549.

For recent reviews on the asymmetric construction of all-carbon quaternary stereocenters, see: a.)
 R. Dalpozzo, G. Bartoli, G. Bencivenni, *Chem. Soc. Rev.* 2012, *41*, 7247-7290; b.) J. P. Das, I. Marek, *Chem. Commun.* 2011, *47*, 4593-4623; c.) C. Hawner, A. Alexakis, *Chem. Commun.* 2010, *46*, 7295-7306; d.) M. Bella, T. Gasperi, *Synthesis* 2009, 1583-1614; e.) B. M. Trost, C. Jiang, *Synthesis* 2006, 369-396; f.) J. Christoffers, A. Baro, *Adv. Synth. Catal.* 2005, *347*, 1473-1482; g.) C. J. Douglas, L. E. Overman, *Proc. Nat. Acad. Sci. USA* 2004, *101*, 5363-5367.

a.) E. N. Jacobsen, W. Zhang, M. L. Güler, J. Am. Chem. Soc. 1991, 113, 6703-6704; b.) M.
 Palucki, N. S. Finney, P. J. Pospisil, M. L. Güler, T. Ishida, E. N. Jacobsen, J. Am. Chem. Soc. 1998, 120, 948-954.

14. The <sup>1</sup>H chemical shift of the coordinated acetonitrile ligand in  $CD_2Cl_2$  is 2.31 ppm for the rhodium catalyst (see ESI) compared to 2.44 ppm for the iridium catalyst (ref. 3).

15. For a recent review on transition metal catalyzed asymmetric α-heterofunctionalization of carbonyl compounds, see: A. M. R. Smith, K. K. Hii, *Chem. Rev.* **2011**, *111*, 1637-1656.

16. For early examples of enantioselective α-aminations of carbonyl compounds through catalyzed enolization, see: a.) D. A. Evans, S. G. Nelson, *J. Am. Chem. Soc.* **1997**, *119*, 6452-6453; b.) M. Marigo, K. Juhl, K. A. Jørgensen, *Angew. Chem. Int. Ed.* **2003**, *42*, 1367-1369.