Chemical Science

Accepted Manuscript



This is an *Accepted Manuscript*, which has been through the Royal Society of Chemistry peer review process and has been accepted for publication.

Accepted Manuscripts are published online shortly after acceptance, before technical editing, formatting and proof reading. Using this free service, authors can make their results available to the community, in citable form, before we publish the edited article. We will replace this Accepted Manuscript with the edited and formatted Advance Article as soon as it is available.

You can find more information about *Accepted Manuscripts* in the **Information for Authors**.

Please note that technical editing may introduce minor changes to the text and/or graphics, which may alter content. The journal's standard <u>Terms & Conditions</u> and the <u>Ethical guidelines</u> still apply. In no event shall the Royal Society of Chemistry be held responsible for any errors or omissions in this *Accepted Manuscript* or any consequences arising from the use of any information it contains.



emical Science Accepted Manuscript

Journal Name

RSCPublishing

ARTICLE

Cite this: DOI: 10.1039/x0xx00000x

Charge-tagged ligands: useful tools for immobilising complexes and detecting reaction species during catalysis

Jones Limberger, Bárbara C. Leal, Adriano L. Monteiro and Jairton Dupont*

Received 00th January 2012, Accepted 00th January 2012

DOI: 10.1039/x0xx000000x

www.rsc.org/

In recent years, charge-tagged ligands (CTLs) have become a valuable tool in organometallic catalysis. Insertion of an ionic side chain into the molecular skeleton of a known ligand has become a useful protocol for anchoring ligands, and consequently catalysts, in polar and ionic-liquid phases. In addition, the insertion of a cationic moiety into a ligand is a powerful tool that can be used to detect reaction intermediates in organometallic catalysis through electrospray ionisation mass spectrometry (ESI-MS) experiments. The insertion of an ionic tag ensures the charge in the intermediates independently of the ESI-MS. For this reason, these ligands have been used as ionic probes in mechanistic studies for several catalytic reactions. Here, we summarise selected examples on the use of CTLs as immobilising agents in organometallic catalysis and as probes for studying the mechanisms through ESI-MS.

Introduction

Undoubtedly, the choice of appropriate solvent is vital for any organic transformation. The reaction media can dramatically affect the yield and selectivity of a reaction, owing to several factors including the reagents, the solubility of the products and catalysts as well as charge stabilisation. The importance of this issue is increased in homogeneous biphasic catalysis. Indeed, an incorrect solvent pairing can lead to low conversions, poor product extraction, no phase separation and catalyst lixiviation. Historically, one of the best strategies to avoid lixiviation is to insert organic moieties into the ligand structure with the same features for anchoring the media, for example fluorinated ligands in organofluorinated solvents, polyethyleneglycol (PEG)-substituted ligands in PEG media and charged ligands in highly polar solvents.

The use of charged ligands has attracted special attention, because water can be used as an anchoring medium, thereby combining sustainability and efficiency. The first successful protocol was the application of monosulphonated phosphines in rhodium-catalysed propene hydroformylation. The first successful protocol was the application of monosulphonated phosphines in rhodium-catalysed propene hydroformylation.

With the emergence of ionic liquids (ILs), the insertion of an ion-tagged side chain into the molecular skeleton of a known ligand became a useful protocol for anchoring ligands, and consequently catalysts, in an IL phase. ¹⁶ These ligands are referred to as ionophilic ligands or charge-tagged ligands (CTLs). The ionic modification confers a particular solubility profile that makes catalyst/product recovery possible, and often improves the activity of the catalytic species compared to the

parent tag-free analogue.¹⁷ Moreover, new selective processes can be envisaged by changing the solubility and diffusion of substrates and products in the active phase of a reaction. 18 In addition to the change in catalyst partition, the insertion of a cationic moiety into various reagents represents a powerful tool that can be used to detect reaction intermediates in organometallic catalysis through electrospray ionisation mass spectrometry (ESI-MS) experiments. 19 Taking into account that ESI corresponds to a mild ionisation technique, some neutral intermediates may not be ionised and, therefore, are not detected by MS. 19 To overcome the detection problem of these "ESI-MS-blind intermediates", CTLs have been used. 20, 21 The insertion of an ionic tag ensures that the charge an intermediate is not caused by the ESI. For this reason, these ligands have been used as ionic probes in mechanistic studies for several catalytic reactions. Scheme 1 illustrates the application of CTLs for both polar-phase anchoring and ESI-MS detection.

There are extensive reviews covering both ESI-MS detection and the anchoring processes; a review of catalysts with ionic tags and their use in ILs was published in 2008. In the same year, a perspective review of using charged ligands for catalyst immobilisation and analysis appeared. In addition, it was shown that the use of a proper ionic tag can improve the performance of catalytic systems. Herein, we summarise examples from our lab and, where appropriate, recent literature studies on the use of CTLs as immobilising agents in organometallic catalysis and as probes for studying the mechanisms through ESI-MS.

RSCPublishing

ARTICLE



Scheme 1. CTLs for polar-phase anchoring and ESI-MS detection.

CTLs as immobilising agents for organometallic catalyst precursors

Olefin metathesis reactions

Our group has dedicated recent years to synthesising imidazolium-based methathesis CTLs. We have used these ligands to immobilise homogeneous catalysts in ILs. CTLs 1 and 2, for example, were easily obtained using three-step routes. These ligands were reacted with second-generation Grubbs catalyst to produce the ionophilic Hoveyda-type complexes 3, 4 and 5 (Scheme 2).²³ These complexes were successfully applied to ring-closing metathesis (RCM) reactions. Initially, it was observed that a judicious choice of anchoring IL is crucial for both activity and reusability. With the optimised conditions (3, BMI·PF₆ (BMI = 1-butyl-3methylimidazolium), 45°C, toluene co-solvent), turnover frequencies (TOFs) of up to 343,000 h⁻¹ were obtained in the 1,7-octadiene RCM reaction, even at ppm concentration levels. The reusability of the system was tested in the RCM of diallyldiethylmalonate, and seven cycles could be performed without an apparent decrease in activity. Another noteworthy finding is the fact that a high degree of substitution at the carbon attached to the oxygen in the ether portion of the CTL is beneficial to the catalyst activity.

We also successfully used CTL **3** in a tandem isomerisation/metathesis reaction of *trans*-3-hexene, affording heavier linear olefins. The reaction was performed in a biphasic system composed of BMI·PF₆ and toluene. In this way, the metathesis catalyst, **1**, was anchored in the IL phase and the isomerisation catalyst, RuHClCO(PPh₃)₃, was kept in the organic phase. The use of this biphasic system is essential for keeping a superior olefin concentration in the toluene phase and, consequently, ensuring the correct

isomerisation/metathesis rate. In this way, 80% of the initial *trans*-3-hexene was converted to an olefinic C4—C17 mixture, with 49% of the linear olefins being higher than C6.

Scheme 2. Structure of CTL 1 and 2 and the synthesis of charge-tagged Hoveydatype catalysts 3, 4 and 5.

As well as Hoveyda-type catalysts, we have also produced charge-tagged Grubbs-type catalyst 6. In this case, the ionic tag was ensured by ionophilic phosphine 7. The synthesis of this CTL is easy, and could be achieved through a one-step radical chain addition of secondary phosphines to allyl imidazolium salts.²⁴ The charge-tagged ruthenium complex **6** was applied to the RCM of 1,7-octadiene. When this reaction was performed in BMI·PF₆/toluene, it afforded cyclohexene in a 98% yield with only 0.25 mol% of the catalyst. Moreover, this system could be recycled eight times without loss of activity. This reusability was superior to the second-generation Grubbs catalyst, which exhibited a pronounced decrease in the activity in the second recycling. Atomic absorption analysis of the toluene phase after each recycling, when using complex 6, revealed a ruthenium content below the detection limits of the technique (< 2 ppm, i.e., less than 1.5% of the initial Ru content). Unfortunately, low conversions were observed when the system was applied to the RCM of highly substituted dienes. Figure 1 illustrates the distribution of 6 and 8 (Grubbs

Journal Name ARTICLE

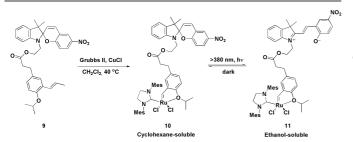
Chemical Science

catalyst) over the IL and toluene phases. Note that the toluene phase is uncoloured when using complex 6.

Page 3 of 18

Figure 1. Comparison of the distribution of $\bf 6$ and $\bf 8$ in a biphasic system composed of BMI-PF $_6$ and toluene. Adapted from ref. 24 .

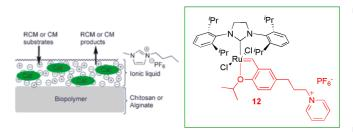
In 2010, a fashionable system for the recovery of ruthenium metathesis catalysts was described using ligand 9.25 This ligand, when reacted with a second-generation Grubbs catalyst, produces the Hoveyda-type light-controlled charge-tagged complex 10, which is a very active catalyst in the RCM of N-, S- and O-containing substituted dienes (yields ranging from 90 to 97% were obtained), even at low catalyst loadings. Moreover, this type of light-controlled tagged ligand can be switched between a non-polar and a polar phase through a tagcentred photoreaction. The photoreaction is reversible and results in drastic changes in the polarity and solubility of the ligand. In this way, after the RCM reaction, the solvent could be evaporated and the residue dissolved in a mixture of cyclohexane and alcohols (1:1). Thus, the catalyst and products were dissolved in the upper (cyclohexane) layer. The system was then irradiated with light ($\lambda > 380$ nm) to transform the spiro form, 10, into ionic tag 11, which completely shifted into the lower layer (alcoholic phase). The products remained in the apolar phase, which was subsequently removed. Next, CH2Cl2 was added and the mixture was kept in the dark for 3-5 min in order to re-obtain the neutral specie 10 (Scheme 3). The solvent mixture was then evaporated and CH₂Cl₂, in conjunction with a new bath of diene, was added; six RCM cycles could be performed, retaining almost the same activity.



Scheme 3. Synthesis and photoreaction of the spiro form of tagged ruthenium-photo-controlled complex 10.

Recently, ruthenium supported ionic liquid phase (SILP) catalysts based on alginates or chitosans were synthesised and applied in olefin metathesis reactions with a high level of recyclability and reusability combined with a good reactivity.²⁶ The CTL 12 and the

ruthenium supported ionic liquid catalyst (Ru bio-SILP) used in this work are illustrated in **scheme 4**. The reactions were performed both under mono or biphasic conditions using the ionic liquid BMI·PF₆. The best results were obtained in the RCM of diethyl-2,2-diallylmalonate under heterogeneous conditions with the alginate based Ru bio-SILP (at least 15 cycles could be performed with high activity \geq 87%). Detection of ruthenium leaching by ICP-MS in the extraction phases showed a low leaching of Ru along the cycles (200 ppm). This system was also active in the cross-metathesis reaction with high level of reusability (at least 12 cycles with activities up to 90%). This reusability could be attributed to a good anchoring of the catalyst in the IL phase supported on the biopolymer.



Scheme 4. Schematic representation of the ruthenium bio-SILP.

Metal-catalysed cross-coupling reactions

Several examples of using substituted imidazolium salts as both the solvent and the ligand in cross-coupling reactions have been reported (Figure 2). In these CTLs, a coordinating imidazole, pyrazole or pyridine group was attached to either C2 or C1 of the imidazolium moiety. For instance, mono-charged ligand 13, in combination with PdCl₂, was very active in both Suzuki (yields ranging from 80 to 90%) and Heck (yields ranging from 70 to 94%) cross couplings. In terms of reusability, for the Heck reaction, the system could be reused 9 times, even when less-active aryl chloride was used. For the Suzuki cross-coupling reaction, the system could be reused 14 times without an apparent loss of activity.

The complex resulting from the reaction of **14** and PdCl₂ was used in the Heck reaction of acrylates and styrenes with aryl iodides or bromides, using **14** as the solvent.²⁷ In the reaction of PhI with *n*-butyl acrylate, a 99% yield was obtained over nine Heck reaction cycles. Moreover, yields from 49 to 94% were obtained when the same catalytic system was reused 14 times whilst varying the coupling partners.

Figure 2. CTLs used as the solvent/ligand in palladium-catalysed cross-coupling reactions.

Pyrazolyl-substituted ionophilic compounds 15 and 16 were effective when used as the solvent and ligand to stabilise the palladium species in Heck, Suzuki and Sonogashira cross-

coupling reactions.³⁰ In all cases, the catalysts could be reused several times without loss of activity.

In addition to nitrogen-based ligands, phosphorus CTLs have also been effectively employed in palladium-catalysed crosscoupling reactions. The tagged diphenylphosphine ligand 17, for example, was used to produce palladium complex 18 (Scheme 5).³¹ This precursor was active in the Suzuki coupling of aryl bromides and arylboronic acids in a mixture of 1-butyl-1-methyl-pyrrolidinium bis(trifluoromethylsulfonyl)imide and water (2:1). With a catalyst loading of 1%, the biaryls were obtained with yields ranging from 84 to 99%. Surprisingly, when aryl iodides were used, lower yields were obtained. This result was attributed to IL anion exchange (from NTf_2^- to Γ). This hypothesis was supported by the fact that addition of KI inhibited the conversion, whereas addition of KBr did not cause a significant decrease in the reaction rate. In terms of reusability, six cycles could be performed without an apparent loss of activity. Moreover, no "Pd black" was observed, and < 10 ppb of the metal was leached from the IL into the product during recycling.

Scheme 5. PdCl₂-tagged phosphine used as a precursor in the Suzuki crosscoupling reaction.

It is important to note that, in the majority of these cases, the

use of "activated" aryl iodides and bromides suggests the probable involvement of Pd(0) species, including low nuclearity Pd nanoparticles (NPs).32 Moreover, in the cases involving the imidazolium nucleus, it is quite probable that Nheterocyclic (NHC) carbenes are involved, at least as transient species.³³ However, in each of these cases, the CTL is able to stabilise and retain the active catalytic species in the IL phase. Another important aspect of Heck coupling reactions in ILs is the possibility to induce a higher degree of selectivity, because the neutral and ionic pathways of this reaction can lead to opposite regioselectivities. Indeed, the Pd complexes associated with P-containing ligands in BMI·BF₄ promote the regioselective arylation of butyl vinyl ether, affording the αisomer almost exclusively. Conversely, reactions performed in organic solvents afford variable mixtures of the α - and β isomers.³⁴ Unfortunately, this process has not yet been investigated using CTLs.

A variety of CTLs/ILs has also been used to promote better NP stabilisation, as well as to extend the catalyst lifetime during catalytic reactions. In this context, the catalytic activity of palladium complexes immobilised in alkyl-substituted and nitrile-functionalised pyridinium ILs was tested in the coupling of tributylphenylstannane and iodobenzene.³⁵ However, the presence of $[Pd(0)]_n$ NPs was identified after the Stille reaction. Moreover, recycling experiments showed

functionalised IL was a superior reaction medium compared with a non-functionalised analogue, which may be associated with enhanced stabilisation of the formed NPs in the nitrilepyridinium CTL/IL, as corroborated by transmission electron microscopy (TEM). Imidazolium-based CTL/ILs containing nitrile groups attached to the alkyl side chain were also employed in the Stille reaction (Scheme 6).36 In this case, a detailed study showed the influence of the relative coordination strengths of the cations and anions on the efficiency of the coupling reaction. Interestingly, NPs were only formed in some cases, and the superior conversion observed for the nitrilefunctionalised IL compared with the non-functionalised one was assigned to the improved stabilisation of the NPs offered by the nitrile CTL.

Scheme 6. Stille reaction and the IL/ligand that was employed.

A novel bisphenol-functionalized benzimidazolium salt was synthesised and applied in obtainment of the air-stable ionic iron(III) complexes 19 and 20 with 85 and 82% yield, respectively (Scheme 7).37 Iron-based catalysts have been employed in alkylation of Grignard reagents^{38, 39} in substitution of palladium and nickel complexes because the possibility of undesired hydride β-elimination in these complexes. However, in the most reports, the more active alkyl bromides and iodides are employed as eletrophililic partner using catalyst loadings around 5 mol%. Both complexes 19 and 20 afforded cross coupling products with reasonable to excellent yields using 1 mol% of iron and secondary alkyl chlorides as eletrophile.

Scheme 7. Synthesis of ionic Iron-benzimidazole complexes and its application in cross-coupling of aryl-Grignard reagents with alkyl halides.

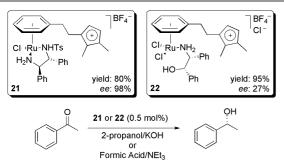
On the other hand, the results using primary chlorides were unsatisfactory, considering that yields ranging from 5 to 45% were observed. In recycling experiments 19 provided the coupling product with yields greater than 95% for six runs, however, in these experiments 5 mol% of iron (instead 1 mol%) and a more active alkyl bromide were applied.³⁷ The authors Page 5 of 18 Chemical Science

Journal Name ARTICLE

also highlighted that **19** outperforms the catalytic activity of an imidazolium analogue, 40 especially in avoiding the formation of the β -elimination product.

Metal-catalysed enantioselective reactions

Several examples of enantioselective modifications have been reported that were catalysed by complexes with ionically tagged ligands. For example, an imidazolium cation bound to an η 6-arene ruthenium chiral complex was evaluated and compared to neutral η 6-p-cymene complexes in hydrogenation transfer reactions. Acetophenone was used as the substrate and 2-propanol or formic acid was used as the proton source (Scheme 8). For 21, the enantiomeric excess (ee) was similar to the neutral counterpart (98%). In addition, for both 21 and 22, the leaching was lower than for neutral complexes when the reaction was performed in 1-butyl-2,3-dimethylimidazolium hexafluorophosphate. However, the reaction yield decreased upon recycling. This result was attributed to base-induced catalyst degradation.



Scheme 8. lonophilic ruthenium-complexes-catalysed transfer hydrogenation reactions.

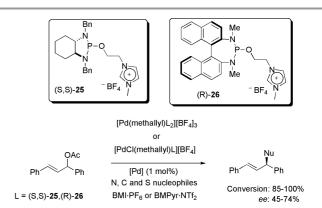
Imidazolium-tagged ferrocenyl diphosphines 23 and 24, analogues of Josiphos ligands, were employed in palladium-catalysed enantioselective allylic substitution reactions with heteroatom nucleophiles (Scheme 9);⁴² potassium phthalimide, 4-methylphenolate and *p*-tolylsulfinite were also employed. For the N-containing nucleophile, the most favourable compromise between yield and enantioselectivity was obtained in a medium composed of EBI·EtOSO₃ and CH₃CN (70% yield and 92% *ee*).

Scheme 9. Imidazolium-tagged ferrocenyl diphosphines employed in the palladium-catalysed allylic substitution with heteroatom nucleophiles.

For O- and S-containing nucleophiles, only modest results were obtained (41% yield with 62% ee and 81% yield with 10% ee, respectively). Moreover, when recycling experiments were performed, disappointing results were obtained. This was

attributed to the high reactivity of the C-H bond at the C2 position in the imidazolium moiety of **23** under basic conditions. However, when CTL **24**, with a methylated C2, was employed, no improvements were achieved in yield or enantioselectivity.

Recently, allyl-palladium complexes containing imidazoliumtagged chiral diaminophosphite ligands (S,S)-25 and (R)-26 were synthesised and also applied as catalysts in asymmetric allylic substitution reactions with heteroatom and carbon nucleophiles (Scheme 10).⁴³ Complexes containing one and two units of (S,S)-25/(R)-26 were tested in BMI·PF₆ and BMPyr·NTf₂ as reaction media. Only 1 mol% of palladium was enough to promote the substitution with up to 100% of conversion for N and C nucleophiles and 85% of conversion for S nucleophiles, in three hours at 35 °C. Concerning the enantioselectivity, 74% ee were obtained using benzylamine, 72% ee were observed for the sodium p-toluenesulfinate and only 45% ee using sodium diethylmalonate. The best results considering both reactivity and enantioselectivity were attained [PdCl(methallyl)**26**][BF₄] BMPyr·NTf₂ in recyclability tests, not expressive results were observed since the conversion decreased from 75 to 55% in four runs, whereas the ee diminished from 75 to 58% ee over 10 reaction cycles. These results were attributed to catalyst deactivation, considering that palladium was not detected in ICP-MS analyses of organic extractive phase. It is important to mention, however, that to best of our knowledge, only one efficient ILbase recycling system has been reported for Pd-catalysed asymmetric allylic substitution.⁴⁴



Scheme 10. Application of allyl-palladium complexes containing an imidazolium-tagged chiral diaminophosphite ligand in N, C, and S- asymmetric allylic substitution.

Ionically tagged Josiphos analogues, **27**, were applied in the rhodium-catalysed hydrogenation of benchmark substrates methyl acetamidoacrylate (MAA) and dimethyl itaconate (DMI) (Scheme 11). The cationic precursor, Rh(NBD)₂BF₄ (NBD = 2,5-norbornadiene), was used with a H₂ pressure of 1 bar at room temperature. Initially, it was observed that the use of appropriate reaction media was crucial for both activity and enantioselectivity. By using a biphasic system composed of *tert*-butyl methyl ether and BMI·BF₄, total conversion and a 99% *ee* were obtained. In the recycling experiments, the ionic

ligands kept the TOF above 1000 h⁻¹ for at least five cycles, whereas for neutral Josiphos ligands, the reaction rate decreased markedly upon each reuse.

$$Ar = Ph \text{ or } Cy$$

$$Ar' = Cy \text{ or } 3,5 \cdot (CF_3)_2 C_5 H_3$$

$$Ar'_2 P Fe$$

$$R = NHAc \text{ or } CH_2COOMe$$

$$R$$

$$R = NHAc \text{ or } CH_2COOMe$$

$$S/C = 200, r.t., 1 \text{ bar}$$

$$R = NHAc \text{ or } CH_2COOMe$$

Scheme 11. Cationic modified Josiphos ligands that were employed in rhodiumcatalysed, biphasic, enantioselective hydrogenation

A series of ionophilic monophosphites, 28, based on D-mannitol was synthesised and successfully applied in the rhodiumcatalysed, enantioselective hydrogenation of enamides, dehydroaminoacids and dimethyl itaconate (Scheme 12).⁴⁶ The ligands provided high yields and excellent enantioselectivity in either CH₂Cl₂ or biphasic IL/toluene media. The best results were obtained with the ligand bearing a six-carbon alkyl chain between the mannitol and imidazolium moieties. The recyclability of the system was tested in BMI·BF₄, BMI·PF₆ and BMMI·BF₄ (BMMI = 1-butyl-2,3-dimethylimidazolium) ILs. In all cases, up to eight recycles could be performed, keeping the yield and enantioselectivity almost constant.

Scheme 12. Mannitol-based charge-tagged monophosphites that were used as ligands in the rhodium-catalysed hydrogenation of olefins

In 2012, the use of the imidazolium-tagged bis(oxazoline) ligand 29 was reported in the copper-catalysed, asymmetric $13).^{47}$ reaction (Scheme Several substituted benzaldehydes were reacted with CH₃NO₂, providing the corresponding adducts. The reaction was effective in various ILs and organic solvents. However, the best enantioselectivity was obtained when the reaction was performed in MeOH. In this medium, 23 to 94% ee was obtained. Moreover, the catalyst could be reused six times, by evaporating the solvent and extracting the product with ethyl ether, without loss of activity or enantioselectivity.

ee: 23 to 94% Scneme 13. imidazoiium-tagged dis(oxazoiine) ilgand that was used in the copper-catalysed, asymmetric Henry reaction.

Metal-catalysed oxidation of olefins

An ionophilic iron(III) complex, 30, bearing three imidazolium moieties was synthesised (Scheme 14) by reacting 31 and FeCl₃ in methanol. 48 This tagged complex was used in the epoxidation of methyl oleate and vegetal oils. Yields ranging from 79 to 98% were obtained when the reactions were performed in BMI·NTf₂, using 15 bar of synthetic air as the oxidising agent. In the oxidation of methyl oleate, the catalytic system was recycled ten times without an apparent decrease in activity. Moreover, no significant iron leaching (< 2 ppm) was observed by means of inductively coupled plasma atomic emission spectroscopy (ICP-AES).

Scheme 14. Fe(III) complex bearing imidazolium moieties that was applied in olefin epoxidation reactions.

The use of ionophilic manganese porphyrins (Figure 3) in alkane and alkene oxidation reactions has also been reported. Pyridinium-substituted catalysts 32 and 33, for instance, were applied to ethylarene oxidation (Scheme 15).49 With optimised conditions (0.4 mol% of 32, BPy·BF₄, and PhIO as the oxidising agent) ethylbenzene was oxidised to 1-phenylethanol and acetophenone with 71 and 29% selectivity, respectively. In recycling experiments, for both 32 and 33, the selectivity for the ketone increased with successive reuse. In terms of activity, for 32, the conversion decreased with reuse, whereas for 33, it remained constant over four oxidation cycles. When substituted arylethenes were used as substrates, a positive effect on the conversion was observed for the electron-donating groups. According to the authors, this result is due to the increased electron density at the α -carbon of ethylbenzene derivatives.

RSCPublishing

ARTICLE

Figure 3. Manganese porphyrins that were used in oxidation reactions.

Catalyst 32 was also used in the oxidation of arylethenes in CH₃CN and BPy·BF₄. ⁵⁰ The system was active and selective for the formation of epoxides, in both media. Moreover, the recyclability of 32 was superior to the non-ionophilic analogue. The synthesis of manganese porphyrins, bound to one, three or four imidazolium units (34), has been described^{51, 52} and applied to olefin epoxidation reactions, using H2O2 as the oxidizing agent (Scheme 15). In an early investigation, ⁵¹ ligand 34c (olefin/catalyst = 75:1) was applied efficiently to the epoxidation of cyclooctene, cyclohexene, 1H-indene and styrene. The oxirane products were obtained with yields ranging from 95 to 100% in CH₃CN, with acetic acid as the cocatalyst. Next, charge-tagged metaloporphyrins were compared to the neutral analogue $[R^1-R^4 = 1.5-Cl(C_6H_3)]$ in arylethene epoxidation.⁵² All catalysts (34a-34c) were active in the epoxidation of styrene with a S/C ratio of 300. High conversions were attained with catalysts 34b and 34c. However, the best selectivity was obtained with the monotagged complex 34a, which provided similar results to the neutral complex (selectivity > 90%). By using substituted styrenes, the authors were able to obtain Hammet plots for the reaction. Again, the reaction was accelerated by electrondonating groups and, furthermore, the small ρ-values suggested no significant charge separation in the transition state.

Scheme 15. Manganese porphyrins bound to imidazolium units, which were applied to the oxidation of olefins and alkanes.

Metal-catalysed olefin hydroformylation

The cationic phosphine CTL **35** was applied in rhodium-catalysed tandem hydroformylation/acetalyzation of olefins in ionic liquid/alcohol media (Scheme 16).⁵³ Initially, the 1-octene was used as substrate model for optimization of ligand counteranion, catalyst loading, and ionic liquid medium. In this way, using, **35**·BF₄, 0.1 mol% of rhodium, in a medium composed by BMI·BF₄ and methanol, the product of hydroformylation was obtained in 96% yield, with 95% of acetalyzation and a linear/branched ratio of 75:25 in 2 h at 80 °C and 50 bar of CO/H₂ (1:1). Following, other alkenes (alkyl and aryl substituted) were also hydroformylated in presence of methanol, ethanol, ethyleneglycol and propyleneglygol, affording the products observed in Scheme 16. The high levels

of acetalyzation were attributed to the Bronsted-acid character of the ligand 35, since when the CTL was substituted by PPh₃, only 1% of acetalyzation was observed. It is noteworthy the recyclability results observed with this strategy. For a system composed by Rh(acac)(CO)₂, 35·BF₄, BMI·BF₄ and methanol conversions greater than 98% and an average acetalyzation of 95% were observed in 12 runs. When methanol was replaced by propyleneglycol, at least 15 runs were performed without significant loss of activity. With both alcohols the lixiviation of rhodium from IL phase was smaller than 0.1%.

CTLs as immobilising agents in NP-catalysed hydrogenation reactions

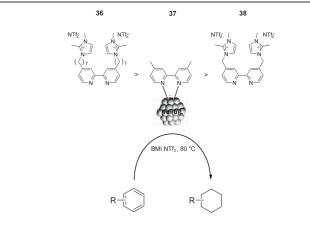
hydroformylation/acetalyzation of olefins in ionic liquid/alcohol media

Metal NPs have been widely used in catalysis because of their unique properties. However, it is well known that "naked" NPs are thermodynamically unstable and must be stabilised to prevent agglomeration. In this context, ionophilic ligands have been employed in catalysis to improve NP activity and stability and, most importantly, to immobilise these NPs in the ionic phase.54

The catalytic activity was strongly influenced by the structure of the CTL stabiliser employed in arene hydrogenation with $[Rh(0)]_n$ NPs, following the trend 36 > 37 > 38 (Scheme 17). The $[Rh(0)]_n$ NPs stabilised by **36**, containing a C7 alkyl chain between the bipyridine and the imidazolium group, showed the highest activity compared to the ligand with only a methylenic group between the bipyridine and the ionophilic group 38. This may be caused by a weaker interaction between the ligand 38 and the NP surface, which decreases the binding affinity of this ligand and promotes decomposition of the NPs under the reaction conditions.

Similarly, bipyridinium CTLs (39 and 40) were employed in styrene hydrogenation using $[Rh(0)]_n$ NPs.⁵⁶ Total conversion of styrene into ethylcyclohexane was observed and the quantitative hydrogenation of the aromatic ring was attributed to the monodentate coordination of the ligand to the NP

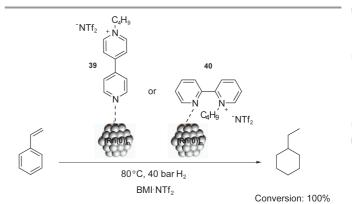
(Scheme 18). Furthermore, NPs with small sizes (around 2.0-2.5 nm) and good stabilities were obtained in the presence of charged ligands. Comparable results were obtained in arene hydrogenation using $[Rh(0)]_n$ NPs stabilised by imidazoliumfunctionalised bipyridine derivatives in Conversions up to 85% were obtained for total hydrogenation of benzene and toluene.



R = Me, Et, "Pr, vinyl

Scheme 17. Hydrogenation of arenes, catalysed by [Rh(0)], NPs stabilised by CTLs in ILs, and the activity observed for the different ligands.

In the same context, functionalised ILs have been employed as the CTL/solvent in catalysis to improve the stability of the NPs. $[Ru(0)]_n$ NPs synthesised in nitrile-functionalised ILs display unusual selectivities towards the hydrogenation of nitrilecontaining aromatic compounds.⁵⁸ [Ru(0)]_n NPs dispersed in (BCN)MI·NTf₂ [(BCN)MI 1-butyronitrile-3methylimidazolium], 41, exclusively hydrogenate nitrile groups instead of arenes, which are typically hydrogenated by $[Ru(0)]_n$ NPs in non-functionalised ILs⁵⁹ (Scheme 19). It is plausible that, in these systems, the nitrile group of the IL is strongly coordinated to the ruthenium surface, which only allows access of nitrile group of the substrate to the NP surface, thereby avoiding arene coordination. Thus, it is possible to state that the presence of a CTL, effectively, modulates the selectivity of the catalyst.



Scheme 18. Hydrogenation of styrene catalysed by [Rh(0)], NPs, which are stabilised by bipyridinium CTLs 39 and 40

Page 9 of 18 Chemical Science

Journal Name ARTICLE

The selective hydrogenation of alkynes to (Z)-alkenes, catalysed by $[Pd(0)]_n$ NPs (7.3 nm) stabilised in CTL/IL **41**, was also recently reported by our group. On the Notably, 3-hexyne was partially hydrogenated to the corresponding (Z)-olefin without any trace of the isomerised by-product. The lack of isomerisation indicates that $[Pd(0)]_n$ NPs exhibit typical behaviour and possess surface-like (multi-site) catalytic properties. Moreover, it is possible to tune the selectivity towards alkenes or alkanes, depending on the hydrogen

pressure employed (Scheme 20). These results are probably related to the low hydrogen-gas solubility in ILs and the associated mass-transfer/diffusion limitations. It is expected that, at low pressures, there is a minimal amount of hydrogen dissolved in the IL, affording the alkene product; on the other hand, increasing the gas pressure results in more hydrogen present in the IL phase to yield total hydrogenation (i.e., the alkane product).

$$\begin{array}{c|c}
 & 4 \text{ atm H}_2, 50 ^{\circ}\text{C} \\
\hline
 & (BCN)MI-NTf}_2 & \text{in IL} \\
\hline
 & NTf}_2 & 41
\end{array}$$

Scheme 19. Selective hydrogenation of benzonitrile, catalysed by $[Ru(0)]_n$ NPs in a nitrile-functionalised IL.⁵⁴

$$Pd(OAc)_{2} \xrightarrow{120\,^{\circ}C, \text{ vacuum}} (BCN)MI.NTf_{2}$$

$$R = H, \text{ aryl, alkyl}$$

$$R = H, \text{ aryl, alkyl}$$

Scheme 20. Hydrogenation of alkynes, which is controlled by a variable hydrogen gas pressure. 60

CTLs as probes for detecting reaction intermediates through ESI-MS

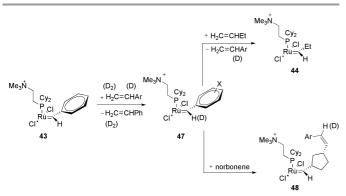
In the last decade, ESI-MS has become a fundamental technique for the detection of intermediates in organometallic catalysis. 21, 61-63 This method permits the transfer of ions from solution into the gas phase, thus allowing the sampling of dissolved, charged organometallics in situ. By using this methodology, important information concerning the catalytic cycle of a plethora of reactions could be obtained (for instance cross-coupling reactions, 64-66 the Wacker oxidation 67, hydrosilylation,68 hydrogenation,69 etc.), including the air- and moisture-sensitive ones. 70 However, ESI represents a "gentle" ionisation method, and only charged intermediates are detectable in ESI-MS. Therefore, reactions that proceed through a neutral mechanism are not likely to be detected properly. Moreover, the common ionisation techniques, protonation/deprotonation, can affect the nature of the catalytic system under investigation. To overcome this limitation, some strategies have been employed, including (i) the formation of charged adducts⁷¹ and (ii) the use of charge-tagged substrates (this strategy has been applied successfully for olefin metathesis,²⁰ cross-coupling reactions,^{19, 72, 73} the Pauson— Khand [2+2+1] cycloaddition⁷⁴ and other catalytic processes⁷⁵). However, both (i) and (ii) limit the scope of the substrates employed. An alternative is to use ionically marked ligands. Here, we describe interesting examples of the use of CTLs as probes to detect intermediates in catalysis. Note that although charged metal compounds behave straightforwardly in ESI-MS, low fragmentation conditions should be used i.e. low cone angle voltage in order to observe parent ions or derivatives. For details, scope and limitations of the use of ESI-MS the readers are invited to consult specialized literature. ⁷⁶⁻⁷⁹

Olefin metathesis

The pioneering work for CTLs to be used in the detection of intermediates through ESI-MS was published by Chen and coworkers in 1998. The authors used charged-tagged ruthenium complex 42 as a probe in cross-metathesis (with 1-butene) and ROM (with cyclobutene, cyclopentene and norbonane) conditions (Scheme 21). Initially, the signal of 43 it was observed in the gas phase, corresponding to the de-coordination of a phosphine ligand. Next, after addition of the olefins, the metathesis adducts 44–46 were observed in the positive-ion ESI-MS [ESI(+)-MS] spectra. Adducts with additional olefin units (up to three) were also observed. ROM of the first cycloalkene unit was much easier than subsequent additions. This finding was attributed to π-complexation of the penultimate double bond to the ruthenium centre.

Scheme 21. CTLs in ESI-MS detection of olefin metathesis intermediates.

In another work with the CTL 43, the same authors evaluated the effect of the carbene substituent and the isotope effect on metathesis rate.81 Initially, the electron-sprayed intermediate, 43, was reacted with substituted styrenes, generating 47 (Scheme 22). The reaction rate of 47 with propene and norbonene was measured. A modest acceleration of the acyclic metathesis reaction was observed in the presence of electron-withdrawing groups on the aryl group of the substituted ruthenium benzylidene. Moreover, the carbene complex formed from 47 and styrene- d_8 exhibited secondary deuterium kinetic isotope effects for the acyclic metathesis of 1-butene and the ROM of norbornene in the formation of 44 and 48, respectively.



Scheme 22. Reaction of electron-sprayed intermediate 43 with substituted styrenes, generating 47 and subsequently 44 and 48.

Remarkable findings, concerning the reversibility of ROM, were obtained with ESI(+)-MS experiments for bifunctional substrates, which offer the product of a ROM reaction the chance to undergo a non-degenerate RCM to form a complex that is isotopically distinguishable from the original complex in MS. The cyclopentane derivative does not react with 44 under the relatively mild conditions in this experiment; the cyclopentene derivative, instead, leads to approximately 10% conversion of 44 to 44-d6 (Scheme 23), indicating that the ROM of cyclopentene had occurred.

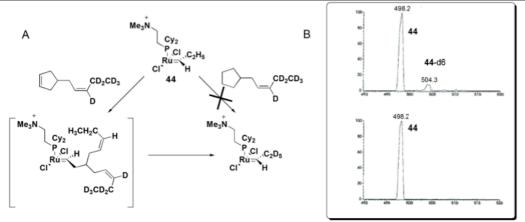
The same charge-tagged intermediate, 42, was also used to study RCM through ESI(+)-MS experiments. Ragain, 43 was generated and, after a gas-phase reaction with ethylene, a charged, 14-electron, methylene ruthenium species was detected. Concerning the reactivity of N(Boc)(allyl)₂ and other diallyl compounds in RCM, it could be confirmed that all monomolecular steps in the catalytic cycle of the RCM, following olefin coordination, are fast, and no intermediate can be accumulated to become detectable by ESI-MS. Additionally, alkylidene trialkylphosphane and phosphonium salts were easily detected and attributed to degradation products.

Cross-coupling reactions

The actual mechanism of the copper-catalysed coupling between phenols/amines and aryl/vinyl halides (Ullmann coupling) is still under discussion. It remains unclear whether carbon—halide bond activation occurs through an oxidative addition, Cu(I)—Cu(III), process (as demonstrated in theoretical

studies, ^{83, 84} reactions with well-defined Cu(III) compounds ⁸⁵⁻⁸⁷ and radical-detection tests ^{88, 89}) or via a radical SET/IAT Cu(I) —Cu(II) pathway (as shown in theoretical studies ⁹⁰ and ESI-MS experiments combined with radical-scavenger tests ⁹¹). Another point of discussion is the putative formation of a nucleophilic copper species, preceding organic-halide activation.

We recently described the synthesis and use of phenanthroline-based ligands **49** and **50** in ESI(+)-MS experiments. ⁹² These cationic ligands were used as probes to detect intermediates in the copper-catalysed coupling of (*E*)-bromostilbene with phenols (Scheme 24).

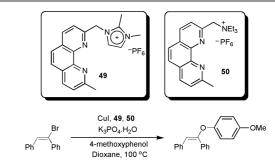


Scheme 23. A) Reaction of **44** with 4-[(*Z*)-2-pentenyl-3,4,4,5,5,5-d6]-cyclopentene or 4-[(*Z*)-2-pentenyl-3,4,4,5,5,5-d6]-cyclopentane. B) Top: ESI(+)-MS spectra of the reaction of **44** with a cyclopentane derivative, with the detection of **44-d6**. Bottom: ESI(+)-MS spectra of the reaction of **44** with a cyclopentane derivative, with no detection of **44-d6**.

In this way, we were able to detect various intermediates (Figure 4). Initially, intermediates 49a and 50a, corresponding to 49 and 50 coordinated to copper iodide, were observed. After the addition of phenol, base and vinyl bromide, various restingstate intermediates could be detected. Intermediates 49b, in which a benzylic cleavage of the ligands had occurred, were similar to those described as very active catalysts in the arylation of phenols, even at very low concentrations of copper (10 ppm). 93 Another important intermediate was 49c. In this species, the ionophilic probe was not cleaved and it contained a Cu-OAr bond. The formation of Cu-nucleophile species has been described in the arylation of phenols94 and for other nucleophiles.^{84, 89, 95-98} These species have been reported to be capable of reacting with aryl halides under mild conditions.^{84, 89,} ⁹⁴⁻⁹⁸ Moreover, **49c** also indicates that the phenol moiety can act as a nucleophile as well as a ligand.

Based on the results obtained from ESI(+)-MS, preliminary kinetic studies and the radical-scavenger experiment, we could propose viable mechanistic pathways for the copper/1,10-phenanthroline-catalysed vinylation of phenols. At first, the coordination of the ligand to CuI takes place, providing a (phen)CuI species, which was detected as **49a** and **50a** in the ESI(+)-MS. Thereafter, an intermediate [(phen)₂Cu]⁺ is formed. The formation of this intermediate was supported by the detection of **49b**. Next, the Cu-OAr intermediate was detected as **49c**, which is reported to be able to react with the organic halides. He radical pathway is not operational, we could argue in favour of an oxidative addition to form a Cu(III) intermediate. Although these species are not common, arylcopper(III) complexes have recently been identified, ^{85, 99, 100} and arylcopper(III)

intermediates containing nitrogen ligands are calculated to be kinetically accessible under the reaction conditions. ⁸⁹



Scheme 24. CTLs **49** and **50** as probes to detect intermediates in the coppercatalysed Ullmann vinylation.

Then, the [(phen)-CuOAr] intermediate would be reformed by a putative reductive elimination, followed by attack of the phenoxide to form the copper species (Scheme 25).

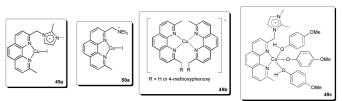


Figure 4. Intermediates detected in ESI(+)-MS.

Charge-tagged carboxylate ligand **51** was synthesised by Neto and co-workers.¹⁷ This ligand was reacted with Cu(OAc)₂, Ni(OAc)₂ and Pd(OAc)₂, generating the corresponding monoand dicationic charged-tagged metal complexes **51a—51f** (Scheme 26).

RSCPublishing

ARTICLE

Scheme 25. Catalytic cycle proposed for the copper-catalysed vinylation of phenols.

The ion-tagged complexes were characterised by ESI(+)-MS and ESI(+)-MS/MS. For both the Cu and Ni complexes, the formation of metallic NHC carbenes was observed in the mass spectra. The palladium dicationic carboxylate was successfully used in the Heck and Suzuki reactions. In both reactions, the activity of 51f was greater than Pd(OAc)₂. Although the palladium carbene was not observed in ESI-MS experiments, the superior activity of the CTL was attributed to formation of this type of intermediate.

It must be mentioned that the same research group described the detection of this NHC carbenes through negative-ion ESI-MS [ESI(–)-MS] experiments of COOH- and SO₃H-substituted IL. In the gas phase, the doubly deprotonated (imidazolium and COOH or SO₃H) NHC carbine was detected. Moreover, the behaviour of these carbenes in the gas phase was similar to those in the liquid phase, because they can react with CO₂ and generate organic carboxilates at the C2 positions of imidazolium. $^{101,\,102}$

Key reaction intermediates associated with Pd catalysis could also be detected and characterized due to the presence of the charge tag on the Pd-complex (Scheme 27). The new charge-tagged Pd-complex is also shown to function as an active catalyst "on water" with the advantage of using cheaper and less reactive aryl chloride substrates in a phosphine-free version of the Heck reaction.

Scheme 26. Reaction of charge-tagged carboxylate ligand **51** with Cu(OAc)₂, Ni(Oac)₂ and Pd(OAc)₂, generating the corresponding mono- and dicationic charge-tagged metal complexes.

Scheme 27. Proposed Pd-reduction by ligand decomposition.

The use of tagged substrates¹⁹ and ligands¹⁰⁴ has been described for the study of the intermediates of the palladium-catalysed Sonogashira cross-coupling reaction through ESI(+)-MS and ESI(-)-MS experiments. The commercial salt of

Page 13 of 18 Chemical Science

Journal Name ARTICLE

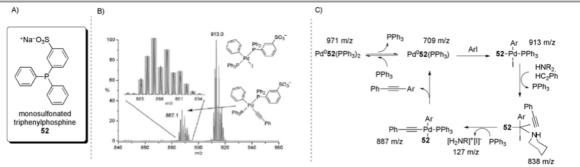
monosulfonated triphenylphosphine [Na]⁺[PPh₂(m-C₆H₄SO₃)]⁻ ([Na]⁺[52]⁻) was used as a precursor to obtain CH₂Cl₂-soluble $[(Ph_3P)_2N]^+[PPh_2(m-C_6H_4SO_3)]^-$ ($[PPN]^+[52]^-$). An equimolar amount of the CTL [PPN][52] was added to a Pd(PPh₃)₄ solution. This mixture provided an ESI(-)-MS spectrum that consisted of only [Pd(52)PPh₃] and [Pd(52)(PPh₃)₂]. After PhI was added, all of the Pd(0) species were consumed and the oxidative addition product [Pd(52-)(PPh3)(Ph)(I)] could be detected. Upon addition of phenylacetylene and NEt₃ the intermediate Pd(52⁻)(PPh₃)(Ph)(C₂Ph)] was formed (Scheme 28.A). Additionally, by using piperidine, the intermediate $[Pd(52^{-})(HNR_2)(Ph)(I)(HC_2Ph)]$ (m/z = 838; Scheme 28.B) could be identified. Collision-induced dissociation (CID) experiments were performed on this complex and loss of phenylacetylene and then piperidine were observed. Moreover, there was no detected loss of benzene, indicating that the triple

bond is π -coordinated in this complex. These results led to the catalytic cycle proposed in Scheme 28.C.

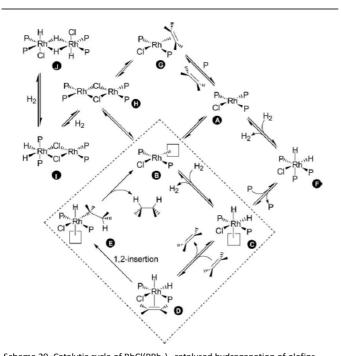
Olefin hydrogenation

Scheme 29 has been studied in detail, ¹⁰⁵⁻¹⁰⁸ and both in-cycle **B**–**E** and off-cycle **A**, **F**–**J** species have been characterised. For this reason, the reaction can be used evaluate the reliability of ESI-MS for detecting intermediates during catalysis. However, because all of the species are neutral, it is necessary to charge-tag them.

Therefore, diphosphines $Ph_2P(CH_2)_nPPh_2$ (n=1, 2, 4, 6) were selectively monobenzylated to produce charge-tagged phosphonium/phosphine $[Ph_2P(CH_2)_nPPh_2CH_2Ph]^+$ ligands. These CTLs were used to dope $RhCl(PPh_3)_3$ under hydrogenation conditions in order to detect the reaction intermediates in ESI(+)-MS.



Scheme 28. A) Structure of monosulfonated triphenylphosphine (52). B) ESI(-)-MS of Pd(PPh₃)₄ + [PPN][52 $^-$] + 100 × (PhI + PhC₂H + NEt₃) in CH₂Cl₂. Inset: isotope pattern match for [Pd(52 $^-$)(PPh₃)(Ph)(C₂Ph)]. C) Intermediates that were directly observed by ESI(-)-MS and the proposed catalytic cycle.



Scheme 29. Catalytic cycle of RhCl(PPh $_3$) $_3$ -catalysed hydrogenation of olefins.

Ligand 53 (n = 4) was added to a solution of RhCl(PPh₃)₃ in chlorobenzene. The reaction was analysed before H₂ was

added, after H2 was added and after the addition of cyclohexene. The results are summarised in Table 1. Initially, various intermediates, in which either one or two PPh3 ligands had been replaced by 53, were detected (for instance $[RhCl(PPh_3)(53^+)_2]$ and $[RhCl(PPh_3)_2(53^+)]$). Reactive **B**-type (see the catalytic cycle) species [RhCl(PPh₃)(53⁺)] and [RhCl(53⁺)₂]₂ were also detected; however, by varying the cone voltage it could be demonstrated that these species were formed from fragmentation of the A-type species. When hydrogen was bubbled through the solution, an immediate change in the mass spectrum was observed. Even at a low cone voltage, a significant amount of the three-coordinate [RhCl(PPh₃)(53⁺)] appeared. In addition, the hydrogenated species $[RhCl(PPh_3)(53^+)_2H_2],$ $[RhCl(PPh_3)_2(53^+)H_2],$ $[RhCl(PPh_3)(53^+)_2H_2BF_4],$ $[Rh_2Cl_2(PPh_3)_3(53^+)H_2]$ [Rh₂Cl₂(PPh₃)₃(**53**⁺)H₄] could be detected. After addition of cyclohexene, despite the change in speciation, no alkenecoordinated (**D**-type) species were detected. However, bubbling ethylene through the hydrogen-saturated solution resulted in the appearance of a small amount (ca. [RhCl(PPh₃)(53⁺)(H₂C=CH₂)] (G-type). In summary, by using this method, all off-cycle (A, F-I) species could be identified rapidly.

RSCPublishing

ARTICLE

Table 1. Species detected in ESI(+)-MS for the reaction of RhCl(PPh₃)₃ with 53

	33 5. 4					
Species	Cycle	Identity	m/z	Intensity before H ₂ addition	Intensity after H ₂ addition	Intensity after cyclohexene addition
Free ligand		53 ⁺	517.2	13	13	4
RhClP ₂	В	$[RhCl(53^+)_2]_2$	586.2	11	3	<1
	В	$[RhCl(PPh_3)(53^+)]$	917.2	24	100	6
RhP ₃ ⁺		$[Rh(PPh_3)_3]^+$	889.2	15	8	30
RhClP ₃	A	$[RhCl(PPh_3)(53^+)_2]$	717.2	16	9	<1
	F	$[RhCl(PPh_3)(53^+)_2H_2]$	718.2	-	3	<1
	Α	$[RhCl(PPh_3)_2(53^+)]$	1179.3	100	10	100
	F	$[RhCl(PPh_3)_2(53^+)H_2]$	1181.3	-	77	<1
	Α	$[RhCl(PPh_3)(53^+)_2 BF_4]$	1521.4	4	<1	2
	F	$[RhCl(PPh_3)(53^+)_2H_2 BF_4]$	1523.4	-	2	<1
Rh ₂ Cl ₂ P ₄	Н	$[Rh_2Cl_2(PPh_3)_3(53^+)]$	1581.2	6	2	3
	I	$[Rh_2Cl_2(PPh_3)_3(53^+)H_2]$	1583.2	-	2	<1
	J	$[Rh_{2}Cl_{2}(PPh_{3})_{3}(53^{+})H_{4}]$	1585.2	_	<1	<1

An iron(III) complex with three ionic tags 54 was applied to the reduction of olefins in imidazolium-based ILs under oxidative conditions. The catalyst was very efficient in promoting reactions involving biomass derivatives. ICP analysis revealed that the use of this catalyst greatly prevented catalyst leaching and as little as 2 ppm of Fe was detected in the organic phase of the reaction. This indicates the efficient anchorage of the complex in BMI·NTf2 IL. Moreover, the activity of this complex remained unchanged after ten runs. Some important mechanistic insights for this new reaction were also provided, mostly based on ESI quadrupole time-of-flight MS (ESI-QTOF-MS), as can be seen in Scheme 30. Based on these experiments, a catalytic cycle that includes a high-valence Fe atom was proposed.

Metal-catalysed Multicomponent Biginelli reactions

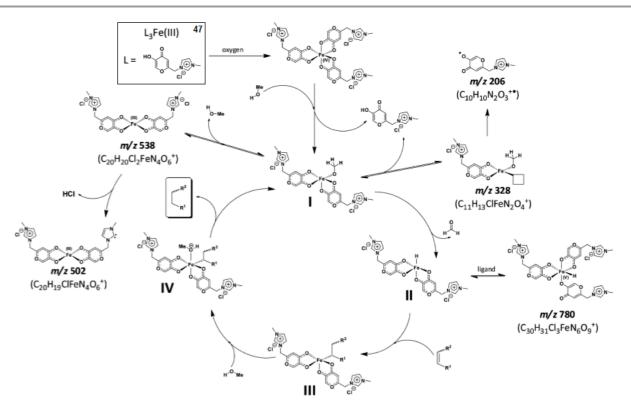
The Biginelli reaction¹¹⁰ is a acid-catalyzed, three-component reaction between an aldehyde, a ß-ketoester and urea constitutes a rapid and facile synthesis of dihydropyrimidones, which are

interesting compounds with a potential for pharmaceutical application.

This reaction catalysed by a Lewis acid in an IL was evaluated by Neto and co-workers using ESI-MS. 111 This multicomponent reaction was used to obtain the biologically active 3,4-dihydropyrimidin-2(1H)-one (DHPMs). As indicated by ESI-MS experiments, the ionic medium plays a fundamental role in this synthesis, owing to the stabilisation of charged intermediates. Presently, there are three major pathways accepted for this reaction: (i) the iminium, (ii) the Knoevenagel and (iii) the enamine mechanisms. 112-114 Through this work, the authors could detect some key intermediates and products of the reaction by using ESI(+)-MS(/MS) (Figure 5). The online monitoring of the Biginelli reaction allowed the authors to detect and characterise the so-called iminium intermediate (Figure 5E), indicating that, under these conditions, the preferred mechanistic pathway is the iminium mechanism. No key intermediate of the enamine mechanism could be detected.

RSCPublishing

ARTICLE



Scheme 30. Proposed catalytic cycle for olefin reduction catalysed by **54** in the presence of methanol. Major ions detected in ESI(+)-QTOF-MS experiments are indicated by their m/z values, and proposals for the origins of the intermediates are shown.

RSCPublishing

ARTICLE

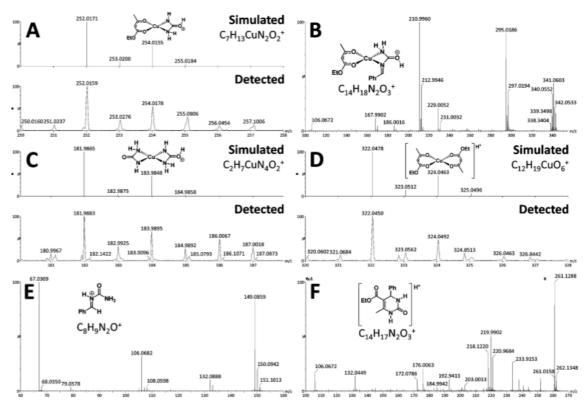


Figure 5. Key intermediates and products detected (and characterised) by ESI(+)-MS(/MS): A) ESI(+)-MS of [I + H]+; B) ESI(+)-MS/MS of [III + H]+; C) ESI(+)-MS of [V + H]+; D) ESI(+)-MS of [V + H]+; E) ESI(+)-MS/MS of the key Biginelli reaction intermediate [A + H]+, i.e., the so-called iminium intermediate; F) ESI(+)-MS/MS of the Biginelli adduct [DHPM + H]+.

This reaction has also been studied using the new ion-tagged iron catalyst 55 and 56 (Figure 6) in ILs. High yields were obtained and the system could be recovered and reused up to eight times. High-resolution ESI-QTOF-MS experiments were performed to determine the reaction mechanism.

Figure 6. Ion-tagged iron catalyst used in the Biginelli reaction.

The three proposed mechanisms for the Bignelli reaction were investigated by ESI-QTOF-MS and MS/MS. Only the intermediates from the iminium mechanism were detected. No intermediates from the Knoevenagel or enamine pathways were found.

Iron-catalysed olefin epoxidation

An ionically tagged imidazolium-based iron(III) complex 54 was used in the oxidation of alkenes in imidazolium-based ILs in air (also hydrogen peroxide).⁴⁸ The epoxidised olefin was obtained in very good yields (84-91%) and at least ten recycling reactions could be performed. ESI-QTOF-MS experiments were performed to achieve a better understanding of the active catalytic species that promoted epoxidation. The results pointed firmly towards two different oxidation states of the metal centre [Fe(IV) and Fe(V)], depending mostly on the selection of the oxidising agent. Hydrogen-peroxide oxidation may proceed through a radical pathway and may use a Fe(IV) species in its catalytically active form, whereas air oxidation may prefer a concerted mechanism with an Fe(V)-based intermediate as the active species to promote epoxidation. Some important mechanistic insights could be provided based on ESI-QTOF-MS results for the oxidation reaction, which clearly indicated that oxidation can take place by two different pathways, depending on the reaction conditions, that is, a radical or a concerted mechanism.

Journal Name ARTICLE

15.

Conclusions and perspectives

It is evident that, with the advent of IL-phase chemistry, a new class of organic charged ligands has emerged. On the contrary to classical water-phase catalysis, for which negatively charged ligands (in most cases, P-containing ligands) are used, IL-phase catalysis is mainly based on positively charged ligands. This is necessary, because an incorrect solvent pair can lead to low conversions, poor product extraction, no phase separation and catalyst lixiviation. Using this approach, various classical homogeneous catalytic processes have been successfully transposed to liquid-liquid biphasic catalysis. However, so far, it is only in rare cases that the changes to the mechanism and selectivity of the transformations, imposed by the intrinsic ionic nature of the media, have been addressed. Moreover, even fewer insights have been gathered for the supramolecular organisation imposed by these highly organised fluids on the catalytically active sites. Therefore, a more detailed investigation on the mechanistic pathway in ionic media is necessary to allow the design of more efficient catalysts (for improved conversion, selectivity and sustainable catalytic processes). Notably, CTLs have also been used with a high degree of success in colloidal catalytic process.

It also appears that the use of CTLs has opened a new window of opportunities for the investigation of reaction pathways through ESI-MS. This approach has already proven to be one of the most important tools for detecting several species involved in various catalytic reactions directly from the solution. It is also expected that, in view of the virtually non-volatile nature of ILs, other techniques will be used to probe and monitor *in situ* reactions performed in solution, such as techniques requiring a high vacuum and those that are currently limited to solid-state chemistry, for example X-ray photoelectron spectroscopy, low-energy ion scattering spectroscopy and TEM. This may also lead to important *in situ* solution-phase information that can be used for the design of new and more efficient catalysts.

Acknowledgements

We acknowledge the following Brazilian agencies for financial support: CNPq, FAPERGS, CAPES, INCT-Catal. and MCTI.

Notes

^aLaboratory of Molecular Catalysis, Institute of Chemistry – UFRGS. Av. Bento Gonçalves 9500, 91501-970, CP 15003, Porto Alegre, RS, Brazil. Fax +55(51)33087304.

- M. H. Abraham, P. L. Grellier, J.-L. M. Abboud, R. M. Doherty and R. W. Taft, *Can. J. Chem.*, 1988, 66, 2673-2686.
- 2. C. C. Tzschucke, C. Markert, W. Bannwarth, S. Roller, A. Hebel and R. Haag, *Angew. Chem. Int. Ed.*, 2002, **41**, 3964-4000.
- 3. J.-i. Yoshida and K. Itami, *Chem. Rev.*, 2002, **102**, 3693-3716.
- 4. E. de Wolf, G. van Koten and B.-J. Deelman, *Chem. Soc. Rev.*, 1999, **28**, 37-41.
- 5. J.-M. Vicent, Top. Curr. Chem., 2012, 308, 153-174.
- 6. A. Köllhofer and H. Plenio, *Chem. Eur. J.*, 2003, **9**, 1416-1425.
- 7. M. an der Heiden and H. Plenio, *Chem. Eur. J.*, 2004, **10**, 1789-

- J. R. Gregório, R. Rosa, A. N. F. Mendes and J. C. Bayón, *Catal. Lett.*, 2011, 141, 977-981.
- 9. F. Joó, Acc. Chem. Res., 2002, **35**, 738-745.
- 10. B. Cornils, Org. Process Res. Dev., 1998, 2, 121-127.
- 1. B. Cornils, J. Mol. Catal. A: Chem., 1999, 143, 1-10.
- 12. N. Pinault and D. W. Bruce, Coord. Chem. Rev., 2003, 241, 1-25.
- B. Cornils and E. G. Kuntz, J. Organomet. Chem., 1995, 502, 177-186.
- 14. E. G. Kuntz, Chem. Tech., 1987, 17, 570-575.
 - E. G. Kuntz, Patent Fr. 2.314.910 1975.
- R. Sebesta, I. Kmentova and S. Toma, Green Chem., 2008, 10, 484-496.
- F. F. D. Oliveira, M. R. dos Santos, P. M. Lalli, E. M. Schmidt, P. Bakuzis, A. A. M. Lapis, A. L. Monteiro, M. N. Eberlin and B. A. D. Neto, *J. Org. Chem.*, 2011, 76, 10140-10147.
- C. S. Consorti, G. L. P. Aydos and J. Dupont, *Chem. Commun.*, 2010, 46, 9058-9060.
- K. L. Vikse, Z. Ahmadi, C. C. Manning, D. A. Harrington and J. S. McIndoe, *Angew. Chem. Int. Ed.*, 2011, 50, 8304-8306.
- 20. C. Adlhart and P. Chen, *Helv. Chim. Acta*, 2000, **83**, 2192-2196.
- D. M. Chisholm and J. S. McIndoe, *Dalton Trans.*, 2008, 30, 3933-3945.
- 22. M. Lombardo and C. Trombini, ChemCatChem, 2010, 2, 135-145.
- C. S. Consorti, G. L. P. Aydos, G. Ebeling and J. Dupont, Organometallics, 2009, 28, 4527-4533.
- C. S. Consorti, G. L. P. Aydos, G. Ebeling and J. Dupont, *Org. Lett.*, 2008, 10, 237-240.
- 25. G. Liu and J. Wang, Angew. Chem. Int. Ed., 2010, 49, 4425-4429.
- N. Clousier, A. Filippi, E. Borré, E. Guibal, C. Crévisy, F. Caijo, M. Mauduit, I. Dez and A.-C. Gaumont, *ChemSusChem*, 2014, 7, 1043-1045.
- R. Wang, J. C. Xiao, B. Twamley and J. M. Shreeve, *Org. Biomol. Chem.*, 2007, 5, 671-678.
- J. C. Xiao, B. Twamley and J. M. Shreeve, Org. Lett., 2004, 6, 3845-3847.
- J.-C. Xiao and J. n. M. Shreeve, J. Org. Chem., 2005, 70, 3072-3078.
- R. H. Wang, M. M. Piekarski and J. M. Shreeve, *Org. Biomol. Chem.*, 2006, 4, 1878-1886.
- M. Lombardo, M. Chiarucci and C. Trombini, *Green Chem.*, 2009, 11, 574-579.
- 32. C. C. Cassol, A. P. Umpierre, G. Machado, S. I. Wolke and J. Dupont, *J. Am. Chem. Soc.*, 2005, **127**, 3298-3299.
- C. J. Mathews, P. J. Smith, T. Welton, A. J. P. White and D. J. Williams, *Organometallics*, 2001, 20, 3848-3850.
- 34. L. Xu, W. Chen, J. Ross and J. Xiao, Org. Lett., 2001, 3, 295-297.
- D. Zhao, Z. Fei, T. J. Geldbach, R. Scopelliti and P. J. Dyson, J. Am. Chem. Soc., 2004, 126, 15876-15882.
- C. Chiappe, D. Pieraccini, D. Zhao, Z. Fei and P. J. Dyson, *Adv. Synth. Catal.*, 2006, 348, 68-74.
- C.-L. Xia, C.-F. Xie, Y.-F. Wu, H.-M. Sun, Q. Shen and Y. Zhang, Org. Biomol. Chem., 2013, 11, 8135-8144.
- 38. R. B. Bedford, D. W. Bruce, R. M. Frost, J. W. Goodby and M. Hird, *Chem. Commun.*, 2004, 2822-2823.
- G. Cahiez, V. Habiak, C. Duplais and A. Moyeux, *Angew. Chem. Int. Ed.*, 2007, 46, 4364-4366.
- 40. H.-n. Deng, Y.-l. Xing, C.-l. Xia, H.-m. Sun, Q. Shen and Y.
- Zhang, *Dalton Trans.*, 2012, **41**, 11597-11607.

 T. J. Geldbach and P. J. Dyson, *J. Am. Chem. Soc.*, 2004, **126**,
- 8114-8115.
 42. R. Sebesta and F. Bilcik, Tetrahedron Asymmetry, 2009, 20,
- 1892-1896.43. M. J. Bravo, I. Favier, N. Saffon, R. M. Ceder, G. Muller, M.
- Gómez and M. Rocamora, Organometallics, 2014, 33, 771-779.
- 44. I. Favier, A. B. Castillo, C. Godard, S. Castillon, C. Claver, M. Gomez and E. Teuma, *Chem. Commun.*, 2011, **47**, 7869-7871.
- X. D. Feng, B. Pugin, E. Kuesters, G. Sedelmeier and H. U. Blaser, Adv. Synth. Catal., 2007, 349, 1803-1807.
- Y. W. Zhao, H. M. Huang, J. P. Shao and C. G. Xia, *Tetrahedron Asymmetry*, 2011, 22, 769-774.
 - Z. M. Zhou, Z. H. Li, X. Y. Hao, J. Zhang, X. Dong, Y. Q. Liu, W. W. Sun, D. Cao and J. L. Wang, *Org. Biomol. Chem.*, 2012, 10, 2113-2118.

ARTICLE Journal Name

109.

- M. R. dos Santos, J. R. Diniz, A. M. Arouca, A. F. Gomes, F. C. Gozzo, S. M. Tamborim, A. L. Parize, P. A. Z. Suarez and B. A. D. Neto, *ChemSusChem*, 2012, 5, 716-726.
- W. Liu, Q. X. Wan and Y. Liu, Monatsh. Chem., 2010, 141, 859-865.
- Y. Liu, H. J. Zhang, Y. Lu, Y. Q. Cai and X. L. Liu, Green Chem., 2007, 9, 1114-1119.
- R. De Paula, M. M. Q. Simoes, M. Neves and J. A. S. Cavaleiro, *Catal. Commun.*, 2008, 10, 57-60.
- R. De Paula, M. M. Q. Simoes, M. Neves and J. A. S. Cavaleiro, J. Mol. Catal. A: Chem., 2011, 345, 1-11.
- X. Jin, K. Zhao, F. Cui, F. Kong and Q. Liu, *Green Chem.*, 2013, 15, 3236-3242.
- J. D. Scholten, B. C. Leal and J. Dupont, ACS Catal., 2011, 2, 184-200
- R. R. Dykeman, N. Yan, R. Scopelliti and P. J. Dyson, *Inorganic Chemistry*, 2011, 50, 717-719.
- B. Léger, A. Denicourt-Nowicki, H. l. n. Olivier-Bourbigou and A. Roucoux, *Inorg. Chem.*, 2008, 47, 9090-9096.
- B. Léger, A. Denicourt-Nowicki, H. Olivier-Bourbigou and A. Roucoux, *Tetrahedron Lett.*, 2009, 50, 6531-6533.
- M. H. G. Prechtl, J. D. Scholten and J. Dupont, *J. Mol. Catal. A: Chem.*, 2009, 313, 74-78.
- M. H. G. Prechtl, M. Scariot, J. D. Scholten, G. Machado, S. r. R. Teixeira and J. Dupont, *Inorg. Chem.*, 2008, 47, 8995-9001.
- R. Venkatesan, M. H. G. Prechtl, J. D. Scholten, R. P. Pezzi, G. Machado and J. Dupont, J. Mater. Chem., 2011, 21, 3030-3036.
- 61. L. S. Santos, Eur. J. Org. Chem., 2008, 2008, 235-253.
- 62. M. N. Eberlin, Eur. J. Mass Spectrom., 2007, 13, 19-28.
- 63. D. Schröder, Acc. Chem. Res., 2012, 45, 1521.
- P. A. Enquist, P. Nilsson, P. Sjoberg and M. Larhed, *J. Org. Chem.*, 2006, 71, 8779-8786.
- C. Raminelli, M. H. G. Prechtl, L. S. Santos, M. N. Eberlin and J. V. Comasseto, *Organometallics*, 2004, 23, 3990-3996.
- N. Taccardi, R. Paolillo, V. Gallo, P. Mastrorilli, C. F. Nobile, M. Raisanen and T. Repo, Eur. J. Inorg. Chem., 2007, 4645-4652.
- D. Harakat, J. Muzart and J. Le Bras, RSC Adv., 2012, 2, 3094-3099.
- 68. C. Vicent, M. Viciano, E. Mas-Marza, M. Sanau and E. Peris, *Organometallics*, 2006, **25**, 3713-3720.
- A. B. Chaplin and P. J. Dyson, *Organometallics*, 2007, 26, 2447-2455.
- 70. A. T. Lubben, J. S. McIndoe and A. S. Weller, *Organometallics*, 2008, **27**, 3303-3306.
- X. S. He, S. S. Zhang, Y. L. Guo, H. Y. Wang and G. Q. Lin, Organometallics, 2012, 31, 2945-2948.
 M. A. Schade, J. E. Feckenstem, P. Knochel and K. Koszinowski,
- 72. M. A. Schade, J. E. Peckenstein, F. Knocher and K. Roszmowski,
 J. Org. Chem., 2010, 75, 6848-6857.
 73. L. Fiebig, H. G. Schmalz and M. Schafer, Int. J. Mass spectrom.,
- 2011, 308, 307-310.
 M. A. Henderson, J. Luo, A. Oliver and J. S. McIndoe,
- Organometallics, 2011, **30**, 5471-5479.
- X. Q. Chen, G. N. Khairallah, R. A. J. O'Hair and S. J. Williams, *Tetrahedron Lett.*, 2011, 52, 2750-2753.
- S. Crotti, R. Seraglia and P. Traldi, *Eur. J. Mass Spectrom.*, 2011, 17, 85-99.
- 77. Z. X. Tian and S. R. Kass, *J. Am. Chem. Soc.*, 2008, **130**, 10842-
- 78. W. T. Zhu, Y. Yuan, P. Zhou, L. Zeng, H. Wang, L. Tang, B. Guo
- W. T. Zhu, Y. Yuan, P. Zhou, L. Zeng, H. Wang, L. Tang, B. Guo and B. Chen, *Molecules*, 2012, 17, 11507-11537.
- W. Henderson and J. S. McIndole, Mass Spectrometry of Inorganic and Organometallic Compounds, Wiley, Chichester, 2005.
- C. Hinderling, C. Adlhart and P. Chen, *Angew. Chem. Int. Ed.*, 1998 37, 2685-2689
- C. Adlhart, C. Hinderling, H. Baumann and P. Chen, J. Am. Chem. Soc., 2000, 122, 8204-8214.
- 82. H. Y. Wang and J. O. Metzger, *Organometallics*, 2008, **27**, 2761-2766.
- 83. H. Z. Yu, Y. Y. Jiang, Y. Fu and L. Liu, *J. Am. Chem. Soc.*, 2010, 132, 18078-18091.
- 84. S. L. Zhang and Y. Q. Ding, Organometallics, 2011, 30, 633-641.

- L. M. Huffman and S. S. Stahl, *J. Am. Chem. Soc.*, 2008, **130**, 9196-+.
- A. Casitas, N. Ioannidis, G. Mitrikas, M. Costas and X. Ribas, Dalton Trans., 2011, 40, 8796-8799.
- A. Casitas, A. E. King, T. Parella, M. Costas, S. S. Stahl and X. Ribas, *Chem. Sci.*, 2010, 1, 326-330.
- H. J. Cristau, P. P. Cellier, J. F. Spindler and M. Taillefer, *Chem. Eur. J.*, 2004, 10, 5607-5622.
- J. W. Tye, Z. Weng, A. M. Johns, C. D. Incarvito and J. F. Hartwig, J. Am. Chem. Soc., 2008, 130, 9971-9983.
- G. O. Jones, P. Liu, K. N. Houk and S. L. Buchwald, J. Am. Chem. Soc., 2010, 132, 6205-6213.
- C. K. Tseng, M. C. Tseng, C. C. Han and S. G. Shyu, Chem. Commun., 2011, 47, 6686-6688.
- J. Limberger, B. C. Leal, D. F. Back, J. Dupont and A. L. Monteiro, Adv. Synth. Catal., 2012, 354, 1429-1436.
- 93. A. Ouali, M. Taillefer, J. F. Spindler and A. Jutand, Organometallics, 2007, 26, 65-74.
- J. W. Tye, Z. Weng, R. Giri and J. F. Hartwig, *Angew. Chem. Int. Ed.*, 2010, 49, 2185-2189.
- B. M. Choudary, C. Sridhar, M. L. Kantam, G. T. Venkanna and B. Sreedhar, *J. Am. Chem. Soc.*, 2005, 127, 9948-9949.
- E. R. Strieter, D. G. Blackmond and S. L. Buchwald, J. Am. Chem. Soc., 2005, 127, 4120-4121.
- A. Shafir, P. A. Lichtor and S. L. Buchwald, J. Am. Chem. Soc., 2007. 129, 3490-+.
- G. Franc, Q. Cacciuttolo, G. Lefevre, C. Adamo, I. Ciofini and A. Jutand, *ChemCatChem*, 2011, 3, 305-309.
- L. M. Huffman and S. S. Stahl, *Dalton Trans.*, 2011, 40, 8959-8963.
- R. Xifra, X. Ribas, A. Llobet, A. Poater, M. Duran, M. Sola, T. D.
 P. Stack, J. Benet-Buchholz, B. Donnadieu, J. Mahia and T.
 Parella, Chem. Eur. J., 2005, 11, 5146-5156.
- Y. E. Corilo, F. M. Nachtigall, P. V. Abdelnur, G. Ebeling, J. Dupont and M. N. Eberlin, RSC Adv., 2011, 1, 73-78.
- P. M. Lalli, T. S. Rodrigues, A. M. Arouca, M. N. Eberlin and B. A. D. Neto, *RSC Adv.*, 2012, 2, 3201-3203.
- 103. M. R. dos Santos, R. Coriolano, M. N. Godoi, A. L. Monteiro, H. C. B. de Oliveira, M. N. Eberlin and B. A. D. Neto, New J. Chem., 2014, 38, 2958-2963.
- K. L. Vikse, M. A. Henderson, A. G. Oliver and J. S. McIndoe, *Chem. Commun.*, 2010, 46, 7412-7414.
- S. B. Duckett, C. L. Newell and R. Eisenberg, J. Am. Chem. Soc., 1994, 116, 10548-10556.
- J. Halpern, T. Okamoto and A. Zakhariev, J. Mol. Catal., 1977, 2, 65-68.
 P. Meakin, J. P. Jesson and C. A. Tolman, J. Am. Chem. Soc..
 - P. Meakin, J. P. Jesson and C. A. Tolman, J. Am. Chem. Soc., 1972, 94, 3240-3242.
 - J. M. Brown, P. L. Evans and A. R. Lucy, *Journal of the Chemical Society, Perkin Transactions* 2, 1987, 1589-1596.
 - M. R. d. Santos, A. F. Gomes, F. C. Gozzo, P. A. Z. Suarez and B. A. D. Neto, *ChemSusChem*, 2012, 5, 2383-2389.
 F. Sweet and J. D. Ficsekie, *J. Am. Chem. Soc.* 1973, 95, 8741.
- F. Sweet and J. D. Fissekis, *J. Am. Chem. Soc.*, 1973, 95, 8741-8749.
 L. M. Ramos, A. Y. Ponce de Leon y Tobio, M. R. dos Santos, H.
 - L. M. Ramos, A. Y. Ponce de Leon y Tobio, M. R. dos Santos, H. C. B. de Oliveira, A. F. Gomes, F. C. Gozzo, A. L. de Oliveira and B. A. D. Neto, *J. Org. Chem.*, 2012, 77, 10184-10193.
- I. Cepanec, M. Litvić, M. Filipan-Litvić and I. Grüngold, Tetrahedron, 2007, 63, 11822-11827.
- M. N. Godoi, H. S. Costenaro, E. Kramer, P. S. Machado, M. G.
 M. D'Oca and D. Russowsky, *Quim. Nova*, 2005, 28, 1010-1013.
- 114. C. O. Kappe, J. Org. Chem., 1997, 62, 7201-7204.
 - L. M. Ramos, B. C. Guido, C. C. Nobrega, J. R. Corrêa, R. G. Silva, H. C. B. de Oliveira, A. F. Gomes, F. C. Gozzo and B. A. D. Neto, *Chem. Eur. J.*, 2013, 19, 4156-4168.