RSC Advances



This is an *Accepted Manuscript*, which has been through the Royal Society of Chemistry peer review process and has been accepted for publication.

Accepted Manuscripts are published online shortly after acceptance, before technical editing, formatting and proof reading. Using this free service, authors can make their results available to the community, in citable form, before we publish the edited article. This Accepted Manuscript will be replaced by the edited, formatted and paginated article as soon as this is available.

You can find more information about *Accepted Manuscripts* in the **Information for Authors**.

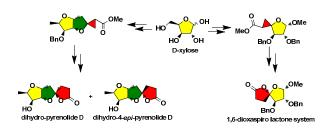
Please note that technical editing may introduce minor changes to the text and/or graphics, which may alter content. The journal's standard <u>Terms & Conditions</u> and the <u>Ethical guidelines</u> still apply. In no event shall the Royal Society of Chemistry be held responsible for any errors or omissions in this *Accepted Manuscript* or any consequences arising from the use of any information it contains.



www.rsc.org/advances

Graphical Abstract

A one-pot protocol for the stereoselective construction of γ -spiroketal γ -lactone frameworks from sugar derived spiro-cyclopropanecarboxylic acids involving a ring enlargement and cyclization reaction is revealed.



RSCPublishing

Journal Name

COMMUNICATION

Cite this: DOI: 10.1039/x0xx00000x

Received ooth January 2012, Accepted ooth January 2012

DOI: 10.1039/x0xx00000x

www.rsc.org/

Stereoselective synthesis of 1,6dioxaspirolactones from spirocyclopropanecarboxylated sugars: Total synthesis of dihydro-pyrenolide D

Bandi Ramakrishna^a and Perali Ramu Sridhar^a

An efficient method for the stereoselective construction of 1,6dioxaspiro[4.n]decan-2-one systems (n = 4, 5) from sugar derived spirocyclopropane carboxylic acids involving a onepot ring-opening and cyclization reaction is revealed. The generality of the methodology and its application in the total synthesis of dihydro-pyrenolide D and 4-*epi*-dihydropyrenolide D are reported.

1,6-dioxaspiro system, particularly in the form of spiroketal¹ or spirolactone,² is one of the intriguing structural unit present in a number of highly bioactive natural products.³ For example, marine toxins like azaspiracids,⁴ pinnatoxins,⁵ pteriatoxins,⁶ spongistatins⁷ and spirolides⁸ etc. possess the spiroketal moiety as the core structure. The spiroketal framework provides the essential conformation that is essential to unveil the biological activity in these molecules. This was evidenced by some of the simplified spiroketal fragments which were found to retain the biological activity that was exhibited by the parent natural product.⁹ Despite their wide occurrence, methods for the enantioselective construction of these frameworks are very limited.¹ A major challenge in the construction of these spirocycles is the stereoselective formation of quaternary ketal centre. The traditional method for the spiroketal synthesis involves an acid catalyzed ketalization of a dihydroxy ketone precursor, which often produces the thermodynamic product.¹⁰ On the other hand, oxidative radical cyclization is a contemporary approach that offers an access to the kinetically controlled preparation of spiroketals.¹¹ Recently, IBX/Yb(OTf)₃ mediated ring enlargement of donor-acceptor cyclopropanes to give [n,5]-spiroketals in moderate yield has been reported.¹² Although several methods have been reported for the synthesis of spiroketals, the stereoselective protocols for the preparation

of spirolactones (γ -spiroketal γ -lactones) are very scarce.¹³ In addition, spirolactones are also an excellent synthons for the preparation of spiroketals¹⁴ as well as for further functional group modifications. Apart from directed protocols,15 photolytic oxidative cyclization of sugar derived nononamides¹⁶ and gold phosphate-catalyzed one-pot three component coupling reaction of alkynols, anilines and glyoxylic acid towards the preparation of spirolactones¹⁷ are noteworthy. In continuation of our investigation towards the application of cyclopropanecarboxylated sugars in the stereoselective synthesis of bicycilc architectures,¹⁸ herein we report a general methodology for the preparation of carbohydrate derived 1,6dioxa[n,5]-spiroketal butyrolactones (n = 5, 6) involving a one-pot ring expansion and cyclization reaction of sugar derived donoracceptor spiro-cyclopropanecarboxylic acids.¹⁹ Further, the developed methodology was successfully utilized in the total synthesis of pyrenolide D analogues, 2,3-dihydro-pyrenolide D and 2,3-dihydro-4-epi-pyrenolide D.

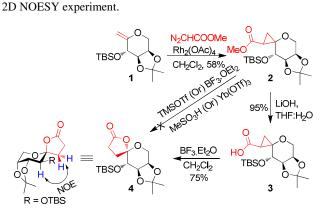
The synthesis of carbohydrate derived donor-acceptor cyclopropanecarboxylic acid was planned starting from the *exo*-glycals of type **1**. Thus, $Rh_2(OAc)_4$ catalyzed cyclopropanation of *exo*-glycal²⁰ **1** using methyldiazoacetate provided the spiro-cyclopropanecarboxylate **2** as a mixture of diastereomers.[§] In contrast to the 1,2-cyclopropane carboxylated sugars which have been shown to undergo ring-opening followed by cyclization reaction,²¹ direct exposure of spiro-cyclopropanecarboxylate **2** to a series of Lewis acids did not provide the expected spirolactone **4**. This might be attributed due to the higher stability and lower strain of spiro-cyclopropanecarboxylate, when compared to linearly fused systems.

We assumed that, converting the cyclopropanecarboxylate to the corresponding carboxylic acid will increase the electrophilicity of the carbonyl group and facilitate the cyclopropane ring opening.

Page 2 of 5

COMMUNICATION

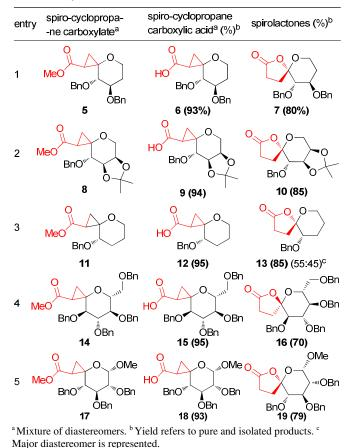
Thus, ester **2** was hydrolyzed to give spiro-cyclopropanecarboxylic acid **3** and reacted with catalytic BF₃.Et₂O. Under these conditions, **3** underwent a facile one-pot ring-opening and cyclization reaction to provide the expected spirolactone **4** as a single diastereomer. The formation of a single diastereomer clearly indicates the existence of oxonium ion intermediate that is trapped by the carboxylic acid, minimizing the anomeric effect of both the rings, which leads to the formation of thermodynamically more stable spirocyclic system. The stereochemistry at the spirocentre was unambiguously assigned by



Scheme 1 Synthesis of 1,6-dioxaspiro[4.5]decan-2-one by a one-pot ring-opening and cyclization reaction.

 Table 1. Stereoselective synthesis of pyranose derived 1,6-dioxaspiro[4.5]

 decan-2-one systems.

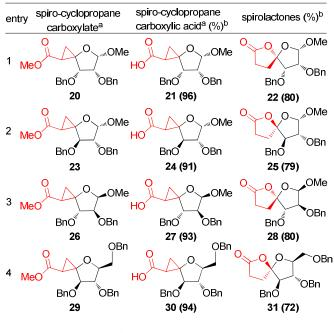


Encouraged with this result the generality of the reaction was investigated by applying it to a number of sugar derived spiro-

cyclopropanecarboxylic acids. Thus, a series of pyranose fused cyclopropanecarboxylated sugar derivatives 5, 8 and 11 were subjected to the base hydrolysis to obtain the corresponding spirocyclopropanecarboxylic acids 6, 9 and 12, respectively, in excellent yield. Subjecting these acid derivatives to the BF₃.Et₂O mediated ring-opening cyclization reaction provided the sugar derived 1,6,dioxaspirolactones 7, 10 and 13, respectively, in good yield. In the all ring-opening and cyclization reactions we observed the formation of thermodynamically more stable spirolactone as the only product, except in the case of spirolactone 13 in which a 55:45 ratio of thermodynamic vs kinetic product formation was observed (Table 1, entry 1-3). Towards the application of this methodology to fully substituted hexose derived spirocyclic systems, glucose based donoracceptor cyclopropanecarboxylated compounds 14 and 17 were hydrolyzed to obtain the corresponding acids 15 and 18 which were upon exposure to BF₃.Et₂O lead to the formation of 1,6dioxaspiro[4.5]decan-2-one systems 16 and 19 as single diastereomers, respectively.

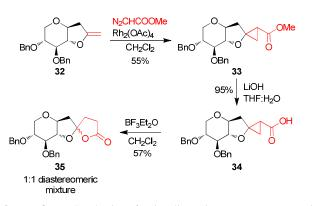
The methodology was further evaluated in the case of furanose fused spiro-cyclopropanecarboxylic spiroacids. Thus, cyclopropanecarboxylates 20, 23, 26 and 29 were hydrolyzed to obtain furanose fused spiro-cyclopropanecarboxylic aicds 21, 24, 27 and 30, respectively. Reaction of these acids with BF₃.Et₂O provided the 1,6-dioxaspiro[4.4]nonan-2-one motifs 22, 25, 28 and 31 as single diastereomers in good yield. Interestingly, it was observed that in all the spirolactones that were synthesized, the oxygen of the lactone prefer to have a 1,2-syn relationship. These observations indicate that the stereochemistry at spirocentre is a cumulative outcome based on the stability of the chair-like oxonium ion intermediate and the anomeric effect, which will be substantially influenced by the stereocentre adjacent to the spirocentre.²²

Table 2. Stereoselective synthesis of furanose derived 1,6-dioxaspiro[4.4] nonan-2-one systems.



^aMixture of diastereomers. ^bYield refers to pure and isolated products.

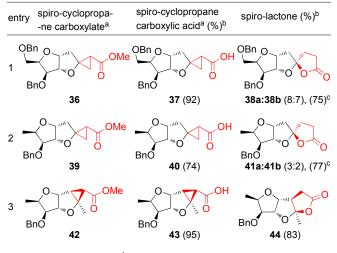
To examine the application of this methodology in bicyclic systems, *exo*-olefin **32** was cyclopropanated to give a diastereomeric mixture of tricyclic cyclopropanecarboxylate **33** which upon base hydrolysis provided the corresponding carboxylic acid **34**. BF₃.Et₂O mediated



Scheme 2 Synthesis of tricyclic spiro systems possessing spirolactone moiety.

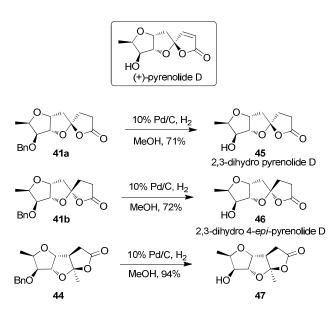
Application of the similar protocol on spiro-cyclopropane carboxylic acids **37** and **40**, synthesized from esters **36** and **39**, provided the spiro-lactones **38a** and **38b** (8:7) and **41a** and **41b** (3:2), respectively (Table 3, entry 1 and 2). The lower diastereoselectivity in these reactions might be due to the lack of stereocentre adjacent to the spirocenter. The methodology is also equally applicable to the synthesis of fused lactones that has been shown by synthesizing the cyclopropanecarboxylic acid **43**, prepared from **42**,²³ and treating with BF₃.Et₂O to give linearly fused tricyclic lactone **44** as a single diastereomer (Table 3, entry 3).²⁴

Table 3. Synthesis of tricyclic spirosystems.



^aMixture of diastereomers. ^bYield refers to pure and isolated products. ^c Major diastereomer is represented.

To demonstrate the significance of the developed methodology we planned to synthesize the analogues of a bio-active spirolactone containing natural product pyrenolide D^{25} (IC₅₀ = 4 µg/mL against HL-60). Thus, purified spirolactones **41a** and **41b** were treated with 10% Pd/C under hydrogen atmosphere to give the 2,3-dihydro-pyrenolide D **45**, and 2,3-dihydro-4-*epi*-pyrenolide D **46**. Surprisingly to the best of our knowledge, the synthesis of dihydro-pyrenolides **45** and **46** has not been reported to date. We assume that the biological activity of these compounds would reveal the importance of the unsaturated lactone moiety in the natural product



Scheme 3 Synthesis of pyrenolide D analogues and linearly fused tricyclic lactone.

Conclusions

In conclusion, a stereoselective protocol for the construction of spiro[6.5] and spiro[5.5]lactone using a diastereomeric mixture of carbohydrate derived spiro-cyclopropanecarboxylates was revealed. The generality of the reaction was investigated by applying the methodology to synthesize a variety of spirocyclic systems. In all the spiro-lactones that were synthesized it was observed that there is a pronounced effect of the stereocentre adjacent to the anomeric position which directs the chirality of emerging spirocentre. This methodology was also further applied to synthesize a series of tricyclic spiro[furan-2,2'furo[3,2-b]furan] ring systems. A successful application of the developed methodology was shown by synthesizing dihydropyrenolide D and dihydro-4-epi-pyrenolide D. Exploitation of this protocol in the total synthesis of bioactive natural products and the investigation of controlling the stereochemistry at the spirocentre are in progress.

We thank Council of Scientific and Industrial Research (CSIR), New Delhi (Grant No: 01(2408)/10/EMR-II) for support.

Notes and references

^{*a*} School of Chemistry, University of Hyderabad, Hyderabad – 500 046.

§ To the best of our knowledge highly diastereoselective cyclopropanation of exocyclic enol ethers has not yet been demonstrated. Electronic Supplementary Information (ESI) available: Experimental procedures, characterization data and copies of ¹H and ¹³C spectra of all new compounds, copies of DEPT, COSY and NOESY spectra of all spirocyclic lactones. See DOI: 10.1039/c000000x/

COMMUNICATION

- (a) F. Perron and K. F. Albizati, *Chem. Rev.* 1989, **89**, 1617–1661;
 (b) J. E. Aho, P. M. Pihko and T. K. Rissa, *Chem. Rev.* 2005, **105**, 4406–4440.
- 2 (a) W.-L. Xiao, H.-J. Zhu, Y.-H. Shen, R.-T. Li, S.-H. Li, H.-D. Sun,
 Y.-T. Zheng, R.-R. Wang, Y. Lu, C. Wang and Q.-T. Zheng, *Org. Lett.* 2005, 7, 2145-2148; (b) J. Robertson, P. T. Chovatia, T. G. Fowler, J. M. Withey and D. J. Woollaston, *Org. Biomol. Chem.* 2010, 8, 226–233.
- For reviews on chemistry of spiroketals and their synthesis: (a) M.
 A. Brimble and F. A. Farès, *Tetrahedron* 1999, 55, 7661-7706; (b) T.
 K. Mead and B. N. Brewer, *Curr. Org. Chem.* 2003, 7, 227–256; (c)
 M. A. Brimble, D. P. Furkert and *Curr. Org. Chem.* 2003, 7, 1461–1484; (d) L. Cala, F. J. Fañanás and F. Rodríguez, *Org. Bimol. Chem.* 2014, 12, 5324-5330; (e) S. V. Ley, R. M. Myers, L.-G. Milroy in *Science of Synthesis*, 2007, Vol 29, pp: 613-689. Ed. S. Warriner. Houben-Weyl, Thieme-Verlag, Stuttgart, Germany.
- 4 M. Satake, K. Ofuji, H. Naoki, K. J. James, A. Furey, T. McMahon, J. Silke and T. Yasumoto, *J. Am. Chem. Soc.* 1998, **120**, 9967-9968.
- 5 (a) D. Uemura, T. Chou, T. Haino, A. Nagatsu, S. Fukuzawa, S.-Z. Zeng and H.-S. Chen, *J. Am. Chem. Soc.* 1995, **117**, 1155-1156; (b) T. Chou, O. Kamo and D. Uemura, *Tetrahedron Lett.* 1996, **37**, 4023-4026; (c) T. Chou, T. Haino, M. Kuramoto and D. Uemura, *Tetrahedron Lett.* 1996, **37**, 4027-4030; (d) N. Takada, N. Umemura, K. Suenaga, T. Chou, A. Nagatsu, T. Haino, K. Yamada and D. Uemura, *Tetrahedron Lett.* 2001, **42**, 3491-3494.
- 6 N. Takada, N. Umemura, K. Suenaga and D. Uemura, *Tetrahedron Lett.* 2001, **42**, 3495-3497.
- 7 (a) G. R. Pettit, Z. A. Cichacz, F. Gao, C. L. Herald, M. R. Boyd, J. M. Schmidt and J. N. A. Hooper, *J. Org. Chem.* 1993, 58, 1302-1304;
 (b) J. Pietruszka, *Angew. Chem. Int. Ed.* 1998, 37, 2629-2636; (c) G. R. Pettit, *J. Nat. Prod.* 1996, 59, 812-821.
- 8 (a) T. Hu, J. M. Curtis, Y. Oshima, M. A. Quilliam, J. A. Walter, W. M. Watson-Wright and J. L. C. Wright, *J. Chem. Soc., Chem. Commun.* 1995, 2159-2161; (b) T. Hu, I. W. Burton, A. D. Cembella, J. M. Curtis, M. A. Quilliam, J. A. Walter and J. L. C. Wright, *J. Nat. Prod.* 2001, 64, 308-312.
- 9 (a) B. A. Kulkarni, G. P. Roth, E. Lobkovsky and J. A. Porco, Jr., J. Comb. Chem. 2002, 4, 56–72; (b) H. Huang, C. Mao, S.-T. Jan and F. M. Uckun, Tetrahedron Lett. 2000, 41, 1699–1702; (c) F. M. Uckun, C. Mao, A. O. Vassilev, H. Huang and S.-T. Jan, Bioorg. Med. Chem. Lett. 2000, 10, 541–545; (d) S. Mitsuhashi, H. Shima, T. Kawamura, K. Kikuchi, M. Oikawa, A. Ichihara and H. Oikawa, Bioorg. Med. Chem. Lett. 1999, 9, 2007–2012; (e) G. Zinzalla, L.-G. Milroy and S. V. Ley, Org. Biomol. Chem. 2006, 4, 1977-2002.
- 10 P. Deslongchamps, D. D. Rowan, N. Pothier, G. Sauvé, J. K. Saunders, *Can. J. Chem.* 1981, **59**, 1105-1121.
- 11 J. Sperry, Y.-C. Liu and M. A. Brimble, Org. Biomol. Chem. 2010, 8, 29-38.
- 12 C. Brand, G. Rauch, M. Zanoni, B. Dittrich and D. B. Werz, J. Org. Chem. 2009, 74, 8779–8786.
- 13 (a) J. M. Mellor and S. Mohammed, *Tetrahedron* 1993, 49, 7547-7556; (b) G. L. Bundy, C. H. Lin and J. C. Sih, *Tetrahedron* 1981, 37, 4419- 4429; (c) A. P. Rauter, J. Figueiredo, M. Ismael, T. Canda, J. Font and M. Figueredo, *Tetrahedron: Asymmetry* 2001, 12, 1131–1146.

- 14 P. DeShong and P. J. Rybczynski, J. Org. Chem. 1991, 56, 3207-3210.
- 15 (a) M. Yamamoto, M. Yoshitake and K. Yamada, J. Chem. Soc., Chem. Commun. 1983, 991-992; (b) E. Pavlakos, T. Georgiou, M. Tofi, T. Montagnon and G. Vassilikogiannakis, Org. Lett. 2009, 11, 4556-4559.
- 16 A. Martín, I. Pérez-Martín and E. Suárez, Org. Lett. 2005, 7, 2027-2030.
- 17 L. Cala, A. Mendoza, F. J. Fañanás and F. Rodríguez, *Chem. Commun.* 2013, 49, 2715-2717.
- (a) B. Ramakrishna and P. R. Sridhar, Org. Lett. 2013, 15, 4474-4477;
 (b) P. R. Sridhar, K. Seshadri and G. M. Reddy, Chem. Commun. 2012, 48, 756-758.
- 19 For reviews on carbohydrate fused donor-acceptor cyclopropanes: (a) H.-U. Reissig, *Top. Curr. Chem.* 1988, **144**, 73-135; (b) H.-U. Reissig and R. Zimmer, *Chem. Rev.* 2003, **103**, 1151–1196; (c) M. Yu and B. L. Pagenkopf, *Tetrahedron* 2005, **61**, 321–347; (d) F. De Simone and J. Waser, *Synthesis* 2009, 3353-3374; (e) E. Wenkert, *Acc. Chem. Res.* 1980, **13**, 27-31; (f) T. F. Schneider, J. Kaschel and D. B. Werz, *Angew. Chem. Int. Ed.* 2014, **53**, 5504 5523.
- 20 All the *exo*-glycals were synthesized by elimination of HI from the corresponding iodomethyl pyranose/furanose or by methylenation of the corresponding protected lactone with Petasis reagent. For more *exo*-glycals and spirocyclopropanes please see Ref. 18a.
- 21 C. Kim, T. Brady, S. H. Kim and E. A. Theodorakis, *Syn. Comm.* 2004, **34**, 1951-1965.
- 22 The influence of the stereocentre adjacent to the spirocentre in spirolctone stereochemistry is under investigation.
- 23 Compound 42 was obtained by cyclopropanation of the corresponding *endo*-glycal, which was obtained by the isomerization of *exo*-glycal precursor for the synthesis of 39 under chromatographic purification over neutral alumina. Please see the supporting information.
- 24 Although formation of spirolactones and linearly fused bicyclic lactones goes through oxonium ion intermediate, it should be noted that, unlike the formation of spiro-lactones, the stereochemistry of linearly fused bicyclic ketal/acetal centre is fully governed by the stereochemistry of cyclopropane carboxylate starting material.
- 25 For isolation: (a) M. Nukina and H. Hirota, *Biosci. Biotech. Biochem.* 1992, **56**, 1158-1159. For total synthesis: (b) K. M. Engstrom, M. R. Mendoza, M. Navarro-Villalobos and D. Y. Gin, *Angew. Chem. Int. Ed.* 2001, **40**, 1128-1130. For synthesis of analogues, see: (c) J. Robertson, K. Stevens and S. Naud, *Synlett.* 2008, 2083-2086.