RSC Advances



This is an *Accepted Manuscript*, which has been through the Royal Society of Chemistry peer review process and has been accepted for publication.

Accepted Manuscripts are published online shortly after acceptance, before technical editing, formatting and proof reading. Using this free service, authors can make their results available to the community, in citable form, before we publish the edited article. This Accepted Manuscript will be replaced by the edited, formatted and paginated article as soon as this is available.

You can find more information about *Accepted Manuscripts* in the **Information for Authors**.

Please note that technical editing may introduce minor changes to the text and/or graphics, which may alter content. The journal's standard <u>Terms & Conditions</u> and the <u>Ethical guidelines</u> still apply. In no event shall the Royal Society of Chemistry be held responsible for any errors or omissions in this *Accepted Manuscript* or any consequences arising from the use of any information it contains.



www.rsc.org/advances

Journal Name

COMMUNICATION

RSCPublishing

Metal-Free Radical Perfluoroalkylation of (Hetero)Arenes

Cite this: DOI: 10.1039/x0xx00000x

Sabilla Zhong,^{*a*} Andreas Hafner,^{*a*} Christoph Hussal,^{*a*} Martin Nieger,^{*b*} and Stefan Bräse^{*a,c**}

Received 00th January 2012, Accepted 00th January 2012

DOI: 10.1039/x0xx00000x

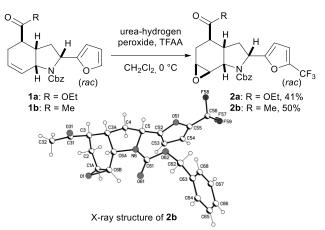
www.rsc.org/

We report a metal-free radical perfluoro¬alkylation method which uses inexpensive and commercially available perfluorocarboxylic anhydrides as an easy to use source of perfluoroalkyl radicals. This approach allows the perfluoroalkylation of different arenes, such as benzene derivatives, furans, thiophenes, and pyrroles, including highly functionalized compounds.

Although fluoroorganyls are very rare in nature, fluorinated compounds play an important and crucial role in modern life and material science.¹ Due to the unique properties of carbon-fluorine bonds such as their high stability, low polarization and strong electron withdrawing effects, the fluorine substituent is a common structural motif in various commercially important compounds, especially in pharmaceuticals and agrochemicals.² Over the last vears, there has been a lot of attention towards the research of new perfluoroalkylation methods, as perfluoroalkyl groups can be regarded as a superior fluorine substituent, with similar but mostly distinctly increased effects.³ Nowadays, several different approaches for the introduction of perfluoroalkyl groups into organic compounds are known allowing straightforward routes to functionalized perfluoroalkylated compounds.⁴ However, most routes still require expensive perfluoroalkyl sources like (perfluoroalkyl)trimethylsilanes,⁵ (perfluroalkyl)dibenzothiophenium salts (Umemoto's reagents)⁶ or perfluoroalkyl benziodoxole derivatives (Togni's reagents).^{6,7} In contrast to these perfluoroalkylating agents, perfluoroalkylic anhydrides are a cheap and readily available perfluoroalkyl source.

In the course of our studies towards the total synthesis of thiodiketopiperazine natural products,⁸ we attempted to epoxidize the double bond in our key intermediates **1a** or **1b**. We discovered that using a combination of urea–hydrogen peroxide (UHP) and

trifluoroacetic anhydride⁹ led to compounds 2a and 2b, where trifluoromethylation occurred at the 2-position of the furan moiety (Scheme 1). The structure of 2b was confirmed by X-ray analysis.



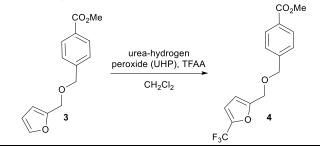
Scheme 1. Epoxidation/trifluoromethylation of furyl hexahydroindoles and molecular structure of **2b** (one of the two crystallographic independent molecules is shown).

Inspired by the simplicity of this trifluoromethylation reaction we then started investigations towards a general perfluoroalkylation protocol using the reagent combination UHP/TFAA. In an earlier publication, Sawada and co-workers generated bis(trifluoro-acetyl)peroxide (BTFAP) by oxidation of TFAA with 30 wt.-% hydrogen peroxide, and the resulting solution was stored and used for trifluoromethylation of various arenes.¹⁰ This is based on a radical reaction: Homolytic cleavage of the peroxide and CO_2 extrusion generates trifluoromethyl radicals, which are able to attack several (hetero-)arenes. However, the yield of BTFAP was only 30%

and needed Freon 113 (1,1,2-trichloro-1,2,2-trifluoroethane) as solvent, which should be avoided due to its ozone-depleting and environmentally harmful properties. Furthermore, the reactant solution contained pure and explosive BTFAP, for which particular caution is necessary during handling. The products were analyzed by GC-MS and were not isolated, possibly due to high volatility of trifluoromethylated products. In addition, perfluoroalkylations with those conditions were carried out successfully on a number of arenes and heteroarenes described in a variety of articles by Yoshida, Sawada and Kobayashi.¹¹

Main advantages of replacing 30 wt.-% aqueous H_2O_2 with UHP are its convenient handling (the crystalline solid can be stored at room temperature) and the release of pure H_2O_2 upon treatment with TFAA, leading to a potentially higher yield and concentration of H_2O_2 and therefore BTFAP. Because of *in situ* generation of BTFAP, an isolation of this explosive reagent can be avoided, which is a major advantage compared to the previous method. Furthermore, we used the more common CH_2Cl_2 instead of Freon as solvent.

Table 1. Screening of the reaction conditions for thetrifluoromethylation of furan 3.



| entry | equiv. | equiv. | time | temp. | yield |
|------------------|--------|--------|-------|-------|------------------------|
| | UHP | TFAA | | | |
| 1 | 6 | 6 | 0.5 h | 0 °C | 12% (¹⁹ F) |
| 2 | 6 | 12 | 2.0 h | 0 °C | 15% (¹ H) |
| 3 | 10 | 20 | 1.0 h | 0 °C | 49% (isol.) |
| 4 | 15 | 30 | 2.0 h | 0 °C | 32% (¹ H) |
| 5 ^{a)} | 10 | 10 | 1.5 h | 0 °C | 0% |
| 6 ^{b)} | 10 | 20 | 1.0 h | 0 °C | 23% (¹ H) |
| 7 ^{c)} | 10 | 20 | 1.5 h | 0 °C | 11% (¹ H) |
| 8 | 10 | 20 | 1.0 h | rt. | 0% |
| 9 ^{d)} | 10 | 20 | 2.5 h | 0 °C | 11% (¹ H) |
| 10 ^{e)} | 10 | 20 | 1.0 h | 0 °C | 47% (¹ H) |

TFAA was added over 10 min if not stated otherwise. The reactions were performed on a 0.2 mmol scale. a) TFAA was added in one portion; b) TFAA was added over 6 min; c) TFAA was added over 30 min; d) concentrated reaction mixture (2 mL); e) inverse experimental procedure: TFAA was added to UHP in CH₂Cl₂ (4 mL) at 0 °C over 10 min. It was stirred for another 6 min before a solution of **3** in CH₂Cl₂ (2 mL) was added over 20 min.

In order to isolate the trifluoromethylated products and to avoid problems arising from high volatility, we chose substituted furan **3** as substrate, easily accessible by etherification of furfuryl alcohol.¹² Several reaction conditions were screened (Table 1). We observed that changing the UHP/TFAA ratio from 1:1 (6:6 equivalents, entry 1) to 1:2 (6:12 equivalents, entry 2) led to a minor improvement of yield from 12% to 15%. Furthermore, the yield was higher when increasing the reagent equivalents to 10:20 (entry 3), but

another increase to 15:30 equivalents resulted again in decrease of yield (entry 4). The TFAA addition rate is also important: when added in one portion, no product was obtained (entry 5). By fast addition over 6 min (entry 6) or slow addition over 30 min (entry 7) the yield was significantly lower than with TFAA addition over 10 min (entry 3). When the temperature was raised to room temperature (entry 8), no product was found after the reaction, and a more concentrated substrate solution affected the yield adversely (entry 9). Interestingly, there was no significant change of yield when the reaction procedure was reversed (entry 10). We were pleased to see that trifluoromethylation occurred selectively at the 2-position of the furan moiety with UHP/TFAA in CH_2Cl_2 in up to 49% isolated yield. The best results were obtained with 10 equivalents of UHP and 20 equivalents of TFAA (addition over 10 min) at 0 °C (entry 3).

Next, we investigated the substrate scope of the UHP/TFAA trifluoromethylation (Figure 1). We were able to trifluoromethylate another furan derivative (\rightarrow 5), a thiophene derivative (\rightarrow 6), benzofuran (\rightarrow 7), Boc-protected indole (\rightarrow 8), and a pyrrole derivative (\rightarrow 9) at the 2-position. Furthermore, the reaction was successful on a variety of electron-rich benzene derivatives, including [2.2]paracyclophane (\rightarrow 10). Product 10 was separated from the crude mixture along with double and triple trifluoromethylated side products of unknown regioselectivity and ratio.

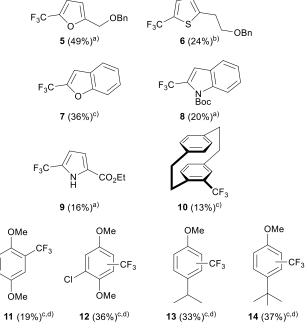
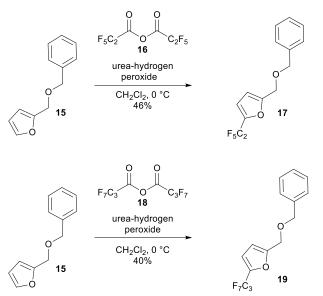


Figure 1. Substrate scope of the UHP/TFAA trifluoromethylation. The reactions were performed on a 0.2 mmol scale (for **5**, **6**, **8–10**), 0.5 mmol scale (for **7**) or a 0.15 mmol scale (for **11–14**). a) isolated yield; b) ¹H NMR yield with mesitylene as internal standard; c) ¹⁹F NMR yield with *o*-fluoronitrobenzene as internal standard; d) inverse experimental procedure: TFAA was added to UHP in CH₂Cl₂ (1 mL) at 0 °C and the solution was stirred for another 10 min before the arene was added (entry 6: as 1 M solution; entries 7–9: neat). Afterwards the reaction mixture was stirred for 2 h at room temperature; isomeric mixtures of mono- and ditrifluoromethylated products were obtained for **11–14**.

However, in the case of all other benzene derivatives, attempts to separate the isomeric products from the crude mixture were not successful. Therefore the yields for 11-14 were determined from the crude mixture by ¹⁹F NMR with *o*-fluoronitrobenzene as internal standard, yet assignment of the different products (regioisomers, double trifluoromethylated products) was not possible.

Having proven that TFAA is a valuable and feasible source of CF_3 radicals, we explored the use of the corresponding longer-chained pentafluoropropionic and heptafluorobutyric anhydride (**16**, **18**). Treatment of furan derivative **15** with these carboxylic anhydrides in combination with UHP gave perfluoroalkylated furans **17** and **19** in 46% and 40% isolated yield respectively (Scheme 2).



Scheme 2. Pentafluoroethylation and heptafluoropropylation of furan derivative **15**.

Conclusions

In conclusion, we showed that the inexpensive reagents trifluoroacetic anhydride (TFAA) in presence of urea-hydrogen peroxide (UHP) can be used as a new source of trifluoromethyl radicals for the trifluoromethylation of electron-rich (hetero-)arenes. The reaction proceeds fast at 0 °C within few hours and can be applied to complex systems, such as functionalized hydroindoles **1a** and **1b**. Furthermore, by using longer-chained perfluoro carboxylic anhydrides instead of TFAA, it is also possible to obtain the corresponding pentafluoroethyl and heptafluoropropyl derivatives.

Acknowledgements

We gratefully acknowledge the Deutsche Telekom Stiftung (fellowship to S.Z.) and the Landesgraduiertenförderung Baden-Württemberg (fellowship to A.H.).

Notes and references

^{*a*} Karlsruhe Institute of Technology (KIT), Institute of Organic Chemistry, Fritz-Haber-Weg 6, D-76131 Karlsruhe; Tel: +49 721 608-48581; E-mail: braese@kit.edu.

^b Laboratory of Inorganic Chemistry, Department of Chemistry, University of Helsinki, P. O. Box 55, 00014 University of Helsinki, Finland.

^c Institute of Toxicology and Genetics, Hermann-von-Helmholtz-Platz 1, D-76344 Eggenstein-Leopoldshafen, Germany.

[†] Electronic Supplementary Information (ESI) available: Experimental details, analytical data, and crystallographic data for **2b**. See DOI: 10.1039/c000000x/

- J. F. Liebman, A. Greenberg and W. R. Dolbier, Jr. (Eds.), Fluorinecontaining Molecules: Structure, Reactivity, Synthesis, and Applications, VCH, New York, 1988; D. O'Hagan and D. B. Harper, J. Fluorine Chem., 1999, 100, 127; F. H. Vaillancourt, E. Yeh, D. A. Vosburg, S. Garneau-Tsodikova and C. T. Walsh, Chem. Rev., 2006, 106, 3364.
- P. Kirsch, Modern Fluoroorganic Chemistry; Wiley-VCH: Weinheim, Germany, 2004; R. Filler, Y. Kobayashi and Y. L. Yagupolskii, Organofluorine Compounds in Medicinal Chemistry and Biological Applications; Elsevier: Amsterdam, 1993; S. Purser, P. R. Moore, S. Swallow and V. Gouverneur, Chem. Soc. Rev., 2008, 37, 320; C. Isanbor and D. O'Hagan, J. Fluorine Chem., 2006, 127, 303; P. Jeschke, ChemBioChem, 2004, 5, 570.
- 3 Recent reviews: T. Liang, C. N. Neumann and T. Ritter, *Angew. Chem. Int. Ed.*, 2013, **52**, 8214; Z. Jin, G. B. Hammond and B. Xu, *Aldrichimica Acta*, 2012, **45**, 67; A. Hafner, N. Jung and S. Bräse, *Synthesis*, 2014, **46**, 1440.
- 4 O. A. Tomashenko, E. C. Escudero-Adan, M. M. Belmonte and V. V. Grushin, Angew. Chem. Int. Ed., 2011, 50, 7655; H. Morimoto, T. Tsubogo, N. D. Litvinas and J. F. Hartwig, Angew. Chem. Int. Ed., 2011, 50, 3793; G. Danoun, B. Bavarmagnai, M. F. Grunberg and L. J. Goossen, Angew. Chem. Int. Ed., 2013, 52, 7972; X. L. Jiang, L. L. Chu and F. L. Qing, J. Org. Chem., 2012, 77, 1251; E. J. Cho, T. D. Senecal, T. Kinzel, Y. Zhang, D. A. Watson and S. L. Buchwald, Science, 2010, 328, 1679; Y. Ji, T. Brueckl, R. D. Baxter, Y. Fujiwara, I. B. Seiple, S. Su, D. G. Blackmond and P. S. Baran, Proc. Nat. Acad. Sci., 2011, 108, 14411; B. Morandi, J. Cheang and E. M. Carreira, Org. Lett., 2011, 13, 3080; D. A. Nagib and D. W. C. MacMillan, Nature, 2011, 480, 224; A. Hafner and S. Bräse, Angew. Chem. Int. Ed., 2012, 51, 3713; Q. Qi, Q. Shen and L. Lu, J. Am. Chem. Soc., 2012, 134, 6548; Y. Ye and M. S. Sanford, J. Am. Chem. Soc., 2012, 134, 9034; A. Hafner, T. S. Fischer and S. Bräse, Eur. J. Org. Chem., 2013, 7996; A. Hafner, T. J. Feuerstein and S. Bräse, Org. Lett., 2013, 15, 3468; M. Nappi, G. Bergonzini and P. Melchiorre, Angew. Chem. Int. Ed., 2014, 53, 4921.
- L. Chu and F.-L. Qing, J. Am. Chem. Soc., 2010, 132, 7262; L. Chu and F.-L. Qing, Org. Lett., 2010, 12, 5060; A. Hafner and S. Bräse, Adv. Synth. Catal., 2011, 353, 3044; E. J. Cho and S. L. Buchwald, Org. Lett., 2011, 13, 6552; L. Chu and F.-L. Qing, J. Am. Chem. Soc., 2012, 134, 1298; X. Mu, T. Wu, H.-Y. Wang, Y.-L. Guo and G. Liu, J. Am. Chem. Soc., 2012, 134, 878; J. Xu, B. Xiao, C.-Q. Xie, D.-F. Luo, L. Liu and Y. Fu, Angew. Chem. Int. Ed. Engl., 2012, 51, 12551; A. Hafner and S. Bräse, Adv. Synth. Catal., 2013, 355, 996; X. Wang, Y. Xu, F. Mo, G. Ji, D. Qiu, J. Feng, Y. Ye, S. Zhang, Y. Zhang and J. Wang, J. Am. Chem. Soc., 2013, 135, 10330; A. Hafner, A. Bihlmeier, M. Nieger, W. Klopper and S. Bräse, J. Org. Chem.,

2013, **78**, 7938; Y.-F. Wang, G. H. Lonca and S. Chiba, *Angew. Chem. Int. Ed.*, 2014, **53**, 1067.

- N. Shibata, A. Matsnev and D. Cahard, Beilstein J. Org. Chem., 6 2010, 6, 65; X. Wang, L. Truesdale and J.-Q. Yu, J. Am. Chem. Soc., 2010, 132, 3648; C.-P. Zhang, Z.-L. Wang, Q.-Y. Chen, C.-T. Zhang, Y.-C. Gu and J.-C. Xiao, Angew. Chem. Int. Ed., 2011, 50, 1896; C.-P. Zhang, Z.-L. Wang, Q.-Y. Chen, C.-T. Zhang, Y.-C. Gu and J.-C. Xiao, Chem. Commun., 2011, 47, 6632; H. Kawai, T. Furukawa, Y. Nomura, E. Tokunaga and N. Shibata, Org. Lett., 2011, 13, 3596; X.-G. Zhang, H.-X. Dai, M. Wasa and J.-Q. Yu, J. Am. Chem. Soc., 2012, 134, 11948; Y. Yasu, T. Koike and M. Akita, Angew. Chem. Int. Ed., 2012, 51, 9567; L.-S. Zhang, K. Chen, G. Chen, B.-J. Li, S. Luo, Q.-Y. Guo, J.-B. Wie and Z.-J. Shi, Org. Lett., 2013, 15, 10; S. Mizuta, S. Verhoog, K. M. Engle, T. Khotavivattana, M. O'Duill, K. Wheelhouse, G. Rassias, M. Medebielle and V. Gouverneur, J. Am. Chem. Soc., 2013, 135, 2505; Y. Yasu, T. Koike and M. Akita, Org. Lett., 2013, 15, 2136; J.-J. Dai, C. Fang, B. Xiao, J. Yi, J. Xu, Z.-J. Liu, X. Lu, L. Liu and Y. Fu, J. Am. Chem. Soc., 2013, 135, 8436.
- A. E. Allen and D. W. C. MacMillan, J. Am. Chem. Soc., 2010, 132, 4986; A. T. Parsons and S. L. Buchwald, Angew. Chem. Int. Ed., 2011, 50, 9120; X. Wang, Y. Ye, S. Zhang, J. Feng, Y. Xu, Y. Zhang and J. Wang, J. Am. Chem. Soc., 2011, 133, 16410; T. Liu, X. Shao, Y. Wu and Q. Shen, Angew. Chem. Int. Ed. Engl., 2012, 51, 540; A. T. Parsons, T. D. Senecal and S. L. Buchwald, Angew. Chem. Int. Ed. Engl., 2012, 51, 2947; P. G. Janson, I. Ghoneim, N. O. Ilchenko and K. J. Szabó, Org. Lett., 2012, 14, 2882; Q.-H. Deng, H. Wadepohl and L. H. Gade, J. Am. Chem. Soc., 2012, 134, 10769.
- 8 B. M. Ruff, S. Zhong, M. Nieger, M. Sickert, C. Schneider and S. Bräse, *Eur. J. Org. Chem.*, 2011, 6558.
- 9 M. S. Cooper, K. Daniels, A. Marsh, D. Rainford and A. S. Smith, Synlett, 1990, 533.
- 10 H. Sawada, M. Nakayama, M. Yoshida, T. Yoshida and N. Kamigata, J. Fluorine Chem., 1990, 46, 423.
- 11 M. Yoshida, H. Amemiya, M. Kobayashi, H. Sawada, H. Hagii, and K. Aoshima, J. Chem. Soc., Chem. Commun., 1985, 234; M. Yoshida, K. Moriya, H. Sawada, and M. Kobayashi, Chem. Lett., 1985, 755; H. Sawada, M. Yoshida, H. Hagii, K. Aoshima, and M. Kobayashi, Bull. Chem. Soc. Jpn., 1986, 59, 215; M. Yoshida, T. Yoshida, M. Kobayashi, and N. Kamigata, J. Chem. Soc. Perkin Trans. I, 1989, 909.
- 12 O. Arjona, F. Iradier, R. M. Manas, J. Plumet, X. Grabuleda and C. Jaime, *Tetrahedron*, 1998, 54, 9095.