RSC Advances



This is an *Accepted Manuscript*, which has been through the Royal Society of Chemistry peer review process and has been accepted for publication.

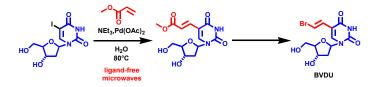
Accepted Manuscripts are published online shortly after acceptance, before technical editing, formatting and proof reading. Using this free service, authors can make their results available to the community, in citable form, before we publish the edited article. This Accepted Manuscript will be replaced by the edited, formatted and paginated article as soon as this is available.

You can find more information about *Accepted Manuscripts* in the **Information for Authors**.

Please note that technical editing may introduce minor changes to the text and/or graphics, which may alter content. The journal's standard <u>Terms & Conditions</u> and the <u>Ethical guidelines</u> still apply. In no event shall the Royal Society of Chemistry be held responsible for any errors or omissions in this *Accepted Manuscript* or any consequences arising from the use of any information it contains.



www.rsc.org/advances



Graphical abstract

ARTICLE TYPE

Cite this: DOI: 10.1039/c0xx00000x

www.rsc.org/xxxxx

First ligand-free, microwaves-assisted, Heck cross-coupling reaction in sole water on nucleoside - Application to the synthesis of antiviral BVDU

Gwénaëlle Hervé^{*a*} and Christophe Len*^{a,b}

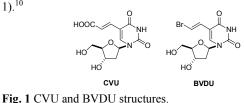
Received (in XXX, XXX) Xth XXXXXXXX 20XX, Accepted Xth XXXXXXXX 20XX 5 DOI: 10.1039/b000000x

For the first time, palladium catalyzed Heck cross-coupling reaction between 5-iodo-2'-deoxyuridine and various acrylate derivatives was performed using ligand-free conditions and assisted-microwaves in pure water. Those new conditions ¹⁰ allowed a totally aqueous access to antiviral BVDU in higher yield than that reported (56 *vs* 31% for three steps).

DNA and RNA have always been a source of inspiration for chemists. Consequently, synthetic nucleosides have attracted considerable attention especially due to their potential biological

- ¹⁵ properties.¹ One of the many modifications which have been made to the structure of regular nucleoside in an attempt to enhance chemotherapeutic potential is the introduction of a *C*-*C* bond on the pyridine and purine moiety. In this regard, palladium-catalyzed cross-coupling reactions have proven to be ²⁰ convenient and efficient methods.² Among all *C*-*C* coupling
- reactions, Suzuki-Miyaura has been widely used in the field of nucleoside chemistry either in organic solvents or in aqueous conditions in order to create a sp²-sp² bound.³ Nevertheless, Heck reaction is certainly the most common method to introduce an
- ²⁵ alkenyl group on nucleosides. Various methodologies starting from mercuriated nucleosides or halonucleosides have been reported in organic medium such as DMF and dioxan most often in presence of ligand.⁴ Even if the Heck cross-couplings in aqueous solvents are well documented,⁵ surprisingly only few
- ³⁰ recent examples of this reaction performed on nucleosides in aqueous conditions have been described.^{6,7} To the best of our knowledge there is no example of Heck cross-coupling reaction on nucleoside in pure water. Our recent work on green Suzuki reaction in water led us to explore other *C-C* coupling reactions
- ³⁵ for the obtention of a larger library.⁸ Herein we reported that Heck reaction can be performed in sole water using Pd(II) as catalyst in presence of NEt₃ as base under mild conditions using microwave irradiations. Two sources of hydrosoluble, commercially available and inexpensive palladium Pd(II) have
- ⁴⁰ been tested: Na₂PdCl₄ and Pd(OAc)₂. Concerning the choice of the base, various possibilities were applicable. In our hands, NEt₃ was chosen for two main reasons: (i) it is a common inexpensive base and (ii) Shaughnessy demonstrated that NEt₃ was able to reduce the Pd(II) precatalyst to the Pd(0) active species.⁶ The
- ⁴⁵ acrylate pattern has been chosen since its ester moiety can, in theory, be the starting point of various organic functions such as α , β -unsaturated carboxylic acid for the formation of the CVU, an effective tool for ligation in DNA and RNA (Fig. 1)⁹ or as

bromovinyl group for the formation of the antiviral BVDU (Fig. $_{50}$ 1).¹⁰



Initial Heck cross-coupling reaction was performed using deprotected 5-iodo-2'-deoxyuridine (1) and methylacrylate (2) in presence of Pd(II) and NEt₃ in sole water at 80°C under microwave irradiations in order to isolate compound **3** (Table 1). In accordance with our previous results on Suzuki cross-coupling reactions, ligand-free reaction was studied. In the presented work, the reaction time was determined by HPLC monitoring either ⁶⁵ until no more conversion of the starting material **1** was observed or within maximum time of one hour. For this methodology different amounts of Pd(II) (1-10 mol%) were tested (Table 1).

Table 1 Ligand-free Heck coupling of 5-iodo-2'-deoxyuridine (1)70 with methylacrylate (2) in water as the sole solvent

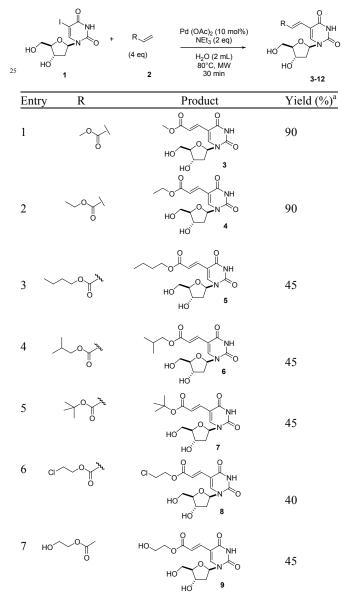
| 75 | но | | 2 2 | Pd (II) NEt ₃ H ₂ O 80°C, MW | |
|----|-------|------------------|--------|---|---------------------------|
| | Entry | Pd(II) (mol%) | T(°C) | t (min) | 3 (%) ^a |
| | 1 | $Na_2PdCl_4(1)$ | 80 | 60 | <5 ^b |
| | 2 | $Na_2PdCl_4(5)$ | 80 | 60 | 30 ^b |
| | 3 | $Na_2PdCl_4(5)$ | 100 | 30 | 35 ^{b,c} |
| | 4 | $Na_2PdCl_4(10)$ | 80 | 60 | 87 |
| | 5 | $Pd(OAc)_2(1)$ | 80 | 60 | <5 ^b |
| | 6 | $Pd(OAc)_2(5)$ | 80 | 60 | 35 ^b |
| | 7 | $Pd(OAc)_2(5)$ | 100 | 30 | 43 ^{b,c} |
| | 8 | $Pd(OAc)_2(10)$ | 80 | 60 | 90 |
| | 9 | $Pd(OAc)_2(10)$ | 80 | 30 | 90 |
| | 10 | $Pd(OAc)_2(10)$ | 80 | 15 | 75 ^b |

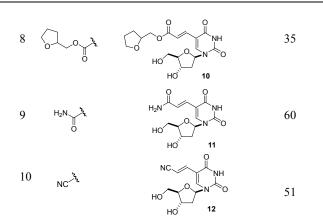
^aIsolated yields. ^bFull conversion of starting material was not achieved. ^cPresence of 2'-deoxyuridine.

From those experiments one could see that the amount of 80 catalysts and the temperature have an impact on Heck crosscoupling. Na₂PdCl₄ and Pd(OAc)₂ were not very efficient when used in low amounts at 80° C (Table 1, entries 1, 2, 5 and 6). In those cases a full conversion of the starting material could not be obtained during the first one hour. An increase of the temperature (100°C *vs* 80°C) led to the apparition of the dehalogenated 2'-

- ⁵ deoxyuridine (Table 1, entries 3 and 7). To minimize this sidereaction, one potent option was to raise the amount of palladium (10 mol% vs 1-5 mol%) (Table 1, entries 4, 8-10). In those new conditions, Pd(OAc)₂ was the best palladium source for this cross-coupling reaction. Indeed full conversion of 5-iodo-2'-
- ¹⁰ deoxyrudine (1) was achieved in one hour and cross-coupled product **3** isolated in 90% yield (Table 1, entry 8). A decrease of reaction time was studied (Table 1, entries 9 and 10) and the same efficiency was obtained after 30 minutes of microwaves activation (Table 1, entry 9).
- ¹⁵ Based on these results, Heck cross-coupling of 5-iodo-2'deoxyuridine (1) with various acrylate derivatives (Table 2) was carried out using the optimized conditions (Table 1, entry 9).

Table 2 Ligand-free Heck coupling of 5-iodo-2'-deoxyuridine (1)20 with acrylate derivatives in sole water





^aIsolated yields (see S. I. for purification procedure).

Our method was very efficient with the shortest acrylate chains 30 since it permit to furnish compounds 3 and 4 in 90% yields (Table 2, entries 1 and 2). Butylacrylate and t-butylacrylate are known to be less soluble in water compared to methyl- and ethylacrylate. Our method still furnished compounds 5 and 7 in 45% yield even if the starting esters presented lipophilic 35 properties (Table 2, entries 3 and 5). To the best of our knowledge, isobutylacrylate has never been used in Heck crosscoupling reaction on nucleosides. It showed the same low solubility as butyl- and t-butylacrylate in water and original product 6 was isolated in 45% yields (Table 2, entry 4). Because 40 the introduction of a heteroatom on the carbonated chain of the acrylate might allow access to more evolved compounds, we undertook to examine the behavior of 2-chloro-, 2hydroxylethylacrylate and its corresponding cyclic ether in our totally aqueous Heck conditions. The presence of the chlorine or

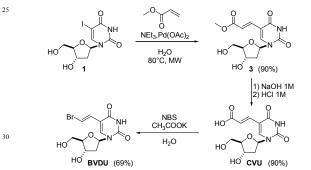
⁴⁵ of the oxygen atoms did not seem to change the lipophilic properties of the reactant. Consequently compounds **8**, **9** and **10**, which have also never been described before, were isolated in the same range of yields (Table 2, entries 6-8). In order to modulate the structure, substitution of the ester by amido and cyano groups ⁵⁰ was studied. By applying our methodology, we could isolate

compounds 11 and 12 in respectively 60% and 51% yields. It has to be noted that traditional organic Heck couplings of the less hindered reactants (methylacrylate and ethylacrylate) have already been reported in the literature.4g, 11-14 Concerning more 55 hindered and lipophilic acrylates, Shaugnessy and Hocek reported independently the obtention of 5 using aqueous conditions (H₂O/CH₃CN).^{6,7} In 2004, Agrofoglio reported the synthesis of 7 using polystyrene-based solid-supports at 100°C in DMA for 24h.¹⁵ Finally cross-coupled products **11** and **12** were briefly 60 described in the literature using refluxing DMF as solvent.^{4d, 16} Effectiveness of our method is difficult to compare with reported works as many different reaction parameters such as the nature of the solvent, the presence of ligand, catalyst concentration, temperature ... were different. Yields obtained by the present 65 method are similar to those published when a short chain compounds were used (compounds 3 and 4) and lower for compounds with higher lipophilicity (compounds 5 and 7). Concerning the cyanovinyl derivative, our methodology is as efficient as the one reported in literature. The acrylamide was 70 obtained in a slightly lower yield. Anyway the use of water as

Page 4 of 4

sole solvent, the low amount of palladium (10 mol%), the absence of ligand and the use of an alternative heating source such as microwaves are major advantages in the field of sustainable chemistry.

- ⁵ The first synthesis of BVDU starting from a nucleoside was reported by Walker in 1979.¹⁷ A large scale synthesis of BVDU was since described by De Clercq using compound **3** as key-intermediate. Compound **3** was, at this time, obtained in 70% yield in dioxan starting from 5-iodo-2'-deoxyuridine (**1**) in
- ¹⁰ presence of a large excess of $Pd(OAc)_2$ (47 mol%) and triphenylphosphine (1 eq).^{4c, 11} The methylacrylate derivative **3** undertook a basis hydrolysis followed by radical decarboxylation-bromination (Hunsdiecker reaction). This last step was described in different solvents such DMF,^{4c, 11} H₂O,¹⁷
- ¹⁵ H₂O/THF¹⁸ or more recently ionic liquid.¹⁹ On the basis of our experimental results together with related literature reports, obtention of BVDU *via* CVU is now, for the first time, totally feasible in pure water in absence of other solvent. Indeed, starting from totally deprotected 5-iodo-2'-deoxyuridine (1), we were able
- ²⁰ to obtain BVDU in sole water in three successive steps: freeligand microwaves-assisted Heck cross-coupling; hydrolysis and Hunsdiecker reaction (Scheme 1). In our hands, BVDU was obtained with a better total yield compared with the literature $(56\% vs 31\%^{11})$.



Scheme 1 Total synthesis of BVDU starting from 5-iodo-2'- deoxyuridine (1) in water as the sole solvent.

Conclusions

- ³⁵ In conclusion, the first ligand-free Heck cross-coupling of a nucleoside, under microwave irradiations, in pure water has been described starting from 5-iodo-2'-deoxyuridine (1). Ten compounds were isolated in modest to very good yields (40%-90%). Furthermore a greener synthesis of CVU and well-known
- ⁴⁰ antiviral BVDU have been proposed. Those two compounds were respectively isolated in 80% and 56% yields.

Notes and references

^a Transformations Intégrées de la Matière Renouvelable, UTC - ESCOM, Centre de Recherche de Royallieu, BP 20529, F-60200 Compiègne,

45 France. Fax : +33 (0)3 44 97 15 91. E-Mail : <u>christophe.len@utc.fr</u> b Department of Chemistry, University of Hull, Hull, HUG 7RX, England

† Electronic Supplementary Information (ESI) available: [details of any supplementary information available should be included here]. See 50 DOI: 10.1039/b000000x/

- T. Cihlar and A.S. Ray, *Antiviral Res.*, 2010, **85**, 39; b) E. De Clercq, *Antiviral Res.*, 2010, **85**, 19; c) E. De Clercq, *Curr. Opin. Pharmacol.*, 2010, **10**, 507.
- a) L. Agrofoglio, I. Gillaizeau and Y. Saito, *Chem. Rev.*, 2003, **103**, 1875. (c) K. H. Shaughnessy, *Eur. J. Org. Chem.*, 2006, **8**, 1827. (d) I. J. S. Fairlamb, *Chem. Soc. Rev.*, 2007, **36**, 1036.
- 3 (a) A. R. Kore and I. Charles, *Curr. Org. Chem.*, 2012, 16, 1996. (b)
 G. Hervé, G. Sartori, G. Enderlin, G. MacKenzie and C. Len, *RSC Adv.*, 2014, 4, 18558.
- 4 (a) P. R. Langer, A.A. Waldrop and D. C. Ward, *Proc. Natl. Acad. Sci. USA*, 1981, **78**, 6633. (b) D. E. Bergstrom, *Nucleosides Nucleotides*, 1982, **1**, 1. (c) E. De Clercq, C. Desgrange, P. Herdewijn, I. S. Sim, A. S. jones, M. J. McLean and R. T. Walker, *J.*
- 65 Med. Chem., 1986, 29, 213. For more recent papers : (d) M. Ogino, Y. Taya and K. Fujimoto, Nucleic Acids Symposium Series N°52, 2008, 395. (e) T. Tobrman and D. Dvořák, Eur. J. Org. Chem., 2008, 2923. (f) M. Ogino, Y. Taya and K. Fujimoto, Org. Biomol. Chem., 2009, 7, 3163. (d) M. D. Bartholomä, A. R. Vortherms, S. Hillier, B.
- Ploier, J. Joyal, J. Babich, R. P. Doyle and J. Zubieta, *ChemMedChem*, 2010, 5, 1513. (g) M. Kögler, B. Vanderhoydonck, S. de Jonghe, J. Rozenski, K. Van Belle, J. Herman, T. Louat, A. Parchina, C. Sibley, E. Lescrinier and P. Herdewijn, *J. Med. Chem.*, 2011, 54, 4847. (h) S. Nakalura, S. Ogasawara, S. Matuda, I. Saito and K. Fujimoto, *Molecules*, 2012, 17, 163.
- and K. Fujimoto, *Molecules*, 2012, 17, 163.
 (a) A. L. Casalnuovo and J. Calabrese, *J. Am. Chem. Soc.*, 1990, 112, 4324.
 (b) J. P. Genet and M. Savignac, *J. Organomet. Chem.*, 1999, 576, 305.
 (c) I. P. Beletskaya and A. Cheprakov, *Chem. Rev.*, 2000, 100, 3009.
 (d) F. Alonso, I. P. Beletskaya and M. Yus, *Tetrahedron*, 100, 3009.
- 2005, 61, 11771. (e) A. Fihri and C. Len, Microwave assisted coupling reactions in aqueous media. *Aqueous microwave chemistry*, 2010, Eds. Royal Society of Chemistry, RSC Green Chemistry, chp 5, 55-90. (f) V. Polshettiwar, A. Decottignies, C. Len and A. Fihri, *ChemSusChem.*, 2010, 5, 502. (g) A. Fihri, D. Luart, C. Len, A. Solhi, C. Chevrin, V. Polshettiwar, *Dalton Transactions*, 2011, 40,
- 3116.
- 6 J. H. Cho and K. H. Shaugnessy, *Synlett*, 2011, 2963.
- 7 J. Dadová, P. Vidláková, R. Pohl, L. Havran, M. Fojta and M. Hocek, *J. Org. Chem.*, 2013, **78**, 9627.
- 90 8 (a) G. Sartori, G. Enderlin, G. Hervé and C. Len, *Synthesis*, 2012, 44, 767. (b) G. Sartori, G. Hervé, G. Enderlin and C. Len, *Synthesis*, 2013, 45, 330. (c) S. Gallagher-Duval, G. Hervé, G. Sartori, G. Enderlin and C. Len, *New J. Chem.*, 2013, 37, 1989. (d) G. Enderlin, G. Sartori, G. Hervé and C. Len, *Tetrahedron Lett.*, 2013, 54, 3374.
- 95 9 (a) K. Fujimoto, S. Matsuda, N. Takahashi and I. Saito, J. Am. Chem. Soc., 2000, **122**, 5646. (b) Y. Yoshimura, Y. Noguchi, H. Sato and K. Fujimoto, ChemBioChem, 2006, **7**, 598.
- 10 (a) E. De Clercq, J. Descamps, P. De Somer, P. J. Barr, A. S. Jones and R. T. Walker, *Proc. Natl. Acad. Sci. U.S.A.*, 1979, **76**, 2947. (b)
- E. De Clercq, J. Descamps, G. Verhelst, R.T. Walker, A. S. Jones, P. F. Torrence and D. Shugar, J. Infect. Dis., 1980, 141, 563. (c) S. Shigeta, T. Yokota, T. Iwabuchi, M. Baba, K. Konno, M. Ogata and E. De Clercq, J. Infect. Dis., 1983, 147, 576.
- M. Ashwell, A. S. Jones, A. Kumar, J. R. Sayers, R. T. Walker, T. Sakuma and E. De Clerq, *Tetrahedron*, 1987, 43, 4601.
 - 12 S. Jäger, G. Rashed, H. Kornreich-Leshem, M. Engeser, O. Thum and M. Famulok, J. Am. Chem. Soc., 2005, 127, 15071.
 - 13 S. Nakamura, S. Ogasawara, S. Matuda, I. Saito and K. Fujimoto, *Molecules*, 2012, 17, 163.
- 110 14 N. K. Gard, C. C. Woodroofe, C. J. Lacenere, S. R. Quake and B. M. Stoltz, *Chem. Commun.*, 2005, 4551.
 - 15 V. Aucagne, S. Berteina-Raboin, P. Guenot and L. A. Agrofoglio, J. Comb. Chem., 2004, 6, 717.
- M. Kögler, Rozenski, K. Van Belle, J. Herman, T. Louat, A.
 Parchina, C. Sibley, E. Lescrinier and P. Herdewijn, *J. Med. Chem.*, 2011, 54, 4847.
 - A. S. Jones, G. Verhelst and R.T. Walker, *Tetrahedron Lett.*, 1979, 20, 4415.
- M. Jojar, T. Manning, D. Y. Kunimoto and R. Kumar, *Bioorg. Med. Chem.*, 2005, 13, 6663.
 - 19 V. Kumar and S. V. Malhotra, *Bioorg. Med. Chem. Lett.*, 2008, 18, 5640.