RSC Advances



This is an *Accepted Manuscript*, which has been through the Royal Society of Chemistry peer review process and has been accepted for publication.

Accepted Manuscripts are published online shortly after acceptance, before technical editing, formatting and proof reading. Using this free service, authors can make their results available to the community, in citable form, before we publish the edited article. This Accepted Manuscript will be replaced by the edited, formatted and paginated article as soon as this is available.

You can find more information about *Accepted Manuscripts* in the **Information for Authors**.

Please note that technical editing may introduce minor changes to the text and/or graphics, which may alter content. The journal's standard <u>Terms & Conditions</u> and the <u>Ethical guidelines</u> still apply. In no event shall the Royal Society of Chemistry be held responsible for any errors or omissions in this *Accepted Manuscript* or any consequences arising from the use of any information it contains.



www.rsc.org/advances

Cite this: DOI: 10.1039/c0xx00000x

www.rsc.org/xxxxx

PAPER

Synthesis of Fully Alternating Polycarbonate with Low T_g from Carbon Dioxide and Bio-based Fatty Acid

Ying-Ying Zhang, Xing-Hong Zhang,* Ren-Jian Wei, Bin-Yang Du, Zhi-Qiang Fan, Guo-Rong Qi

Received (in XXX, XXX) Xth XXXXXXXX 20XX, Accepted Xth XXXXXXXX 20XX 5 DOI: 10.1039/b000000x

The selective copolymerization of CO_2 and epoxide with fully alternating degree was a great challenge via the catalysis of zinc-cobalt (III) double metal cyanide complex [Zn-Co(III) DMCC]. For the first time, we described the perfectly alternating copolymerization of CO_2 with a bio-based epoxide. The resultant polycarbonate (PC) had pretty low T_gs of -38~-44°C and two end hydroxyl groups, which was further 10 employed to initiate ring-opening polymerization (ROP) of L-lactide via metal-free catalysis, affording a

biodegradable triblock copolymer. This study provides a new platform copolymer for making various advanced polymers with biodegradable properties.

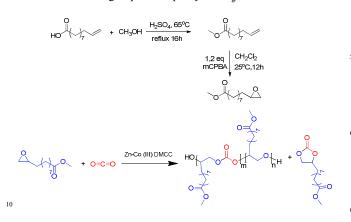
Introduction

- Recent years have witnessed an increasing demand on the ¹⁵ sustainable utilization of renewable natural resources as raw chemical materials due to the depletion of the oil reserves along with the environmental issues.^[11] Bio-based plastics, produced from renewable feedstock such as biomass, could decrease our dependency on petroleum and positively impact efforts to curb
- ²⁰ global warming. Furthermore, the utilization of renewable raw materials, fully taking advantage of the synthetic potential of nature, can meet the principle of green and sustainable chemistry very well.^[2] Plant oils are considered as the most important renewable raw materials for the production of bio-based polymers
- ²⁵ for their renewable property, world wide availability, relatively low price, abundant application possibilities. Castor oil, a nonedible oil extracted from the seeds of the castor bean plant, as many other plant oils, is abundantly available and potentially capable of transforming into various value-added monomers.^[3]
- ³⁰ For instance, 10-undecenoic acid can be obtained by heating ricinoleic acid under vacuum^[4], or efficiently produced by hydrolysis of methyl undecenoate^[5] at 558–638°C with yields of 44.6–45.7%. Therefore, 10-Undecenoic acid could be potentially used as a valuable precursor for making chemicals and materials,
- ³⁵ such as antitumor compounds, antibiotics^[6], Nylon 11^[7] and polyurethane (PU)^[8]. A complete review about the possible applications of undecylenic acid was comprehensively summarized by Marijke Van der Steen and Christian V. Stevens.^[4]
- ⁴⁰ On the other hand, as a renewable natural C1 feedstock, carbon dioxide (CO₂) is low cost, nontoxic and a promising resource for chemical synthesis, especially for polymer synthesis.^[9] Recently, a lot of researches were focused on the utilization of CO₂ as C1 building block for making polymers, of these, polycarbonates
- ⁴⁵ represent a promising class of materials. Since the landmark discovery of ZnEt₂/H₂O system for CO₂/propylene oxide (PO) copolymerization by Inoue et al in 1969,^[10] much progress has

been made in developing various epoxides and catalyst systems for CO₂ copolymerization with epoxides.^[11] However, nearly all 50 investigations were focused on the copolymerization of the petrochemically derived epoxides with CO₂. Only few literatures were reported the copolymerization of bio-renewable epoxides. For example, Coates and co-workers reported the alternating copolymerization of limonene oxide and CO₂ using β-diiminate 55 (BDI) zinc complexes, affording a polycarbonate with a high glass transition temperature (T_g) of 113.9°C.^[12] To date, many kinds of fully alternating CO2-epoxide copolymers were reported with relatively high $T_{g}s$, such as the poly(indene carbonate)s, from the coupling of indene oxides with CO₂ using bifunctional 60 cobalt(III) catalysts, with a $T_{\rm g}$ of 138°C was reported by Darensbourg et al.^[13] Lu and coworkers recently reported the selective synthesis of high $T_{o}(140^{\circ}\text{C})$ CO₂ copolymers from 4,4dimethyl-3,5,8-trioxabicyclo[5.1.0]octane (CXO) in perfectly alternating nature by the enantiopure dinuclear Co(III)-complex-65 mediated desymmetrization copolymerization.^[14] The other direction of CO₂-based copolymers is the synthesis of more "soft" or functional copolymers, such as polycarbonates diol with low molecular weights and low T_{g} .^[15] Yamada and co-workers described the alternating polymerization of propylene oxide, 70 terminated epoxides with long side chains and CO₂ using cobalt(III) complex catalysts.^[15f] T_g of the obtained polymers could be tuned by varying the feeding ratios the epoxides as well as the length of the long side group.^[15f] These CO₂-based copolymers could be potentially applied as the precursors for 75 making rubber or elastomers. In this case, it is necessary to develop low T_{g} polycarbonate with at least two end –OH groups, which are helpful for the next reactions. To the best of our knowledge, up until now, the lowest T_{g} of polycarbonate was -22°C and reported by Coates and co-workers, namely poly(1,2-⁸⁰ hex-5-ene carbonate)^[16] catalyzed by β-diiminate (BDI) zinc complexes, which was obtained from the copolymerization of CO₂ with a petrochemically-derived epoxide.

70

In this work, we describe the synthesis of a new polycarbonate derived from C1 feedstock and bio-renewable monomer of epoxy methyl 10-undecenoate (EMU) by using a zinc-cobalt (III) double metal cyanide complex [Zn-Co(III) DMCC] (scheme 1) and its 5 application for synthesizing C1- and bio-based triblock copolymer. The resultant polycarbonate showed fully alternating nature (carbonate linkage content was estimated to be > 99%) with two end –OH groups and a pretty low T_{g} of –44°C.



Scheme 1. Synthesis of bio-based epoxide from 10-undecenoic acid and alternating copolymerization of epoxy methyl 10-undecenoate and CO₂.

Experimental Section

15 Materials

10-undecenoic acid (95%), m-chloroperbenzoic acid (mCPBA), sulphuric acid (98%), anhydrous sodium sulfate, sodium chloride, methanol, dichloromethane (DCM) were purchased from Aladdin and used without further purification. L-lactide was recrystallized

²⁰ from ethanol, dried under vacuum at 40°C overnight. DBU (1,8diazabicyclo[5.4.0]undec-7-ene) was purchased from Aladdin and distilled under reduced pressure over CaH₂. THF was distilled from sodium and stored under nitrogen. Carbon dioxide with 99.995% was used as received.

25 Characterization

¹H and ¹³C NMR spectra of the products were performed on a Bruker Advance DMX 500-MHz spectrometer. Chemical shift values were referenced to TMS as internal standard at 0.0 ppm for ¹H NMR (500 MHz) and against CDCl₃ at 77.0 ppm for ¹³C ₃₀ NMR (100 MHz). Molecular weights and polydispersity index

- (PDI) of the polycarbonates were determined by using a PL-GPC220 chromatograph (Polymer Laboratories) equipped with an HP 1100 pump from Agilent Technologies. The GPC columns were eluted with THF with 1.0 mL/min at 40°C. The sample ³⁵ concentration was approximately 0.3wt % and the injection
- volume was 50μ L. Calibration was performed using monodisperse polystyrene standards covering the molecularweight range from 500 to 500,000 Da. Infrared spectra were obtained by using a Bruker Vector 22 FT-IR spectrophotometer.
- ⁴⁰ Differential scanning calorimetric (DSC) tests were conducted on a TAQ200 instrument (New Castle, DE) with a heating rate of 10 °C/min from -80-220°C under N₂ atmosphere. T_g and T_m was determined from the second run. Thermogravimetric analysis (TGA) was carried out on a Perkin-Elmer Pyris 1 instrument at a

⁴⁵ heating rate of 10°C/min from room temperature to 500°C under N₂ atmosphere. Samples for thermal analyses were all purified. ESI–MS analyses were performed by using an Esquire3000 plus mass spectrometer with mixed methylene chloride/methanol as solvent for dissolving the copolymer. Water content in EMU was
 ⁵⁰ determined using a MaxTitra20Q moisture meter (Shanghai Tianmei Scientific Instruments Co., Ltd. China) based on coulometric method.

Synthesis of methyl 10-undecenoate

A 250-mL three-necked round-bottomed flask equipped with a 55 water cooled condenser was charged with 60ml 10-undecenoic acid, an excess of methanol (110ml). 15ml concentrated sulphuric acid was added dropwise by a dropping funnel within 30min. The reaction mixture was heated at 65°C for 16 h under magnetic stirring. The mixture was then washed with 10% sodium 60 bicarbonate solution followed by Brine water until the solution were neutral, the upper layer liquid was collected and dried over anhydrous magnesium sulfate, and filtered to obtain methyl 10undecenoate.Yield: 95%; FT-IR: 1640 cm⁻¹ (C=C), 1742 cm⁻¹ (COOCH₃), 3077 cm⁻¹ (C=C-H); ¹H NMR (CDCl₃, 500 MHz, δ 65 ppm): 1.40-1.17 (m, 10H), 1.67-1.52 (m, 2H), 2.05-1.93 (q, 2H), 2.33-2.21 (t, 2H), 3.63 (s, 3H), 5.01-4.84 (m, 2H), 5.85-5.68 (m, 1H); ¹³C NMR (CDCl₃, 100 MHz, δ ppm): 174.2 (1C), 139.1 (1C), 114.2 (1C), 51.4 (1C), 34.1 (1C), 33.9 (1C), 29.4-29.0 (5C), 25.0 ppm (1C).

Epoxidation of methyl 10-undecenoate (MUD)

A 500mL bottomed flask was charged with 30ml methyl 10undecenoate (0.13mol). A 250ml mCPBA/DCM solution (0.16mol mCPBA) was added in small portions at 0°C. The 75 reaction mixture was then stirred at room temperature for 12h. After the reaction, 10% (wt/v) of saturated aqueous solution of sodium sulfite was added followed by saturated aqueous solution of sodium hydrogen carbonate and brine water. The organic phase was dried over anhydrous magnesium sulfate and ⁸⁰ evaporated under reduced pressure to obtain the epoxy methyl 10-undecenoate (EMU). Yield: 93 %; FT-IR: 1741 cm⁻¹ (COOCH₃), 837 cm⁻¹ (epoxy); ¹H NMR (CDCl₃, 500 MHz, δ ppm): 1.34-1.22 (m, 10H), 1.52-1.46 (m, 2H), 1.66-1.53 (m, 2H), 2.31-2.23 (t, 2H), 2.91-2.83 (m, 1H), 2.76-2.69 (m, 1H), 2.90-⁸⁵ 2.83 (m, 1H), 3.64 (s, 3H); ¹³C NMR (CDCl₃, 100 MHz, δ ppm): 174.1(1C), 52.3 (1C), 51.4 (1C), 47.0 (1C), 34.0 (1C), 32.5 (1C), 29.4-29.1 (4C), 26.0 (1C), 25.0 ppm (1C).

Preparation of nanolamellar Zn-Co (III) DMCC catalyst

⁹⁰ The catalyst was synthesized according to our method reported.^[20] The elemental analysis result of the catalyst: Co: 12.48; Zn: 27.29; N: 16.57; C: 23.34; H: 2.27; Cl: 9.50.

Representative copolymerization of CO_2 and epoxy methyl 10-undecenoate (EMU)

⁹⁵ A 10 ml autoclave with a small magnetic stirrer was dried at 120°C for 3 h, and cooled to room temperature in a closed desiccator. 16.0 mg Zn-Co (III) DMCC catalyst and 2.0 ml EMU were transferred into the autoclave. The autoclave was sealed and filled with CO₂, then heated to the target temperature in a preheated oil bath. The system was adjusted to the set pressure and kept stirring for the set time. After the copolymerization, the autoclave was cooled with ice-water bath and the pressure was slowly vented. A small amount of crude product was collected for

- ⁵ ¹H NMR spectroscopy. The remained products were dissolved with small amounts of methylene dichloride and precipitated by excess methanol, dried at 60°C under vacuum to constant weight. The obtained copolymer was colorless and viscous.
- FT-IR: 3450 cm⁻¹ (OH), 1741 cm⁻¹ (COOCH₃); ¹H NMR (CDCl₃, ¹⁰ 500 MHz, δ ppm): 1.43-1.16 (m, 10H), 1.70-1.49(m, 4H), 2.33-2.21 (t, 2H), 3.64 (s, 3H), 4.42-3.95(m, 2H), 4.86(s, 1H) . ¹³C NMR (CDCl₃, 100 MHz, δ ppm): 174.3 (1C), 154.7 (1C), 75.8 (1C), 68.2 (1C), 51.5 (1C), 34.1 (1C), 30.5 (1C), 29.2 (4C), 25.0 ppm (2C).

15 Representative procedure for synthesis of triblock copolymers from L-lactide

0.1645g polycarbonate (M_n = 4400g/mol), L-lactide (5.586mmol, 0.805g) were placed in a 25ml Schlenk flask under a nitrogen atmosphere and dissolved in THF (3 mL). Then DBU (45µl) in 2

- ²⁰ mL CH₂Cl₂ was added to prepare the triblock polymer. Stirring was continued for 3h, benzoic acid was added to quench the reaction. The crude polymer was precipitated from methanol three times, and white polymer was obtained and dried under vacuum. ¹H NMR (CDCl₃, 500 MHz, δ ppm): 1.26 (s), 1.55 (m),
- ²⁵ 2.27 (t), 3.64 (s, 3H), 4.42-3.95 (m), 4.86 (s), 5.13 (q). ¹³C NMR (CDCl₃, 100 MHz, δ ppm): 174.3 (1C), 169.5(1C), 154.7 (1C), 75.8 (1C), 68.2 (1C), 68.9(1C), 51.5 (1C), 34.1(1C), 30.5(1C), 29.2 (4C), 25.0 (2C), 16.6 (3C).

Results and Discussion

- ³⁰ Zn-Co(III) DMCC catalyst is a typical catalyst and has been developed to an highly efficient catalyst for CO₂-epoxide copolymerization.^[17] The basic structure of Zn-Co(III) DMCC is that the zinc and cobalt atoms are associated with cyanide bridges, affording a three dimensional backbone. The empirical
- formula of the catalyst prepared at below 40°C in the presence of tert-butanol (t-BuOH) was denoted as $Zn_3[Co(CN)_6]_2 \cdot xZnCl_2 \cdot yt-BuOH \cdot zH_2O$ (x,y and z are varied based on the preparation conditions).^[17f, 18] We have reported a nanolamellar Zn-Co(III) DMCC catalyst synthesized at 75°C. The Zn/Co molar ratio of
- ⁴⁰ this catalyst was 2.0 based on the elemental analysis.^[17b] The catalytic center of this catalyst was confirmed to be Zn-OH bond in the surface of the catalyst, as shown in Figure S1.^[19] For Zn-Co(III) DMCC catalyzed CO₂-epoxide copolymerization, it is still a big challenge to get fully alternating copolymer. The best
- ⁴⁵ record was 99.4% alternating degree of the styrene oxide-CO2 copolymer from Zn-Co (III) DMCC, as our recent report.^[20] This kind of Zn-Co(III) DMCC catalyst exhibited nanolamellar structures with thickness of ca. 20–80 nm and high surface areas of ca.600 m²/g, which could provide more active sites than the
- ⁵⁰ traditional one.^[20] Herein, we applied this nanolamellar Zn-Co (III) DMCC catalyst directly for the copolymerization of CO₂ with epoxy methyl 10-undecenoate (EMU). Polycarbonate with perfectly alternating structure would be expected because of the long bulky side group of EMU (Scheme 1).
- ⁵⁵ The bio-based epoxide, epoxy methyl 10-undecenoate (EMU), was synthesized from 10-undecenoic acid by two methods ^[21]

that are often used in the laboratory, as shown in Scheme 1. Firstly, the esterification of 10-undecenoic acid with methanol was carried out using sulphuric acid as the catalyst.^[21a] ⁶⁰ Afterwards, the methyl 10-undecenoate (MUD) was oxidized by an oxidant of m-chloroperbenzoic acid at 25°C for 12h using dichloromethane as solvent. The FT-IR (Fig. S2) and ¹H NMR spectra (Fig. S3) proofed the successful synthesis of epoxy methyl 10-undecenoate (EMU) with a yield of 93%.^[21b] Note that ⁶⁵ this epoxy monomer could be synthesized by sustainable methods, for example, direct pyrolysis of methyl ricinoleate to give methyl 10-undecenoate^[4-5] and the employment of an environmentally friendly oxidants for the epoxidation, such as hydrogen peroxide ^[22].

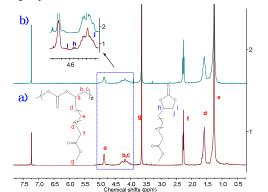


Figure 1. Selected ¹H NMR spectra of a) the crude product and b) the purified copolymer of entry 3 in Table 1 (CDCl₃, 500 MHz).

Table 1. The copolymerization of EMU with CO ₂ catalyzed by
nanolamellar Zn-Co (III) DMCC catalyst at various conditions [a].

Entry	Temp	Press	EMU ^[b]	$F_{\rm CO2}^{[c]}$	Wcc ^[c]	Mn ^[d]	PDI	$T_{g}^{[e]}$
	(°C)		(conv%)	(%)	(wt%)	(kg/mol)		(°C)
1	30	5	ND	ND	ND	ND	ND	ND
2	40	5	78	> 99	4.8	18.6	2.1	-40
3	50	5	100	> 99	7.4	17.7	2.4	-40
4	60	5	100	> 99	14.5	16.6	2.6	-38
5	70	5	100	> 99	15.3	11.8	2.1	-39
6	80	5	100	> 99	16.7	9.9	2.8	-40
7	90	5	100	92	18.0	8.5	2.8	-42
8	100	5	100	90	20.0	7.1	2.9	-44
9	50	3	100	> 99	1.9	3.7	2.2	-41
10	50	4	100	> 99	3.9	4.2	2.3	-41
11	50	5	100	> 99	5.7	4.4	2.3	-41

^{75 [a]} Reactions were performed in a 10 ml dry autoclave for 12 h, 2.0 ml EMU, 16.0 mg Zn-Co(III) DMCC catalyst. Water contents of entries 1-8 and entries 9-11 were 120 ppm and 400 ppm, respectively. ^[b] EMU converted to both poly(carbonate-co-ether) and cyclic carbonate, and EMU was not observed from ¹H NMR spectra of entries 3-11(Figure S5-

⁸⁰ S13). ^[c] F_{CO2} (%) indicates the molar fraction of carbonate linkages in the produced polymer. F_{CO2} (%) = A_{4.9} / [A_{4.9} + (A_{3.4.3.8} - A_{3.6}) / 3]; Wcc (wt%) indicates the weight percentage of cyclic carbonate in the total crude product, determined by using ¹H NMR spectra. Wcc (wt%) = 258A_{4.5} / [258A_{4.5} + 258A_{4.9} + 214(A_{3.4.3.8} - A_{3.6}) / 3](Figure S4-S13) ^[d]
⁸⁵ Determined by gel permeation chromatography in THF, 40°C, calibrated with standard monodispersed polystyrene. ^[e] Data obtained from the second DSC scan (10°C/min, N₂).

A series of EMU-CO₂ copolymerization were successfully ⁹⁰ catalyzed by nanolamellar Zn-Co (III) DMCC. The experimental conditions and the results were summarized in Table 1. No products were collected when the reaction temperature was at 30°C (entry 1, Table 1) for 24 h. Increasing the temperature from 40°C to 100°C (entries 2-8) resulted in more production of cyclic carbonate from 4.8 to 20.0 wt% and a decrease of M_n of the resultant copolymer from 18.6 to 7.1 kg mol⁻¹. For obtaining s copolymers with relative low M_n , water was used as chain

- transfer agent in the copolymerization system.^[15b] As shown in entries 9-11, when the water content in the monomer was 400ppm, the M_n s of the copolymer was lowered to 3.7-4.4 kg/mol without loss of monomer's conversion at 50°C. In this case,
- ¹⁰ enhancing CO₂ pressure from 3.0 to 5.0 MPa (entries 9-11) resulted in a clear increase of the catalyst productivity, and a slight increase of the weight percentage of cyclic carbonate in the total product (W_{cc}) from 1.9 to 5.7 wt%. Except entries 1-2 in Table 1, EMU in entries 3-11 was completely converted to the
- ¹⁵ product within 12h according to the ¹H NMR spectra of the crude copolymers (Figs.S5-S13). The optimized reaction temperature and CO_2 pressure were 50°C and 3.0MPa because low content of cyclic product was produced, as shown in entries 3, 9-11.
- The formation of the ether units is usually thermodynamically ²⁰ favourable during Zn-Co(III) DMCC catalysis,^[15b] however, in this case, the alternating degree ($F_{\rm CO2}$) of all the resultant copolymers obtained at 40-80°C were estimated to > 99% because no ether unit signals were observed from their ¹H NMR spectra (e.g., see Figure 1 and Figure S14-S18). To our
- ²⁵ knowledge, this is the first example of alternating CO₂-epoxide copolymer with $F_{CO2} > 99\%$ via Zn-Co(III) DMCC catalysis. The bulky side group led to full alternating copolymerization of EMU with CO₂ via heterogeneous Zn-Co(III) DMCC catalysis. However, such steric effect of bulky group of EMU on F_{CO2} of
- ³⁰ the resultant copolymer was weakened when the reaction temperature was elevated to 90 and 100°C (as shown in entries 7-8 in Table 1). This is closely accordance with the typical catalytic behaviour of Zn-Co(III) DMCC. Moreover, the resultant copolymer presented regio-irregular structure, as ¹³C NMR
- $_{35}$ spectra of entry 5 in Table 1 (Fig S24), which means that the attack of propagating species to CH and CH₂ sites had nearly equal probability.

The EMU–CO₂ copolymer via Zn–Co(III) DMCC has two end hydroxyl (–OH) groups, which was evidenced by the result of the

- ⁴⁰ electrospray ionization-tandem mass spectrometry (ESI-MS) in a positive mode for low M_n copolymer [M_n = 2000 and PDI =2.4(GPC result), F_{CO2} = 95.2%, Fig S25] which was obtained at 90°C for 5h, as seen in Fig S26, in which all captured m/z species in the range of 600-2000 presented two –OH groups. One end
- ⁴⁵ –OH group came from the initiation Zn–OH bond, and the other was produced by the chain transfer reaction of the propagating chain to H₂O (or other proton compounds).^[19] This was consistent with the results of the copolymerization of other aliphatic epoxides with CO₂ catalyzed by the same Zn-Co (III) DMCC ⁵⁰ catalyst.^[15b, 19]

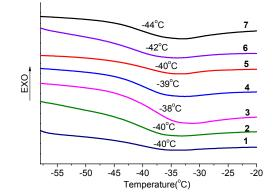


Figure 2. The DSC curves of the CO_2 -EMU resultants at various temperatures (curves 1-7 represent entries 2-8 at Table 1).

So Such EMU-CO₂ copolymers exhibited pretty low T_{gs} at -38°C~-44°C, as shown in Figure 2. This could be attributed to the internal plasticization effect or their micro-Brownian motion^[15f] of the long alkyl side chain with ester groups. To the best of our knowledge, it was the first example that CO₂-based ⁶⁰ polycarbonate with such low T_g . Moreover, T_g of this copolymer is close to the typical commercial bio-compatible polyols such as PEO (T_g is about -54°C)^[23] that are widely used as the precursors for functional polymers. At the same time, the EMU-CO₂ copolymers also exhibited high initial thermal decomposition ⁶⁵ temperature (T_d, 5%) of 240°C (Figure S27), which is clearly higher than that of PEO. Therefore, the EMU-CO₂ copolymer could be potentially used as a platform for making various advanced polymers.

$$HO \xrightarrow{R} (O \xrightarrow{O} (A) \xrightarrow{O} (A)$$

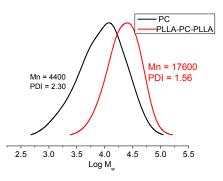
Scheme 2. The synthesis of CO₂- and bio-based triblock copolymer from ROP of L-lactide initiated by EMU-CO₂ copolymer.

Herein, it was demonstrated that the EMU-CO₂ copolymer could be used as a macroinitiator to initiate ring-opening 75 polymerization (ROP) of L-lactide via metal-free catalytic route, as shown in Scheme 2. Note that L-lactide is a common bio-based monomer. DBU (1, 8-diazabicyclo [5.4.0] undec-7-ene) was used as the catalysis for L-lactide ROP at mild temperature of 25°C. The weight percentage of EMU-CO₂ copolymer in this block 80 polymer was 20.1% based on L-lactide conversion. GPC traces of the resultant triblock copolymers and EMU-CO₂ copolymer (Figure 3) showed the clear increase of $M_{\rm n}$, while control experiment that L-lactide ROP didn't occur without using EMU-CO₂ copolymer as the initiator under the same reaction 85 conditions. The structure of the triblock copolymer was well revealed by ¹H and ¹³C NMR spectra (Fig. S28-S29). The thermal properties of the resulting triblock copolymers were determined by Differential scanning calorimetric (DSC) tests (Fig. S30) at a heating rate of 20°C/min. Two $T_{\rm g}$ s at -35°C and 45°C were 90 observed, which could be attributed to the polycarbonate block and PLLA block, respectively. A cold crystallizing peak at 108°C and two melting peaks at 131°C and 142°C were also observed.

The cold crystallizing peak meant confined or incomplete

crystallization of the sample, while the double melting peaks disclosed the existence of dual (or multiple) crystal structures^[24] of this sample, because the polycarbonate macroinitiator presented a relative large polydispersity (PDI) of 2.30, which s caused the obtained triblock copolymers had different length ratios of poly(EMIL CO) block and PLLA block. Still such CO

ratios of poly(EMU-CO₂) block and PLLA block. Still, such CO₂ and bio-based triblock copolymer, PLLA-PC-PLLA, has prolific thermal transitions and has potential applications as functional materials.



10

Figure 3. GPC curves of EMU-CO₂ copolymer macroinitiator (Table 1, entry 11) and the resultant triblock copolymer, PLLA-PC-PLLA.

Conclusions

In summary, novel biodegradable full alternating polycarbonate ¹⁵ and derived triblock copolymer were synthesized from CO_2 and renewable platform chemicals. The fully CO_2 -based polycarbonates with the low T_g and two end hydroxyl groups are good candidates for making thermoplastic elastomers that are not from petroleum resources.

20 Acknowledgements

The authors are grateful for financial support by the National Science Foundation of the People's Republic of China (No. 21274123 and 21074106), the Fundamental Research Funds for the Central Universities, and Zhejiang University K.P.Chao's 25 High Technology Development Foundation.

Notes and references

MOE Key Laboratory of Macromolecular Synthesis and Functionalization, Department of Polymer Science and Engineering, Zhejiang University, Hangzhou, 310027, China. Tel and Fax: +86-571 30 87953732; E-mail: xhzhang@zju.edu.cn

† Electronic Supplementary Information (ESI) available: [details of any supplementary information available should be included here]. See DOI: 10.1039/b000000x/

- 35 1 C. K. Williams and M. A. Hillmyer, *Polym. Rev.*, 2008, **48**, 1-10.
 - 2 M. Eissen, J. O. Metzger, E. Schmidt and U. Schneidewind, *Angew. Chem., Int. Ed.*, 2002, **41**, 414-436.
 - 3 H. Mutlu and M. A. Meier, *Eur. J. Lipid Sci. Technol.*, 2010, **112**, 10-30.
- 40 4 M. Van der Steen and C. V. Stevens, *ChemSusChem*, 2009, 2, 692-713.
 - 5 H. Guobin, L. Zuyu, Y. Suling and Y. Rufeng, J. Am. Oil Chem. Soc., 1996, 73, 1109-1112.
- 6 V. Rahman, S. Mukhtar, W. H. Ansari and G. Lemiere, *Eur. J. Med.* 45 *Chem.*, 2005, **40**, 173-184.
- 7 R. Aelion, Ind. Eng. Chem. Res., 1961, 53, 826-828.

- 8 A. S. More, T. Lebarbé, L. Maisonneuve, B. Gadenne, C. Alfos and H. Cramail, *Eur. Polym. J.*, 2013, 49, 823-833.
- 9 K. Yao and C. Tang, Macromolecules., 2013. 46. 1689-1712.
- 50 10 S. Inoue, H. Koinuma and T. Tsuruta, J. Polym. Sci., Part B: Polym. Phys., 1969, 7, 287-292.
- a) G. W. Coates and D. R. Moore, *Angew. Chem., Int. Ed.*, 2004, 43, 6618-6639; b) X.-B. Lu, W.-M. Ren and G.-P. Wu, *Accounts Chem. Res.*, 2012, 45, 1721-1735; c) D. J. Darensbourg and S. J. Wilson,
- 55 Green Chem., 2012, 14, 2665-2671; d) M. R. Kember, F. Jutz, A. Buchard, A. J. White and C. K. Williams, Chem. Sci., 2012, 3, 1245-1255; e) M. W. Lehenmeier, S. Kissling, P. T. Altenbuchner, C. Bruckmeier, P. Deglmann, A. K. Brym and B. Rieger, Angew. Chem., Int. Ed., 2013, 52, 9821-9826.
- 60 12 C. M. Byrne, S. D. Allen, E. B. Lobkovsky and G. W. Coates, J. Am. Chem. Soc., 2004, 126, 11404-11405.
- 13 D. J. Darensbourg and S. J. Wilson, *Macromolecules.*, 2013, 46, 5929-5934.
- Y. Liu, M. Wang, W.-M. Ren, K.-K. He, Y.-C. Xu, J. Liu and X.-B.
 Lu, *Macromolecules.*, 2014, 47, 1269-1276.
- 15 a) Y. Gao, L. Gu, Y. Qin, X. Wang and F. Wang, J. Polym. Sci., Part A: Polym. Chem., 2012, **50**, 5177-5184; b) X.-H. Zhang, R.-J. Wei, X.-K. Sun, J.-F. Zhang, B.-Y. Du, Z.-Q. Fan and G.-R. Qi, Polymer, 2011, **52**, 5494-5502; c) J. Geschwind and H. Frey, Macromolecules.,
- 2013, 46, 3280-3287; d) X. Wu, H. Zhao, B. Nörnberg, P. Theato and G. A. Luinstra, *Macromolecules.*, 2014, 47, 492-497; e) L. Gu, Y. Gao, Y. Qin, X. Chen, X. Wang and F. Wang, *J. Polym. Sci., Part A: Polym. Chem.*, 2013, 51, 282-289; f) A. Okada, S. Kikuchi and T. Yamada, *Chem. Lett.*, 2011, 40, 209-211; g) S. D. Thorat, P. J. N. Kikuchi and T. Yamada, *Chem. Lett.*, 2011, 40, 209-211; g) S. D. Thorat, P. J.
- 75 Phillips, V. Semenov and A. Gakh, J. Appl. Polym. Sci., 2003, 89, 1163-1176.
- 16 S. D. Allen, C. M. Byrne and G. W. Coates, *Feedstocks for the Future*, American Chemical Society, Washington, DC, 2006, **921**, pp. 116-128.
- 80 17 a) I. Kim, M. J. Yi, K. J. Lee, D.-W. Park, B. U. Kim and C.-S. Ha, *Catal. Today.*, 2006, **111**, 292-296; b) X. K. Sun, X. H. Zhang, F. Liu, S. Chen, B. Y. Du, Q. Wang, Z. Q. Fan and G. R. Qi, *J. Polym. Sci., Part A: Polym. Chem.*, 2008, **46**, 3128-3139; c) R.-J. Wei, X.-H. Zhang, Y.-Y. Zhang, B.-Y. Du, Z.-Q. Fan and G.-R. Qi, *RSC Adv.*,
- 2014, 4, 3188-3194; d) R.-J. Wei, X.-H. Zhang, B.-Y. Du, Z.-Q. Fan and G.-R. Qi, *Polymer*, 2013, 54, 6357-6362; e) X. K. Sun, S. Chen, X. H. Zhang and G.-R. Qi, *Prog. Chem.*, 2012, 9, 1776-1784; f) X.-H. Zhang, Z.-J. Hua, S. Chen, F. Liu, X.-K. Sun and G.-R. Qi, *Appl. Catal.*, 2007, 325, 91-98.
- S. Chen, Z. Hua, Z. Fang and G. Qi, *Polymer*, 2004, 45, 6519-6524.
 X. K. Sun, X. H. Zhang, R. J. Wei, B. Y. Du, Q. Wang, Z. Q. Fan and G. R. Qi, *J. Polym. Sci., Part A: Polym. Chem.*, 2012, 50, 2924-2934.
- R.-J. Wei, X.-H. Zhang, B.-Y. Du, X.-K. Sun, Z.-Q. Fan and G.-R. Qi, *Macromolecules*., 2013, 46, 3693-3697.
- ⁹⁵ 21 a) M. J. Haas, S. Bloomer and K. Scott, J. Am. Oil Chem. Soc., 2000, 77, 373-379; b) T. Vijai Kumar Reddy, B. Prabhavathi Devi, R. Prasad, P. Sujitha and C. Ganesh Kumar, Eur. J. Med. Chem., 2013, 67, 384-389.
- 22 G. Yadav and D. Satoskar, J. Am. Oil Chem. Soc., 1997, 74, 397-407.
- 100 23 A. Nijenhuis, E. Colstee, D. Grijpma and A. Pennings, *Polymer*, 1996, **37**, 5849-5857.
- 24 a) P. Pan, W. Kai, B. Zhu, T. Dong and Y. Inoue, *Macromolecules.*, 2007,40, 6898-6905; b) X. Ling and J. E. Spruiell, *J. Polym. Sci.*, *Part B: Polym. Phys.*, 2006, 44, 3200-3214.