Organic & Biomolecular Chemistry

Accepted Manuscript



This is an *Accepted Manuscript*, which has been through the Royal Society of Chemistry peer review process and has been accepted for publication.

Accepted Manuscripts are published online shortly after acceptance, before technical editing, formatting and proof reading. Using this free service, authors can make their results available to the community, in citable form, before we publish the edited article. We will replace this Accepted Manuscript with the edited and formatted Advance Article as soon as it is available.

You can find more information about *Accepted Manuscripts* in the **Information for Authors**.

Please note that technical editing may introduce minor changes to the text and/or graphics, which may alter content. The journal's standard <u>Terms & Conditions</u> and the <u>Ethical guidelines</u> still apply. In no event shall the Royal Society of Chemistry be held responsible for any errors or omissions in this *Accepted Manuscript* or any consequences arising from the use of any information it contains.



www.rsc.org/obc

Organic & Biomolecular Chemistry

PAPER

Cite this: DOI: 10.1039/x0xx00000x

Received ooth January 2012, Accepted ooth January 2012

DOI: 10.1039/x0xx00000x

www.rsc.org/

The transition-metal-catalyst-free oxidative homocoupling of organomanganese reagents prepared by the insertion of magnesium into organic halides in the presence of MnCl₂•2LiCl[†]

Zhihua Peng,* Na Li, Xinyang Sun, Fang Wang, Lanjian Xu, Cuiyu Jiang, Linhua Song and Zi-Feng Yan

Organomanganese reagents were prepared by the insertion of magnesium into aryl halides in the presence of MnCl₂•2LiCl. These organomanganese reagents smoothly undergo 1, 2-addition, acylation, and Pd-catalyzed cross-coupling with various electrophiles. Especially, the oxidative homocoupling of organomanganese reagents was completed in one pot without additional transition-metal catalyst.

Introduction

The traditional transition-metal-catalyzed coupling reaction of organometallics with organic halides occupied a central position in organic synthesis.¹ Recently, many efforts have been focused on the transition-metal-catalyst-free coupling reaction because of its economic, low toxic, eco-friendly process.² Especially, the transitionmetal-catalyst-free coupling reactions of organometallics have attracted increasing attentions.³ For instance, arylzinc reagents or arylmagnesium reagents could couple with aryl iodides in the absence of transition-metal catalyst via a single electron transfer mechanism.⁴ Among organometallics, organomanganese(II) reagents can behave like not only soft Grignard reagents but also transition metal derivatives.⁵ Mechanically, organomanganese(II) reagent has great potential to undergo coupling reaction directly in the absence of additional transition-metal catalyst. In 2004, Cahiez reported that organomanganese reagents readily reacted with ortho-acylated aryl chlorides without any transition-metal catalyst, affording expected coupling products.⁶ However, the scarcity of the convenient methods for the preparation of organomanganese(II) reagents possibly limited the further investigation on this direct coupling reaction. In this paper, we wish to report a simple, operational, economic method for the preparation of organomanganese reagents and the possibility of transition-metal-catalyst-free coupling of organomanganese reagents.

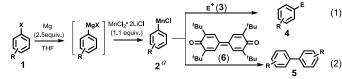
To date, a common method for the preparation of organomanganese(II) reagents is still the transmetallation from corresponding organomagnesium or organolithium compounds by treating with manganese halides.⁷ Rieke reported that an insertion of Rieke manganese into organic halides gave a variety of organomanganese(II) reagents.⁸ A recent paper published by Knochel's group showed that organomanganese(II) reagents could be

† Electronic Supplementary Information (ESI) available: Experimental procedure and spectral data. See DOI: 10.1039/c000000x/

formed by the insertion of commercial manganese powder into aromatic and benzylic halides in the presence of LiCl, InCl₃ and PbCl₂.⁹ Although organomanganese reagents could be prepared using these above-mentioned methods, many drawbacks such as low functional group tolerance, hardly handled procedure, harsh conditions and so on still existed. Recently, Knochel's group reported that organozinc reagents could be readily prepared by the reaction of organic halides with magnesium in the presence of ZnCl₂.¹⁰ Similarly, organoindium reagents could be afforded by the insertion of magnesium into organic halides in the presence of InCl₃.¹¹ Compared with other methods, this kind of preparation method is more convenient, efficient, easily handled and highly functional group tolerance.

Results and discussion

Herein, we reported a convenient method for the preparation of organomanganese(II) reagents. In the presence of MnCl₂•2LiCl (1.1 equiv.), the initially afforded aryl magnesium species by the reaction of aromatic halides with magnesium (2.5 equiv.) in THF was transmetallated in situ to give the corresponding organomanganese(II) reagents in moderate yields. These organomanganese(II) reagents can readily react with various electrophiles, providing expected products (Eq. 1, Scheme 1). Moreover, in the absence of additional transition-metal catalyst such as Pd, Ni et al., organomanganese reagents can be directly oxidized oxidant 3,3',5,5'-tetra-tert-butyl-[1,1'by bi(cyclohexylidene)]-2,2',5,5'-tetraene-4,4'-dione (6), leading to homocoupling products in one pot (Eq. 2, Scheme 1).



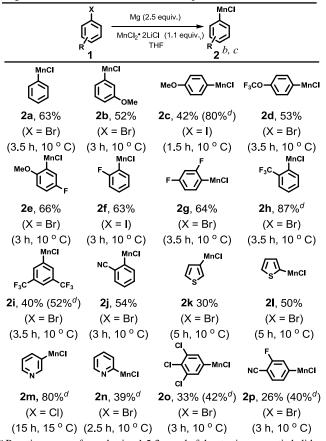
Scheme 1 Preparation of organomanganese(II) reagents by the reaction of aromatic halides with magnesium (2.5 equiv.) in the presence of MnCl₂•2LiCl (1.1 equiv.) in THF and their subsequent reactions. ^{*a*} Complexed LiCl and magnesium halides are omitted for clarity.

Department of Chemistry, China University of Petroleum, Qingdao, 266580, P. R. China. E-mail: zpech@upc.edu.cn;

Fax: +86532 8698 3374; *Tel:* +86532 8698 3374

This method could be applied to prepare various organomanganese reagents bearing many sensitive functional groups in moderate to good yields (Table 1). Thus, bromobenzene (1a) reacted with magnesium (2.5 equiv.) in the presence of MnCl₂•2LiCl (1.1 equiv.) within 3.5 h at 10 °C, affording phenylmanganese(II) chloride 1a in a yield of 63%. 1-Bromo-3-methoxybenzene (1b) which bears an electron donating group (-OMe) smoothly underwent the insertion reaction of magnesium in the presence of MnCl₂•2LiCl (1.1 equiv.) within 3 h at 10 °C, giving (3-methoxyphenyl)manganese(II) chloride 2b in a 52% yield. Similarly, (4-methoxyphenyl)manganese(II) chloride (2c) could be obtained from 1-iodo-4-methoxybenzene. It had to be noted that the yield of organomanganese reagent 2c determined by GC after iodolysis was 42%. However, the yield of 2c was 80% when determined by GC after allylation with allyl bromide. A possible reason is that more side products were formed when organomanganese reagent 2c was quenched with iodine. 1-Bromo-4-(trifluoromethoxy)benzene (1d) can also convert to corresponding organomanganese(II) reagent 2d in a 53% yield. The compounds containing fluorine group had widespread application in many fields. Several aromatic manganese reagents 2e-i having fluorine or trifluoromethyl group were produced in 40-87% yield in a similar manner starting from the corresponding aryl halides. To be glad, magnesium smoothly inserted 2-bromobenzonitrile (1j) in the

Table 1 Organomanganese reagents prepared by the insertion of magnesium into aromatic halides in the presence of MnCl₂ 2LiCl.^{*a*}

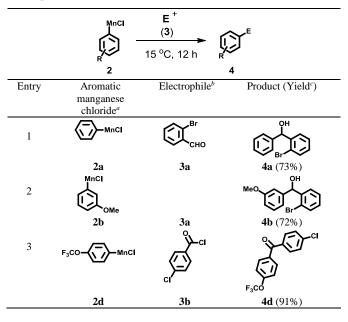


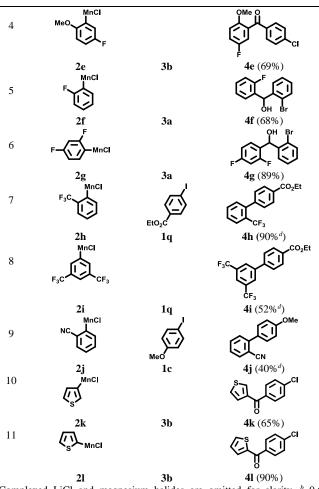
^{*a*} Reaction was performed using 1.5-3 mmol of the starting aromatic halides. ^{*b*} Yields were determined by GC after iodolysis using *n*-dodecane as an internal standard unless otherwise noted. Each reaction was monitored by GC-analysis of hydrolyzed reaction aliquots and the reaction mixture was stirred until the conversion of the organic halide reached > 95%. ^{*c*} Complexed LiCl and magnesium halides are omitted for clarity. ^{*d*} Yield was determined by GC after allylation with allyl bromide.

of MnCl₂•2LiCl, leading corresponding presence to organomanganese(II) reagent 2j in a 54% yield. In addition, heterocyclic halides as substrates have been screened. Under similar conditions, thiophen-3-ylmanganese(II) chloride (2k) and thiophen-2ylmanganese(II) chloride (21) were prepared in a 30% and 50% yield respectively. The reaction of 3-chloropyridine (1m) with magnesium in the presence of MnCl2•2LiCl within 15 h at 15 °C performed well, affording the expected organomanganese(II) reagent 2m in the yield of 80%. In addition, the treatment of 2-bromopyridine (1n) with magnesium in the presence of MnCl2•2LiCl produced pyridin-2ylmanganese(II) chloride 2n in a low yield of 39%, which was accompanied by an amount (31%) of the reduction product (pyridine). When 5-bromo-1,2,3-trichlorobenzene (10) and 4-bromo-3fluorobenzonitrile (1p) were employed as starting materials, the corresponding organomanganese reagents 20-p were synthesized in a low yield of 33% and 26% (Table 1).

With these organomanganese(II) reagents in hand, the reactions of organomanganese(II) reagents were investigated. Phenylmanganese(II) chloride (2a)and (3 methoxyphenyl)manganese(II) chloride (2b) readily underwent 1, 2addition to 2-bromobenzaldehyde (3a), providing the functionalized alcohol 4a and 4b in a 73% and 72% yield respectively (entries 1-2, Table 2). Note that the reaction of bromobenzene (1a) with magnesium (2.5 equiv.), 2-bromobenzaldehvde (3a, 0.6 equiv.) and MnCl₂•2LiCl (1.1 equiv.) in one pot within 12 h at 10 °C didn't give the expected alcohol 4a. A smooth acylation of the aromatic manganese reagents 2d-e with 4-chlorobenzoyl chloride (3b, 0.6 equiv.) generated the functionalized ketone derivatives 4d-e in a 69-91% yield (entries 3-4, Table 2). Similarly, the organomanganese reagents 2f-g underwent 1, 2-addition to 2-bromobenzaldehyde (3a), giving the functionalized alcohol derivatives 4f-g in a 68-89% yield (entries 5-6, Table 2). A Pd-catalyzed cross-coupling of organomanganese reagents 2h-j with ethyl 4-iodobenzoate (1q, 0.6 equiv.) or 1-iodo-4-methoxybenzene (1c, 0.6 equiv.) in the presence of PdCl₂ (5 mol%) and PPh₃ (10 mol%) generated expected products 4h-j in a 40-89% yield (entries 7-9, Table 2). The treatment of heterocyclic reagents 2k-l with 4-chlorobenzoyl chloride (3b, 0.6 equiv.) afforded the desired ketone derivative 4k-l in a 65-90% yield (entries 10-11, Table 2).

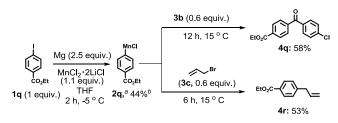
 Table 2 Reactions of organomanganese reagents with various electrophiles.





^{*a*} Complexed LiCl and magnesium halides are omitted for clarity. ^{*b*} 0.6 equivalents of electrophile were used. ^{*c*} Yield of isolated, analytically pure, products. ^{*d*} Obtained after cross-coupling in the presence of 5% of PdCl₂ and 10% of PPh₃.

Usually, aryl magnesium reagents bearing a sensitive ester group could not be prepared by the insertion of magnesium into aryl halides in the presence of LiCl because they decomposed rapidly.^{10b} To our satisfaction, starting from ethyl 4-iodobenzoate (**1q**), (4-(ethoxycarbonyl)phenyl)manganese(II) chloride (**2q**) was obtained in a 44% yield by treating with magnesium in the presence of MnCl₂ 2LiCl. The acylation of **2q** with 4-chlorobenzoyl chloride (**3b**, 0.6 equiv.) led to the expected ketone **4q** in a yield of 58%. Similarly, the subsequent allylation with allyl bromide gave the corresponding product **4r** in a 53% yield (scheme 2).

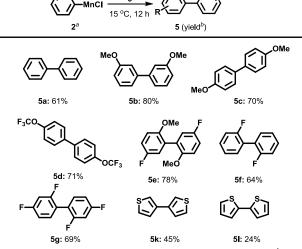


Scheme 2 (4-(ethoxycarbonyl)phenyl)manganese(II) chloride (2q) prepared by the insertion of magnesium into ethyl 4-iodobenzoate (1q) in the presence of MnCl₂ 2LiCl and subsequent reactions.^{*a*} Complexed LiCl and magnesium halides are omitted for clarity. ^{*b*} Yield was determined by GC after allylation with allyl bromide.

The oxidative coupling reaction between two organometallics is a new filed.¹² Up to now, only a few examples of transition metal catalyzed oxidative coupling reactions between two organometallics have been demonstrated.¹³ Interestingly, Knochel et al.¹⁴ showed that a transition-metal-free oxidative homocoupling of organomagnesium reagents was performed by means of 3,3',5,5'-tetra-tert-butyl-[1,1'-bi(cyclohexylidene)]-2,2',5,5'-tetraene-4,4'-dione (**6**) as an oxidant. In the course of our investigations on transition-metal-catalyst-free reactions of organomanganese reagents, we found that the oxidative homocoupling of organomanganese reagents was completed well using compound **6** as an oxidant in one pot in the absence of additional transition-metal-catalyst, leading to the expected biaryl derivatives.

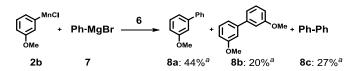
Thus, after phenylmanganese(II) chloride was afforded by the insertion of magnesium turnings into bromobenzene in the presence of MnCl₂ 2LiCl (1.1 equiv.) within 3.5 h at 10 °C, the following addition of the organic oxidant **6** (0.5 equiv.) provided the expected biphenyl **5a** in a 61% yield in one pot in two steps (Table 3). Under similar conditions, we have prepared various biaryl derivatives **5b-g** containing a variety of functional groups such as -F, -OMe and -OCF₃ in a 64-80% yield. Also, the oxidative procedure was used to synthesize biheterocyclic compounds. The reaction of thiophen-3-ylmanganese(II) chloride (**2k**) prepared by previously mentioned procedure with the oxidant **6** afforded the homocoupling product **5k** in a 45% yield. Similarly, the oxidative homocoupling of thiophen-2-ylmanganese(II) chloride (**2l**) produced the expected product **5l** in a 24% yield (Table 3).

Table 3 The transition-metal-catalyst-free oxidative homocoupling of organomanganese reagents.



^{*a*} Complexed LiCl and magnesium halides are omitted for clarity. ^{*b*} Yield of isolated, analytically pure, products.

Fantastically, in the presence of the oxidant 6, the treatment of organomanganese reagent 2b with phenylmagnesium bromide (7) gave the heterocoupling product 8a in a 44% yield. This previous study showed that organomanganese reagent has the potential to undergo the oxidative cross-coupling reaction without transition-metal catalyst (scheme 3). Further studies on the oxidative cross-coupling reaction between organomanganese reagent and other organometallics are currently underway.



Scheme 3 The transition-metal-catalyst-free oxidative heterocoupling between organomanganese reagent and Grignard reagent.^{*a*} Yields were determined by GC after using *n*-dodecane as an internal standard.

Conclusions

In conclusion, we have developed a convenient method for the preparation of functionalized arylmanganese halides by the treatment of aromatic halides with magnesium in the presence of MnCl₂ 2LiCl. These organomanganese reagents smoothly underwent 1, 2-addition, acylation, allylic substitution, and Pd-catalyzed cross-coupling with various electrophiles affording the desired products in good yields. Especially, in the absence of transition-metal catalyst, the oxidation of organomanganese reagents by 3,3',5,5'-tetra-tert-butyl-[1,1'-bi(cyclohexylidene)]-2,2',5,5'-tetraene-4,4'-dione led to corresponding biaryl compounds in good yields. Moreover, the previous study showed that organomanganese reagent has the potential to undergo oxidative cross-coupling reaction in the absence of transition-metal catalyst.

Experimental section

General.

All reactions were carried out under nitrogen atmosphere in flamedried glassware. Syringes which were used to transfer anhydrous solvents or reagents were purged with nitrogen prior to use. THF was continuously refluxed and freshly distilled from sodium benzophenone ketyl under nitrogen. Carboxylic acid chlorides and allyl bromides were distilled under nitrogen prior to use. Yields refer to isolated yields of compounds estimated to be > 95% pure as determined by ¹H NMR (25 °C) and capillary-GC. NMR spectra were recorded on solutions in deuterated chloroform (CDCl₃) with residual chloroform (δ 7.25 ppm for ¹H NMR and δ 77.0 ppm for ¹³C NMR). Abbreviations for signal coupling are as follows: s, singlet; d, doublet; t, triplet; q, quartet; m, multiplet, br, broad. Column chromatographical purifications were performed using SiO₂ (0.040 – 0.063 mm, 100 – 200 mesh ASTM) from Branch of Qingdao Haiyang Chemical Co., Ltd if not indicated otherwise.

Metalic salts.

Manganese dichloride anhydrous (98%) and lithium chloride (AR) were purchased from Sinopharm Chemical Reagent Co., Ltd.

Experimental Procedures

TP1: Typical procedure for the preparation of aromatic manganese reagents (2a-q).

LiCl (2.2 equiv.) was placed in an argon-flushed flask and dried for 5 min at 380 $^{\circ}$ C (heat gun) under high vacuum (1 mbar). After cooled to room temperature, this flask was charged with manganese chloride (1.1 equiv.), and dried for 5 min at 380 $^{\circ}$ C (heat gun) under high vacuum (1 mbar). The flask was evacuated and backfilled with argon three times and THF (5-10 mL) was added. The mixture was stirred until the clear solution was formed. Magnesium turning (2.5 equiv.) was placed in an argon-flushed flask and dried for 5 min at 380 $^{\circ}$ C (heat gun) under high vacuum (1 mbar). The flask was evacuated and backfilled with argon three times. The solution of MnCl₂•LiCl in THF was transferred with syringe at 10 $^{\circ}$ C. The solution of organic halide

(1 equiv.) was then added at the appropriate temperature (-5 % to 15 %) and the reaction mixture was stirred until the conversion of the organic halide reached > 95% (monitored by GC-analysis of hydrolyzed reaction aliquots). Yields of these resulting aromatic manganese reagents were determined by iodolysis or allylation with allyl bromide in THF.

(2-Bromophenyl)(phenyl)methanol (4a). 2-Bromobenzaldehyde (3a, 333 mg, 1.8 mmol) and THF (1 mL) were placed in an argonflushed flask. To this mixture was added phenylmanganese(II) chloride (2a, 10 mL) dropwise at 10 °C. The reaction mixture was continuously stirred for 12 h followed by quenching with ammonia chloride (5 mL). The aqueous layer was extracted with ethyl acetate (3 x 20 mL). The combined organic phases were dried over MgSO₄, the solvent was removed in vacuo. Purification by flash column chromatography (SiO₂, petroleum ether: ethyl acetate = 20:1) afforded 4a (347 mg, 73%) as a colorless liquid. ¹H NMR (600 MHz, CDCl3): δ (ppm) = 7.41 (dd, J = 22.4 Hz, 7.7 Hz 2 H), 7.28-7.10 (m, 6 H), 6.99 $(t, J = 7.7 \text{ Hz}, 1 \text{ H}), 6.00 \text{ (s, 1 H)}, 2.73 \text{ (br s, 1 H)}; {}^{13}\text{C NMR} (150 \text{ H})$ MHz, CDCl₃): δ (ppm) = 142.4, 142.1, 132.7, 128.9, 128.3, 128.3, 127.6, 127.5, 126.9, 122.6, 74.6; IR (Diamond-ATR, neat): (cm⁻¹) = 3350.7 (S), 1568.3 (W), 1494.3 (M), 1454.2 (S), 1184.6 (M), 1016.5 (S), 751.4 (S), 698.5 (S), 600.6 (M); HRMS (C₁₃H₁₁BrO + Na): Calc.: 284.9891; found: 284.9878 (M⁺ + Na).

(2-Bromophenvl)(3-methoxyphenvl)methanol (4b). 2-Bromobenzaldehyde (3a, 333 mg, 1.8 mmol) and THF (1 mL) were placed in an argon-flushed flask. To this mixture was added (3methoxyphenyl)manganese(II) chloride (2b, 10 mL) dropwise at 10 °C. The reaction mixture was stirred for 12 h followed by quenching with ammonia chloride (5 mL). The aqueous layer was extracted with ethyl acetate (3 x 20 mL). The combined organic phases were dried over MgSO4, the solvent was removed in vacuo. Purification by flash column chromatography (SiO₂, petroleum ether : 20:1) provides ethvl acetate = (2-bromophenyl)(3methoxyphenyl)methanol (4b, 382 mg, 72%) as a colorless liquid. ¹H NMR (600 MHz, CDCl₃): δ (ppm) = 7.42 (dd, J = 15.4 Hz, 7.4 Hz, 2 H), 7.19 (t, J = 7.3 Hz, 1 H), 7.12 (t, J = 7.7 Hz, 1 H), 7.01 (t, J = 7.7 Hz, 1 H), 6.88-6.82 (m, 2 H), 6.69 (d, J = 8.1 Hz, 1 H), 6.02 (s, 1 H), 3.64 (s, 3 H), 2.73 (br s, 1 H); ¹³C NMR (150 MHz, CDCl₃): δ (ppm) = 159.5, 143.8, 142.4, 132.7, 129.4, 129.0, 128.4, 127.6, 122.7, 119.2, 112.9, 112.6, 74.4, 55.1; IR (Diamond-ATR, neat): \tilde{V} (cm⁻¹) = 3391.8 (S, br.), 1601.1 (M), 1464.5 (M), 1258.6 (M), 1046.0 (M), 746.5 (W); HRMS (C14H13BrO2 + Na): Calc.: 314.9997; found: 314.9989 (M++ Na).

(4-Chlorophenyl)(4-(trifluoromethoxy)phenyl)methanone (4d). 4-Chlorobenzoyl chloride (**3b**, 315 mg, 1.8 mmol) and THF (1 mL) were placed in an argon-flushed flask. To this mixture was added (4-(trifluoromethoxy)phenyl)manganese(II) chloride (2d, 10 mL) dropwise at 10 °C. The reaction mixture was stirred for 12 h followed by quenching with ammonia chloride (5 mL). The aqueous layer was extracted with ethyl acetate (3 x 20 mL). The combined organic phases were dried over MgSO₄, the solvent was removed in vacuo. Purification by flash column chromatography (SiO₂, petroleum ether : provides ethvl acetate = 50:1) (4-chlorophenyl)(4-(trifluoromethoxy)phenyl)methanone (4d, 495 mg, 91%) as a white solid. m. p. = 68.5 $^{\circ}$ C - 70.5 $^{\circ}$ C; ¹H NMR (600 MHz, CDCl₃): δ (ppm) = 7.83 (d, J = 8.8 Hz, 2 H), 7.73 (d, J = 8.1 Hz, 2 H), 7.47 (d, J = 8.1 Hz, 2 H), 7.32 (d, J = 8.1 Hz, 2 H); ¹³C NMR (150 MHz, CDCl₃): δ (ppm) = 193.9, 152.3 (q, J = 3.0 Hz), 139.3, 135.5, 135.4, 131.8, 131.3, 128.8, 120.3 (q, J = 259.7 Hz), 120.3; IR (Diamond-ATR, neat): \tilde{V} $(cm^{-1}) = 1648.9 (S), 1589.1 (W), 1319.1 (M), 1164.8 (S), 1093.4 (W),$ 858.2 (M), 759.8 (M); HRMS (C14H8ClF3O2 + H): Calc.: 301.0243; found: $301.0244 (M^+ + H)$.

(4-Chlorophenyl)(5-fluoro-2-methoxyphenyl)methanone (4e). 4-Chlorobenzoyl chloride (3b, 315 mg, 1.8 mmol) and THF (1 mL) Journal Name

were placed in an argon-flushed flask. To this mixture was added (5fluoro-2-methoxyphenyl)manganese(II) chloride (2e, 10 mL) dropwise at 10 °C. The reaction mixture was stirred for 12 h followed by quenching with ammonia chloride (5 mL). The aqueous layer was extracted with ethyl acetate (3 x 20 mL). The combined organic phases were dried over MgSO4, the solvent was removed in vacuo. Purification by flash column chromatography (SiO₂, petroleum ether : ethyl acetate = 30:1) provides the pure compound **4e** (326 mg, 69%) as a pale yellow solid. m. p. = 76.5 % – 78.5 %; ¹H NMR (600 MHz, CDCl₃): δ (ppm) = 7.73 (d, J = 8.1 Hz, 2 H), 7.41 (d, J = 8.8 Hz 2 H), 7.19-7.14 (m, 1 H), 7.09 (dd, J = 8.1 Hz, 2.9 Hz, 1 H), 6.93 (dd, J = 9.2 Hz, 4.0 Hz, 1 H), 3.39 (s, 3 H); ¹³C NMR (150 MHz, CDCl₃): δ (ppm) = 193.7, 156.6(d, J = 242.0 Hz), 153.3(d, J = 2.2 Hz), 139.6, 135.6, 131.7, 129.2(d, J = 5.5 Hz), 128.7, 118.3(d, J = 23.1 Hz), 116.2(d, J = 24.0 Hz), 112.7(d, J = 7.7 Hz), 55.2; IR (Diamond-ATR, neat): $\tilde{\mathcal{V}}$ (cm⁻¹) = 3070.1 (W), 1656.6 (S), 1585.2 (M), 1494.6 (M), 1421.3 (M), 1284.4 (M), 862.0 (M), 721.3 (W); HRMS (C14H10CIFO2 + Na): Calc.: 287.0251; found: 287.0246 (M⁺ + Na).

(2-Bromophenyl)(2-fluorophenyl)methanol (4f). 2-Bromobenzaldehyde (3a, 333 mg, 1.8 mmol) and THF (1 mL) were placed in an argon-flushed flask. To this mixture was added (2fluorophenyl)manganese(II) chloride (2f, 10 mL) dropwise at 10 °C. The reaction mixture was continuously stirred for 12 h followed by quenching with ammonia chloride (5 mL). The aqueous layer was extracted with ethyl acetate (3 x 20 mL). The combined organic phases were dried over MgSO4, the solvent was removed in vacuo. Purification by flash column chromatography (SiO₂, petroleum ether : ethyl acetate = 20:1-10:1) provides the pure compound **4f** (344 mg, 68%) as a colorless liquid. ¹H NMR (600 MHz, CDCl₃): δ (ppm) = 7.53 (d, J = 7.7 Hz, 2 H), 7.32 (t, J = 8.1 Hz, 1 H), 7.29-7.21 (m, 2 H), 7.15 (t, J = 7.7 Hz 1 H), 7.09 (t, J = 7.7 Hz, 1 H), 7.04 (t, J = 8.8 Hz, 1 H), 6.41 (s, 1 H), 2.65 (s, 1 H); ¹³C NMR (150 MHz, CDCl₃): δ (ppm) = 160.4(d, J = 247.6 Hz), 141.0, 132.9, 129.6(d, J = 8.8 Hz), 129.3, 128.9(d, J = 13.2 Hz), 128.5(d, J = 4.4 Hz), 128.4, 127.5, 124.1(d, J = 3.3 Hz), 122.8, 115.4(d, J = 22.0 Hz), 69.1(d, J = 3.3 Hz); IR (Diamond-ATR, neat): \tilde{V} (cm⁻¹) = 3206.5 (S, br.), 1615.7 (W), 1588.2 (W), 1486.4 (M), 1455.6 (M), 1225.3 (M), 1016.0 (M), 758.3 (S); HRMS (C₁₃H₁₀BrFO + Na): Calc.: 302.9797; found: 302.9788 $(M^{+} + Na).$

(2-Bromophenyl)(2,4-difluorophenyl)methanol (4g). 2-Bromobenzaldehyde (3a, 333 mg, 1.8 mmol) and THF (1 mL) were placed in an argon-flushed flask. To this mixture was added (2,4difluorophenyl)manganese(II) chloride (2g, 10 mL) dropwise at 10 °C. The reaction mixture was continuously stirred for 12 h followed by quenching with ammonia chloride (5 mL). The aqueous layer was extracted with ethyl acetate (3 x 20 mL). The combined organic phases were dried over MgSO₄, the solvent was removed in vacuo. Purification by flash column chromatography (SiO₂, petroleum ether : ethyl acetate = 30:1-15:1) provides the pure compound 4g (481 mg, 89%) as a white solid. m. p. = 77.0 $^{\circ}$ C - 78.5 $^{\circ}$ C; ¹H NMR (600 MHz, CDCl₃): δ (ppm) = 7.54 (t, J = 6.6 Hz, 2 H), 7.35 (t, J = 7.3 Hz, 1 H), 7.22-7.14 (m, 2 H), 6.85-6.77 (m, 2 H), 6.36 (d, J = 4.4 Hz, 1 H), 2.57 (d, J = 3.7 Hz, 1 H); ¹³C NMR (150 MHz, CDCl₃): δ (ppm) = 161.7 (dd, *J* = 62.7 Hz, 12.1 Hz), 161.6 (dd, *J* = 562.3 Hz, 12.1 Hz), 140.9, 133.0, 129.6 (dd, J = 9.9 Hz, 5.5 Hz), 129.5, 128.3, 127.7, 125.2 (dd, *J* = 14.3 Hz, 4.4 Hz), 122.8, 111.3 (dd, *J* = 20.9 Hz, 4.4 Hz), 103.9 (t, J = 25.9 Hz), 68.7 (d, J = 3.0 Hz); IR (Diamond-ATR, neat): $\widetilde{\mathcal{V}}$ (cm⁻ ¹) = 3187.8 (S, br.), 1606.4 (M), 1504.2 (M), 1432.9 (M), 1284.4 (M), 1141.7 (M), 1024.0 (M), 966.2 (M), 955.9 (M), 719.3 (W); HRMS (C13H9BrF2O): Calc.: 297.9805; found: 298.0051 (M⁺).

Ethyl 2'-(trifluoromethyl)-[1,1'-biphenyl]-4-carboxylate (4h). PdCl₂ (16 mg, 0.09 mmol), PPh₃ (47 mg, 0.18 mmol) and THF (1 mL) were placed in an argon-flushed flask. The mixture was stirred for 2 h

at room temperature. To the mixture was added ethyl 4-iodobenzoate (**1q**, 497 mg, 1.8 mmol) and DME (577 mg, 6.4 mmol). Subsequently, (2-(trifluoromethyl)phenyl)manganese(II) chloride (2h, 10 mL) was added dropwise at 10 °C. The reaction mixture was stirred for 12 h followed by quenching with ammonia chloride (5 mL). The aqueous layer was extracted with ethyl acetate (3 x 20 mL). The combined organic phases were dried over MgSO4, the solvent was removed in *vacuo*. Purification by flash column chromatography (SiO₂, petroleum ether : ethyl acetate = 20:1) provides the pure compound **4h** (475mg, 90%) as a white solid. m. p. = 39.0 - 40.5 °C; ¹H NMR (600 MHz, CDCl₃): δ (ppm) = 8.08 (d, J = 8.1 Hz, 2 H), 7.75 (d, J = 8.1 Hz, 1 H), 7.57 (t, J = 7.7 Hz, 1 H), 7.49 (t, J = 7.3 Hz, 1 H), 7.39 (d, J = 8.1 Hz, 2 H), 7.31 (d, J = 7.3 Hz, 1 H), 4.40 (q, J = 6.9 Hz, 2 H), 1.41 (t, J = 6.9 Hz, 3 H); ¹³C NMR (150 MHz, CDCl₃): δ (ppm) = 166.4, 144.4, 140.3 (q, J = 2.2 Hz), 131.6, 131.4, 129.8, 129.0, 128.5, 128.3, 127.8, 126.2 (q, J = 5.5 Hz), 123.9 (q, J = 274.0 Hz), 61.0, 14.3; IR (Diamond-ATR, neat): \tilde{V} (cm⁻¹) = 2973.7 (W), 1712.5 (S), 1604.5 (M), 1450.2 (W), 1313.3 (VS), 1168.7 (S), 1112.7 (S), 1033.7 (M), 862.0 (M), 771.4 (M); HRMS (C₁₆H₁₃F₃O₂ + Na): Calc.: 317.0765; found: $317.0758 (M^+ + Na)$.

Ethyl 3',5'-bis(trifluoromethyl)-[1,1'-biphenyl]-4-carboxylate (4i). PdCl₂ (16 mg, 0.09 mmol), PPh₃ (47 mg, 0.18 mmol) and THF (1 mL) were placed in an argon-flushed flask. The mixture was stirred for 2 h at room temperature. To the mixture was added ethyl 4iodobenzoate (1q, 497 mg, 1.8 mmol). Subsequently, (3,5bis(trifluoromethyl)phenyl)manganese(II) chloride (2i, 10 mL) was added dropwise at 10 °C. The reaction mixture was stirred for 12 h followed by quenching with ammonia chloride (5 mL). The aqueous layer was extracted with ethyl acetate (3 x 20 mL). The combined organic phases were dried over MgSO4, the solvent was removed in vacuo. Purification by flash column chromatography (SiO2, petroleum ether : ethyl acetate = 50:1) provides the pure compound **4i** (340 mg, 52%) as a white solid. m. p. = 88.1 $^{\circ}$ C - 90.4 $^{\circ}$ C; ¹H NMR (600 MHz, CDCl₃): δ (ppm) = 8.17 (d, J = 8.1 Hz, 2 H), 8.03 (s, 2 H), 7.90 (s, 1 H), 7.67 (d, J = 8.1 Hz, 2 H), 4.42 (q, J = 7.3 Hz, 2 H), 1.42 (t, J = 6.9 Hz, 3 H); 13 C NMR (150 MHz, CDCl₃): δ (ppm) = 166.0, 142.3, 142.2, 132.3 (q, J = 33.0 Hz), 130.9, 130.5, 127.4 (q, J = 2.2 Hz), 127.2, 123.2 (q, J = 272.9 Hz), 121.7 (m), 61.3, 14.3; IR (Diamond-ATR, neat): $\tilde{\mathcal{V}}$ (cm⁻¹) = 3050.8 (W), 1716.3 (S), 1382.7 (M), 1288.2 (M), 1126.2 (M), 896.7 (W), 773.3 (W); HRMS (C17H12F6O2 + H): Calc.: 363.0820 ; found: 363.0811 (M⁺ + H).

4'-Methoxy-[1,1'-biphenyl]-2-carbonitrile (4j). PdCl2 (8 mg, 0.045 mmol), PPh₃ (24 mg, 0.09 mmol) and THF (1 mL) were placed in an argon-flushed flask. The mixture was stirred for 2 h at room temperature. To the mixture was added 1-iodo-4-methoxybenzene (1c, 211 mg, 0.9 mmol). Subsequently, (2-cyanophenyl)manganese(II) chloride (2j, 10 mL) was added dropwise at 10 °C. The reaction mixture was stirred for 12 h followed by quenching with ammonia chloride (5 mL). The aqueous layer was extracted with ethyl acetate (3 x 20 mL). The combined organic phases were dried over MgSO₄, the solvent was removed in vacuo. Purification by flash column chromatography (SiO₂, petroleum ether : ethyl acetate = 30:1-15:1-10:1) provides the pure compound 4j (153 mg, 40%) as a pale yellow solid. m. p. = 81.5 °C - 83.0 °C; ¹H NMR (600 MHz, CDCl₃): δ (ppm) = 7.73 (d, J = 8.1 Hz, 1 H), 7.60 (t, J = 7.3 Hz, 1 H), 7.53-7.45 (m, 3 H), 7.38 (t, J = 7.3 Hz, 1 H), 7.01 (d, J = 8.8 Hz, 2 H), 3.85 (s, 3 H); ¹³C NMR (150 MHz, CDCl₃): δ (ppm) = 159.9, 145.1, 133.7, 132.7, 130.4, 129.9, 129.8, 126.9, 118.9, 114.1, 110.9, 55.3; IR (Diamond-ATR, neat): \tilde{V} (cm⁻¹) = 3035.4 (W), 2223.5 (M), 1612.2 (M), 1517.7 (M), 1481.1 (M), 1253.5 (S), 1481.1 (M), 1035.6 (M), 833.1 (M), 752.1 (S); HRMS (C14H11NO + Na): Calc.: 232.0738; found: 232.0732 ($M^+ + Na$).

(4-Chlorophenyl)(thiophen-3-yl)methanone (4k). 4-Chlorobenzoyl chloride (3b, 158 mg, 0.9 mmol) and THF (1 mL) were placed in an argon-flushed flask. To this mixture was added thiophen-3-ylmanganese(II) chloride (2k, 5 mL) dropwise at 10 °C. The reaction mixture was stirred for 12 h followed by quenching with ammonia chloride (5 mL). The aqueous layer was extracted with ethyl acetate (3 x 20 mL). The combined organic phases were dried over MgSO₄, the solvent was removed in vacuo. Purification by flash column chromatography (SiO₂, petroleum ether : ethyl acetate = 50:1) provides the pure compound 4k (131 mg, 65%) as a white solid. m. p. = 85.9 °C - 87.8 °C; ¹H NMR (600 MHz, CDCl₃): δ (ppm) = 7.91 (dd, *J* = 2.9 Hz, 1.5 Hz, 1 H), 7.79 (d, *J* = 8.8 Hz, 2 H), 7.57 (d, *J* = 5.1 Hz, 1 H), 7.46 (d, J = 8.1 Hz, 2 H), 7.39 (dd, J = 4.8 Hz, 2.6 Hz, 1 H); ¹³C NMR (150 MHz, CDCl₃): δ (ppm) = 188.7, 140.9, 138.8, 136.9, 133.9, 130.8, 129.5, 128.7, 128.5; IR (Diamond-ATR, neat): $\tilde{\mathcal{V}}$ (cm⁻¹) = 3085.6 (W), 1637.3 (S), 1587.1 (W), 1414.5 (W), 1278.6 (M), 1096.6 (M), 842.7 (M), 748.3 (M), 687.5 (W); **HRMS** (C₁₁H₇ClOS + H): Calc.: 222.9984; found: 222.9977 (M⁺ + H).

(4-chlorophenyl)(thiophen-2-yl)methanone (4I). 4-Chlorobenzoyl chloride (3b, 158 mg, 0.9 mmol) and THF (1 mL) were placed in an argon-flushed flask. To this mixture was added thiophen-2-ylmanganese(II) chloride (2l, 5 mL) dropwise at 10 °C. The reaction mixture was stirred for 12 h followed by quenching with ammonia chloride (5 mL). The aqueous layer was extracted with ethyl acetate (3 x 20 mL). The combined organic phases were dried over MgSO₄, the solvent was removed in vacuo. Purification by flash column chromatography (SiO₂, petroleum ether : ethyl acetate = 20:1) provides the pure compound **4l** (180 mg, 90%) as a white solid. m. p. = 96.5 °C - 98.0 °C; ¹H NMR (600 MHz, CDCl₃): δ (ppm) = 7.81 (d, J = 8.1 Hz, 2 H), 7.73 (d, J = 5.1 Hz, 1 H), 7.63-7.61 (m, 1 H), 7.47 (d, *J* = 8.1 Hz, 2 H), 7.18-7.15 (m, 1 H); ¹³C NMR (150 MHz, CDCl₃): δ (ppm) = 186.9, 143.2, 138.7, 136.4, 134.8, 134.5, 130.6, 128.8, 128.0; IR (Diamond-ATR, neat): $\tilde{\mathcal{V}}$ (cm⁻¹) = 3073.9 (W), 1630.5 (S), 1588.1 (W), 1413.6 (M), 1303.6 (M), 1091.5 (M), 852.4 (M), 746.3 (M), 721.3 (S), 687.5 (W); HRMS (C11H7ClOS + Na): Calc.: 244.9804; found: 244.9798 (M⁺ + Na).

4-(4-Chlorobenzoyl)benzoate (4q). 4-chlorobenzoyl chloride (3b, 158 mg, 0.9 mmol) and THF (1 mL) were placed in an argon-flushed flask. To this mixture was added (4 -(ethoxycarbonyl)phenyl)manganese(II) chloride (2q, 10 mL) dropwise at 10 °C. The reaction mixture was stirred for 12 h followed by quenching with ammonia chloride (5 mL). The aqueous layer was extracted with ethyl acetate (3 x 20 mL). The combined organic phases were dried over MgSO4, the solvent was removed in vacuo. Purification by flash column chromatography (SiO₂, petroleum ether : ethyl acetate = 30:1) provides the pure compound 4q (152 mg, 58%) as a white solid. m. p. = 93.0 \degree - 95.0 \degree ; ¹H NMR (600 MHz, CDCl₃): δ (ppm) = 8.16 (d, J = 8.8 Hz, 2 H), 7.81 (d, J = 8.1 Hz 2 H), 7.76 (d, J = 8.8 Hz, 2 H), 7.48 (d, J = 8.8 Hz, 2 H), 4.43 (q, J = 7.3 Hz, 2 H), 1.43 (t, J = 6.9 Hz, 3 H); ¹³C NMR (150 MHz, CDCl₃): δ (ppm) = 194.8, 166.3, 140.8, 135.2, 133.8, 131.5, 130.1, 129.6, 129.5, 128.8, 61.5, 14.3; IR (Diamond-ATR, neat): \tilde{V} (cm⁻¹) = 1716.3 (S), 1648.8 (S), 1587.1 (W), 1276.6 (S), 1105.0 (M), 933.4 (W), 736.7 (M); HRMS (C₁₆H₁₃ClO₃ + Na): Calc.: 311.0451; found: 311.0448 (M⁺ + Na).

Ethyl 4-(4-chlorobenzoyl)benzoate (4r). Allyl bromide (**3c**, 109 mg, 0.9 mmol) and THF (1 mL) were placed in an argon-flushed flask. To this mixture was added (4-(ethoxycarbonyl)phenyl)manganese(II) chloride (**2q**, 10 mL) dropwise at 10 °C. The reaction mixture was stirred for 6 h followed by quenching with ammonia chloride (5 mL). The aqueous layer was extracted with ethyl acetate (3 x 20 mL). The combined organic phases were dried over MgSO₄, the solvent was removed *in vacuo*. Purification by flash column chromatography

(SiO₂, petroleum ether : ethyl acetate = 100:1 to 50 :1) provides the pure compound **4r** (91 mg, 53%) as a pale yellow liquid. ¹H NMR (600 MHz, CDCl₃): δ (ppm) = 7.89 (d, *J* = 8.1 Hz, 2 H), 7.18 (d, *J* = 8.1 Hz, 2 H), 5.92-5.84 (m, 1 H), 5.05-4.99 (m, 2 H), 4.29 (q, *J* = 7.3 Hz, 2 H), 3.36 (d, *J* = 6.6 Hz, 2 H), 1.31 (t, *J* = 7.3 Hz, 3 H); ¹³C NMR (150 MHz, CDCl₃): δ (ppm) = 166.6, 145.3, 136.4, 132.8, 129.7, 128.5, 116.5, 60.8, 40.1, 14.3; IR (Diamond-ATR, neat): \tilde{V} (cm⁻¹) = 2980 (W), 1717.4 (VS), 1611.7 (W), 1367.1 (W), 1276.5 (VS), 1178.5 (M), 1106.8 (S), 1022.4 (W), 758.7 (W); HRMS (C₁₂H₁₄O₂ + Na): Calc.: 213.0891; found: 213.0887 (M⁺ + Na).

TP2: Typical procedure for the homocoupling of aromatic manganese reagents (5a-1).

LiCl (2.2 equiv.) was placed in an argon-flushed flask and dried for 5 min at 380 °C (heat gun) under high vacuum (1 mbar). After cooled to room temperature, this flask was charged with manganese chloride (1.1 equiv.), and dried for 5 min at 380 $^{\circ}$ C (heat gun) under high vacuum (1 mbar). The flask was evacuated and backfilled with argon three times and THF (6.7 mL) was added. The mixture was stirred until the clear solution was formed. Magnesium turning (2.5 equiv.) was placed in an argon-flushed flask and dried for 5 min at 380 °C (heat gun) under high vacuum (1 mbar). The flask was evacuated and backfilled with argon three times. The solution of MnCl2•LiCl in THF was transferred with syringe at 10 °C. The solution of organic halide (1 equiv.) was then added at the appropriate temperature (10 $\,^{\circ}$ C to 15 $^{\circ}$ C) and the reaction mixture was stirred until the conversion of the organic halide reached > 95% (monitored by GC-analysis of hydrolyzed reaction aliquots). To the reaction mixture was added 3,3',5,5'-tetra-tert-butyldiphenoquinone (0.5 equiv.) at 10 °C. The reaction mixture was continuously stirred for 12 h followed by quenching with ammonia chlodride (5 mL). The aqueous layer was extracted with ethyl acetate (3 x 20 mL). The combined organic phases were dried over MgSO₄, the solvent was removed in vacuo. Purification by flash column chromatography (SiO₂) afforded the corresponding products.

1,1'-Biphenyl (5a). According to TP2, bromobenzene (1a, 314 mg, 2 mmol) reacted with magnesium turning (120 mg, 5 mmol), MnCl₂ (277 mg, 2.2 mmol), LiCl (187 mg, 4.4 mmol) in THF (6.7 mL) within 3.5 h at 10 °C affording the corresponding aryl manganese reagent 2a. To the solution of phenylmanganese(II) chloride (2a) was added 3,3',5,5'-tetra-tert-butyldiphenoquinone (409 mg, 1 mmol) directly at 10 °C. The reaction mixture was continuously stirred for 12 h followed by quenching with ammonia chlodride (5 mL). The aqueous layer was extracted with ethyl acetate (3 x 20 mL). The combined organic phases were dried over MgSO4, the solvent was removed in vacuo. Purification by flash column chromatography (SiO₂, petroleum ether) provides the pure compound 5a (94 mg, 61%) as a white solid. m. p. = 67.5 °C - 69.3 °C; ¹H NMR (600 MHz, CDCl₃): δ (ppm) = 7.61-7.58 (m, 4 H), 7.46-7.42 (m, 4 H), 7.36-7.33 (m, 2 H); ¹³C NMR (150 MHz, CDCl₃): δ (ppm) = 141.2, 128.7, 127.2, 127.1; IR (Diamond-ATR, neat): $\tilde{\mathcal{V}}$ (cm⁻¹) = 3033.5 (W), 1568.8 (W), 1480.1 (M), 1428.9 (M), 1169.6 (W), 728.9 (S), 696.2 (M); HRMS (C12H10): Calc .: 154.0783; found: 154.0786 (M⁺ + H).

3,3'-Dimethoxy-1,1'-biphenyl (5b). According to **TP2**, 1-bromo-3-methoxybenzene (**1b**, 281 mg, 1.5 mmol) reacted with magnesium turning (90 mg, 3.75 mmol), MnCl₂ (208 mg, 1.65 mmol), LiCl (140 mg, 3.3 mmol) in THF (5 mL) within 3 h at 10 °C affording the corresponding aryl manganese reagent **2b**. To the solution of (3methoxyphenyl)manganese(II) chloride (**2b**) was added 3,3',5,5'tetra-tert-butyldiphenoquinone (307 mg, 0,75 mmol) directly at 10 °C. The reaction mixture was continuously stirred for 12 h followed by quenching with ammonia chlodride (5 mL). The aqueous layer was extracted with ethyl acetate (3 x 20 mL). The combined organic phases were dried over MgSO4, the solvent was removed *in vacuo*. Journal Name

Purification by flash column chromatography (SiO₂, petroleum ether : ethyl acetate = 100:1 to 50 :1) provides the pure compound **5b** (129 mg, 80%) as a pale yellow liquid. ¹H NMR (600 MHz, CDCl₃): δ (ppm) = 7.34 (d, *J* = 8.1 Hz, 2 H), 7.17 (d, *J* = 8.1 Hz, 2 H), 7.12-7.11 (m, 2 H), 6.89 (dd, *J* = 8.1 Hz, 2.2 Hz, 2 H), 3.86 (s, 6 H); ¹³C NMR (150 MHz, CDCl₃): δ (ppm) = 159.9, 142.6, 129.7, 119.7, 112.9, 112.8, 55.3; IR (Diamond-ATR, neat): \tilde{V} (cm⁻¹) = 2957.5 (W), 1599.7 (S), 1575.2 (S), 1477.8 (S), 1412.5 (M), 1279.1 (M), 1234.6 (S), 1031.4 (M), 853.5 (M), 774.8 (S), 695.4 (M); HRMS (C₁₄H₁₄O₂): Calc.: 214.0994; found: 214.0994 (M⁺).

4,4'-Dimethoxy-1,1'-biphenyl (5c). According to TP2, 1-iodo-4methoxybenzene bromobenzene (1c, 468 mg, 2 mmol) reacted with magnesium turning (120 mg, 5 mmol), MnCl₂ (277 mg, 2.2 mmol), LiCl (187 mg, 4.4 mmol) in THF (6.7 mL) within 1.5 h at 10 °C affording the corresponding aryl manganese reagent 2c. To the solution of (4-methoxyphenyl)manganese(II) chloride (2c) was added 3,3',5,5'-tetra-tert-butyldiphenoquinone (409 mg, 1 mmol) directly at 10 °C. The reaction mixture was continuously stirred for 12 h followed by quenching with ammonia chlodride (5 mL). The aqueous layer was extracted with ethyl acetate (3 x 20 mL). The combined organic phases were dried over MgSO₄, the solvent was removed in vacuo. Purification by flash column chromatography (SiO₂, petroleum ether : ethyl acetate = 50 :1) provides the pure compound 5c (149 mg, 70%) as a white solid. m. p. = 175.5 $\,^{\circ}$ C - 176.4 $\,^{\circ}$ C; ¹H NMR (600 MHz, CDCl₃): δ (ppm) = 7.47 (d, J = 8.8 Hz, 4 H), 6.95 (d, J = 8.8 Hz, 4 H), 3.83 (s, 6 H); ¹³C NMR (150 MHz, CDCl₃): δ (ppm) = 158.7, 133.5, 127.7, 114.1, 55.3; IR (Diamond-ATR, neat): $\tilde{\mathcal{V}}$ (cm⁻¹) = 2958.3 (W), 1607.4 (M), 1502.3 (S), 1276.7 (S), 1250.6 (S), 1184.1 (M), 1041.4 (S), 1012.5 (M), 824.4 (S), 809.9 (M), 782.9 (W); HRMS (C₁₄H₁₄O₂): Calc.: 214.0994; found: 214.0988 (M⁺).

4,4'-Bis(trifluoromethoxy)-1,1'-biphenyl (5d). According to TP2, 1-bromo-4-(trifluoromethoxy)benzene (1d, 482 mg, 2 mmol) reacted with magnesium turning (120 mg, 5 mmol), MnCl₂ (277 mg, 2.2 mmol), LiCl (187 mg, 4.4 mmol) in THF (6.7 mL) within 3.5 h at 10 $\,^{\circ}$ C affording the corresponding aryl manganese reagent 2d. To the solution of (4-(trifluoromethoxy)phenyl)manganese(II) chloride (2d) was added 3,3',5,5'-tetra-tert-butyldiphenoquinone (409 mg, 1 mmol) directly at 10 °C. The reaction mixture was continuously stirred for 12 h followed by quenching with ammonia chlodride (5 mL). The aqueous layer was extracted with ethyl acetate (3 x 20 mL). The combined organic phases were dried over MgSO₄, the solvent was removed in vacuo. Purification by flash column chromatography (SiO₂, petroleum ether : ethyl acetate = 50:1) provides the pure compound 5d (228 mg, 71%) as an oil. ¹H NMR (600 MHz, CDCl₃): δ (ppm) = 7.56 (d, J = 8.8 Hz, 4 H), 7.29 (d, J = 8.1 Hz, 4 H); ¹³C NMR (150 MHz, CDCl₃): δ (ppm) = 148.9 (q, J = 2.2 Hz), 138.6, 128.5, 121.3, 120.5 (q, J = 257.5 Hz); IR (Diamond-ATR, neat): \tilde{V} (cm⁻¹) = 3047.9 (W), 1496.5 (S), 1258.3 (VS), 1206.3 (VS), 1166.7 (VS), 1008.6 (W), 808.0 (W); HRMS (C₁₄H₈F₆O₂): Calc.: 322.0428; found: 322.0445 (M+).

5,5'-Difluoro-2,2'-dimethoxy-1,1'-biphenyl (**5e**). According to **TP2**, 2-bromo-4-fluoro-1-methoxybenzene (**1e**, 482 mg, 2 mmol) reacted with magnesium turning (120 mg, 5 mmol), MnCl₂ (277 mg, 2.2 mmol), LiCl (187 mg, 4.4 mmol) in THF (6.7 mL) within 3 h at 10 °C affording the corresponding aryl manganese reagent **2e**. To the solution of (5-fluoro-2-methoxyphenyl)manganese(II) chloride (**2e**) was added 3,3',5,5'-tetra-tert-butyldiphenoquinone (409 mg, 1 mmol) directly at 10 °C. The reaction mixture was continuously stirred for 12 h followed by quenching with ammonia chlodride (5 mL). The aqueous layer was extracted with ethyl acetate (3 x 20 mL). The combined organic phases were dried over MgSO₄, the solvent was removed *in vacuo*. Purification by flash column chromatography (SiO₂, petroleum ether : ethyl acetate = 50:1) provides the pure

compound **5e** (196 mg, 78%) as a white solid. m. p. = 122.2 °C – 123.8 °C; ¹H NMR (600 MHz, CDCl₃): δ (ppm) = 7.04-6.96 (m, 4 H), 6.92-6.87 (m, 2 H), 3.75 (S, 6 H); ¹³C NMR (150 MHz, CDCl₃): δ (ppm) = 156.6 (d, *J* = 238.8 Hz), 153.0 (d, *J* = 2.2 Hz), 127.8 (d, *J* = 6.6 Hz), 118.1 (d, *J* = 23.1 Hz), 114.8 (d, *J* = 22.5 Hz), 116.1 (d, *J* = 7.5 Hz), 56.3; IR (Diamond-ATR, neat): \tilde{V} (cm⁻¹) = 3072.1 (W), 2957.3 (W), 1590.9 (W), 1487.8 (VS), 1426.1 (S), 1245.8 (S), 1182.2 (S), 1034.6 (S), 869.7 (M), 819.6 (M), 751.1 (M); HRMS (C₁₄H₁₂F₂O₂): Calc.: 250.0805; found: 250.0814 (M⁺).

2,2'-Difluoro-1,1'-biphenyl (5f). According to TP2, 1-fluoro-2iodobenzene (1f, 444 mg, 2 mmol) reacted with magnesium turning (120 mg, 5 mmol), MnCl₂ (277 mg, 2.2 mmol), LiCl (187 mg, 4.4 mmol) in THF (6.7 mL) within 3 h at 10 °C affording the corresponding aryl manganese reagent 2f. To the solution of (2fluorophenyl)manganese(II) chloride (2f) was added 3,3',5,5'-tetratert-butyldiphenoquinone (409 mg, 1 mmol) directly at 10 °C. The reaction mixture was continuously stirred for 12 h followed by quenching with ammonia chlodride (5 mL). The aqueous layer was extracted with ethyl acetate (3 x 20 mL). The combined organic phases were dried over MgSO₄, the solvent was removed in vacuo. Purification by flash column chromatography (SiO₂, petroleum ether : ethyl acetate = 200:1) provides the pure compound **5f** (123 mg, 64%) as a white solid. m. p. = 115.9 $\,^{\circ}$ C - 117.8 $\,^{\circ}$ C; ¹H NMR (600 MHz, CDCl₃): δ (ppm) = 7.41-7.34 (m, 4 H), 7.24-7.20 (m, 2 H), 7.18-7.14 (m, 2 H); ¹³C NMR (150 MHz, CDCl₃): δ (ppm) = 159.8 (dd, J = 249.8 Hz, 2.2 Hz), 131.6 (d, J = 2.2 Hz), 129.7 (dd, J = 4.4 Hz, 3.3 Hz), 124.0 (d, J = 2.2 Hz), 123.5 (dd, J = 12.0 Hz, 4.4 Hz), 115.8 (dd, J = 17.6 Hz, 4.4 Hz); IR (Diamond-ATR, neat): \tilde{V} (cm⁻¹) = 3037.3 (W), 1582.3 (M), 1500.4 (S), 1479.1 (VS), 1443.5 (VS), 1251.6 (M), 1210.1 (S), 1098.3 (M), 831.2 (M), 757.9 (S), 704.8 (W); HRMS (C₁₂H₈F₂): Calc.: 190.0594; found: 190.0604 (M⁺).

2,2',4,4'-Tetrafluoro-1,1'-biphenyl (5g). According to TP2, 1bromo-2,4-difluorobenzene (1g, 386 mg, 2 mmol) reacted with magnesium turning (120 mg, 5 mmol), MnCl₂ (277 mg, 2.2 mmol), LiCl (187 mg, 4.4 mmol) in THF (6.7 mL) within 3.5 h at 10 $^{\circ}$ C affording the corresponding aryl manganese reagent 2g. To the solution of (2,4-difluorophenyl)manganese(II) chloride (2g) was added 3,3',5,5'-tetra-tert-butyldiphenoquinone (409 mg, 1 mmol) directly at 10 °C. The reaction mixture was continuously stirred for 12 h followed by quenching with ammonia chlodride (5 mL). The aqueous layer was extracted with ethyl acetate (3 x 20 mL). The combined organic phases were dried over MgSO4, the solvent was removed in vacuo. Purification by flash column chromatography (SiO₂, petroleum ether : ethyl acetate = 100:1) provides the pure compound 5g (157 mg, 69%) as a white solid. m. p. = 137.4 $\,$ C -138.7 °C; ¹H NMR (600 MHz, CDCl₃): δ (ppm) = 7.35-7.29 (m, 2 H), 6.98-6.89 (m, 4 H); ¹³C NMR (150 MHz, CDCl₃): δ (ppm) = 156.6 (d, *J* = 238.8 Hz), 153.0 (d, *J* = 2.2 Hz), 127.8 (d, *J* = 6.6 Hz), 118.1 (d, J = 23.1 Hz), 114.8 (d, J = 22.5 Hz), 116.1 (d, J = 7.5 Hz); IR (Diamond-ATR, neat): $\tilde{\mathcal{V}}$ (cm⁻¹) = 3091.3 (W), 1609.3 (S), 1489.7 (S), 1416.5 (S), 1267.0 (M), 1141.7 (S), 955.7 (S), 860.1 (M), 823.5 (M), 732.8 (W); HRMS (C12H6F4): Calc.: 226.0406; found: 226.0414 (M+).

3,3'-Bithiophene (5k). According to **TP2**, 3-bromothiophene (**1k**, 326 mg, 2 mmol) reacted with magnesium turning (120 mg, 5 mmol), $MnCl_2$ (277 mg, 2.2 mmol), LiCl (187 mg, 4.4 mmol) in THF (6.7 mL) within 5 h at 10 °C affording the corresponding aryl manganese reagent **2k**. To the solution of thiophen-3-ylmanganese(II) chloride (**2k**) was added 3,3',5,5'-tetra-tert-butyldiphenoquinone (409 mg, 1 mmol) directly at 10 °C. The reaction mixture was continuously stirred for 12 h followed by quenching with ammonia chlodride (5 mL). The aqueous layer was extracted with ethyl acetate (3 x 20 mL). The combined organic phases were dried over MgSO₄, the solvent was removed *in vacuo*. Purification by flash column chromatography

(SiO₂, petroleum ether : ethyl acetate = 50:1) provides the pure compound **5k** (74 mg, 45%) as a white solid. m. p. = 126.1 - 127.6 °C; ¹H NMR (600 MHz, CDCl₃): δ (ppm) = 7.38-7.36 (m, 2 H), 7.35-7.32 (m, 4 H); ¹³C NMR (150 MHz, CDCl₃): δ (ppm) = 137.2, 126.3, 126.1, 119.8; IR (Diamond-ATR, neat): \tilde{V} (cm⁻¹) = 3096.2 (W), 1336.4 (W), 1199.5 (W), 1086.7 (W), 849.5 (M), 765.6 (S); HRMS (C₈H₆S₂): Calc.: 165.9911; found: 165.9918 (M⁺).

2,2'-bithiophene (51). According to TP2, 2-bromothiophene (11, 326 mg, 2 mmol) reacted with magnesium turning (120 mg, 5 mmol), MnCl₂ (277 mg, 2.2 mmol), LiCl (187 mg, 4.4 mmol) in THF (6.7 mL) within 5 h at 10 $\,^{\circ}$ C affording the corresponding aryl manganese reagent 21. To the solution of thiophen-3-ylmanganese(II) chloride (21) was added 3,3',5,5'-tetra-tert-butyldiphenoquinone (409 mg, 1 mmol) directly at 10 °C. The reaction mixture was continuously stirred for 12 h followed by quenching with ammonia chlodride (5 mL). The aqueous layer was extracted with ethyl acetate (3 x 20 mL). The combined organic phases were dried over MgSO₄, the solvent was removed in vacuo. Purification by flash column chromatography (SiO₂, petroleum ether : ethyl acetate = 50:1) provides the pure compound **51** (40 mg, 24%) as a white solid. m. p. = 30.5 - 31.7 °C; ¹H NMR (600 MHz, CDCl₃): δ (ppm) = 7.22 (d, J = 5.1 Hz, 2 H), 7.19 (d, *J* = 3.7 Hz, 2 H), 7.04-7.01 (m, 2 H); ¹³C NMR (150 MHz, CDCl₃): δ (ppm) = 137.4, 127.7, 124.3, 123.7; IR (Diamond-ATR, neat): \tilde{V} $(cm^{-1}) = 3063.4$ (W), 1416.5 (M), 1208.2 (M), 1050.1 (M), 828.3 (S), 697.1 (S); HRMS (C₈H₆S₂ + H): Calc.: 166.9989; found: 166.9997 $(M^{+} + H).$

Acknowledgements

We thank for the financial support from Shandong Provincial Natural Science Foundation (ZR2012BQ006, 201203109), National Natural Science Foundation of China (21202205), Fundamental Research Funds for the Central Universities (13CX02005A) and China Postdoctoral Science Foundation Funded Project (2013T60688, 2012M521382).

Notes and references

1 For reviews, see: (a) A. de Meijere and F. Diederich, *Metal-Catalyzed Cross-Coupling Reactions*, Wiley-VCH, Weinheim, 2nd edn, 2004, vol. 1–2; (b) A. de Meijere, S. Bräse and M. Oestreich, *Metal-Catalyzed Cross-Coupling Reactions and More*, Wiley-VCH, Weinheim, 2014, vol. 1–2; (c) M. Beller and C. Bolm, *Transition Metals for Organic Synthesis*, Wiley-VCH, Weinheim, 2nd edn, 2004.

2 For reviews, see: (a) V. P. Mehta and B. Punji, *RSC Adv.* 2013, **3**, 11957; (b) T. L. Chan, Y. Wu, P. Y. Choy and F. Y. Kwong, *Chem. Eur. J.* 2013, **19**, 15802; (c) A. Bhunia, S. R. Yetra and A. T. Biju, *Chem. Soc. Rev.* 2012, **41**, 3140; (d) S. Yanagisawa and K. Itami, *ChemCatChem*, 2011, **3**, 827.

3 (a) M. Ueda, K. Nishimura, R. Kashima and I. Ryu, *SYNLETT*, 2012, 23, 1085; (b) A. Scrivanti, V. Beghetto, M. Bertoldini and U. Matteoli, *Eur. J. Org. Chem.* 2012, 264; (c) N. Uchiyama, E. Shirakawa and T. Hayashi, *Chem. Commun*, 2013, 49, 364; (d) E. Shirakawa, R. Watabe, T. Murakami and T. Hayashi, *Chem. Commun*, 2013, 49, 5219; (e) W. Muramatsu, K. Nakano and C.-J. Li, *Org. Lett.* 2013, 15, 3650; (f) W. Muramatsu and K. Nakano, *Org. Lett.* 2014, 16, 2042.

4 (a) E. Shirakawa, F. Tamakuni, E. Kusano, N. Uchiyama, W. Konagaya, R. Watabe and T. Hayashi, *Angew. Chem. Int. Ed.* 2014, **53**, 521; (b) E. Shirakawa, Y. Hayashi, K.-i. Itoh, R. Watabe, N. Uchiyama, W. Konagaya, S. Masui and T. Hayashi, *Angew. Chem. Int. Ed.* 2012, **51**, 218.

5 For reviews, see: (a) E.-I. Negishi, Organometallics in Organic Synthesis, Wiley-VCH, Weinheim, 1980; (b) P. Knochel, Handbook of Functionalized Organometallics, Wiley-VCH, Weinheim, 2005; (c) G. Cahiez, C. Duplais, J. Buendia, Chem. Rev. 2009, **109**, 1434; (d) K. Oshima, J. Organomet. Chem. 1999, **575**, 1; (e) H. Shinokubo and K. Oshima, Eur. J. Org. Chem. 2004, 2081. 6 G. Cahiez, D. Luart and F. Lecomte, Org. Lett. 2004, **6**, 4395.

7 (a) G. Cahiez, D. Bernard and J. F. Normant, *Synthesis* 1977, 130; (b) G. Friour, G. Cahiez and J. F. Normant, *Synthesis* 1984, 37; (c) G. Cahiez and M. Alami, *Tetrahedron* 1989, **45**, 4163; (d) G. Cahiez and B. Laboue, *Tetrahedron Lett.* 1989, **30**, 3545; (e) G. Cahiez, L. Razafintsalama, B. Laboue and F. Chau, *Tetrahedron Lett.* 1998, **39**, 849; (f) G. Cahiez, B. Laboue, P. Tozzolino, Eur. Patent 283359, 1988; (g) *Chem. Abstr.* 1989, **110**, 114306; (h) G. Cahiez, B. Laboue, P. Tozzolino, Eur. Patent 374015, 1990; (i) *Chem. Abstr.* 1990, **113**, 191644.

8 (a) S.-H. Kim and R. D. Rieke, *Synth. Commun.* 1998, **28**, 1065; (b) R. D. Rieke, S.-H. Kim and X. Wu, *J. Org. Chem.* 1997, **62**, 6921; (c) R. D. Rieke, Y. S. Suh and S.-H. Kim, *Tetrahedron Lett.* 2005, **46**, 5961; (d) S.-H. Kim and R. D. Rieke, *Tetrahedron Lett.* 1999, **40**, 4931.

9 Z. Peng and P. Knochel, Org. Lett. 2011, 13, 3198.

10 (a) A. Metzger, M. A. Schade and P. Knochel, *Org. Lett.* 2008, **10**, 1107; (b) F. M. Piller, A. Metzger, M. A. Schade, B. A. Haag, A. Gavryushin and P. Knochel, *Chem. Eur. J.* 2009, **15**, 7192; (c) A. Metzger, F. M. Piller and P. Knochel, Chem. Commun. 2008, 5824.

11 S. Bernhardt, Z.-L. Shen and P. Knochel, *Chem. Eur. J.* 2013, **19**, 828.

12 For reviews, see: (a) W. Shi, C. Liu and A. Lei, *Chem. Soc. Rev.* 2011, **40**, 2761; (b) C. Liu, H. Zhang, W. Shi and A. Lei, *Chem. Rev.* 2011, **111**, 1780.

13 For selected examples, see: (a) G. Cahiez, C. Duplais and J. Buendia, *Angew. Chem. Int. Ed.* 2009, **48**, 6731; (b) G. Cahiez, L. Foulgoc and A. Moyeux, *Angew. Chem. Int. Ed.* 2009, **48**, 2969; (c) G. Cahiez, A. Moyeux, J. Buendia and C. Duplais, *J. Am. Chem. Soc.* 2007, **129**, 13788; (d) L. Jin, H. Zhang, P. Li, J. R. Sowa and A. Lei, *J. Am. Chem. Soc.* 2009, **131**, 13788; (e) W. Liu and A. Lei, *Tetrahedron Lett.* 2008, **49**, 610; (f) L. Jin, Y. Zhao, L. Zhu, H. Zhang and A. Lei, *Adv. Synth. Catal.* 2009, **351**, 630.

14 A. Krasovskiy, A. Tishkov, V. del Armo, H. Mayr and P. Knochel, Angew. Chem. Int. Ed. 2006, 45, 5010.