
Green Chemistry

Accepted Manuscript



This is an *Accepted Manuscript*, which has been through the Royal Society of Chemistry peer review process and has been accepted for publication.

Accepted Manuscripts are published online shortly after acceptance, before technical editing, formatting and proof reading. Using this free service, authors can make their results available to the community, in citable form, before we publish the edited article. We will replace this Accepted Manuscript with the edited and formatted Advance Article as soon as it is available.

You can find more information about *Accepted Manuscripts* in the **Information for Authors**.

Please note that technical editing may introduce minor changes to the text and/or graphics, which may alter content. The journal's standard <u>Terms & Conditions</u> and the <u>Ethical guidelines</u> still apply. In no event shall the Royal Society of Chemistry be held responsible for any errors or omissions in this *Accepted Manuscript* or any consequences arising from the use of any information it contains.



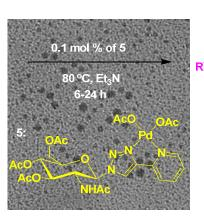
www.rsc.org/greenchem

Novel D-glucosamine-derived pyridyl-triazole@palladium catalyst for solvent-free Mizoroki-Heck reactions and its application in the synthesis of Axitinib

Chao Shen, ^a Hongyun Shen, ^b Ming Yang, ^b Chengcai Xia^b and Pengfei Zhang*^b

Novel D-glucosamine-derived pyridyl-triazole@palladium catalyst for solvent-free Mizoroki-Heck reaction and the synthesis of Axitinib .

X = I, Br, Cl



R²

62-99% yield Solvent-free Recycle five times

Novel D-glucosamine-derived pyridyl-triazole@palladium catalyst for solvent-free Mizoroki-Heck reactions and its application in the synthesis of Axitinib

Chao Shen, ^{a,b} Hongyun Shen,^b Ming Yang,^b Chengcai Xia^b and Pengfei Zhang*^b

Received (in XXX, XXX) Xth XXXXXXXX 20XX, Accepted Xth XXXXXXXX 20XX

5 DOI: 10.1039/b000000x

A green method for the synthesis of D-glucosamine-derived triazole@palladium catalyst has been described. The synthesized catalyst containing a 2-pyridyl-1,2,3-triazole ligand was prepared *via* a click route in high yields and was explored in Heck cross-coupling reactions between different aryl halides and olefins under solvent-free conditions. The catalyst can be separated from the reaction mixture and reused at least six times with superior activity. In addition, by using this protocol, the marketed drug Axitinib

(antitumor) could be synthesized easily.

Introduction

Palladium-catalyzed Mizoroki-Heck coupling reaction is one of the most powerful synthetic methods for the formation of C-C 15 bonds between alkenes and aryl or alkyl halides.¹ The

- Mizoroki-Heck coupling products find good applications as intermediates in the preparation of materials, natural products, and bioactive compounds.² However, drawbacks like the high cost of palladium catalysts, harsh reaction conditions and low
- ²⁰ yields greatly hamper its large-scale practical applications, especially in the pharmaceutical industry.³ Attempts to overcome these boundaries include attempted syntheses of more efficient catalysts,⁴ performing coupling reactions in ionic liquids or water,⁵ the utilization of solvent-free reaction conditions and the
- ²⁵ application of non-classical energy sources such as microwave irradiation, ultrasonication or high pressure and mechanchemical techniques.⁶ Recently, interest in the exploration of catalytic reactions in solvent-free conditions is increasing dramatically due to the solvent-free organic syntheses are generally faster,
- ³⁰ selective, higher yielding with cleaner products, environmentally benign and involve simple operational procedure as compared to the classical reaction.⁷ Hence during the past years, many efforts

^aCollege of Biology and Environmental Engineering, Zhejiang Shuren 35 University, Hangzhou 310015, China

^bCollege of Material, Chemistry and Chemical Engineering, Hangzhou Normal University, Hangzhou 310036 China Fax: +86-571-28862867; Tel: +86-571-28862867;

E-mail: zpf100@163.com

⁴⁰ † Electronic Supplementary Information (ESI) available: ¹H NMR spectra, ¹³C NMR spectrum, GC/MS profile, HRMS profile. See DOI: 10.1039/b000000x/

‡ Footnotes should appear here. These might include comments relevant to but not central to the matter under discussion, limited experimental and 45 spectral data, and crystallographic data.

- ⁵⁰ have been made to design novel ligands/catalysts to promote transformations under solvent-free conditions.⁸ While how to keep the activity of catalyst in solvent-free catalytic reaction was still a real challenge.
- To data, numerous attempts have been made to prepare new 55 heterogeneous metal catalysts for the coupling reactions, because of their reusability compared to homogeneous catalysts.⁹ The advantages of heterogeneous processes, ease of separation of product, reusability of catalyst and better steric control of the reaction intermediate, prompted researchers to immobilize a 60 homogeneous catalytic site on various supports such as silica.¹⁰ zeolites,11 magnetic-materials,12 and polymers.13 And from the published literatures, we also can know most of these catalysts are in nano-size. Among these heterogeneous metal catalysts, the biopolymers (such as starch, cellulose, chitosan or pectin) offers a 65 unique set of environmentally benign properties such as biodegradability to harmless products, biocompatibility, stability to air and moisture, and cheapness.¹⁴ However, extensive progress in designing more sustainable chemical processes takes place if biopolymers themselves without any post-modification. 70 On the other hand, one of the major reasons for poor recyclability is the aggregation and agglomeration of metal naonoparticles into less active large particles during the reaction due to the high surface energy of nanoparticles. Even for these systems using molecular catalysts, the aggregation and agglomeration still 75 occurred because metal nanoclusters were formed as the reaction proceeded and all of these lead to the drastic decrease in activity of the reused catalysts. In this context, the development of highly active and easily recoverable catalysts which can be used not only in academic fieldis but also in industrial applications are full of 80 significance.

Following our interesting in carbohydrates as a source of highly efficient catalysts,¹⁵ we have recently reviewed that _D-glucosamine as a cheap and readily available chiral scaffold for the synthesis of a series of novel ligands and organocatalysts.¹⁶ ss And our previous investigation and other groups' work revealed

that support structure and functional groups work revealed support played an important role in preventing the aggregation of metal nanoparticles into the less active large particles.^{14a,17} The

This journal is © The Royal Society of Chemistry [year]

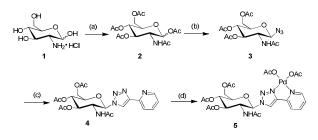
hydrogen bonding interaction and special structure of the sugar ring may inhibit the motion of metal nanoparticles, thereby preventing the undesired aggregation and agglomeration.

Herein, we report an effecient method for the synthesis of 5 D-glucosamine-derived triazole@palladium catalyst. The synthesized catalyst containing a 2-pyridyl-1,2,3-triazole ligand was prepared *via* a click route and was explored in Heck cross-coupling reactions between different aryl halides and olefins under solvent-free conditions. The catalyst can be 10 separated from the reaction mixture and reused at least six times

with superior activity. In addition, by using this protocol, the marketed drug Axitinib (antitumor) could be synthesized easily.

15 Results and discussion

Catalyst synthesis and characterization



20

25

The synthetic pathway for chelating palladium complexes is depicted in Scheme 1. Acetylation of the free D-glucosamine using AcONa/(AcO)₂O to afford sugar substrate (**2**) and the azide group was introduced into **2** through a simple procedure and ³⁰ verified by the appearance of the N₃ band at 2118 cm⁻¹ in FT-IR

- spectra (Figure S1, ESI[†]). Then azide (**3**) underwent a click process with commercially available 2-ethynylpyridine in the presence of copper sulfate and sodium ascorbate in *tert*-butanol. The resulting D-glucosamine-derived triazole (**4**) was further
- 35 treated with Pd(OAc)₂ in toluene to provide the desired solid catalyst (5).

Complex **5** is stable in air and moisture. They can be stored in air for a long period of time. They are characterized by ¹H, ¹³C NMR, 2D ROESY NMR spectrum, Infra-red analyses (FT-IR),

- ⁴⁰ Thermogravimetric analysis (TG) and inductively coupled plasma-atomic emission spectrometry (ICP-AES). It was clear that the proton signals on pyridine and triazole rings of $Pd(OAc)_2$ in general were shifted downfield apparently (Fig. 1), which indicated that the palladium ion was coordinated with both units
- ⁴⁵ of the ligand and the triazole unit worked as a part of the bidentate chelator. Meanwhile, because the triazole ligand could bind with the palladium metal through either N2 or N3 atom, the

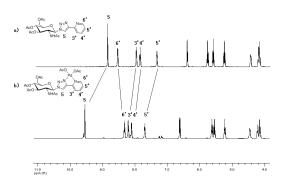



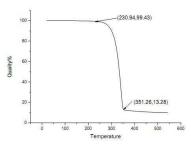
Figure 1. Partial ¹H NMR spectra (400 MHz, DMSO-_{d6}, 298 K) of (a) the so ligand D-Glucosamine-derived triazoles **4**, (b) the palladium complex Pd@triazoles **5**.

spectra of PdL(OAc)₂ showed two sets of proton signals, the ratio of which was around 1:5. Hence the formation of six-membered ⁵⁵ chelate rings by binding with the N3 atom and the nitrogen atom of pyridine is considered to be the predominant structure. Then a two-dimensional ROESY NMR experiment was conducted, with the aim of examining the potential spatial proximities among the different protons of catalyst **5** (Figure S4, ESI†). From the ⁶⁰ spectrum, it turned out that no contacts were observed among the aromatic protons of triazole-pyridine and the sugar ring protons, implying that the functional group was not embraced in the hydrophobic cavity of the D-glucosamine.



65 Figure 2 TEM images of (a) catalyst 5, (b) recovered catalyst 5 after the sixth run.

The surface morphology of the synthesized catalyst **5** was also characterized by TEM. The TEM analysis showed that the average diameter of the catalysts' diameter was about 3-7 nm and the dispersion of the Pd particles was very well (Figure 1a). The TEM images also suggested that no palladium clusters were formed during the preparation.



75 Figure 3. Thermogravimetric plots of D-glucosamine-derived triazoles@ Pd catalyst 5.

Entry	Solvent	Base	Catalyst (mol %)	Time (h)	Yield ^b (%)
1	DMSO	Et ₃ N	0.1	6	97
2	DMF	Et ₃ N	0.1	6	80
3	Toluene	Et ₃ N	0.1	6	55
4	Dioxane	Et ₃ N	0.1	6	61
5	H ₂ O	Et ₃ N	0.1	6	trace
6	Neat	Et ₃ N	0.1	6	99(95)°
7	Neat	NaOH	0.1	12	35
8	Neat	KOAc	0.1	12	35
9	Neat	K ₂ CO ₃	0.1	12	45
10	Neat	Cs ₂ CO ₃	0.1	12	61
11	Neat	K ₃ PO ₄	0.1	12	23
12	Neat	-	0.1	6	0
13	Neat	Et ₃ N	0.1	12	77 ^d
14	Neat	Et ₃ N	0.05	6	81

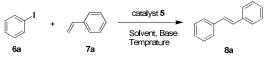
The catalysts was also characterized by TG to study its thermal ⁵ behavior and stability at elevated temperatures and the TG shows that the catalyst **5** are stable up to 230.9 °C (Figure 3), suggesting that its high thermal stability allows it to be compatible with most organic reactions. The palladium amount of which measured by inductively coupled plasma atomic emission spectrometry (ICP-¹⁰ MS) was 1.41 mmol/g⁻¹.

Catalytic studies

- ¹⁵ To evaluate the catalytic performance of catalyst, the model coupling reaction between iodobenzene **6a** and styrene **7a** in the presence of catalyst **5** was conducted to screen the optimal reaction conditions, including solvents, bases, temperature and catalyst loadings. Initially, considering that the solvent always
- ²⁰ plays important roles in Heck coupling reaction. Thus, we have studied the solvent effect, and the results were shown in Table 1. After much experimentation on optimizing solvent, it was found that the use of a high polar solvent like DMF and DMSO afforded product **3a** in high yields (Table 1, entries 1 and 2). In stark
- 25 contrast, the coupling reaction proceeded less efficiently in nonpolar solvent such as dioxane and toluene (Table 1, entries 3

and 4). With H₂O as the solvent, no target product was obtained (Table 1, entry 5). Excellent yield was achieved under solvent-free conditions (Table 1, entry 6). In order to find a ³⁰ suitable base that would effect the desired reaction, we also screened several bases such as NaOH, KOAc, K₂CO₃, and K₃PO₄. All the reactions examined led to some conversion, albeit with quite different efficiencies (Table 1, entries 7-11), with Et₃N being the most reactive, allowing the reaction to be completed in ³⁵ 6 h. However the coupling reactions did not proceed in the absence of base (Table 1, entry 12). Lowering the reaction temperature to 60 °C decreased the yield to 77% even with a prolonged reaction time (Table 1, entry 13). When the amount of

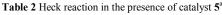
40 Table 1 Optimization of reaction conditions.⁴

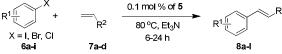


^aReaction conditions: iodobenzene (1 mmol), styrene (2 mmol), 0.1 mol% of **5**, base (3 mmol), solvent (3 mL) under air. ^bDetermined by GC-MS. ^cIsolated yield in parentheses. ^dUnder 60 °C.

- ⁴⁵ catalyst was reduced to 0.05 mol%, the yields decreased obviously (Table 1, entry 14). Thus, we gained the optimal conditions: 1.0 mmol iodobenzene, 2.0 mmol styrene, 0.1 mol% catalyst 5, 3.0 mmol Et₃N, at 80 °C under solvent-free conditions.
- With optimal conditions determined, the scope of Heck 50 coupling reactions of iodobenzene, bromobenzene and chlorobenzene with various olefins was investigated and the results are summarized in Table 2. Many valuable functional groups such as hydroxyl-, chloro-, acetyl and trifluoromethyl groups were well tolerated. We found substrate with 55 electron-withdrawing group on the benzene ring performed better than those with electron-donating group. Furthermore, substituents at meta-, or ortho-positions of the benzene ring do not affect the efficiency of this transformation (Table 2, entries 10-12). This catalytic system was also applied for the 60 bromobenzene and chlorobenzene. It is clear from Table 2 that aryl bromides containing electron donating, electron withdrawing, or electron neutral substituents are coupled in good yields (Table 2, entries 13-18). However, aryl chloride coupled with olefins in moderate yields within 24 h reaction times and also much higher 65 temperature were needed (Table 2, entries 19-21).

The optimized conditions were also applied to Heck reactions between methyl acrylate and *t*-butyl acrylate with iodobenzene and bromobenzene, two olefins can give the products in excellent yield and the *t*-butyl acrylate acrylate substrate was the best 70 (Table 2, entries 22-25).





^aUnless otherwise stated, the reaction were carried out using 1.0 mmol

aryl halid, 2 mmol olefin, 3.0 mmol Et_3N, 0.1 mol% of ${\bf 5},$ at 80 ^{o}C under

air. ^bIsolated yield. ^cUnder 120 °C.

Further experiments were performed to verify the catalyst ⁵ recyclability using the reaction of iodobenzene with styrene as a model system. After the first use, the catalyst was recovered by simple filtration and reused in the next run after a simple workup. We were pleased to find that the recovered catalyst was successfully reused in the subsequent six cycles with a consistent ¹⁰ catalytic activity, giving the products in excellent yields (84-94%). No Pd metal was detected in the solution by ICP

- analysis. Furthermore, the TEM image of the catalyst taken after the sixth cycle of the reaction does not show significant change in the morphology and the size of the catalyst (5-9 nm) (Figure 1b), 15 which indicates the retention of the catalytic activity after
- recycling.

Run	1	2	3	4	5	6
Yield(%) ^b	94	90	90	88	85	84

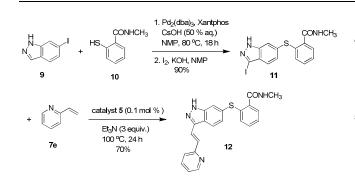
Table 3. Catalyst recycling for solvent-free Mizoroki-Heck reactions.^a

^aReaction conditions: see Table 1, entry 6. The catalyst was recovered by ²⁰ simple filtration after reaction. ^b Isolated yield.

With this methodology in hand, we turned our attention to the synthesis of Axitinib, an important anticancer agent of the vascular endothelial growth factor (VEGF)(Scheme 3).¹⁸ Axitinib has

- ²⁵ exhibited a tendency to retain palladium, a fact that likely is due to the indazole ring that may enable formation of a relatively stable complex with the metal. As a result, the separation of the Axitinib API from residual palladium has been a challenging task.^{19,20} So we planned to enable the palladium removal process
- ³⁰ using our system to reduce the residual Pd content. Firstly, a Pd₂(dba)₃-catalyzed Migita coupling reaction between commercially available 6-iodoindazole 9 and 2-mercapto-*N*methylbenzamide 10 and iodination reactions afforded the iodoindazole intermediate 11 in 90% yield. Then the intermediate
- ³⁵ 11 was treated with 2-vinylpyridine 7e (2 mmol) in the presence of 0.1 mol% of catalyst 5 and Et₃N (3.0 mmo) at 100 °C for 24 h, Axitinib was isolated in 70% yield.

Entry	R ¹	X	R ²	Time	Yield ^b (%)
				(h)	
1	Н	Ι	Ph	6	95(8a)
2	4-CH ₃ O	Ι	Ph	6	83(8b)
3	4-CH ₃	Ι	Ph	6	86(8c)
4	4-NO ₂	I	Ph	6	95(8d)
5	4-CF ₃	Ι	Ph	6	94(8e)
6	4-Cl	Ι	Ph	6	82(8f)
7	4-OH	Ι	Ph	12	71°(8g)
8	4-CH ₃ CO	Ι	Ph	6	84(8h)
9	4-Ph	Ι	Ph	6	85(8i)
10	3-NO ₂	Ι	Ph	6	96(8j)
11	3-NO ₂	Ι	Pyridine	6	92(8k)
12	2-CH ₃	Ι	Ph	12	81(8l)
13	Н	Br	Ph	12	82(8a)
14	4-CH ₃ O	Br	Ph	12	80(8b)
15	4-CH ₃	Br	Ph	12	83(8c)
16	4-NO ₂	Br	Ph	12	92(8d)
17	4-CF ₃	Br	Ph	12	90(8e)
18	4-Ph	Br	Ph	12	80(8i)
19	Н	Cl	Ph	24	70 ^c (8a)
20	4-CH ₃ O	Cl	Ph	24	62°(8b)
21	4-NO ₂	Cl	Ph	24	73°(8k)
22	Н	Ι	CO ₂ Me	6	93(8m)
23	Н	Br	CO ₂ Me	6	85(8 n)
24	Н	Ι	CO ₂ t-Bu	6	95(8m)
25	Н	Br	CO ₂ t-Bu	6	83(8 n)



Scheme 2 Application of the catalyst 5 in the synthesis of Axitini.

Such a heterogeneous catalysts not only gave the product in s satisfying yield but also provided an effficient method for removal of residual palladium from Axitinib drug substance material. Residual Pd content in system was determined to be not more than 20 ppm by atomic absorption spectroscopy. Nextly the method was also successfully applied to the synthesis of novel 10 fluoroquinolone derivatives (Scheme S1, ESI[†]).

Conclusions

In conclusion, we have prepared a new D-glucosamine-derived triazole@palladium catalyst *via* a "click" route and was explored ¹⁵ in Heck cross-coupling reactions between different aryl halides and olefins under solvent-free conditions. The catalyst was very stable and could be easily separated from the products and reused at least six times with superior activity. The significantly enhanced recyclability may be attributed to the catalyst which

- ²⁰ could efficiently prevent the aggregation and agglomeration of Pd particles formed during the catalytic reaction into the less active large particles, as evidenced by TEM. In addition, by using this protocol, the marketed drug Axitinib(antitumor) could be synthesized easily and such an efficient process for removal of
- ²⁵ residual palladium from Axitinib drug was well provided. The applicability of the D-glucosamine-derived triazole@palladium catalyst in other fields of organic transformation is underway in our laboratory.

30

Experimental section

The starting materials were commercially available and were used without further purification except solvents. The products ³⁵ were isolated by column chromatography on silica gel (200-300

- mesh) using petroleum ether (60-90°C) and ethyl acetate. Melting points were determined on an X-5 Data microscopic melting point apparatus. ¹H NMR and ¹³C NMR spectra were recorded on a Bruker Advance 400 spectrometer at ambient temperature with
- ⁴⁰ CDCl₃ or DMSO-*d*₆ as solvent unless otherwise noted and tetramethylsilane (TMS) as the internal standard. ¹H NMR data were reported as follows: chemical shift (δ ppm), multiplicity (s = singlet, d = doublet, t = triplet, q = quartet, dd = double-doublet,

m = multiplet and br = broad), coupling constant (*J* values, Hz). ⁴⁵ Mass spectra (EI-MS) were acquired on an Agilent 5975 spectrometer. Analytical thin layer chromatography (TLC) was performed on Merk precoated TLC (silica gel 60 F254) plates. The sugar substrates were prepared according to our previous reports.¹⁵ All compounds were characterized by ¹H NMR and ⁵⁰ mass spectroscopy, which are consistent with those reported in the literature.¹⁻³

General procedure for solvent-free Mizoroki-Heck reaction.

⁵⁵ To a flask, a mixture of D-glucosamine-derived triazole @ palladium catalyst 5 (0.1 mol%), aryl halide (1 mmol), olefins (2 mmol) and Et₃N (3 mmol) were added and heated at 80 °C under solvent-free conditions. After completion of the reaction, ethylacetate (10 mL) was added to the flask. The catalyst was
⁶⁰ separated by simple filtration. Water (3×15 mL) was added to the ethylacetate phase and decanted. The organic layer was dried over anhydrous Na₂SO₄. After evaporation of the solvent, the resulted crude products was purified by column chromatography (hexane/ethylacetate) giving the pure products in excellent yields.

General procedure for recycling of the catalyst in solvent-free Mizoroki-Heck reaction.

After completion of the reaction at the first run, the reaction ⁷⁰ mixture was cooled down to room temperature and ethylacetate (5 mL) was added to the reaction mixture to extract organics. The ethylacetate phase was sucked from the vial by a syringe and the catalyst was dried under vacuum. After complete drying, the catalyst was reused for the similar reaction. This process was ⁷⁵ repeated for six runs.

General procedure for synthesis of Axitini under solvent-free condition.

⁸⁰ To a flask, a mixture of intermediate **11** (1 mmol), 2-vinylpyridine **7e** (2 mmol), Et₃N (3 mmol) and D-glucosaminederived triazole @palladium catalyst **5** (0.1 mol%) were added and heated at 100 °C under solvent-free conditions. The reaction progress was monitored by TLC. After completion of the reaction, ⁸⁵ the mixture was allowed to cool to room temperature, ethylacetate (10 mL) was added to the flask. The catalyst was separated by simple filtration and the aqueous phase was extracted with CH₂Cl₂ for 3 times (3×2 mL). Then the combined

organic layers were dried over anhydrous Na₂SO₄, concentrated ⁹⁰ under vacuum and purified by column chromatography (hexane/ethyl acetate 10:1) to afford the desired product. Residual Pd content in solvent was determined to be not more than 20 ppm by atomic absorption spectroscopy.

95

Acknowledgments

This work was supported by the National Natural Science 100 Foundation of China (No. 21376058, 21302171), Zhejiang

Green Chemistry

Provincial Natural Science Foundation of China (No. LZ13B020001) and Science and Technology Plan of Zhejiang Province (No. 2014C31153).

Notes and references

1. (a) J. Ruan and J. Xiao, Acc. Chem. Res., 2011, 44, 614; (b) A.

Balanta, C. Godard and C. Claver, *Chem. Soc. Rev.*, 2011, **40**, 4973;
(c) C. A. Fleckenstein and H. Pleni, *Chem. Soc. Rev.*, 2010, **39**, 694.

- 10 2. N. Marion and S. P. Nolan, Acc. Chem. Res., 2008, 41, 1440.
 - 3. J. Magano and J. R. Dunetz, Chem. Rev., 2011, 111, 2177.
 - T. Nishikata, Y. Noda, R. Fujimoto and T. Sakashita, J. Am. Chem. Soc., 2013, 135, 16372.
 - 5. (a) H. Yang, X. Han, G. Li, and Y. Wang, Green Chem., 2009, 11,
- 1184; (b) R. Wang, B. Twamley and J. M. Shreeve, *J. Org. Chem.*,
 2006, **71**, 426; (c) S. G. Babu, N. Neelakandeswari, N. Dharmaraj, S.
 D. Jackson and R. Karvembu, *RSC Adv.*, 2013, **3**, 7774.
 - W. Susanto, C. Y. Chu, W. J. Ang, T. C. Chou, L. C. Lo, and Y. Lam, J. Org. Chem., 2012, 77, 2729.
- ²⁰ 7. (a) Y. N. Zhao, Jian Li, C.J. Li, K. Yin, D. Y. Ye and X. S. Jia, *Green Chem.*, 2010, **12**, 1370; (b) A. G. Ying, L. Liu, G. F. Wu, G. Chen, X. Z. Chen and W. D. Ye, *Tetrahedron Lett.*, 2009, **50**, 1653. (c) A. Sakakura, K. Kawajiri, T. Ohkubo, Y. Kosugi, and K. Ishihara, *J. Am. Chem. Soc.*, 2007, **129**, 14775.
- ²⁵ 8. (a) M.Tamura, S. M. A. H. Siddiki and K. Shimizu, *Green Chem.*,
 2013, **15**, 1641; (b) M. Hosseini-Sarvari and F. Moeini, *New J. Chem.*,
 2014, **38**, 624; (c) Z. N. Siddiqui and T. Khan, *Catal. Sci. Technol.*,
 2013, **3**, 2032.
 - 9. L. Yin and J. Leibescher, Chem. Rev., 2007, 107, 133.
- 30 10. B. Li, M. Li, C. H Yao, Y. F. Shi, D. R Ye, J. Wu and D. Y. Zhao, J.

Mater. Chem., 2013, 1, 6742.

This journal is © The Royal Society of Chemistry [year]

- (a) L. Gu, D. Ma, S. Yao, C. Wang, W. Shen and X. Bao, *Chem. Commun.*, 2010, **46**, 1733; (b) M. Iwasaki and H. Shinjoh, *Chem. Commun.*, 2011, **47**, 3966; (c) Y. Zhu, Z. Hua, X. Zhou, Y. Song, Y.
- ³⁵ Gong, J. Zhou, J. Zhao and J. Shi, *RSC Adv.*, 2013, **3**, 4193.
- (a) V. Polshettiwar, R. Luque, A. Fihri, H. Zhu, M. Bouhrara and J.
 M. Basset, *Chem. Rev.*, 2011, **111**, 3036; (b) R. B. N. Baig and R. S.
 Varma, *Chem. Commun.*, 2012, **48**, 2582.
- 13. J. Zhang, D. Han, H. Zhang, M. Chaker, Y. Zhao and D. Ma, Chem.
- 40 *Commun.*, 2012, **48**, 11510.
- 14. (a) C. Shen, J. Xu, W. B. Yu and P. F. Zhang, Green Chem. 2014,
 16, 3007. (b)Y. H. Yang, J. H. Cui, M. T. Zheng, C. F. Hu, S. Z. Tan, Y. Xiao, Q. Yang and Y. L. Liu, *Chem. Commun.*, 2012, 48, 380; (c) A. E. Kadib, K. Molvinger, M. Bousmina, and D. Brunel,
- 45 Org. Lett., 2010, 12, 948; (d) B. C. E. Makhubela, A. Jardine and G.
 S. Smith, Green Chem., 2012, 14, 338.
- (a) C. Shen, P. F. Zhang and X. Z. Chen, *Helv. Chim. Acta.*, 2010, 93, 2433; (b) C. Shen, H. J. Xia, H. Zheng, P. F. Zhang and X. Z. Chen, *Tetrahedron: Asymmetry.*, 2010, 21, 1936; (c) C. Shen, F. Y. Shen,
- H. J. Xia, P. F. Zhang and X. Z. Chen, *Tetrahedron: Asymmetry.*,
 2011, 22, 708; (d) C. Shen, F. Y. Shen, G. B. Zhou, H. J. Xia, X. Z.
 Chen, X. G. Liu and P. F. Zhang, *Catal. Commun.*, 2012, 26, 6; (e)
 C. Shen, H. X. Liao, F. Y. Shen and P. F. Zhang, *Catal. Commun.*,
 2013, 41, 106.
- 55 16. C. Shen and P. F. Zhang, Curr. Org. Chem., 2013, 17, 1507.
- 17. J. E. Camp, J. J. Dunsford, E. P. Cannons, W. J. Restorick, A.
 Gadzhieva, M.W. Fay and R. J. Smith *ACS Sustainable Chem. Eng.*, 2014, 2, 500.
- 18. E. J. Flahive, B. L. Ewanicki, N. W. Sach, S. A. O'Neill-Slawecki, N.

S. Stankovic, S. Yu, S. M. Guinness and J. Dunn, Org. Process Res. Dev., 2008, **12**, 637.

 Y. Xiang, P. Y. Caron, P. Y. Lillie and R.Vaidyanathan, Org. Process Res. Dev., 2008, 12, 116.

⁵ 20. B. P. Chekal, S. M. Guinness, B. M. Lillie, R. W. McLaughlin, C. W. Palmer, R. J. Post, J. E. Sieser, R. A. Singer, G. W. Sluggett, R.Vaidy-anathan and G. J. Withbroe, *Org. Process Res. Dev.*, 2014, **18**, 266.